EFFECT OF INTEGRATED NUTRIENT MANAGEMENT ON THE GROWTH AND YIELD OF BRRI DHAN 29

BY

MOHAMMAD KABIRUL ISLAM

REG. No.: 11-04686

A Thesis submitted to the Department of Soil Science Sher-e-Bangla Agricultural University, Dhaka-1207 in partial fulfillment of the requirements for the degree of

MASTER OF SCIENCE (M.S.) IN SOIL SCIENCE

SEMESTER: JANUARY-JUNE, 2012

APPROVED BY:

Supervisor Professor Dr. Alok Kumar Paul Department of Soil Science Sher-e-Bangla Agricultural University Dhaka-1207

Baser

Co-Supervisor Jharna Rani Sarker Assistant Professor Department of Soil Science Sher-e-Bangla Agricultural University Dhaka-1207

Chairman **Professor Mst. Afrose Jahan** Department of Soil Science Sher-e-Bangla Agricultural University Dhaka-1207



Memo No: SAU/Soil Science/(09)/

Date :

CERTIFICATE

This is to certify that the thesis entitled "Effect of integrated nutrient management on the growth and yield of BRRI DHAN 29" submitted to the Faculty of Agriculture, Sher-e-Bangla Agricultural University, Dhaka, in partial fulfillment of the requirements for the degree of MASTER OF SCIENCE in Soil Science, embodies the result of a piece of *bonafide* research work carried out by **Mohammad Kabirul Islam** Registration number: **11-04686** under my supervision and guidance. No part of the thesis has been submitted for any other degree or diploma.

I further certify that any help or source of information, received during the course of this investigation has been duly acknowledged.

Dated: Dhaka, Bangladesh

Supervisor **Prof. Dr. Alok Kumar Paul** Department of Soil Science Sher-e-Bangla Agricultural University Dhaka-1207



ACKNOWLEDGEMENTS

All praises are due to Almighty Allah. He is the Great, Gracious and the most Merciful, whose blessings enabled me to conduct and complete this research work successfully for the degree of Master of Science in Soil Science.

I feel much pleasure to express my gratitude, sincere appreciation and heartfelt indebtedness to my reverend research supervisor Professor Dr. Alok Kumar Paul, Department of Soil Science, Sher-e-Bangla Agricultural University (SAU), Dhaka-1207, Bangladesh for his scholastic guidance, support, encouragement, invaluable suggestions and constructive criticism throughout the study period. I also expresses my gratefulness to respected Co-Supervisor, Jharna Rani Sarker, Assistant Professor, Department of Soil Science, Sher-e-Bangla Agricultural University, Dhaka-1207, for her constant inspiration and valuable suggestions.

I express my sincere respect to Most. Afrose Jahan, Professor and the honorable Chairman, Department of Soil Science, Sher-e-Bangla Agricultural University, Dhaka-1207, for her cordial help, heartiest cooperation, providing all facilities and supports which were needed to completing the study. I also express my grateful appreciaation and heartfelt thanks to all the teachers of the Department of Soil Science, SAU and PSTU for their valuable suggestions, instructions, cordial help and encouragement.

I am also extremly thankful to all MS student of Jan-Jun and July-Dec./2011 semester and especially thanks to my younger brother Syfullah Shahriar, Department of Soil Science for their encouragement, inspiration, cordial help and co-operation. I also express my gratitude to all officers and staffs of the Department of Soil science and farm division of SAU, Dhaka -1207 for their kind support and sincere co-operation during my study.

Finally, I express deepest sense of gratitude to my beloved parents, brothers, sisters, other family members, relatives, well wishers and friends for their inspiration, help and encouragement throughout the study period.

Dhaka Bangladesh October, 2012



The Author

ABSTRACT

EFFECT OF INTEGRATED NUTRIENT MANAGEMENT ON THE GROWTH AND YIELD OF BRRI DHAN 29

A field experiment was conducted to assess the effect of integrated nutrient management on the growth and yield of BRRIdhan29 at the research farm of Sher-e-Bangla Agricultural University, Dhaka-1207 during Boro season 2011-12. T₅ treatment produce the maximum grain yield of BRRIdhan29 due to the application of 100 kg N from urea along with 40 kg N/ha from cowdung. But the effect of cowdung along with nitrogenous fertilizer was the most pronounced than that of vermicompost or nitrogenous fertilizer alone. Similar effects were also observed on N, P, K content and their uptake by BRRI dhan29. The effect of 100 kg N from urea along with 40 kg N/ha from cowdung was statistically identical to treatments 140 kg N/ha from urea, 100 kg N from urea along with 20 kg N from cowdung and 20 kg N/ha as the source of vermicompost, 80 kg N from urea with the combiantion of 60 kg N/ha from cowdung, 80 kg N from urea with the combinaion of 60 kg N/ha as the source of vermicompost and 80 kg N from urea with the association of 30 kg N from cowdung along with 30 kg N/ha from vermicompost. In post harvest soils, the contents of organic matter, total nitrogen, available phosphorus and exchangeable potassium increased due to application of cowdung and vermicompost compared to initial soil. In the contrary, soil pH value decreased slightly as compared to that of initial soil. Application of urea-nitrogen alone slightly decreased the organic matter. The overall results indicate that 100 kg N from urea along with 40 kg N/ha as the source of cowdung was the best treatment in producing higher rice yield with sustenance of soil fertility.

TABLE OF CONTENTS

R TITLE	PAGE
ACKNOWLEDGEMENTS	1
ABSTRACT	ii
TABLE OF CONTENTS	iii
LIST OF TABLES	iv
LIST OF FIGURES	v
INTRODUCTION	1
REVIEW OF LITERATURE	3
MATERIALS AND METHODS	23
RESULTS AND DISCUSSION	33
SUMMARY AND CONCLUSION	62
REFERENCES	65
	ACKNOWLEDGEMENTS ABSTRACT TABLE OF CONTENTS LIST OF CONTENTS LIST OF TABLES LIST OF FIGURES INTRODUCTION REVIEW OF LITERATURE MATERIALS AND METHODS RESULTS AND DISCUSSION SUMMARY AND CONCLUSION



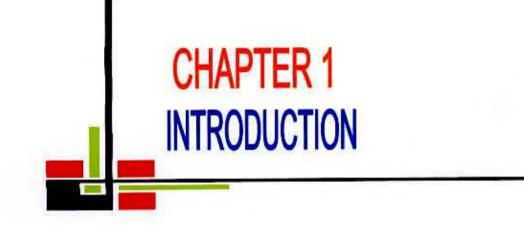
	Title	Page
Table 3.1	Physical and chemical properties of the initial soils sample	24
Table 3.2	Nutrient content of cowdung and vermicompost	24
Table 4.1.	Effect of integrated nutrient management on plant height, number of tillers, effective tillers and noneffective tillers per hill of BRRIdhan29	37
Table 4.2.	Effect of integrated nutrient management on panicle length, number of grain, number of filled grain, number of unfilled grain of BRRIdhan29	42
Table 4.3.	Effect of integrated nutrient management on weight grain, filled grain, unfilled grain per panicle and 1000-grain weight of BRRIdhan29	47
Table 4.4.	Effect of integrated nutrient management on raw grain yield, raw straw yield, dry grain yield and dry straw yield of BRRIdhan29	49
Table 4.5.	Effect of integrated nutrient management on nitrogen, phosphorus and potassium content of grain of BRR1dhan29	51
Table 4.6.	Effect of integrated nutrient management on nitrogen, phosphorus and potassium content of straw of BRRIdhan29	54
Table 4.7.	Effect of integrated nutrient management on nitrogen, phosphorus and potassium uptake by grain of BRRIdhan29	56
Table 4.8.	Effect of integrated nutrient management on nitrogen, phosphorus and potassium uptake by straw of BRRIdhan29	58
Table 4.9	Effect of integrated nutrient management on the pH, organic carbon and NPK content in post harvest soil of BRRIdhan29	61

LIST OF TABLES

LIST OF FIGURES

	Title	Page
Figure 4.1.	Effect of integrated nutrient management on plant height of BRRIdhan29	34
Figure 4.2.	Effect of integrated nutrient management on number of tiller per hill of BRRIdhan29	35
Figure 4.3.	Effect of integrated nutrient management on number of effective tillers per hill of BRRIdhan29	36
Figure 4.4.	Effect of integrated nutrient management on panicle length of BRRIdhan29	38
Figure 4.5.	Effect of integrated nutrient management on number of grain per panicle of BRRIdhan29	39
Figure 4.6.	Effect of integrated nutrient management on filled grain per panicle of BRRIdhan29	40
Figure 4.7.	Effect of integrated nutrient management on unfilled grain per panicle of BRRIdhan29	41
Figure 4.8	Effect of integrated nutrient management on weight of grains (g/panicle) of BRRIdhan29	44
Figure 4.9	Effect of integrated nutrient management on weight of filled grain of BRRIdhan29	45







পেরেবাংলা কৃষি বিশ্ববিদ্যালয় গন্থাগার মংযোজন নং 76 গান্ধর ক্রিকিকে তাং 7.12/3

CHAPTER I

INTRODUCTION

Rice is the staple food of Bangladesh belongs to Gramineae family cultivated throughout all areas of Bangladesh covering about 80% of the total cropped area and it constitutes about 97% of the total cereal production of the country (Bari *et al.*, 1997). About 6.03 million hectares of land are used for rice cultivation, the total production was 26.53 million metric tons during 2005-2006 (BBS- 2006). Out of total rice production in this county about 45% comes from Aman and the rest 8% and 47% come from Aus and Boro crops, respectively (BBS, 2006). The total production of rice in Bangladesh is not sufficient to feed for the peoples of the country.

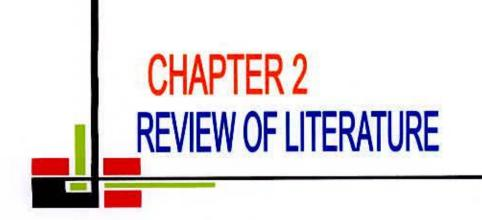
Integrated nutrient management is essential for carbohydrate use within plants and stimulates root growth and development as well as the uptake of other nutrients (Brady, 1990). Consistent and indiscriminate use of chemical fertilizers has caused serious damage to the soil health and ecology. There has been a gradual declining or stagnation trend in the yield almost all over the country which might be due to imbalance use of inorganic fertilizer, less use of organic manure such as cowdung, poultry manure, mustard oilcake and vermicompost. To get maximum yield through the application of organic and inorganic fertilizer is best option.

The organic manures viz. cowdung and vermicompost may be used as an alternative source of N which increases efficiency of applied N (Saravana *et al.*, 1987). Integrated use of organic manures with the combination of inorganic fertilizers can contribute to increase N content of rice soil as well as to increase long term productivity and enhancement of ecological sustainability (Gill and Meelu, 1982)

Combined application of cowdung and vermicompost along with chemical nitrogen fertilizer improves soil health and soil productivity but only use of nitrogenous fertilizer for a long period causes deterioration of physical condition and organic matter status and reduces crop yield. When cowdung and vermicompost are applied along with chemical fertilizers for efficient growth of crop, decline in organic carbon is arrested and the gap between potential yield and actual yield is bridged to large extent. (Rabindra *et al.*, 1985). Now a days, it is the demand of time to develop an integrated nutrient management program for higher crop yield and improved soil health ultimately increase the crop sustainability. Keeping these facts in mind the following objectives are undertaken:

- To assess the effects of cowdung and vermicompost along with nitrogen as the source of urea on growth and yield of BRRIdhan29.
- To evaluate the combined effect of cowdung and vemicompost with the combination of chemical nitrogen fertilizer on the nutrient uptake by BRRIdhan29.
- To examine the effect of cowdung and vermicompost along with nitrogenous fertilizer on soil properties.







CHAPTER II

REVIEW OF LITERATURE

A better understanding of the effects of organic and inorganic fertilizers on BRRIdhan29 in our soils will facilitate the development of suitable soil management practices for better production of the crops. This chapter includes the available information regarding the effect of cowdung and vermicompost along with chemical nitrogenous fertilizers on BRRIdhan29.

Effect of Nitrogen on the Growth and Yield of Crop

A field experiment was conducted in a typical lowland situation in farmer's field during the wet season of 1986. The results showed that the addition of N increased the number of ear-bearing tillers and number of grains/panicle. They also found that addition of N increased grain yield significantly (Ghosh, *et al.*, 1991).

An experiment with rice cv. Basmati 370 was conducted in sandy clay loam soil with 0, 30. 60, 90 and 150 hg N/ha and found that number of tillers/hill increased up to 16.4 and straw yield increased up to 9.1 t/ha with increasing N rate (Hussain *et al.*, 1989).

Reddy et al. (1986) reported that the higher yield was obtained through the application 90 kg N/ha to rice.

BRR1 (1987) observed that the highest yield of rice grain (5.7 t/ha) was obtained by the application of 120 kg N/ha.

BRRI (1986) found that the yield increased with the increasing rate of applied N and these were fairly related with the increasing number of panicles/unit area.

Carreres et al. (1996) observed that grain yield increased with increasing amount of N fertilizer upto 70 kg N/ha.

Effective tillers per m^2 was increase upto 60 kg N/ha in both the year of 1993 and 1994 through the application of 120 kgN/ha (Chander and Pandey, 1996).

Idris (1981) reported that the grain yield of all cultivars increased remarkably due to the application of chemical fertilizers; the yields were maximum with the maximum dose of N (120 kg N/ha) but with variable dose of P_2O_5 .

Islam and Bhuiya (1997) reported the effect of nitrogen and phosphorus on the growth, yield and nutrient uptake of deep water rice. They observed that nitrogen and phosphorus fertilization significantly increased the number of fertile tiller/m² and also that of grains/panicle which in turn resulted in significant increase grain yield. The application of 60kg N/ha alone gave 22% yield benefit over control.

Phongpan et al. (1988) reported that the grain and straw yield of rice increased significantly with increasing rates of urea application.

Senanayake *et al.* (1996) concluded that 10 kg/ha of N fertilizer had the positive effect on number of spikelet number when applied at growth stage but was too low to sustain the survival of the differentiated spikelets. Applications after panicle initiation did not lead to an increased survival of spikelets. Foliar N application at GS increased spikelet survival.

Thakur (1991) reported that the yield attributes like panicles/m² and panicle weight increased with increasing levels of N.

The application of nitrogen increased grains/panicle, 1000 – grain weight and straw yield. They also observed that N application increased N uptake (Sudhakara *et al.*, 1987).

The yield of paddy increased due to application of N up to 100 kg/ha (Maskina at al., 1987).

Wells et al. (1990) conducted a field experiment and found that the rice yield increased from 3236kg/ha without N to 7710kg/ha with 202 kg N/ha.

Effect of manures on the growth and yield of crop.

A pot experiment was conducted in 1997-98 to study the effects of organic and inorganic sources of nutrients on rice. They cited a significant increase in the available NPK uptake and rice grain yield by organic sources of nutrient (Ritamoni *et al.*,1999).

A significant increased in N, P and K uptake and also the nutritional status of soil with 5t/ha of FYM in rice based cropping system (Sharma and Mitra, 1991).

Al-Moshileh *et al.* (2005) conducted an experiment and found that vegetable and reproductive responses of potato to bio fertilization with chicken and pigeon manures at the rate of 0,4.0, 8.0, and 12.0 t/ha. The results obtained indicated that leaf area, number of tubers and marketable yield per plant were promoted by the rate of chicken manure. The point of profitable and marketable yield corresponded to the chicken manorial rate of 8.0 t/ha. The lowest yield was obtained when adding 12.0 t/ha of pigeon manure.

1 2

An experiment was conducted to investigate the response of wetland rice to N application in a loamy sand soil amended with cattle manure (60 kg N/ha) and poultry manure (80 kg N/ha). In the absence of urea N, poultry manure

increased the yield of rice grain which was 2.6 times higher than cattle manure (37%). Rice yield increased linearly with N rate whether or not the soil was amended with organic manure. Apparent recovery in the crop of N from poultry manure ranged from 38 to 82% compared with 51-69% from urea and 20-25% from cattle manure (Maskina *et al.*, 1988).

An experiment was conducted with farmyard manure (FYM) and urea alone or in different combinations equivalent to 100kg N/ha and found that the most noticeable effect of FYM was increased in water-soluble phosphorus. During the four seasons of investigation in the field and one season in pots, grain yield responses reduced as the proportion of N from FYM increased.

Bhadoria *et al.* (2003) carried out an experiment to evaluate the relative efficacy of organic fertilizer, processed city waste (PCW), vermicompost (VC) and oil cake pellets (OCP). They showed that use of organic fertilizers improved tolerance of rice plants to attack by pathogens and pests. They also reported that grain yield increased due to use of organic fertilizer.

BR-3 rice responded well to both nitrogen and phosphorus fertilizers without manure (Ahmed and Nuruzzaman, 1986). When applied with cowdung, only nitrogen fertilizer was necessary for a reasonably higher grain yield of 6t/ha.

Brancher et. al. (1998) reported that dry matter (DM) production and grain yields were highest in soil from the A horizon. NPK increased DM yields of above ground parts and grain yields in A and C horizons, while cattle manure increased values only in A horizon.

Budhar *et al.* (1991) reported that the plant height and grain yield of IR 60 was highest with application of poultry manure (6.63t/ha) and lowest with no manure application (5.17t):

Chitdeshwari and Savithri (2000) carried out a pot experiment to determine the effect of eight organic and inorganic fertilizers for growth and yield of rice. It was observed that the highest yield was found by green manure (6.25 t/ha) application.

Dao and Cavigelli (2003) reported that animal manure had long been used as an organic source of plant nutrients and organic matter to improve the physical and fertility condition of agricultural lands.

Dwivedi and Thakur (2000) observed that the highest grain yields of4.77 and 4.84 t/ha with green manure (Sesbania cannabina) treated plots whereas fertilizer treated plots (100; 60; 40 kg NPK/ha) gave 4.32 and 4.44 t/ha, respectively. The results revealed that green manure and biogas slurry saved 50 and 25% NPK fertilizers, respectively.

Govindasamy *et al.* (1994) reported that the use of poultry litter was more economical at high target yields of rice than at low target yields and it was more economical to use fresh litter than composted litter.

Gupta (1995) conducted a field experiment with different organic manures in India and reported that the application of pig manure (10 t/ha) produced the highest grain yield (4.5 t1ha) followed by poultry manure and FYM which produced yield of 4.1 and 3.9 t/ha of rice grain, respectively. The increase in rice yield with organic manure was 34 to 55% higher over the control and 5-22% higher over NPK fertilizer.

Gypsum and FYM improved significantly the grain yield of rice and substantially decreased pH and ESP (Exchangeable sodium percentage) of soil profile compared with the control (Swamp and Singh, 1994).

Iwaishai (2000) reported that organic fertilizer increased kernel enlargement after the panicle formation stage, increased ear number and panicle length.

Jeong *et al.* (1996) reported that the effects of organic matter on rice growth and grain quality. They reported that 5 t fermented chicken manure/ha in rice field increased N content in plants.

Kant and Kumar (1994) observed that application of FYM increased the number of effective tillers per hill significantly; number of grains per panicle and 1000-grains weight was also increased over control. At the maximum level of FYM (30t/ha) application, the increase of 48% tillers per hill, 14% number of grains per panicle, 4.5% weight of 1000 grains over control were recorded. They also concluded that higher rate of FYM (30t ha⁻¹) resulted 22% increase in grain yield over untreated plots.

Katyal and Gangwar (2000) found that the application of 25-50% of fertilizers in organic form gave the best yield stability.

Kaushik et al. (1984) conducted an experiment and found that the application of nitrogen, FYM and especially both increased the yield of rice.

Kim et al. (1985) conducted an experiment and found that the application of 10,20 and 30t/ha increased rice yield by 9, 20 and 25%, respectively.

Kwun et al. (1984) found that continuous application of P increased P concentration and FYM application increased organic matter, available P, exchangeable K and CEC in soil.

Lu et al. (1991) reported that N utilization by the rice plants was 22-24% from chicken manure and 35-53% from urea but the residual N in soils was 30-42% of chicken manure and 23-33% of urea.

McAndrews *et al.* (2006) conducted an experiment to investigate the residual effect of fresh or composted hoop house swine manure on the growth and yield of soybean. During both years, soybean plants from manure-amended plots were significantly taller and had a thicker stem diameter than plants from the other plots. The manure-treated plots produced 39% greater soybean leaf area than the control in 2001 and 11% greater leaf area than the urea-amended plots in 2002. There was a 21 to 34% greater K concentration in soybean plants grown in the manure-amended sites than in the other plots. Soybean grain yield was 0.2 to 0.5 Mg ha⁻¹ greater in the manure-treated plots than the control or urea-fertilizer plots.

Mendoza (2002) found that the organic inputs were productive to increase yield in rice production.

Miah et al. (2006) stated that an application of poultry manure with soil test basis (STB), IPNS and AEZ based fertilizer gave higher grain yield compared to other organic materials

Mubaric *et al.* (1999) conducted a long-term experiment and farm survey to evaluate the effects of green manures on yield, stability, and profit in rice- based cropping systems. Green manure (GM) was not superior to organic fertilizer in terms of agronomic efficiency. Use of GM destabilized rice yield, and had higher unit production cost than N fertilizers.

Rajput et al. (1992) found that the application of farmyard manure increased the grain yield significantly compared to control.

Ram et al. (2000) reported that the use of 30 or 60 kg N/ha from organic sources in a total application of 120 kg N/ha increased grain and straw yields, N uptake and recovery, grain nutritive value, decreased soil P and increased soil fertility and economic returns.

Ranjha *et al.* (2001) reported that the response of rice to Zn, P and FYM was studied in green house by using sandy clay loam soil. Different combinations of N,P,K and Zn were applied at the rate of 120-80-60 and 20 kg ha⁻¹ along with FYM at the rate of 12 Mg ha⁻¹. All the growth parameters of rice increased with P application over control. Paddy and straw yields produced maximum by the application of FYM along with NPK+Zn. Nitrogen, P and K contents increased with the application of NPK fertilizer along with FYM and Zn but there was significant decrease in P contents by the application of Zn. Zinc contents were found maximum in those treatments where Zn and Zn+P were applied with NPK. The post harvest soil analysis showed that NPK contents were higher in pots with FYM incorporation but Zn was high in pots treated with ZnSo₄.

Rochayati *et al.* (1988) observed that the application of 5 t/ha stubble manure produced a similar yield of rice as 20 kg P/ha from TSP without stubble manure. This indicated that 5 t/ha of stubble substituted 20 kg P_20_5 / ha.

Sing *et al.* (1987) conducted a field trial on a loamy sand soil where poultry manure was applied as N source for wet land rice cv. PR 106. Nitrogen at the rate of 0, 60, 120 or 180 kg N/ha as urea in equal split was applied at 7,12 and 42 days after transplanting and as poultry manure incorporated into the soil at the last puddling. Nitrogen from poultry manure the rate of 60, 120 and 180 kg N/ha produced rice grain yields equivalent to those with 168 kg N/ha as urea, respectively. On the basis of N uptake, poultry manure N was 80% as efficient as urea N at all rates of application.

Tahir et al. (1991) conducted an experiment with rice cv. Basmati 385 grown on a sandy clay loam at Faisalabad in 1980 with various combinations of NPK, $ZnSO_4$ and FYM. Yield was 1.71 t/ha without fertilizers and 4.32 t/ha with 60 kg N, 40 kg P₂0₅, 30 kg K₂O but 5t FYM /ha without inorganic fertilizers produced 3.54t grain/ha and gave the highest value.

The application of dairy cow slurry to rice at the rate of 100 t/ha increased N uptake between ear formation and heading (Kawabata and Miyamatsu, 1984).

The applied organic fertilizer increased rice yield, improve crop growth. They also recommended it for sustenance of soil fertility (Zahid *et al.*, 2001).

Tiwari et al. (1980) found that efficiency of FYM was 23% for the first crop but when the residual effect was considered it ranged upto 50%.

Verma (1991) observe that incorporation of FYM significantly increased the concentration of N, P and K in paddy grain and straw.

Verma and Dixit (1989) observed that application of straw mulch and FYM increased the uptake of N, P and K with and without applied nitrogen at tillering as well as harvest stages.

Effects of urban wastes on the growth and yield of crop.

The effect of compost made from urban waste on corn plant growth was investigated. Two types of compost were used: the selected compost (SC), produced from organic waste selectively collected; and the non-selected compost (NSC), taken from a 15-years old cell from the canabrava land-fill Brazil. Plants cultivated with SC presented a superior grain, being of 52.5% in stem diameter, 71.1 and 81.2% root and stem biomasses respectively. Chlorophy II content alterations were observed in plants from treatments using 30 ton compost ha⁻¹ does onwards (Lima J.S *et al.*, 2004).

Marjovvi et al. (2002) conducted a study to obtain information about municipal compost on the soil properties, quality and quantity of sugar beet. A field study was

conducted at Baraan Research station with sugar beet- wheat rotation in permanent plots.

Dav Arinejad *et al.* (2002) conducted an experiment in Khorasan agricultural research center in order to investigate the effect of municipal compost and its fortification with chemical fertilizers on growth and yield of sugar beet. Applicant of compost, animal manure and chemical fertilizer increased root and sugar yield compared with control. Using 40 Mgh⁻¹ compost along with 50% chemical fertilizer had a higher yield than chemical fertilizer alone.

Bhattacharyya P *et al.* (2005) reported the suitability of municipal solid waste compost (MSWC) application to submerged rice paddies in the perspective of metal pollution hazards associated with such materials. The experiment was conducted at west Bengal, India. The treatment consisted of control, no input, MSWC at 60 kg N ha⁻¹, Well decomposed cow manure (DCM), at 60 kg Nha⁻¹, MSWC (30 kg Nha⁻¹)+ urea (30 kg N ha⁻¹), DCM (30kg Nha⁻¹) + urea (30kg Nha⁻¹) and Fertilizer, (at 60:30:30 NPK kg ha⁻¹) through urea, single super phosphate and muriate of potash respectively). Soil microbial biomass-C (MBC), MBC as percentage of organic-C, urease and acid phosphatase activities were higher in DCM than MSWC treated soils, due to higher amount of biogenic organic materials like water soluble organic carbon, carbohydrate and mineralizable nitrogen in the former. The studied parameters were higher when urea was integrated with DCM or MSWC compared to their single applications.

Bai bourdi A et al. (2007) reported that organic fertilizer such as municipal solid waste compost are quite rich in plant nutrients. Municipal compost were applied at three levels (5,10 & 15 t/ ha) in rice filed. The highest yield was obtained at the rate of 15t/ha.

An experiment was conducted to evaluate the effect of municipal waste compost leachate (MWCL) on *capsicum annum* plant and chemical properties of a clay loam soil with five ratios of MWCL to irrigate water (0,20,40,60 and 100 percent) treatments. The treatment with 20 percent MWCL increased plant fresh and dry weight, fresh and dry weight of green chili. Plant content of N, P and K increased with increasing concentration of MWCL. The use of 20 percent MWCL seems to cause increasing green chili yield. An application of high concentration due to increase of EC of soil solution (Astrael *et al.*, 2006).

Integrated effect of organic and inorganic fertilizers on the growth and yield of crop.

A field trail on Boro production through integration of organic, bio and chemical fertilizers showed that a combination of inorganic (80-60-40-30-5) kg N-P-K-S-Zn/ha) and organic fertilizer give the significant yield and growth (Kader *et al.*, 1998).

A pot experiment was carried out with rice cv. Sakoli-6 and observed that grain yield and P percentage were highest with the NPK + FYM rates; N percentage in grain was highest with the highest NPK rate without FYM (Kadu *et al.*, 1991).

Ahmed and Rahman (1991) observed that the application of organic matter and chemical fertilizer increased tiller number and panicle length of rice and also increased straw and grain ylelds.

Ahmed and Reddy (2002) conducted a field experiment to optimize fertilizer recommendation of N,P and K through chemical fertilizers, FYM and GM using soil test values. They recommended 3 doses, viz, inorganic fertilizers alone, inorganic + FYM, and inorganic + GM for attaining 35 and 45 q/ha of rice in alluvial soils. Ali (1994) carried out several experiments on integrated nutrient management at different places of Bangladesh and reported that when boro rice receiving total chemical fertilizers were followed by T. aman rice, receiving the same, the yield increase over the control was 86% for straw, but this figure was102% when boro was fertilized with 100% chemical fertilizer + 5 t FYM /ha followed by T. aman rice with only 100% chemical fertilizer.

An experiment was conducted on rice grown with annual applications of either 10 or 20t FYM /ha or 10 t FYM with 80 kg each of N, P_2O_5 and K_20 and found that the average unpolished rice yields over the 5 years were 3.66 t/ha with 10t FYM /ha, 3.53 t with 20t FYM/ha and 5.92t with FYM+NPK fertilizer. Plant height, number of stems/m² and panicle number all showed similar difference to those shown on yields but the number of grains/panicle was highest with 10t FYM/ha (Kobayashi *et al.*, 1989).

An experiment was conducted with organic and inorganic sources of N in rice found 4.17 t/ha of grain yield with 66% N from FYM and the rest urea against 4.03 t/ha with 100% from prilled urea (Pandey and Tripathi, 1993).

Bharadwaj and Tyagi (1994) reported that the highest grain yield was obtained with an application of recommended NPK fertilizers + 15t FYM /ha and the lowest from control.

Bhuiya and Akhand (1982) found that the number of tillers per plant at maximum tillering stage was 16 to 24 due to application of organic material in combination with (e.g. mustard oil cake, cowdung, water hyacinth, rice straw) chemical fertilizers (NPK).

Bhuiyan and Zaman (1984) carried out a pot culture experiment reported that the decomposed cowdung at the rate of 1.5% dry weight basis produced similar grain yield to that of the recommended fertilizer but significantly higher than that of compost.

Calendacion *et at.* (1990) observed that the highest total rice yield was produced by 220-70-70 kg NPK + 12 t chicken manure/ha. They concluded that rice and potatoes could profitably be grown in rotation, when chicken manure applied to potatoes which result residual effects for a following rice crop.

Chettri *et al.* (2002) conducted an experiment on rice cultivation under chemical fertilizer with or without FYM. They found that the highest number of effective tillers, grains per panicle, percentage of filled grains, 1000grain weight and grain yield (44.05 q/ha) where obtained from the application of 60,3 and 10 kg N, P₂O₅,K₂O with FYM/ha.

Ghosh (1994) conducted an experiment during 1988-90. They studied the influence of organic and inorganic fertilizers on the performance of rice and fish in a dual culture system. They reported that the grain and dry matter yield of rice were increased when inorganic N fertilizer (560 kg/ha) or combination of organic and inorganic N fertilizer was applied.

Ghosh *et al.* (1994) carried out an experiment with rice reported an increase in grain yield when inorganic N fertilizer (50 kg N/ha) was applied alone or when a combination of organic (10 t FYM/ha) and inorganic N fertilizer (29kg N/ha) were applied as compared with organic sources (20 kg FYM /ha) alone

Gill and Meelu (1983) observed that paddy yields of rice/wheat sequence on loamy sand significantly increased with 12t FYM + 80 kg N/ha.

Gupta et al. (1995) reported that the highest yield of rice was obtained with the combined application of poultry manure and P. In addition, the concentration of phosphorus in rice tissue at different stages and P uptake at maturity, increased with the application of P and/or manure. They also stated that the highest uptake P was recorded with combined application of poultry manure and P.

Islam (1995) carried out an experiment with different doses of fertilizer-N, cowdung and fertilizer *sesbania*, and reported a significant yield increase with fertilizer-N, cowdung compared to fertilizer-N alone in T. aman rice.

Kamiyama et al. (1995) reported that an application of chemical fertilizers with F'YM produced the highest grain yield of rice.

Labios et al. (1994) reported the advantage of using GM, AM (animal manures) and composted agricultural wastes together with chemical fertilizers. It was observed that agricultural wastes had significant effect on rice yield.

Liao (1989) conducted an experiment with application of "King" (a new organic inorganic fertilizer) containing about 30% humus and about 16% N,P and K. He reported that it gave higher yields usually > 15% and costs were lower especially on cropland, which contained low organic matter.

Maskina and Meelu (1984) observed that mean rice grain yield obtained with 80 kg N + 12t FYM/ha (5.8 t/ha) was comparable to that with 120 kg N/ha (5.6 t/ha).

Maskina *et al.* (1986) carried out an experiment with poultry manure and FYM on rice cv. PR 106 to supply 75kg N/ha and supplemented with 80 or 120 kg N/ ha applied as urea. Rice yield ranged from. 3.3 t with no manure to 7 t/ha with poultry manure + 120kg N/ha.

Mathew and Nair (1997) carried out a trial with applied organic fertilizer alone or in combination with NPK fertilizers. They revealed a significant improvement of soil productivity and yield properties. Miah et al. (2004) observed that 5.6-6 t/ha-grain yield with application of 2t/ha poultry manure plus 120 kg N/ha in Boro season

Mobbayad (1981) conducted an experiment and showed that use of organic and inorganic fertilizer in 50:50 ratio gave yield similar to pure chemical fertilizer.

Mondal *et al.* (1990) observed with a field trial in 1984-85 with rice grown in sandy clay loam soil that the application of 0 and 10t FYM/ha gave average paddy yields of 1.90 and 2.69 t/ha, respectively. Application of 40 kg N/ha or N + $P_2O_5 + K_2O$ at the rate of 40 + 20 + 20, 60+ 40 + 40 or 80 + 60 + 60 kg/ha gave yields of 3.17, 3.40, 3.59 and 4.0 t/ha without FYM, respectively. The number of panicles/m² and spikelets/panicle, percentage of filled grains and 1000-grain weight were increased with increasing NPK rates and FYM application.

More (1994) found from a 3- years study, that the application of 25 t/ha FYM plus 20 t/ha press mud was the best for increasing y1eld of rice and wheat.

Rajput (1995) observed that application of organic matter through farm wastes with 50% or more N gave higher grain yield than the addition of organic matter (OM) alone.

Rajput and Warsi (1992) conducted a field trial with different levels of inorganic and organic sources of N in rice nutrition and residual effect of organic sources in the following crop (wheat) and reported that an addition of 10t FYM/ha saved 50kg N/ha in grain production.

Raman et al. (1996) carried out a field trial during 1984-94 with inorganic and organic inorganic nutrient supply system on rice-wheat cropping system. They observed that in the first year yield was highest with organic fertilizers only. After 2-3

years, the combination of organic and inorganic fertilizers gave similar yields to the inorganic treated plots, while after 3-4 years the combined fertilizer started giving higher yield than the inorganic source.

Ranjha *et al.* (2001) carried out an experiment about rice response to applied nutrients. The combination N,P,K and Zn+FYM resulted in the greatest plant height (99.29 cm), grains per panicle (111,33), thousand –grain weight (19.47 g), grain yield per pot (53.67 g) and straw yield per pot (57.73g).

Rao and Moorthy (1994) observed that combined application of organic and inorganic fertilizer was found to increase the grain yield of rice over organic or inorganic fertilizers applied alone. Application of organic and inorganic fertilizers in equal proportions was found to produce higher and sustained yield 'in irrigated rice.

Rao and Sitaramyya (1997) carried out a pot experiment to test the changes in soil nitrogen forms, uptake and grain yield due to integrated nutrient management of rice through conjunctive use of fertilizer urea with FYM, biogas slurry, poultry manure and the green manures *gliricidia and Azolla*. Nitrogen uptake by rice was in the order *Azolla>Gliricidia>*poultry manure>bio gas slurry. None of the organic sources had any specific positive influence on total or available N contents of soil at any stage. The contents had increased at 45 and 60 days after treatment due to soil nitrogen transformation and later decreased at harvest due to plant utilization.

Saleque et al. (2004) stated that Poultry manure may be a good source of organic matter and nutrients for rice production.

Salik (1999) observed a field investigation during the season of 1995 and 1996, rice was grown with difference combinations of poultry manure, farmyard manure and

green manuring with Sesbania rotstrata and chemical nitrogen fertilizer (Urea) in 50:50 ratios. The grain yield, straw yield, gross return, net return and net return per rupee investment were higher when different types of organic amendments were applied than where nitrogen was applied as urea alone.

Satyanarayana *et al.* (2002) carried out an experiment on integrated use of organic and inorganic fertilizers. It was obtained that the application of FYM at 10 t/ha and inorganic fertilizer at 120:60:45 kg N: P2O5: K₂O/ha increased grain and straw yields, tiller number, filled grains per paincle, and 1000- grain weight.

Sharma *et al.* (1987) found better crop growth and improved soil productivity due to application of FYM and N fertilization, which resulted in significant improvement in yield and yield attributes of rice and wheat consequently higher grain yields as compared with unfertilized plots.

Singh *et al.* (1996) conduct a field experiment in Ludhiana, Punjab, India, where irrigated rice was given 60,120 or 180 kg N/ha/yr as poultry manure, urea or poultry manure + urea. In the first year, poultry manure did not perform better than urea but in the third year, 120 and 150 kg N as poultry manure produced significantly higher grain yields than the same rates as urea. Poultry manure sustained the grain yield of rice during the three years while the yield decreased with urea.

Singhania and Singh (1991) carried out an experiment with various combinations of 0-40 kg N/ha as manure and 0-120 kg N/ha as inorganic fertilizer. They observed higher yield and P uptake when N was applied in a combination of organic and inorganic forms.

The application of 30 kg N/ha in the form of FYM at pudding and 30 kg N/ha as urea at planting gave grain yield comparable to that of 60 kg N/ha as urea applied in 3 splits. Application of lime with FYM, 2 weeks before planting showed beneficial effect during initial growth stages on dry matter production through stimulated mineralization of N from FYM and the combined application of urea and FYM also showed residual effect (Khan *et al.*, 1986).

The application of FYM provided considerable direct and residual effect on crop yields and improved soil fertility (Meelu and Moris, 1987).

The application of organic and inorganic fertilizers at 50:50 ratio gave the best yield of rice. Gunasena and Ahmed (1977) observed that combined application of organic and inorganic fertilizer was found to increase grain and straw yields of rice over organic or inorganic fertilizers applied alone (Haga and Dayag, 1989).

Vanaja and Raju (2002) conducted a field experiment during 1996-97 on integrated nutrient management practice in rice crop. It was obtained from different combination of chemical fertilizer with poultry manure (PM) 2 t/ha given highest grain and straw yield.

XuQ et al. (1989) reported that the proper use of fertilizer contributed both to the yield and to the quality of the product. In trials with late rice, application on NPK fertilizer increased yields by 49.2% and organic manure applied in addition to the NPK increased yields by 54.7%. The organic manure alone increased yield by 22.1%.

Effect of fertilizers and manures on the properties of the post-harvest soil

Singh. et al. (1985) reported that organic manures increased the organic carbon and available N content in soil and available phosphorus was increased with FYM.

Shivaramu et al. (1994) found that bulk density was reduced by organic residues incorporation.

Sharma and Sharma (1994) observed that application of organic fertilizer decreased soil bulk density and increased infiltration rate. They also observed that increased soil organic carbon content and the application of organic fertilizer availability of soil N, P and K.

Nahar et al. (1996) carried out a field experiment in Bangladesh in 1992 with rice cv. BR-14 which received a combination of 0.75 or 100 kg N/ha as urea and 10 t/ha of rice straw, fresh ipil-ipil (*Leucaena leucocephala*) leaves as green manure, fresh cattle manure or composted rice straw + cattle manure. They observed that organic matter and urea-N improved the organic carbon content of soil significantly. Available nitrogen content was improved significantly only due to addition of urea-N. Grain yield of rice was increased markedly due to application of manure.

More (1994) concluded from 3-years study that application of 25 t/ha FYM plus 20 t/ha pressmud deceased the soil pH and increased organic matter content and availability of N, and K in soil.

Mian, et al. (1983) observed that some beneficial effect of N, P and FYM on organic carbon but their effects on exchangeable K was very negligible.

Mian and Eaqub (1980) observed that N,P and K alone and in combination had no effect on soil pH but the application of farmyard manure and green manure slightly decreased the pH value. Organic carbon content was increased with chemical fertilizer in combination with FYM and green manure but decreased due to chemical fertilizer only.

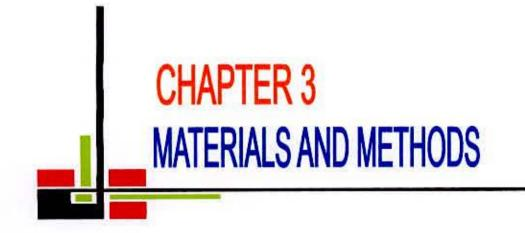
Hoque and Mannan (1980) reported the effect of individual or combined application of phosphate fertilizers and farmyard manure on some soil properties. They found that a considerable increase in soil organic matter content and available P in soil due to separate or combined use of TSP, MP and FYM. The single application of FYM recorded the highest value of soil organic matter.

Gani and Singh (1988) observed that available P was significantly higher when FYM was applied to rice where as the trend was reverse in case of available K.

Cassman (1995) reported that K availability and uptake were increased with increasing organic matter.

Brancher *et al.* (1996) carried out pot trial in greenhouse, with rice cv. BRIRGA 409 sown in A or Cg horizons of a low humic clay soil mixed with cattle manure, rice straw, NPK or lime alone or in all possible combinations of 2, 3 or 4 components. They found that addition of NPK and/or lime with or without manure reduced Fe concentration in above ground parts of plants grown on the Cg horizons, whilst manure alone increased Fe concentration.

Bahman *et al.* (2004) conducted an experiment to observe the residual effects of N-and P-based manure and compost applications on corn grain yield and N uptake lasted for at least one growing season while the effects on soil properties were longer lasting. Soil P can contribute to crop P uptake for> 4 yr after N-based manure of compost application had ceased. Effects of manure and compost applications significantly increased soil electrical conductivity and pH levels and plant-available P and NO₃-N concentrations.



CHAPTER III

MATERIALS AND METHODS

A brief description of the types of soil, nature of crops, design of experiment, treatment, cultural operations, collection of soil and plant samples and analytical methods followed in this experiment. The chapter has been described as below:

Soil

The experiment was carried out at research farm of Sher-e-Bangla Agricultural University, Dhaka-1207 during Boro season of 2011-2012. The morphological, physical and chemical characteristics of soil are shown in Tables 3.1 and 3.2, respectively.

Crop

BRRIdhan29 a high yielding variety was used as the test crop in the Boro Season. The variety was released by Bangladesh Rice Research Institute (BRRI), Joydebpur, Gazipur for Boro season. Life cycle of these variety ranges from 150-160 days in Boro Season (BRRI, 1995).

Seedling raising

A well puddled land was selected for seedling raising. The sprouted seeds were sown uniformly as possible and covered with thin layer of fine earth. Proper care of the seedlings in the nursery was taken.

Physical properties	Value
Sand (%)	17.60
Silt (%)	47.40
Clay (%)	35.00
Porosity (%) 44.5	
Texture	Silty loam
Bulk density (g/cc)	1.45
Particle density (g/cc)	2.52
Chemical properties	Value
Soil pH	5.70
Organic Carbon (%)	0.74
Total N (%)	0.043
Available P (mg /kg soil)	16.90
Exchangeable K (meq/100 g soil)	0.12
Available S (mg/kg)	12.0
Available S (mg/kg)	12.0

Table 3.1 Physical and chemical properties of the initial soils sample

Table: 3.2 Nutrient content of cowdung and vermicompost

Sample	Nutrient content (air dry basis)		
	N (%)	P (%)	K (%)
Cowdung	1.20	1.00	0.70
Vermicompost	2.00	1.90	0.80

Land Preparation

Land was prepared for the cultivation of BRRIdhan29. First it was ploughed with a power tiller. The soil was saturated with adequate supply of irrigation water and finally prepared by successive ploughing and cross ploughing followed by laddering. The unexpected residues were removed from the experimental plot.

Lay out of the experiment

The experiment was carried out in the Randomized Complete Block Design (RCBD). The entire experimental area was divided into 3 blocks representing the replications to reduce soil heterogeneity and each block was subdivided into 12 unit plots with raised band as per treatments. Thus, the total number of unit plots was 36, treatments were twelve. The unit plot size was $3.5 \text{ m} \times 2.0$ m and the plots were separated through raising soil band upto 25 cm from the soil level. The blocks were separated by 1.0 m drains. The treatments were randomly distributed within each block.

th

RI	R ₂	R ₃
← 3.5 m → 2.0m		
T ₆	T ₂	T ₁₁
T ₂	T ₇	T ₈
T ₁₀	T9	T ₁
T ₄	T ₅	T ₇
T ₁₂	T ₁₀	T9
T ₅ In	1. T ₈	T ₆
T9	T ₁₂	T ₂
T7	T ₁₁	T ₃
T1	T ₆	T ₁₂
T ₈	T1	T ₅
T ₃	T4	T ₄
T ₁₁	T ₃	T ₁₀

Fig: 3.1 Lay out of the experiment

A ASRICULTURAL UNITED A SHEEL A SHEEL

Treatments:

- T1: 140 kg N/ha from Urea + P K S & Zn as per recommendation
 - (35, 120, 20, 2.5 kg/ha, respectively) from Chemicals.
- T₂: 120 kg N/ha from Urea+ 20 kg N/ha from Cow dung (CD)
- T₃: 120 kg N/ha from Urea+ 20 kg N/ha from Vermicompost (VC).
- T4: 120 kg N/ha from Urea+ 10 kg N/ha from (CD)+10 kg N/ha from vermicompost (VC)
- T₅: 100 kg N/ha from Urea+ 40 kg N/ha from Cow dung (CD)
- T₆: 100 kg N/ha from Urea+ 40 kg N/ha from Vermicompost (VC).
- T7: 100 kg N/ha from Urea+ 20 kg N/ha from(CD)+20 kg N/ha from Vermicompost (VC)
- T8: 80 kg N/ha from Urea+ 60 kg N/ha from Cow dung (CD)
- T9: 80 kg N/ha from Urea+60 kg N/ha from Vermicompost (VC)
- T10: 80 kg N/ha from Urea+ 30 kg N/ha from cowdung (CD)+30 kg N/ha from Vermicompost (VC)
- T₁₁: 70 kg N/ha from cowdung (CD)+70 kg N/ha from Vermicompost (VC)
- T12: No Chemicals and no Manures (Control)



Fertilizer, cowdung and vemicompost application

BARC manual (BARC, 2007) was followed for application of fertilizers and for selecting the manurial dose, the findings of previous works were kept in mind. Well decomposed cowdung and vermicompost were applied as per treatments during final land preparation.

The sources of nitrogen, phosphorus, potassium, sulpher and zinc used in the experiment were urea, TSP, MoP, gypsum and zinc oxide respectively. The rest except urea was applied during final land preparation. Urea was top dressed in three equal installments (splits) at 15, 35 and 60 days after transplanting.

Transplantation

Thirty five days old seedlings were transplanted in the experimental plots on 10 January, 2012. Distances of 20 cm from row to row and 15 cm from plant to plant were maintained.

Intercultural operations

The crops were infested by pests which were controlled through the application of ripcord. Necessary intercultural operations like weeding and irrigations were done as and when necessary.

Harvesting

The crops were harvested plot wise at maturity after 155 days in Boro season on 11 may 2011.

Sample Collection

From each plot five hills were randomly selected to keep records on yield and yield contributing characters. The selected hills were collected before the crop was harvested and necessary information was recorded accordingly. The grain and straw samples were also kept for chemical analyses.

28

Soil

The initial soil sample was collected from the experimental field before manuring and fertilization. Five samples of 0-15 cm depth were collected, mixed, air-dried, ground and sieved through a 2 mm (10 mesh) sieve. The composite sample was stored in clean polyethylene bag for physical and chemical analyses. Post-harvest soil samples of 0-15 cm depth were also collected from each plot.

Data collection

Plant height : Plant height was measured from the ground level to the top of the panicle. From each plot, five hills were recorded.

Number of tillers: Five hills were taken at random from each plot and total number of tillers (effective and non-effective tillers) was counted, the average of which was considered as total number of tillers per hill.

Panicle length : Panicle length was measured from basal node of the rachis to apex. Each observation was a mean of 5 hills.

Number of grains and filled grains/ panicle : The number of grains and filled grains/ panicle were counted and averaged.

1000-grain weight : Thousand grains were counted and weighed.

Grain and straw yields : The crop was harvested and the grain and straw obtained from each unit plot were dried and weighed carefully. The results were express as t/ha.

Soil Analysis

The initial soil sample was analyzed for particle size distribution, particle density, bulk density, pH, organic carbon, total nitrogen, available P and exchangeable K (Table 3.2). Post harvest soil samples were analyzed for pH, organic

matter, total nitrogen, available P, exchangeable K, available S and cation exchange capacity.

Textural class: Particle size analyses of soil was done by hydrometer method (Black, 1965) and the textural class was determined by plotting the values for %sand, %silt and %clay to the Marshall's triangular coordinate following the USDA system.

Particle density : Particle density of soil was determined by volumetric flask method (Black, 1965) following the formula:

Particle density (Dp) = $\frac{\text{Weight of soil (solid)}}{\text{Volume of soil (solid)}}$ g/cc

Bulk density : Bulk density of soil was determined by core sampler method following the formula:

Bulk density $(D_b) = \frac{\text{Weight of oven dry soil}}{\text{Volume of soil (solid)}} g/cc$

Porosity : Porosity of soil was calculated from the following formula given by Vomocil (1965).

Total porosity (%) = $100 - \frac{D_b}{D_b} \times 100$ Where, D_b = Bulk density (g/cc)

 D_b = Particle density (g/cc)

Soil pH : Soil pH was measured with the help of a glass electrode pH meter using soil water suspension of 1:2.5 as described by Jackson (1962).

Organic carbon :Organic carbon was determined following the wet oxidation method as described by Page et al. (1982)

Total nitrogen :Total nitrogen of soil was estimated following the microkjeldahl method. The soil was digested with H₂O₂ and conc. H₂SO₄ in presence of the catalyst mixture ($K_2SO_4:CuSO_4$ 5 H₂O: Se in the ratio 10:1:0.1) and nitrogen in the digest was determined by distillation with 40% NaOH followed by titration of distillate trapped in H₃B0₃ with 0.1 N H₂SO₄ (Page, *et al.* 1982).

Available phosphorus : Available phosphorus was extracted from the soil with 0.5 M NaHC0_3 at pH 8.5. The phosphorus in the extract was then determined by developing the blue colour by SnCl₂ reduction of phosho-molybdate complex and measuring the colour calorimetrically at 660 nm (Olsen *et al.* 1954).

Exchangeable potassium : Exchangeable potassium of soil was determined from 1 N ammonium acetate (pH 7.0) extract of the soil by using flame-photometer.

Chemical analyses of grain, straw, cowdung and vermicompost.

Preparation of samples : Grain and straw samples were dried in an oven at 65^oC for 48 hours and then ground by a grinding machine to pass through a 20 mesh sieve and stored in small paper bags into a desiccators. Representative cowdung and vermicompost samples were dried and prepared followings. Then the samples were analyzed for N,P and K.

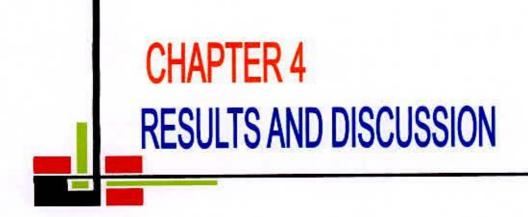
Digestion of samples with nitric-perchloric acid : 0.5 g was transferred into a dry clean 100 ml kjeldahl flask. A 10 ml of diacid (HNO₃ : HClO₄ in the ratio 2:1) was added. After leaving for a while, the flask was heated at a temperature slowly to raise upto 200° C. Heating was momentarily stopped when the dense white fumes of HClO₄ occurred and after cooling, 6 ml of 6N HCl was added to it. The contents of the flask were boiled until they became sufficiently clean and colourless. P, K and S contents were determined from this digest.

Nutrient uptake: Nutrient uptake by grain and straw was calculated by multiplying the yield (oven dry basis) with the corresponding nutrient content.

Statistical analysis

The analysis of variance for the crop characters and also the nutrient content of the plant samples were done following the ANOVA technique and the mean values were adjudged by Least Significant Difference Test (LSD).





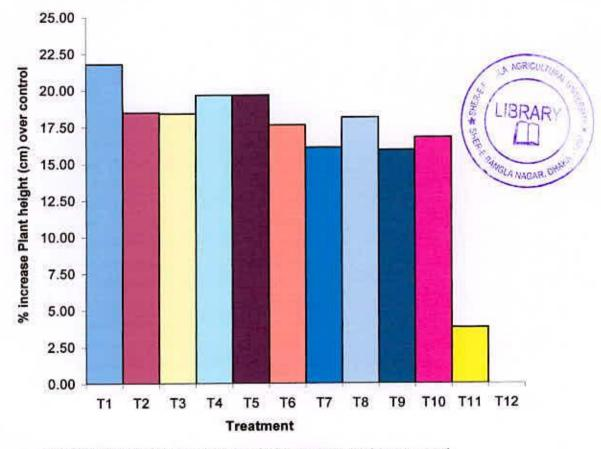
CHAPTER IV

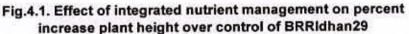
RESULTS AND DISCUSSION

The results of the experiment conducted under field conditions are presented in several Tables and Figures. The experiment was conducted to study the effect of integrated nutrient management on the growth and yield of BRRIdhan29. The results are presented and discussed under the following parameters.

Plant height

Plant height was significantly influenced by cowdung and vermicompost and inorganic nitrogenous fertilizer (Table 4.1). Plant height ranged from 95.73 to 78.60 cm. The highest plant height (95.73 cm) was recorded in the treatment T₁ receiving 140 kg N/ha as the source of urea. Treatment T1 was statistically identical with T2. T3. T₅, T₆ and T₈. Cowdung and vermicompost along with nitrogenous fertilizer performed better in recording plant height compared to other treatment combination except only use of chemical nitrogenous fertilizer in T1. However, plant height recorded either with single or combined application of nitrogen and manure or vermicompost was higher than that of control treatment. The lowest plant height (78.60 cm) was observed by control treatment having no cowdung or vermicompost even any chemical fertilizer. Treatment T1 receiving 140 kg N/ha from urea fertilizer produced 21.79% higher plant height compared to control treatment (Fig. 4.1). Plant height in BRRIdhan29 increased by the application of farm wastes (Budhar et al. 1991). Hoque (1999) found that plant height significantly increased with the application of cowdung along with chemical fertilizer. The increased plant height through the application of FYM along with N, P and K was also reported by many other scientists (Kobayashi et al. 1989, Maskina et al. 1987). Maximum plant height in BRRIdhan29 due to the application of poultry manure at the rate of 3t/ha along with 50% soil test basis fertilizer in boro season Anonymous (2007).





Number of tillers per hill

Number of tillers per hill was significantly influenced by cowdung and vermicompost along with chemical nitrogen fertilizer (Table 4.1). Maximum number of tillers per hill (24.87/hill) was recorded in T₃ treatment receiving 20 kg N from vermicompost along with 120 kg N/ha as the source of urea. Vermicompost in association with chemical nitrogen fertilizer exerted positive effect on the number of tillers per hill. Cowdung and vermicompost in combination with nitrogenous fertilizers showed better performance than only nitrogen fertilizers. The lowest number of tillers per hill (18.40/hill) was noted by control (T₁₂) treatment. Treatment T₃ produced

35.16% higher number of effective tiller per hill than control treatment (Fig. 4.2). Ahmed and Rahman (1991) recorded significantly increased tiller number of rice due to cowdung or vermicompost along with chemical nitrogen fertilizers. Aptosol (1989) also found that combined application of organic and inorganic fertilizers increased the number of tillers per hill.

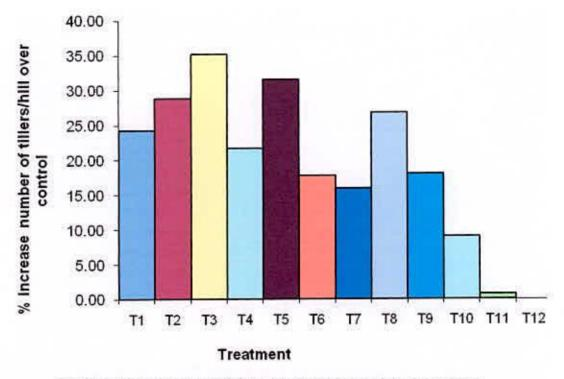


Fig.4.2. Effect of integrated nutrient management on percent increase number of tillers per hill over control of BRRIdhan29

Number of effective tillers per hill

There was a significant effect of the treatments on number of effective tiller per hill (Table 4.1). All the treatments significantly produced higher number of effective tillers per hill over control treatment. Application of 20kg N /ha from cowdung along 120 kg N/ha as the source of urea produced the highest number of effective tillers (24.00/hill). Treatment T₅ produced 34.30% higher number of effective tiller per hill than control treatment (Fig. 4.3). Cowdung with the association with chemical nitrogen fertilizer was found to be more or less similar to vermicompost along with chemical nitrogen in producing number of effective tiller.

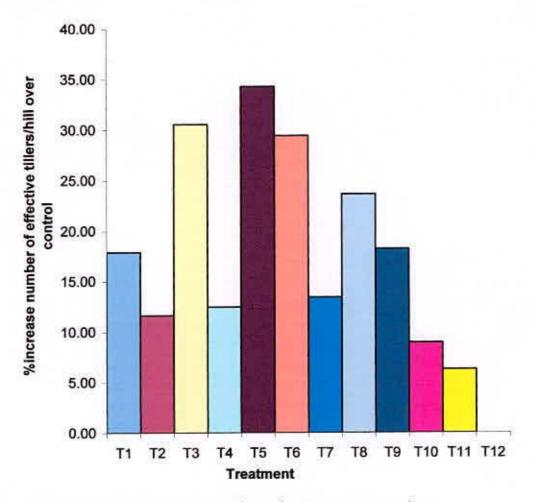


Fig. 4.3. Effect of integrated nutrient management on percent increase number of effective tillers per hill over control of BRRIdhan29

Number of non effective tiller

The effects of different treatments on non effective tiller per hill are shown in Table 4.1. The maximum number of non effective tillers (1.90/hill) was recorded in treatment T_2 receiving 20 kg N /ha from cowdung along with 120 kg chemical nitrogen fertilizer. The effect of the T_2 treatment was statistically superior to the rest of the treatments. The minimum number of non effective tillers per hill (0.53/hill) was noted in control (T_{12}) treatment.

Treatment	Plant height (cm)	Number of tillers/hill	Number of effective tillers/hill	Number of non effective tillers/hill
T ₁	95.73a	22.87abc	21.07bcd	1.80bc
T ₂	93.13ab	23.7abc	21.80 a	1.90a
T ₃	93.07ab	24.87a	23.07ab	1.80a
T ₄	94.07ab	22.4abcd	20.10cde	2.30c
T5	94.07ab	24.20ab	23.13ab	1.07b
T ₆	92.47ab	21.68bcd	19.95cde	1.73a
T ₇	91.27 b	21.33cd	20.27cde	1.06b
T ₈	92.87ab	23.33abc	22.1abc	1.23c
Т9	91.13b	21.73bcd	21.13bcd	0.6de
T ₁₀	91.80b	20.07de	19.47 de	0.6de
T ₁₁	81.60c	18.53e	19.00de	0.47d
T ₁₂	78.60d	18.40 e	17.87e	0.533e
CV (%)	2.54	7.46	7.06	9.02

Table 4.1. Effect of integrated nutrient management on plant height, number of tillers, effective tillers and noneffective tillers per hill of BRRIdhan29

Means in a column followed by same letter (s) are not significantly different at 5% level of significance by LSD

Panicle length

The effects of different treatments on panicle length are shown in Table 4.2. The highest panicle length (27.90 cm) was noted in T₈ treatment receiving 80 kg N as the source of urea with combination of 60 kg N from cowdung which was statistically identical to T₅ treatment. Treatment T₂ produced second highest panicle length among the treatment were selected. The lowest panicle length (25.27 cm) was produced by T₁₂ treatment receiving no inorganic and organic fertilizer. Treatment T₈ produced 10.41%

higher panicle length than control treatment (Fig. 4.4). This might be due to the balanced supply of nutrients from cowdung along with urea fertilizer, which enhanced panicle length.

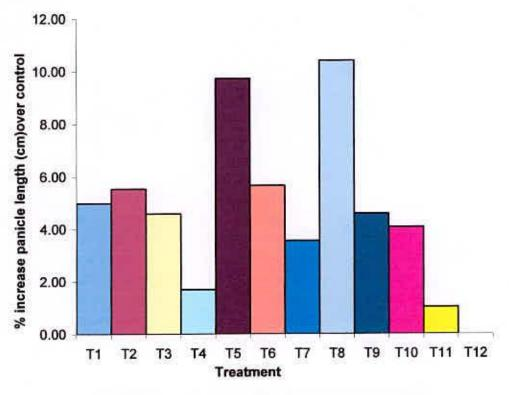


Fig. 4.4 Effect of integrated nutrient management on percent increase panicle length of BRRIdhan29 over control

Number of grains per panicle

Number of grains per panicle of BRRIdhan29 ranged from 168.10 to 229.70 and the highest and the lowest number of grains per panicle was found in the treatment T_5 and T_{12} , respectively (Table 4.2). All the treatments significantly produced higher number of grains per panicle over control treatment of BRRIdhan29. Application of 100 kg N as the source of urea along with 40 kg N from cowdung/ha produced the maximum number of grains per panicle (229.70) with an increase of 36.64% over control treatment under study (Fig. 4.5). Inorganic nitrogen with the combination of cowdung was found to be more effective in producing number of grain per panicle compared to other treatments even with only inorganic nitrogenous fertilizer. This is in agreement with the findings of other researchers (Anonymous, 2007).

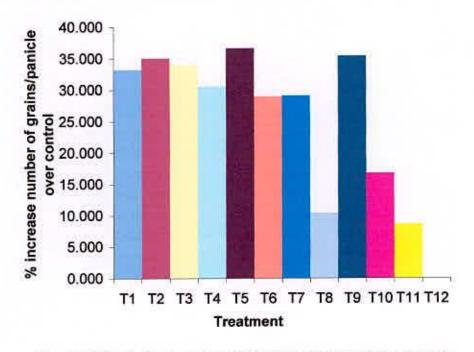
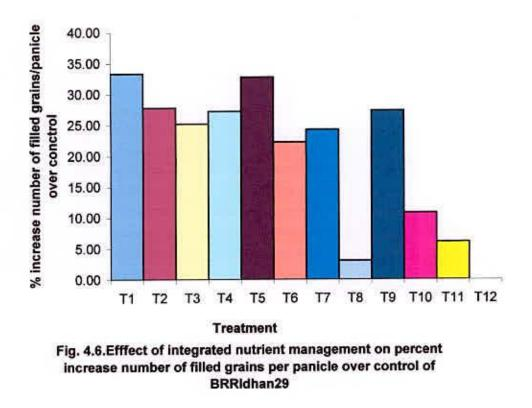


Fig. 4.5.Effect of integrated nutrient management on percent increase number of grains per panicle over control of BRRIdhan29

Number of filled grains per panicle

There was a significant effect of the treatments on number of filled grains per panicle (Table 4.2). The maximum number of filled grains per panicle (216.70/panicle) was noted when 140 kg N/ha (T₁) was applied. The effect of this treatment was statistically similar to T₅ treatment but superior to the rest of the treatments of the crop. The minimum number of filled grains per panicle (162.50/panicle) was recorded in T₁₂ treatment receiving no chemical and manure. Treatment T₁ produced 33.35% higher number of filled grains per panicle (Fig. 4.6). Mondal *et al.* (1990) stated that increasing NPK rates and FYM gave significant number of filled grains per panicle of rice.



Number of unfilled grain per panicle

The effects of different treatments on number of unfilled grains per panicle are shown in Table 4.2. With respect to number of unfilled grains per panicle, the highest number of unfilled grains per panicle (21.70/panicle) was noted in treatment T_3 receiving 120 kg N from urea and 20 N/ha from vermicompost. The lowest number of unfilled grains per panicle (5.66/panicle) was observed by control treatment (T_{12}) having no organic or inorganic fertilizers. Treatment T_3 produced 282.82% higher number of unfilled grains per panicle than control treatment of BRRIdhan29 (Fig. 4.7). This might be due to the nitrogenous fertilizer increase vegetative growth resulting decrease the number of filled grains, which enhanced number of unfilled grains per panicle.

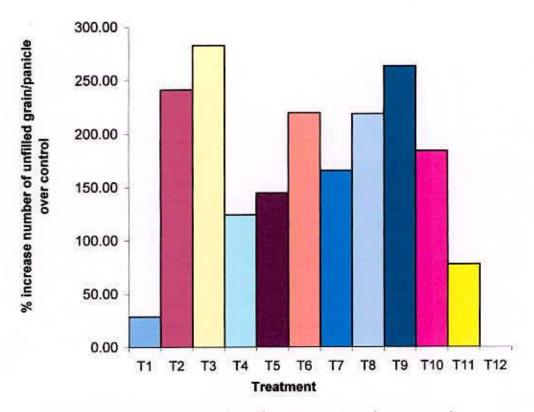


Fig. 4.7 Efffect of integrated nutrient management on percent increase unfilled grain per panicle over control of BRRIdhan29

Table 4.2. Effect of integrated nutrient management on panicle length, number of grain, number of filled grain, number of unfilled grain of BRRIdhan29

Treatment	Panicle length (cm)	Number of grain/panicle	Number of filled grain/panicle	Number of unfilled grain/panicle
T ₁	26.53cd	224.00a	216.70a	7.30h
T ₂	26.67bc	227.00a	207.70abc	19.30bc
T ₃	26.43cd	225.20a	203.50abc	21.70a
T4	25.70cde	219.50a	206.80abc	12.70f
T5	27.73ab	229.70a	215.80ab	13.90ef
T ₆	26.70bc	216.80a	198.70c	18.10c
T ₇	26.17cde	217.00a	202.00bc	15.0de
T ₈	27.90a	185.60b	167.50de	18.10c
T9	26.43cd	227.60a	207.00abc	20.60ab
T ₁₀	26.30cde	196.30b	180.20d	16.10d
T ₁₁	25.53de	182.60bc	172.50de	10.10g
T ₁₂	25.27e	168.10c	162.50e	5.60i
CV (%)	2.41	4.14	4.40	6.13

Means in a column followed by same letter (s) are not significantly different at 5% level of significance by LSD



Weight of grain per panicle

Weight of grain per panicle was significantly influenced by different combinations of organic and inorganic fertilizer (Table 4.3). Weight of grain per panicle ranged from 3.36 to 4.88 g. The maximum weight of grains per panicle (4.887 g) was recorded by the treatment T_1 whose effect was statistically similar to T_3 and T_5 treatments but superior to the rest of the treatments. Treatments T_4 , T_9 and T_{10} were statistically similar in respect of weight of grains per panicle. Treatment T_3 produced 45.45% higher weight of grains per panicle than control treatment of BRRIdhan29 (Fig. 4.7). The lowest weight of grains per panicle (3.487 g) was noted in control treatment (T_{12}). The effect of this treatment was statistically identical to T_{11} treatment of BRRIdhan29. The highest 1000-grain weight in rice was found when chemical fertilizer along with poultry manure was applied at the rate of 3 t/ha (Anonymous 2007).



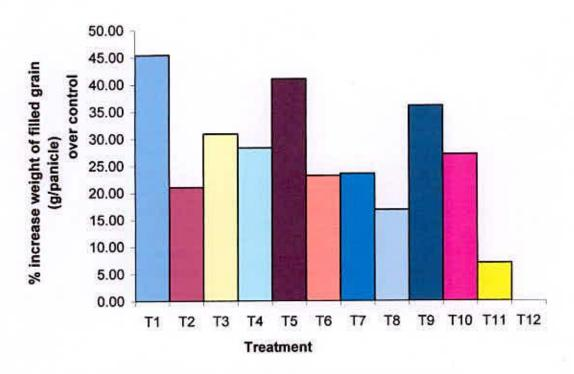
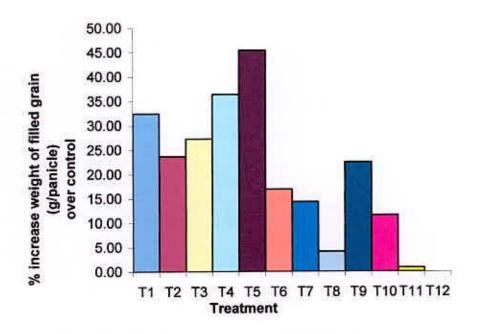
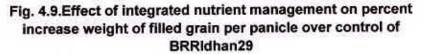


Fig. 4.8. Effect of integrated nutrient managemnt on percent increase weight of grains (g/panicle) over control of BRRIdhan29

Weight of filled grain

The effects of different treatments on weight of filled grains per panicle were statistically significant and shown in Table 4.3. With respect to weight of filled grains per panicle, the highest weight of filled grains per panicle (4.887/panicle) was observed in treatment T_5 receiving 100 kg N from urea and 40 kg N/ha as the source of cowdung. This might be due to the balanced supply of nutrients from nitrogenous fertilizer with combination of cowdung, which enhanced weight of filled grains per panicle. The lowest weight of filled grains per panicle (3.487/panicle) was found by control treatment having no cowdung nor vermicompost or chemical fertilizers. Treatment T_5 roduced 45.45% higher number of filled grains per panicle than control treatment (Fig. 4.8).





Weight of unfilled grain per panicle

The weight of unfilled grains per panicle was significantly influenced by different levels of organic and inorganic fertilizers (Table 4.3). The maximum weight of unfilled grains per panicle (0.4533) was noted in T₃ treatment which was statistically identical to T₈ and T₉ treatments. Organic manure in association with chemical nitrogenous fertilizer exerted positive effect on the weight of unfilled grains per panicle of BRRIdhan29. The lowest weight of unfilled grains (0.123 g/panicle) was produced by control (T₁₂) treatment which was statistically identical to T₁ treatment.

1000-grain weight

A significant difference in 1000-grain weight was observed at different levels of nitrogen along with cowdung and vermicompost (Table 4.3). The highest weight of 1000- grain (23.50 g) observed in the treatment T_8 receiving 80 kg N as the source of urea and 60 kg N/ha from cowdung. The effect of this treatment was statistically identical to T_4 , T_5 and T_9 treatments and ranks in second position. All the treatments including chemical nitrogen with the association of cowdung and vermicompost performed better in recording 1000-grain weight over only nitrogen treatment and control. The lowest 1000-grain weight (2.54 g) was found in control treatment.



Table 4.3. Effect of integrated nutrient management on weight of grain, filled grain,	,
unfilled grain per panicle and 1000-grain weight of BRRIdhan29	

Treatment	Weight of grain (g/panicle)	Weight of filled grain (g/panicle)	Weight of unfilled grain (g/panicle)	1000-grain weight (g)
T ₁	4.74ab	4.45ab	0.15g	21.46cd
T ₂	4.06cde	3.68bcd	0.38bc	20.54bcd
T ₃	4.40abc	3.95bc	0.45a	21.01bcd
T4	4.31bcd	4.03ab	0.28e	22.15abc
T ₅	4.88a	4.43a	0.31de	22.64ab
T ₆	4.14cde	3.78cde	0.36cd	20.03d
T ₇	4.15def	3.84bcd	0.31de	20.52cd
T ₈	3.92cdef	3.50cde	0.42ab	23.50a
T9	4.57bcd	4.12ab	0.45a	22.10abc
T ₁₀	4.27bcd	3.75de	0.52cd	20.79bcd
T11	3.59ef	3.38e	0.21f	20.84bcd
T ₁₂	3.36f	3.24e	0.12g	19.42d
CV (%)	8.11	7.13	7.98	5.36

Means in a column followed by same letter (s) are not significantly different at 5% level of significance by LSD

Raw grain yield

There was a significant effect of the treatments on number of grains per panicle (Table 4.4). The highest raw grain yield (12.50 t/ha) was found when 100 kg N as the source of urea along with 40 kg N from cowdung per hectare was applied. The effect of this treatment was statistically at par to T_1 but superior to the rest of the treatments. Treatment T_3 , T_7 , T_8 , T_9 and T_{10} were statistically identical in recording raw grain yield and ranked in second position. Treatment T_7 and T_8 were closely related for the determination of raw grain yield of the crop. The lowest raw grain yield (7.167 t/ha)

was noted in control (T_{12}) treatment but the effects of this treatment was statistically identical to T_{11} treatment.

Raw straw yield

Raw straw yield was significantly influenced by different combinations of cowdung and vermicompost along with chemical nitrogen fertilizer (Table 4.5). Raw straw yield ranged from 14.17 to 23.33 t/ha of BRRIdhan29. The highest raw straw yield (15.80 t/ha) was recorded by the treatment T_5 whose effect was statistically similar to T_1 and T_4 treatment but superior to the rest of the treatments. The lowest raw straw yield (9.59 t/ha) was found in control (T_{12}) treatment.

Dry grain yield

Dry grain yield was significantly influenced by different fertilizer treatments (Table 4.4). The maximum dry grain yield (7.72t/ha) was recorded in T₅ treatment which effect was statistically at par to T₁, T₇, T₈, T₉ and T₁₀ treatment of BRRIdhan29 and the lowest dry grain yield (4.42t/ha) was obtained from the control (T₁₂) treatment.

Dry straw yield

There was a significant effect of different levels of cowdung and vermicompost along with chemical nitrogenous fertilizer of BRRIdhan29 (Table 4.4). The highest dry straw yield (6.25 t/ha) was noted in T₅ treatment. The effect of this treatment was statistically similar to T₂, T₃, T₇, T₈, T₉ and T₁₀ treatment of BRRIdhan29. The lowest dry straw yield (4.40t/ha) was obtained from the control (T₁₂) treatment.

Table 4.4. Effect of integrated nutrient management on raw grain yield, raw strav	1
yield, dry grain yield and dry straw yield of BRRIdhan29	

Treatment	Raw grain yield (t/ha)	Raw straw yield (t/ha)	Dry grain yield (t/ha)	Dry straw yield (t/ha)
T ₁	8.40a	15.12ab	7.67a	4.91bc
T ₂	6.77cd	12.13def	6.45bcd	5.75ab
T ₃	7.49bc	13.32cde	6.65bcd	5.52ab
T ₄	6.26d	14.67ab	5.92cd	4.57cd
T ₅	8.46a	15.80a	7.72a	6.25a
T ₆	6.26d	14.11bc	5.75de	4.06cd
T ₇	7.56b	12.98cde	6.93ab	5.64ab
T ₈	7.56b	13.54cd	7.04ab	6.09a
T9	7.38bc	14.00bc	6.77abc	5.52ab
T ₁₀	7.38bc	11.97ef	6.84abc	5.98a
T ₁₁	5.30e	11.17f	4.80ef	3.88d
T ₁₂	4.85e	9.59g	4.42f	4.40cd
CV (%)	6.34	6.82	9.12	10.67

Means in a column followed by same letter (s) are not significantly different at 5% level of significance by LSD

Nitrogen content in grain

There was significant difference among the treatments in recording nitrogen content in grain (Table 4.5). The maximum nitrogen content in grain (1.199%) was note in the treatment T_8 receiving 80 kg N as the source of urea along with 60 kg N/ha from cowdung which was statistically identical to T_1 and T_5 treatments. Treatment T_8 was closely related to T_1 treatment. Nitrogen at the rate of 100 kg N as the source of urea, 20 kg N from cowdung along with 20 kg N/ha from vermicompost (T_7), 80 kg N from

urea and 60 kg N/ha from vermicompost (T₉), 80 kg N from urea with the combination of 30 kg N from cowdung and 30 kg N/ha from vermicompost (T₁₀) and 70 kg N from cowdung along with 70 kg N/ha as the source of vermicompost were statistically similar in recording nitrogen content in grian. The lowest nitrogen content in grain (0.5047%) was found in control treatment (T₁₂). Jeong *et al.* (1996) found that 5 t/ha fermented chicken manure increased nitrogen concentration in rice plant.

Phosphorus content in grain

Phosphorus content in grain was varied significantly due to the influence of inorganic and organic fertilizer (Table 3.5). The phosphorus content in grain varied from 0.3648 to 0.5014%. The highest phosphorus content (0.5014%) in grain was found in treatment T_5 which was statistically at par to T_2 , T_3 , T_7 , T_8 and T_9 treatments in recording phosphorus content in grain but superior to the rest of the treatments of the BRRIdhan29. The lowest phosphorus content in grain 0.3648% was found in control (T_{12}).

Potassium content in grain

Potassium content in grain was statistically significant due to the application of different levels of organic and inorganic fertilizer (Table 3.5). The maximum potassium content in grain (0.2325%) was recorded in treatment T₅ receiving 100 kg N from urea with the combination of 40 kg N/ha from cowdung. The effect of this treatment was statistically identical to T₈ treatment. This might be due to the application of cowdung along with urea fertilizer which supplied sufficient potassium for growth and development of crop resulting increase potassium content in grain. The lowest potassium content in grain (0.1502%) was noted in control (T₁₂) treatment. Kudu *et al.* (1991) obtained highest potassium content in rice grain due to the application of highest doses of NPK with the association of farmyard manure. Verma *et al.* (1991) reported

significantly increased potassium content in rice grain by the application of farmyard manure and chemical fertilizer.

Treatment	Nitrogen content (%)	Phosphorus content (%)	Potassium content (%)
Tı	1.164a	0.458b	0.218ab
T ₂	0.643de	0.464ab	0.189def
T ₃	0.698cd	0.490ab	0.192cde
T ₄	0.592de	0.461b	0.183ef
Τ ₅	1.097a	0.501a	0.232a
T ₆	0.581de	0.458b	0.181ef
T ₇	0.904b	0.470ab	0.204bcd
Т8	1.199a	0.477ab	0.209bc
T9	0.798bc	0.471ab	0.192cde
T ₁₀	0.872b	0.462b	0.203bcd
T11	0.894b	0.456b	0.172f
T ₁₂	0.504e	0.364c	0.150g
CV (%)	10.66	4.84	5.25

Table 4.5. Effect of integrated nutrient management on nitrogen, phosphorus and potassium content of grain of BRRIdhan29

Means in a column followed by same letter (s) are not significantly different at 5% level of significance by LSD

Nitrogen content in straw

There was significant difference among the treatments in recording nitrogen content in straw (Table 4.6). The maximum nitrogen content in straw (0.7303%) was found in the treatment T_1 which was statistically similar to T_3 and T_4 treatments. Nitrogen content in straw varied from 0.4074% to 0.7303%. Treatment along with chemical nitrogen performed better in recording nitrogen content in straw over other treatments including organic manure even control. This might be due to the application of urea fertilizer which supplied adequate nitrogen produced protein or amino acid which was converted to nitrogen and ultimately increased nitrogen content in straw. The lowest nitrogen content in grain (0.4074%) was found in control treatment. Jeong *et al.* (1996) found that 5 *t*/ha fermented chicken manure increased nitrogen concentration in rice plant.

Phosphorus content in straw

Phosphorus content in straw was varied significantly due to the application of chemical nitrogenous fertilizer along with organic manure (Table 4.6). The highest phosphorus content (0.1851%) in straw was found in treatment T_5 treatment which was statistically superior to the rest of treatment. Treatments T_2 , T_3 , T_4 , T_6 , T_7 , T_8 , T_9 T_{10} and T_{11} were statistically identical in recording phosphorus content in straw and ranked second in position of the crop. The lowest phosphorus content (0.0975%) in straw was found in control (T_{12}).

Potassium content in straw

The content of potassium in straw was significantly influenced due to the application of different levels of chemical nitrogenous fertilizer along with organic manure (Table 4.6). The highest potassium content in straw (1.234%) was found in treatment T_5 receiving 100 kg N from urea along 40 kg N/ha from cowdung which was

statistically similar to T_3 , T_7 , T_8 and T_{10} treatment. The lowest potassium content in straw (1.139%) was noted in control treatment. Poultry manure at the rate of 3t/ha along with 50% recommended chemical fertilizer significantly increased potassium content in straw of BRRIdhan29 rice over control (Anonymous 2007a).

Treatment	Nitrogen content (%)	Phosphorus content (%)	Potassium content (%)
T ₁	0.730a	0.119d	1.148de
T ₂	0.614bc	0.161bc	1.168cde
T3	0.661abc	0.163b	1.193abcd
Τ ₄	0.676ab	0.153bc	1.150de
T ₅	0.594bc	0.185a	1.234a
T ₆	0.373d	0.163b	1.142de
T ₇	0.618bc	0.154bc	1.221ab
Γ ₈	0.578c	0.154bc	1.214abc
T9	0.617bc	0.161bc	1.146de
T ₁₀	0.588bc	0.153bc	1.221ab
T11	0.397d	0.152bc	1.174bcde
T ₁₂	0.207e	0.097e	1.139e
CV (%)	4.51	8.25	6.35

Table 4.6. Effect of integrated nutrient management on nitrogen, phosphorus and potassium content of straw of BRRIdhan29

Means in a column followed by same letter (s) are not significantly different at 5% level of significance by LSD

Nitrogen uptake by grain

Nitrogen uptake by grain was significantly influenced by the application of different levels of cowdung and vermicompost along with chemical nitrogen fertilizer (Table 4.7). The highest nitrogen uptake by grains (133.20 kg/ha) of rice was observed in T_1 treatment receiving 140 kg N which was statistically superior to the rest of the treatments. Treatment T_5 and T_8 were statistically identical in recording N uptake by grain and closely related to T_1 treatment. The uptake of nitrogen by grain ranged from 35.97 to 133.20 kg/ha. However, only nitrogen fertilizer as the source of urea

responded better than treatment receiving cowdung or vermicompost along with chemical nitrogen fertilizer or even only cowdung or vermicompost. The lowest nitrogen uptake by grain (35.97 kg/ha) was found in control (T_{12}). These results are in good agreement with the findings of Sharma and Mitra (1991). Azim (1999) and Hoque (1999) carried out experiments with organic manures and fertilizers and found significantly higher N uptake in grain over control.

Phosphorus uptake by grain

A significant variation in phosphorus uptake by grain was observed due to the application of different levels of cowdung or vermicompost along with nitrogen fertilizer (Table 4.7). The maximum phosphorus uptake (57.11 kg/ha) was noted in the treatment T_5 which was statistically similar to T_1 and T_8 treatment. The lowest phosphorus uptake (23.82 kg/ha) by grain was found in control treatment (T_{12}). Gupta *et al.* (1995) reported the highest phosphorus uptake by rice with combined application of poultry manure (PM) and fertilizer phosphorus. Similar results were also reported by Hoque (1999) and Azim (1999).

Potassium uptake by grain

A significant variation in potassium uptake by grain was observed due to the application of different levels of nitrogen fertilizer along with organic manures (Table 4.7). The maximum potassium uptake by grain (140.60 kg/ha) was found by T_5 treatment. The lowest potassium uptake by grain (74.40 kg/ha) was found in control (T_{12}) treatment. The results of this experiment show that potassium uptake by rice grain was increased due to the application of chemical nitrogen fertilizers along with manures. Cassman (1995) found that potassium uptake increased with the increasing organic matter. These results are in good agreement with Jeegadeeswari *et al.* (2001)

who reported increased potassium uptake in rice grain due to the application of cowdung along with NPK fertilizers.

Treatment	Nitrogen uptake by grain (kg/ha)	Phosphorus uptake by grain (kg/ha)	Potassium uptake by grain (kg/ha)
T ₁	89.27a	35.12ab	16.72ab
T ₂	42.75f	29.92cde	12.19cde
T3	46.41e	32.58cde	12.76bcd
T ₄	35.04gh	27.29 de	10.83de
T ₅	84.68 b	38.67a	17.91a
T ₆	33.40h	26.33ef	10.40ef
T ₇	62.73c	32.57bc	14.13abc
T ₈	83.77b	33.58abc	14.71abc
Т9	53.48d	31.88cd	12.99bcd
T ₁₀	59.64c	31.60cd	13.88bc
T11	42.91i	21.88f	8.25fg
T ₁₂	22.27g	16.08g	6.63g
CV (%)	6.23	10.22	8.90

Table 4.7. Effect of integrated nutrient management on nitrogen, phosphorus and potassium uptake by grain of BRRIdhan29

Means in a column followed by same letter (s) are not significantly different at 5% level of significance by LSD

Nitrogen uptake by straw

Nitrogen fertilizer along with cowdung and vermicompost significantly increased N uptake by straw (Table 4.8). The maximum N uptake of 83.41 kg/ha was noted in treatment T_5 . Treatment T_1 , T_2 , T_3 , T_4 , T_7 , T_8 , T_9 and T_{10} were statistically identical in recording nitrogen uptake by straw. The lowest N uptake (26.62 kg/ha) was noted in control (T_{12}) treatment.

Phosphorus uptake by straw

Effect of cowdung, vermicompost along with nitrogen fertilizer on phosphorus uptake by straw was significant (Table 4.8). Treatment T_8 recorded the maximum P uptake (14.02 kg/ha) which was statistically similar to T_1 , T_2 , T_3 , T_7 , T_9 and T_{10} treatment. The minimum P uptake by straw (7.72 kg/ha) was found in control. This might be due to the application of chemical nitrogen fertilizer in association with organic manures which might have increased efficiency of phosphorus accumulation in straw result higher phosphorus uptake in straw. Chemical fertilizer along with poultry manure at the rate of 3 t/ha increased phosphorus uptake in rice (Anonymous, 2007a).

Potassium uptake by straw

Potassium uptake by straw was significantly varied with different levels of chemical nitrogen fertilizer along with cowdung and vermicompost (Table 4.8). The maximum K uptake (113.90 kg/ha) by straw was found in T₅ treatment. Chemical nitrogen fertilizer as the source of urea along cowdung increased potassium uptake by straw. Control treatment produced the minimum potassium uptake (73.93 kg/ha). Jeegadeeswari *et al.* (2001) also observed that the potassium uptake by rice was increased by the application of organic manure with nitrogen, phosphorus and potassium. Chemical fertilizer with the association of poultry manure at the rate of 2 t/ha increased phosphorus uptake in rice (Anonymous, 2007b).

Treatment	Nitrogen uptake by straw (kg/ha)	Phosphorus uptake by straw (kg/ha)	Potassium uptake by straw (kg/ha)
T ₁	35.84b	5.84ab	56.36cde
T ₂	35.30b	9.25ab	67.16abc
T ₃	36.48b	8.99ab	65.85bc
T ₄	30.89Ь	6.99bc	52.55de
T5	37.12a	11.56bc	77.12a
T ₆	15.02c	6.61bc	46.36e
T ₇	34.85b	8.68ab	63.28ab
T ₈	35.20b	9.37a	73.93ab
T9	34.05b	8.88ab	63.25bcd
T ₁₀	34.63b	9.14ab	73.01ab
T ₁₁	15.40c	5.89c	45.55e
T ₁₂	9.10c	4.26c	50.16e
CV (%)	3.94	4.10	10.61

Table 4.8. Effect of integrated nutrient management on nitrogen, phosphorus and potassium uptake by straw of BRRIdhan29

Means in a column followed by same letter (s) are not significantly different at 5% level of significance by LSD

pH of post harvest soil

There was an insignificant effect of the different levels of treatments on soil pH of post harvest soil of research farm (Table 4.9). pH of post harvest soil insignificantly varied among the different levels of cowdung and vermicompost along with chemical nitrogen fertilizers. Treatment T_2 showed the highest pH (6.50) and T_{12} is the lowest pH (6.183) in post harvest soil.

Organic matter

Organic matter was significantly influenced by different levels of cowdung and vermicompost along with chemical nitrogen fertilizer of post harvest soil (Table 4.9). The level of organic matter in post harvest soil increased due to combined application of cowdung and vermicompost with the combination of chemical nitrogenous fertilizer. The maximum organic matter of post harvest soil (2.80%) was recorded from T₅ which was statistically identical to all the treatments except T₁, T₁₀ and T₁₂ treatments of the crop. Treatments T₁, T₂, T₆, T₇, T₈, T₉, T₁₀ and T₁₁ were statistically identical in respect of organic matter content of post harvest soil. The lowest organic matter (1.02%) of post harvest soil was recorded in control (T₁₂) and the effect of this treatment was statistically similar to T₁ treatment. Xu *et al.* (2008) reported that application of chemical fertilizer with organic manure increase soil organic matter.

Total nitrogen of post harvest soil

The combined effect of different levels of cowdung and vermicompost with the association of chemical nitrogen fertilizer on total nitrogen of post harvest soil was significant (Table 4.9). The highest total nitrogen of post harvest soil (0.070%) was recorded through the application of 100 kg N from urea in the combination of 40 kg N/ha as the source of cowdung. The effect of this treatment was statistically similar to T₃, T₄ and T₇ but superior to the rest of the treatments of post harvest soil. The lowest total nitrogen of post harvest soil (.026%) was recorded T₁₂ treatment.

Available Phosphorus of post harvest soil

A significant difference in available phosphorus content of post harvest soil was observed at different levels of cowdung and vermicompost along with chemical nitrogen fertilizer as the source of urea (Table 4.9). The highest available P (11.77 ppm) in post harvest soil was recorded in T₆ treatment and the lowest was noted in T₁₂ treatment.

59

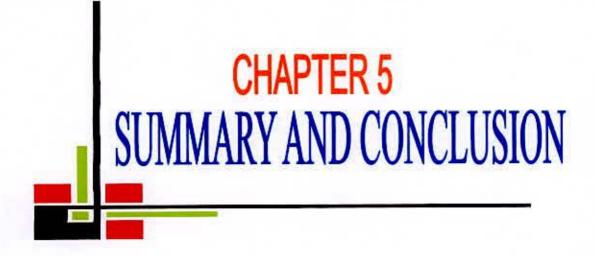
Exchangeable K of post harvest soil

There was significant difference among the treatments in recording exchangeable potassium content of post harvest soil (Table 4.9). The maximum exchangeable potassium of post harvest soil (22.42ppm) was found in treatment T_6 which was statistically superior to the rest of the treatments under study. The lowest exchangeable potassium content (7.32ppm) in post harvest was found in control (T_{12}) treatment.

Table 4.9.	Effect of integrated nutrient management on the pH, organic carbon and
	NPK content in post harvest soil of BRRIdhan29

Treatment	рН	Organic matter (%)	Total N (%)	Available P (ppm)	Exchangeable K (ppm)
T ₁	5.320	1.10b	0.050d	10.10ab	8.25g
T ₂	5.500	1.45ab	0.060cd	10.26ab	18.44cd
T ₃	5.360	1.60a	0.063abc	11.40ab	19.44bc
T ₄	5.370	1.75a	0.065ab	11.06ab	20.48b
T ₅	5.390	1.80a	0.070a	11.62a	17.49d
T ₆	5.120	1.50ab	0.068a	11.77a	22.42a
T ₇	5.990	1.50ab	0.068a	9.740b	16.67d
T ₈	5.110	1.70ab	0.065ab	10.72ab	11.12f
T9	5.360	1.50ab	0.059cd	10.84ab	11.83f
T ₁₀	5.160	1.90b	0.054d	9.673b	14.39e
T ₁₁	5.280	1.50ab	0.052d	9.997ab	16.95d
T ₁₂	5.183	1.02c	0.026e	10.04ab	7.32g
CV (%)	NS	NS	5.65	10.18	7.10

Means in a column followed by same letter (s) are not significantly different at 5% level of significance by LSD





CHAPTER-V

SUMMARY

To evaluate the effects of integrated nutrient management of cowdung and vermicompost along with nitrogen as the source of urea were conducted in boro season during 2011-12 at the research farm of Sher-e-Bangla Agricultural University, Dhaka-1207.

The experiment was carried out to assess the integrated nutrient management on BRRIdhan29 in boro season.

The results of the experiment revealed that yield and yield contributing characters and nutrients content and uptake by rice were increased due to the application of varried levels of cowdung and vermicompost along with nitrogen from urea. However, combined application of cowdung and nitrogen at the rate of 100 kg N from urea along with 40 kg N/ha as the source of cowdung performed best in recording yield and yield contributing characters and nitrogen content and uptake by grain and straw of BRRIdhan29.

In post harvest soils, the contents of pH, organic matter, total nitrogen, available phosphorus and exchangeable potassium were increased due to application of cowdung and vermicompost compared to initial soil. Soil pH insignificantly decreased slightly as compared to that of the initial soil. Fertilized with urea-nitrogen alone decreased the values of organic matter, total N, available P and excchangeble potassium in post harvest soil.

The maximum plant height was recorded in T_1 treatment, number of effective tillers per hill in T_2 , panicle length, number of dry grain and straw yield, number of filled grains per panicle in T_5 , 1000-grain weight in T_8 and

NPK content in T_5 . But the maximum N uptake by dry grain was found in T_1 treatment and PK uptake by dry grain in T_5 treatment of BRRIdhan29. Control treatment T_{12} produced the lowest yield and yield contributing characters as well as NPK content and uptake by grain.

CONCLUSIONS AND RECOMMENDATIONS

Conclusions


- Combined application of 100 kg N as the source of urea along with 40 kg N/ha from cowdung performed the best in recording yield and yield contributing characters of BRRIdhan29.
- Among the organic sources, cowdung performed the best in recording yield and yield attributing characters as well as NPK content and uptake by BRRIdhan29.
- Cowdung and vermicompost alone or with the combination of nitrogenous fertilizer insignificantly decreased (slight) soil pH than in initial soil.
- Organic manuring slightly increased total N, available P and exchangeable K in post harvest soil compared to initial soil
- Increasing trend in cowdung and vermicompost content was observed in soil where organic manures were applied

Recommendations

- In farmer's field, 100 kg N as the source of urea along with 40 kg N/ha from cowdung may be recommended for higher yield of BRRIdhan29.
- Similar study should be done to evaluate the integrated nutrient management

to get maximum yield of BRRIdhan29 in other places of Bangladesh.





CHAPTER VI

LITERATURE CITED

- Ahmed, F. and Nuruzzaman, M. 1986. Yield response of rice to fertilizers with and without manure. Proc. 11th Ann. Bangladesh Sci. Conf. Sec. 1. Bangladesh Assoc. Advan. Sci. Dhaka, Bangladesh. :68
- Ahmed, M. and Rahman, S. 19991. Influence of organic matter on the yield and mineral nutrition of modern rice and soil properties. Bangladesh Rice J. 2(1-2): 107-112.
- Ahmed, S. R. and Reddy, P.V. K. 2002. Optimizing fertilizer doses for rice in alluvial soils through chemical fertilizer, FYM and GM using soil test values. Agropedology. 12(2): 133-140.
- Ali, M.I. 1994. Nutrient balance for sustainable agriculture. Paper presented at the worlkshop on Integrated Nutrient management for sustainable Agriculture held at SRDI, Dhaka, June 26-28, 1994.

Anonymou, 2002. Annual Internal Review Report, BRRI, Gazipur, 1701.

Anonymou, 2005. Annual Research Review (Bangladesh Rice Research Institute), Gazipur, 1701. pp.

Anonymou, 2008. Annual Research Review for 2007-2008. Gazipur-1701.

- Apostol, E. D. F. 1989. Influence of mirasoil organic and x-rice liquid fertilizer in combination with inorganic fertilizer on IR66 and BRRI 12 rice varieties, Malabon, Metro Manila, Philippines: 73.
- Astarael A.R. and Fatahi Kiasari E. 2006. Effect of municipal waste compost leachate. Application on some soil chemical properties and green chili plant. J. Agril. spring 2006. 8(1): 1-12.
- Azim, S. M.A. 1999. Effect of S, Zn, and B supplied from manures and fertilizers on BRRI Dhan29. M.S. Thesis, Dept. of Soil Sci. (January-June Semester), 1999, BAU.
- Bahman Eghball, Daniel Ginting and John E. Gilley .2004.Residual effects of manures and compost application on corn production and soil properties. Agron. J. American Soc. of Agronomy. 96: 442-447.
- Bai Bourdi A. and Malakouti M.J. 2007. Agricultural and Natural Resources Research centre of East Azarbajan. Iranian J. Soil and Water Sci. Spring 2007; 21(1): 33-43.
- BARC (Bangladesh Agricultural Research Council). 2007. Fertilizer recommendation Guide 2007. BARC, Soils Pub. No-14. 2007. Farmgate, Dhaka. 25-128.

- BARI, M.M.G.; Hossain, M.B.; Kamal, A.M.A. and Samad, M.A. 1997. Biodiversity and environmental susceptibility of modern (HYV) and local rice varieties. Bangladesh J. Environ. Sci. (Special issue) 3:85-93.
- BBS. 2006. Monthly Statistical Bulletin, December, 2006. Bangladesh Bureau of Statistics, Statistics Division, Ministry of Planning, Govt. of the Peoples Republic of Bangladesh. Dhaka. 50-60
- Bhadoria, P.B.S., Prakash, Y.S., Kar, S., Amitava, R. and Rakshit. A. 2003. Relative efficiency of organic on rice production lateritic soil. Soil use and management. 19(1): 80-82.
- Bharadwaj, V. and Tyagi, V.V. 1994. Impact of continuous manuring on rice crop yields and uptake of nitrogen, phosphorus and potassium. J. Potassium Res. 10(3): 290-293.
- Bhattacharyya P. Chakrabartik. and Chakraborty A. 2005. Chemosphere ISSN 0045-6535 CODEN CMSHAF 2005. Vol .60 310-318 60(2-5): 310-318.
- Bhuiya, Z. H. and Akhand, M.S. 1982. Effect of different sources of organic materials alone and in combination with two fertilizer levels on growth parameters and composition of rice. Bangladesh J. Agric. 7(3 and 4): 32-39.
- Bhuiyan, N.I. 1991. Intensive cropping and soil nutrient balnce. A key-note paper presented at the Interaction conference on :"improving Soil Management for Intentsive Cropping in the Tropics and Subtropics" held at BARC, Dhaka, Bangladesh, December 1-3, 1992.
- Bhuiyan, N.I. and Zaman, S.K. 1984. Study of the potentials of organic materials relative to chemical fertilizer for wetland rice culture. Pages 478-504 in: Proc. Int. Symp. On Soil test crop response correlation studies. Bangladesh Agril. Res. Council. Farm Gate, Dhaka.
- Black, C.A. 1965. Methods of Soil Analysis, Part-I and II. Amer. Soc. Agron. Inc. Pub. Madison, Wisconsin, U.S.A.
- Brady, N.C. 1990. The Nature and Properties of Soils. Prentice Hall of India Private Limited, New Delhi-110001. 102.
- Brancher, A. Camargo, F.A.D. and Santos, F.D. 1996. Effect of organic mineral fertilizer application and liming on uptake of iron by irrigated rice. Pesquisa Agropecuaria Gaucha. 2(1): 101-106. Cited from Filed Crop Abst. 1998. 51(2):126.
- Brancher, A., Camargo, F.A.D. and Santos, F.D. 1998. Effect of organic and mineral fertilizers and liming on yield of flooded rice. Pequisa Agrope Cuaria Brasileria, 33(4): 397-403. Cited from Filed Crop Abst. 1998. 50(11): 1101.
- BRRI (Bangladesh Rice Research Institute) 1986. Ann. Report. 1986. BRRI, Gazipur,: 68-99.

- BRRI (Bangladesh Rice Research Institute) 1987. Response of nitrogenous fertilizer on rice variety. Intertinal review. Bangladesh Rice Res. Inst. Joydebpur, Gazipur, Dhaka.: 321.
- Budhar, M.N., Palaniappan. S.P. and Rangassamy, A. 1991. Effect of farm wastes and green manure on low land rice. Indian J. Agron. 36(2): 251-252.
- Calendacion, A.N., Garrity, D.P., Batugal, P.A., De-Datta, S.K. and Datta, S.K. 1990. Increased productivity and profitability through a potato wet seeded rice-ration cropping system. Philippines J. Crop Sci. 15(2): 85-98.
- Carreres, R. Conzalez, T.R., Sendra, J., Ballesteros, R., Fernaadez, V.E., Quesada, A., Nieva, M. and Leganes, F. 1996. Effect of nitrogen rates on rice growth and biological nitrogen fixation. J. Agric Sci. 12(3): 295-302.
- Cassman, K.G. 1995. The influence of moisture regime, organic matter and root ecophysiology on the availability and acquisition of potassium implication for tropical lowland rice. Agro-chemicals News in Brief. 18(2): 3-12. Cited from Filed Crop Abst. 1996. 49(7-10): 728.

Chander, S. and Pandey, J. 1996. Effect of herbicide and nitrogen on yield of scented rice (*Oryza sativa* L.) under different rice cultures. Indian J. Agron. 41(2): 209-214.

- Chettri, M. Mondal, S.S. and Roy, B. 2002. Studies of the effect of sources of potassium and sulphur with or without FYM on the yield components, grain yield and percent disease index of rice under intensive cropping systems. J. Interacademicia. 6(1):45-50.
- Chideshwari, T. and Savithri, P.2000. E ffect of organic and inorganic phosphatic fertilizers on the yield and status of p by rice. Advances in plant sci. 13 (29) 643-647
- Dao, T.H. and Cavegelli, M.A. 2003. Mineralization carbon, nitrogen and water extractable phosphorus release from stokpiled and composted manure and manure amended soils. Agro. J. 95: 405-413.
- DavArimejad, GH.H.; Hagh Nia G.H.N.; Shahbazi H.A. and Mohamadian R. 2002. Effect of municipal compost on growth and yield of sugar Beet. Agricultural Sciences and Technology 2002. 16(2): 75-84.
- Dwivedi, D.K. and Thakur, S.S. 2000. Effect of organic and inorganic fertility levels on productivity of rice (*Oryza sativa*) crop. Indian J. Agron. 45(3): 568-574.
- Fiona, Nunan. 2000. Urban organic waste markets: responding to change in Hublidharwad India. Habitat International .Volume 24Issue September 2000 .: 347-360.
- FRG (Fertilizer Recommendation Guide), 1997. Bangladesh Agricultural Research Council (BARC), Soils Pub No. 41. Famrgate, Dhaka 25-184.

- Gani, B.A. and Singh, C.M. 1988. Effect of farmyard manure applied in rice wheat rotation on physicochemical properties of soil. Indian J. Agron. 33(3): 327-329.
- Ghosh, B. C., Ghosh, R., Mittra, B. N., Mittra, A. and Jana, M.K. 1994. Influence of organic and inorganic fertilization on the growth and nutrition of rice and fish in dual cultural system. J. Agric. Sci. 122(1): 41-45.
- Ghosh, B.C., Ranhavaian, C.V. and Jana, M. K. 1991. Effect of seed rate and nitrogen on growth and yield of direct sown rice (*Oryza sativa* L.) under intermediate deep water condition. Indian J. Agron. 36: 227-228.
- Gill, H.S. and O.P. Meelu. 1982. Fertil. Res. 3: 303-314.
- Gupta, A.P., New, H.U. and Singh, V.P. 1995. Increasing productivity through phosphatic fertilizier and poultry manure application in acid upland. Annals of Biology. 11(2): 151-157. Cited from Field Crop Abst. 1996. 49(4-6): 395-396.
- Gupta, S.K. 1995. Effect of organic manures on rice yield and moisture retention in Alfisol Soil. J. Hill Res. 8(2): 169-173.
- Hoque, M.A. 1999. Reponse of BRRI Dhan 29 to S, Zn and B supplied from manures and fertilizers. M.S. Thesis. dept. of Soil Sci. (January-June Semester), 1999, BAU.
- Hoque, M.S. and Mannan, M.A. 1980. Effect of phosphatic fertilizers and farmyard manure on the yield of nigershail rice and some soil properties. In Proc. 4th and 5th Bangadesh Sci. Conf. Rajshahi, BAAS.: 46.
- Hossain, a., Islam, M.R. and Mia, N.A. 1989. Response of rice to sulphur and Zinc fertilization, Bangladesh J.Agril. Sci. 16(2): 131-134.
- Idris, M. 1981. Fertilizer use (Aman rice), Ann. Report, 1981-82. EHYVR. BAU. Mymensingh.
- Islam,M.M. 1997.Response of BRRI Dhan 29 rice to cowdung and urea -nitrogen in the boro season .M.S Thesis, Dept. of Soil Sci ., (Janu -June ,1997,Semi .), BAU,Mymensingh
- Iwaishi, S. 2000. Effect of organic fertilizer and effective micro organisms on growth, yield and quality of paddy-rice varieties. J. Crop-Production. 3(1): 269-273.
- Jacson, M.L. 1962. Soil Chemical Analysis Prentice Hall Inc. Engle Wood Cliffs, N.J., U.S.A.: 55-56.
- Jagadeeswarn, P.; Singaram and Murugappan. V. 2001. Industrial waste ferrogypsum. a. substitute for gypsum to alleviate sodicity. Australian J. of Experimental agriculture. 42(3): 309-313.
- Jeong, E. Shin, Y., Oh, Y., Choi, I., Shin, Y., Jeong, E.K., Shin, Y.B., Oh, Y.B., Choi, I.H. and Shin, Y.S. 1996. Effects of organic matter application on rice growth and grain quality. J. Agril.Res. 38(1): 17-26.

- Kadu, P. B., Bhoyar, V.S. and Thakare, R.S. 1991. Effect of NPK –FYM Blended manural mixtures on performance of rice J. Soils Crops. 1(2): 172-174.
- Kamiyama, K., Fujieara, S. and Funahashi, H. 1995. Effect of successive applications of cow manure compost on growth of crops and the chemical properties of soil. Bull. Agril. Res. Inst. Kanagawa Prefect. 136:31-42. Cited from Rice Abst. 18(4): 278-995.
- Kant, S. and Kumar, R. 1994. A comparative study on the effect of four soil amendments on the uptake of Fe, Mn and yield of rice in salt affected soil. Indian J. Agril. Chem. 27(283): 59-70.
- Katyal, V. and Gangwar. B. 2000. Longterm effect of integrated nutrient management on crop productivity of rice (*Oryza sativa*) rice system. Indian J. Agril. Sci. 70(2): 110-113.
- Kaushik, R.D., Verma, K.S., Dang, Y.P., Sharma, A.P., Verma, S.L. and Pannu, B.S. 1984. Effect of nitrogen and farmyard manure on yield of crops, nutrient uptake and soil fertilizer in paddy-wheat rotation. Indian J. Agril. Res. 18(2): 73-78.
- Kawabata, T. and Miyamatsu, K. 1984. Effects of application of dairy cow slurry on the growth of rice and the chemical and physical properties of paddy soil. Bull. Fukui Agril. Expt. Sta. 21: 21-34.
- Kim, B.Y., Mub, B.L., Cho, B.O., Park, Y. and Lee, B. N. 1985. Effect of different timing anf rates of cattle manure application on rice yield in undeveloped paddy soil. Int. Rice Res. Newslet. 17(5): 14. Cited from Filed Crop Abst. 1986. 39(8): 666.
- Kobayashi, Y., Abe, S. and Matumoto, K. 1989. Growth and yield of paddy rice under natural cultivation. Rept. Tohoku Branch Crop Cci. Soc. Japan. 32:12-13. Cited from soils and fertilizer. (1991). 54(12): 1931.
- Kwun, K.C., Kim, J.K. and Park, S.H. 1984. Effect of continuous fertilizer on physical and chemical properties of paddy soil and growth of rice plant. Res. Rept. Rural Development on Korea. Aug., 1984. 26(c): 67-79.
- Liao., Z. 1989. Proceedings of Fertilizer Asia conference and Exhibition (FACE) held in Manila, Philippines, October 15-18, 1989. Preprints. 1989. 153-257. A new of organic-inorganic fertilizer made from industrial wastes. Dept. Soil Sci. South China Agril, Univ., China.
- Lima, J.S., .De. Queiroz and Freitas H.B.2004. Effect of selected and nonselected urban waste compost on the initial growth on corn. Resource, conservation and Recycling, Volume 42, Issue 4, November 2004. pp. 309-315.
- Lu, X.L., Cai, D.T. and Shi, R.H. 1991. Effects of organic manures and inorganic fertilizers on rice yield effects of 15 N labelled excreta and urea. J. Nanjing Agril. University. 14(3): 79-82.

- Marjovvi A.R. and Jahadakbar M. R. 2002. Effects of Municipal compost on the soil chemcial properties, Quality and quantity of sugarbeet. J. sugerbeet 2002.; 18(1): 1-14.
- Maskina, M.S. and Meelu, D.P. 1984. Farmyard manure in rotation. Cited from Rice Abst. 1985.: 8(8): 150.
- Maskina, M.S., Singh, Y. and Singh, B. 1987. Effect of levels of nitrogen fertilizer on the yield and quality of rice. Cited from Field Crop Abst. 24(6): 527-528.
- Maskina, M.S., Singh, Y., Singh, B., Singh, Y. and Singh, B. 1988. Response of wetland rice of fertilizer N in a soil amended with cattle, poultry and pig manure, Biological Wastes. 20(1): 1-8.
- Mathew, T. and Nair, S.S. 1997. Physical and chemical properties of rice soils as influenced by organic and inorganic source of nutrients. Indian J. Agric. Res. 31(4): 257-261.
- McAndrews Ginam, Mattliebman, Cynthia A, Cambardella and Richard Tom L. 2006. Residual effects of composted and Fresh Solid Swine Manure on soybean growth, yield. Agron J. 98: 873-882 (2006).
- Mendoza, T. C. 2002. Comparative productivity, profitability and energy use in organic. LEISA and conventional rice production in the Philippines. Livestock Res., Rural. Development. 14(6): 1-16.
- Miah, M. A.M., Ishaque. M. and Saha, P.K. 2006. Integrated nutrient management for improving soil health and rice production. Twenty first BRRI- DAE joint Workshop on Bridging the rice Yield Gap for Food Security. BRRI, Gazipur, Bangladesh, 19-21 September 2006, Paper 11, 1-15.
- Miah, M.A.M., Shah, A.L. and Ishaque, M. 2004. Nutrient management for different rice ecosystem. Proceedings of the workshop on modern rice cultivation in Bangladesh. Bangladesh Rice Research Institute, Gazipur, Bangladesh. 19-21. April 2004. No. 159; 179-199.
- Mian, M.A. and Eaqub, M. 1980. Effect of intensive fertilization and manuring on some chemical properties of soils. Bangladesh J. Agril. Sci. 8(2): 165-173.
- Mian, M.J.A., Rouf, M.A. Rashid, M.H., Mazid, M.A. and Eaqub, M. 1983. Residual effects of TSP and farmyard manure under renewed application of urea on the yield of crops and some chemical properties of soil. Bangladesh J. Agril Sci. 10(2): 99-109.
- Mobbayad, B.B. 1981. Present solution in nutrient recycling in the Philippines Utilization of agricultural residue and its constraints. Paper presented in a seminar on : Mechanism in the recycling of major plant nutrients in agriculture.: Held on Nov. 16-20, 1981. Taipei, Taiwan TOC.
- Mondal, S.S., Joyaram, D. and Pradham, B.K. 1990. Effect of fertilizer and farmyard manure on the yield and yield components of rice (*Oryza sativa* L.) Env. Ecol. 8(1): 223-226.

- More, S.D. 1994. Effect of farm waste and organic manure on soil properties, nutrient availability and yield of rice-wheat grain grown on soidc Vertisol. J. Indian Soc. Soil Sci. 42(2): 253-256.
- Mubaric, A. and Ali, M. 1999. Evaluation of green manure technology in tropical lowland rice systems. Field Crops Res. 6(1): 61-78.
- Nahar, K. Haider, J. and Karim, A.J.M.S. 1996. Effects of organic and inorganic nitrogen sources on rice performance and soil properties.. Bangladesh J. Botany. 25(1): 73-78.
- Nambiar, K.K.M. 1991. Long-term fertilizer effects on wheat productivity. Wheat for the nontraditional Warm areas. A proceedings of the International Conference. Mexico DF. (mexico). CIMMYT. 1991. 516-521.
- Olsen, S.R., Cole, C.V. Watanable, F.S. and Dean, L.A. 1954. Estimation of available phosphorus in soils by extraction with sodium bicarbonate U.S. Dept. Agric. Circ.: 929.
- Page, A.L., Miller, R.H. and Keency, D.R. 1982. Methods of soil Analysis. Part 2. 2nd ed. Amer. Soc. Agron., Inc. Madi, Wis. USA.
- Pandey, P.C. and Tripathi, R.S. 1993. Effect of agronomic management practices for maximizing rice (*Oryza sativa*) production under vertisol. Indian J. Agron. 38(3): 470-471.
- Pham, S.T. 1992. Organic manure for high yielding rice. Nghien-Cuu-lua, Omornica. 2.64-69.
- Phongpan, G., Vachrotayan, S. and Kumazawa, K. 1988. Rate and efficiency of urea fertilizer in wetland rice soil. Soil Sci. Plant nutr. 34(1): 117-126.
- Pradhan, S.B. 1992. Status of fertilizer use in Developing Countries of Asia and the Pacific Region. In: Proc. Reg. FAEINAP. Sem., Chiang Mai, Thailand. 37-47.
- Rabindra, B. Narayanawamy, G.V. Janardhan, N.A. and Shivanagappa. 1985. Long range effect of manure and fertilizers on soil physical properties and yield of sugarcane. J. Indian Soc. Soil Sci. 33:704-706.
- Rajput, A.L. and Warsi, A.S. 1992. Effect of nitrogen and organic manure on rice (Oryza sativa) yield residual effect on wheat (Triticum aesvum) crop. Indian J. Agron. 37(4): 716-720.
- Ram, S., Chauhan, R.P. S., Singh, B.B. and Singh, V.P. 2000. Integrated use of organic and fertilizer nitrogen in rice (*Oryza sativa*) under partially reclaimed sodic soil. Indian J. Agril. Sci. 70(2): 114-1116.
- Raman, R.K., Singh, M.P., Singh, R.O. and Singh, U.S.P. 1996. Long-term effet of inorganic and organic nutrient supply system of yield trends in rice-wheat cropping systems. J. Appl. Biol. 6(12): 56-58.

- Ranjha, A.M., Ifftihkar, A., Iqbal, M. and Ahmed. M. J. 2001. Rice response to applied phosphorus, zinc and farmyard manure, International J. Agric. Biology. 3 (2): 197-198.
- Rao, K.S. and Moorthy, B.T.S. 1994. Integrated N management in irrigated low land rice. Int. Rice Res. Notes. 19(3): 21.
- Rao, S.S. and Sitaramayya, M. 1997. Changes in total and available soil nitrogen status under integrated nutrient management of rice. J. Indian Sco. Soil Sci. 45(3): 445-4449. Cited from Filed Crop Abst. 1998. 51(7): 646-647.
- Reddy, G.R.S., Resddy, G.B. and Ramiah, N.V. 1986. Effect of rates and sources of nitrogen on transplanted low land rice. Indian J. Agron. 1(1): 416-418.
- Ritamoni, B., Haridev, T., Talukdar, N.C., Baruah, R. and Talukdar, H. 1999. Soil chemical properties as influenced by the application of fertilizers and farm yard manure (FYM). Int. J. Tropic. Agric. 17(1-4): 153-158.
- Rochayati, S., Al-Jabri, M. Malyadi dan J. and Adiningsih, S. 1988. In proc. on. Seminar. "The use of chemical fertilizer combined with organic fertilizer in crop production in Indonesia:. Cited by Widjaja, I.P.J.: 8-10.
- Saleque, M.A., Abedin, M.J. Bhuiyan., N.I., Zaman, S.K. and Panaullah, G.M. 2004.. Long-term effects of inorganic and organic fertilizer sources on yield and nutrient accumulation of lowland rice. Field crop Res. 86: 53-65.
- Salik, R., Sanjoy, S., Ram, S. 1999. Economic of conjunctive use of organics and chemical fertilizer in rice crop grown under shallow lowland situation. Oryza. 36(3): 286-287.
- Saravanan, A. 1987. Oryza. 24: 1-6. Sarker, S. Mondal, S.S., Maiti, P.K. and Chatterjee, B.N.1994. Sulphur nutrition of crops with and without organic manures under intensive cropping. Indian J. Agril. Sci. 64(2): 88-92.
- Satyanarayana, V., Prasad, P. V.V., Murthy, V.R.K. and Boote, K.J. 2002. Influence of integrated use of farmyard manure and inorganic fertilizers on yield and yield components of irrigated lowland rice. J. Plant. Nutri. 25(110): 2081-2090.
- Senanyake, N., Naylor, R.R.L. and Datta, S.K.D. 1996. Effect of nitrogen fertilization on rice spikelet differentiation and survival. J. Agric. Sci. 127(3): 303-309.
- Shahiuduzzaman, M. 1997. Effect of inorganic and organic sources of nitrogen and potassium on BGA population and on growth and yield of BR11 rice. M.S. Thesis. Dept. Soil Sci. (Janu-June Sem.) 1997.
- Sharma, A.R. and Mitra, B.N. 1991. Direct and residual effect of organic material and phosphorus fertilizer in rice (*Oryza sativa*) based cropping system. Indian J. Agron. 36(3): 299-303.
- Sharma, G.D. and Sharma, H.L. 1994. Utilization of weed plants as organics manure under different methods of rice (*Oryza sativa* L.) establishment. Indian J. Agril. Sci. 64(3): 164-186.

- Sharma, H.L., Singh, G.M. and Modgal, S.C. 1987. Use of organic in rice-wheat crop sequence. Indian J. of Agril. Sci. 57(3): 163-168.
- Sherma, S.K. C.M. Sherma and I.S. Chaker. 1988. Effect of industrial organic wastes and Iatena incorporation on soil properties and yield of rice. Indian J. Agron. 32: 225-226.
- Shivaramu, H.S., Shivashaankar, K. and Siddaramppa, R. 1994. Organic and lime amendments on physio-chemical and biological properties of soil. Mysore J. Agril. Sci. 28(1): 39-44.
- Singh, B. Bear, S.P.S. and Singh, B. 1985. Effect of organic manure and nitrogen on grain yield and soil properties in maize-wheat rotation. J. Res. Punjab Agril. Uni. 222(2): 243-252.
- Singh, B., Singh, Y., Maskina, M.S. and Meelu, O.P. 1987. Poultry manure as a N source for wetland rice. Inter. Rice Res. News. 12(6): 37-38.
- Singh, B., Yadvinader-Singh; Maskina, M.S. anbd Meelu, O.P. 1996b. The value of poultry manure for wetland rice grown in rotation with wheat. Nutrient-Cycling-in Agro ecosystems. 47(3): 243-250.
- Singhania, R.A. and Singh, S. 1991. Effect of manure and nitrogen fertilization on the phosphorus uptake and grain yield of paddy. Current-Res. Uni. Agril. Sci. 20(12): 249-250.
- Sudhakara, K., Prasad, R. and Nair, T.V.R. 1987. Effects of level and time of nitrogen application on nitrate reductase activity, yield and nitrogen uptake by direct seeded rice. Cited from Soils Ferti. Abst. (1998) 51(1): 62.
- Tahir, H. Zaki, Z.H. and Jilani, G. 1991. Comparison of various organic and inorganic fertilizer combination for economic rice production. Pakistan J. Soil Sci. 6(1-2): 21-24.
- Thakur, R.B. 1991. Effect of N levels and forms of urea lowland rice under late transplanting. Indian J. Agron. 36(2): 281-282.
- Tiwari, K.M., Pathak, A.N. and Tiwari, S.P. 1980. Fertilizer management in cropping system for increase efficiency. Fertil. News. 25(3): 3-20.
- Vanaja, M. Raju, A.S. 2002. Integrated nutrient management performance in rice crop. Abbakas Agric. Res. 2391: 177-182.
- Verma, T.S. 1991. Influence of lantana and Farmyard manure on paddy crop. The association of rice research workers. Indian Orya. 28(2): 177-183.
- Verma, T.S. 1991. Influence of lantana, eupatorium and farmyard manure on paddy crop. The association of rice research workers. India. Oryza. 28(2): 177-183.
- Verma, T.S. and Dixit, 1989. Paddy straw management in wheat paddy cropping in north-west Himalayan Soils. The association of rice research workers. India. Oryza, 26: 48-60.

- Wells, B.R., Vories, E. Norman, B.J. and Kamputa, D. 1990. Nitrogen management of furrow irrigated rice. Res. Series-Arakansas Expt. Station. 398:43-44.
- XuQ. B. and Xu, B.q. 1989. On the roles of plant nutrition and fertilizer application in high yielding and high quality agriculture. Jiangsu-Sciences. 3. 44-46.
- Zahid, M.H., Martius, C. Tiessen, H. (ed.) and Vlek, P.L.G. Farmer's view on soil organic matter deletion and its management in Bangladesh. Special issue: Managing organic matter in tropical soils: Scope and limitations. Proceedings of a Workshop organized by the Canter of development Res. Univ. of Bonn, Germany. 7-10 June. 2000. Nutrient Cycling in Agro ecosystems. 61: (1-2) 197-204.

বাঃগা কহি বিশ্ববিদ্যালয় গরাগা

Sherie-Bancia Agricultural University Library ACCESSION NO. 38792 Sign: _____ Ra_ Date: Ra-2-15