EVALUATION OF GROWTH AND YIELD OF FOUR MORDERN RICE VARIETIES AS INFLUENCED BY SEEDLING AGE

MD. SAJEDUL ISLAM



DEPARTMENT OF AGRICULTURAL BOTANY SHER-E-BANGLA AGRICULTURAL UNIVERSITY DHAKA-1207

JUNE, 2021

EVALUATION OF GROWTH AND YIELD OF FOUR MORDERN RICE VARIETIES AS INFLUENCED BY SEEDLING AGE

By

Md. Sajedul Islam

Reg. No.14-05914

A Thesis

Submitted to the Department of Agricultural Botany, Sher-e-Bangla Agricultural University, Dhaka, in partial fulfillment of the requirements for the degree of

MASTER OF SCIENCE IN AGRICULTURAL BOTANY

SEMESTER: JANUARY-JUNE, 2021

Approved by:

Prof. Dr. Md. Moinul Haque Department of Agricultural Botany Sher-e-Bangla Agricultural University Dhaka-1207 Supervisor Prof. Dr. Md. Ashabul Hoque Department of Agricultural Botany Sher-e-Bangla Agricultural University Dhaka-1207 Co-Supervisor

Prof. Asim Kumar Bhadra Chairman Department of Agricultural Botany



DEPARTMENT OF AGRICULTURAL BOTANY

Sher-e-Bangla Agricultural University Sher-e-Bangla Nagar, Dhaka-1207

CERTIFICATE

This is to certify that the thesis entitled "EVALUATION OF GROWTH AND YIELD OF FOUR MORDERN RICE VARIETIES AS INFLUENCED BY SEEDLING AGE" submitted to the Department of Agricultural Botany, Faculty of Agriculture, Sher-e-Bangla Agricultural University, Dhaka, in partial fulfillment of the requirements for the degree of MASTERS OF SCIENCE (MS) in Agricultural Botany, embodies the result of a piece of bona-fide research work carried out by Md. Sajedul Islam Registration No.14-05914 under my supervision and guidance. No part of the thesis has been submitted for any other degree or diploma.

I further certify that any help or source of information, received during the course of this investigation has been duly acknowledged

SHER-E-BANGLA AGRICULTURAL UNIVERSITY

Date:

Place: Dhaka, Bangladesh

Prof. Dr. Md. Moinul Haque Department of Agricultural Botany Sher-e-Bangla Agricultural University, Dhaka-1207

DEDICATED TO MY BELOVED PARENTS

ACKNOWLEDGEMENTS

All praises to the Almighty Allah, the great, the gracious, merciful and supreme ruler of the universe who enables me to complete this present piece of work for the degree of Master of Science (MS) in the Department of Agricultural Botany.

The author would like to express his deepest sense of gratitude, respect to his research supervisor, **Prof. Dr. Md. Moinul Haque,** Department of Agricultural Botany, Sher-e-Bangla Agricultural University, for his kind and scholastic guidance, untiring effort, valuable suggestions, inspiration, extending generous help and encouragement during the research work and guidance in preparation of manuscript of the thesis.

The author sincerely expresses his deepest respect and boundless gratitude to her cosupervisor **Prof. Dr. Md. Ashabul Hoque,** Department of Agricultural Botany, for her helpful suggestion and valuable advice during the preparation of this manuscript.

It is highly appreciating words for **Prof.** Asim Kumar Bhadra, Chairman, Department of Agricultural Botany, Sher-e-Bangla Agricultural University, for the facilities provided, in carrying out this work. The author also acknowledges with deep regards the help and cooperation received from his respected teachers and stuff of the Department of Agricultural Botany, Sher-e-Bangla Agricultural University while carrying out this work.

The author feels proud to express his sincere appreciation and gratitude to Ministry of Science and Technology, The People's Republic of Bangladesh for awarding his National Science and Technology (NST) fellowship.

At last, but not the least, the author feels indebtedness to his beloved parents and friends whose sacrifice, inspiration, encouragement and continuous blessing paved the way to his higher education and reach at this stage. May Allah bless us all.

The Author

EVALUATION OF GROWTH AND YIELD OF FOUR MORDERN RICE VARIETIES AS INFLUENCED BY SEEDLING AGE

Md. Sajedul Islam

ABSTRACT

A field experiment was conducted at Sher-e-Bangla Agricultural University farm, Dhaka, during November-2019 to April 2020, to study the evaluation of growth and yield of four modern rice varieties as influenced by seedling age. The experiment consisted of two factors, and followed Randomized Complete Block Design (RCBD) with three replications. Factor A: Different rice varieties (4) viz; V1: BRRI dhan84, V2: BRRI dhan88, V3: BRRI dhan86, and V4: BRRI dhan89and Factor B: Transplanting different age of seedling (3) viz: S1: 25 days, S2: 35 days and S3: 45 days old seedlings. Data on different parameters were collected for assessing results for this experiment and showed significant variation in respect of growth, yield contributing characteristics and yield of Boro rice due to the effect of different rice variety, seedling age and their combinations. The highest number of tillers hill⁻¹was produced by BRRI dhan89 at all days after transplanting. The highest, number of effective tillers hill⁻¹ (16.86), panicle length (27.19 cm), filled grains panicle⁻¹ (152.75), 1000 grains weight (28.39 g), grain yield (6.69 t ha⁻¹), straw yield (7.74 t ha⁻¹) ¹), biological yield (14.42 t ha⁻¹) and harvest index (46.26 %) were recorded in BRRI dhan89variety (V4). In case of seedling age, transplanting 25 days old seedling provided the highest number of tillers hill⁻¹ compared to transplanted 35- and 45-days old seedling. The values of all parameters studied were the highest in transplanting 25 days old seedling, except number of non-effective tillers hill⁻¹ and number of unfilled grainspanicle⁻¹. The height 1000 seeds weight (26.24 g), grain yield (6.92 t ha⁻¹), straw yield (8.29 t ha⁻¹), biological yield (15.19 t ha⁻¹) and harvest index (45.40 %) were recorded in transplanting 25 days old seedlings (S1). In case of combined effect, BRRI dhan 89 along with transplanting at 25 days old seedling produced the highest grain yield (7.86 t ha⁻¹) compared to other treatment combination. Thus, BRRI dhan89 and 25 days old seedling will be suitable for optimum yield in respective edaphicclimatic conditions.

LIST OF CONTENTS

CHAPTER	TITLE	PAGE NO.
	ACKNOWLEDGEMENTS	i
	ABSTRACT	ii
	LIST OF CONTENTS	111
	LIST OF TABLES	vi
	LIST OF FIGURES	vii
	LIST OF APPENDICES	ix
	LISTS OF ABBREVIATIONS	Х
Ι	INTRODUCTION	1
II	REVIEW OF LITERATURE	4
2.4	Effect of rice variety	4
2.5	Effect of seedling age	12
III	MATERIALS AND METHODS	19
3.1	Location of the experimental site	19
3.1.1	Geographical location	19
3.1.2	Agro-Ecological Zone	19
3.2	Experimental Duration	19
3.3	Soil characteristics of the experimental field	19
3.4	Climate condition of the experimental field	20
3.5	Planting material	20
3.6	Seed collection and sprouting	20
3.7	Raising of the T. Boro seedlings	20
3.8	Preparation of experimental field	20
3.9	Fertilizer management	21
3.10	Experimental design and layout	21
3.11	Experimental details	21
3.12	Experimental treatments	22

CHAPTER	TITLE	PAGE NO.
3.13	Intercultural operations	22
3.13.1	Gap filling	22
3.13.2	Application of irrigation water	22
3.13.3	Method of water application	22
3.13.4	Weeding	22
3.13.5	Plant protection measures	23
3.13.6	General observations of the experimental field	23
3.13.7	Harvesting and post-harvest operation	23
3.14	Data collection	23
3.15	Relationship	24
3.16	Procedure of recording data	24
3.17	Data analysis technique	26
VI	RESULTS AND DISCUSSION	27
4.1	Plant growth parameters	27
4.1.1	Plant height	27
4.1.2	Number of tillers hill ⁻¹	30
4.1.3	Leaf area index	33
4.1.4	Dry matter weight hill ⁻¹	36
4.2	Yield contributing characters	40
4.2.1	Number of effective tillers hill ⁻¹	40
4.2.2	Number of non-effective tillers hill ⁻¹	42
4.2.3	Panicle length	45
4.2.4	Number of filled grains panicle ⁻¹	47
4.2.5	Number of unfilled grains panicle ⁻¹	49
4.2.6	Number of total grains panicle ⁻¹	51

LIST OF CONTENTS (Cont'd)

_

_

CHAPTER	TITLE	PAGE NO.
4.2.7	1000 grains weight	53
4.3	Yield characters	56
4.3.1	Grain yield	56
4.3.2	Straw yield	59
4.3.3	Biological yield	60
4.3.4	Harvest index	62
4.4	Functional relationship between tillers number and	
	grain yield of Boro rice at harvest	65
V	SUMMARY AND CONCLUSION	67
	REFERENCES	69
	APPENDICES	82

LIST OF CONTENTS (Cont'd)

LIST OF TABLES

TABLE NO.	TITLE	
1	Combined effect of variety and seedling age on number	30
	of tillers hill ⁻¹ of <i>Boro</i> rice at different DAT	
2	Combined effect of variety and seedling age on plant	33
	height of Boro rice at different DAT	
3	Combined effect of variety and seedling age on leaf area	36
	index of Boro rice at different DAT	
4	Combined effect of variety and seedling age on dry	39
	matter weight hill-1 of Boro rice at different DAT	
5	Combined effect of variety and seedling age on number	45
	of effective and non-effective tillers hill-1 of Boro rice at	
	harvest	
6	Combined effect of variety and seedling age on panicle	56
	length, number of filled grains, unfilled grains, total	
	grains panicle ⁻¹ and 1000 grains weight of Boro rice at	
	harvest	
7	Combined effect of variety and seedling age on grains	65
	yield, straw yield, biological yield and harvest index of	
	Boro rice at harvest	

FIGURE NO.	TITLE	
1	Effect of variety on plant height of Boro rice at different	28
	DAT	
2	Effect of seedling age on plant height of Boro rice at	29
	different DAT	
3	Effect of variety on number of tillers hill ⁻¹ of Boro rice at	31
	different DAT	
4	Effect of seedling age on number of tillers hill-1 of Boro	32
	rice at different DAT	
5	Effect of variety on leaf area index of Boro rice at	34
	different DAT	
6	Effect of seedling age on leaf area index of Boro rice at	35
	different DAT	
7	Effect of variety on dry matter weight hill-1 of Boro rice at	37
	different DAT	
8	Effect of seedling age on dry matter weight hill-1 of Boro	38
	rice at different DAT	
9	Effect of variety on number of effective tillers hill-1 of	40
	Boro rice at harvest	
10	Effect of seedling age on number of effective tillers hill-1	41
	of <i>Boro</i> rice at harvest	
11	Effect of variety on number of non-effective tillers hill-1 of	43
	Boro rice at harvest	
12	Effect of seedling age on number of non-effective tillers	44
	hill ⁻¹ of <i>Boro</i> rice at harvest	
13	Effect of variety on panicle length of Boro rice at harvest	46
14	Effect of seedling age on panicle length of Boro rice at	
	harvest	
15	Effect of variety on number of filled grains panicle ⁻¹ of	48
	Boro rice at harvest	

LIST OF FIGURES

FIGURE NO.	TITLE	PAGE NO.
16	Effect of seedling age on number of filled grains panicle ⁻¹ of <i>Boro</i> rice at harvest	49
17	Effect of variety on number of unfilled grains panicle ⁻¹ of <i>Boro</i> rice at harvest	50
18	Effect of seedling age on number of unfilled grains panicle ⁻¹ of <i>Boro</i> rice at harvest	51
19	Effect of variety on number of total grains panicle ⁻¹ of <i>Boro</i> rice at harvest	52
20	Effect of seedling age on number of total grains panicle ⁻¹ of <i>Boro</i> rice at harvest	53
21	Effect of variety on 1000 grains weight of <i>Boro</i> rice at harvest	54
22	Effect of seedling age on 1000 grains weight of <i>Boro</i> rice at harvest	55
23	Effect of variety on grain yield of Boro rice at harvest	57
24	Effect of seedling age on grain yield of <i>Boro</i> rice at harvest	58
25	Effect of variety on straw yield of Boro rice at harvest	59
26	Effect of seedling age on straw yield of <i>Boro</i> rice at harvest	60
27	Effect of variety on biological yield of <i>Boro</i> rice at harvest	61
28	Effect of seedling age on straw yield of <i>Boro</i> rice at harvest	62
29	Effect of variety on biological yield of <i>Boro</i> rice at harvest	63
30	Effect of seedling age on biological yield of <i>Boro</i> rice at harvest	64
31	Functional relationship between tillers number and grain yield of <i>Boro</i> rice at harvest	66

LIST OF FIGURES (Cont'd)

NO. OF APPENDICES	TITLE	PAGE NO.		
Ι	Map showing the experimental site under study			
II	Characteristics of soil of experimental plot			
III	Monthly meteorological information during the period from November-2019 to February 2020.	84		
IV	Layout of the experimental field	85		
V	Analysis of variance of the data of plant height of <i>Boro</i> rice different DAT			
VI	Analysis of variance of the data of number of tillers hill- ¹ of <i>Boro</i> rice different DAT			
VII	Analysis of variance of the data of leaf area index of <i>Boro</i> rice different DAT			
VIII	VIII Analysis of variance of the data of dry matter weight hill ⁻¹ of <i>Boro</i> rice different DAT			
IX	effective tillers, non-effective tillers hill ⁻¹ and			
 panicle length of <i>Boro</i> at harvest X Analysis of variance of the data of number of filled grains, unfilled grains, total grains panicle⁻¹ and 1000 grains weight of <i>Boro</i> rice at harvest 				
XI	Analysis of variance of the data of grains yield, straw yield, biological yield and harvest index of <i>Boro</i> rice at harvest	88		

Full word	Abbreviations	Full word	Abbreviation
Agriculture	Agric.	Milliliter	mL
Agro-Ecological	AEZ	Milliognizzalazzta	N /
Zone	AEZ	Milliequivalents	Meqs
And others	et al.	Triple super phosphate	TSP
Applied	App.	Milligram(s)	Mg
Bangladesh Bureau	DDC		Mar
of Statistics	BBS	Millimeter	Mm
Biology	Biol.	Mean sea level	MSL
Biotechnology	Biotechnol.	Metric ton	MT
Botany	Bot.	North	Ν
Centimeter	Cm	Nutrition	Nutr.
Cultivar	Cv.	Regulation	Regul.
Degree Celsius	°C	Research and Resource	Res.
Department	Dept.	Review	Rev.
Development	Dev.	Science	Sci.
Dry Flowables	DF	Silver nitrate	AgNO ₃
East		Soil plant analysis	
	E	development	SPAD
Editors	F 1	Soil Resource	CDDI
	Eds.	Development Institute	SRDI
Emulsifiable	EC		T. 1 1
concentrate	EC	Technology	Technol.
Entomology	Entomol.	Tropical	Trop.
Environments	Environ.	Thailand	Thai.
Food and Agriculture		** *. **** *	U.K.
Organization	FAO	United Kingdom	
Gram	G	University	Univ.
Horticulture	Hort.	United States of America	USA
International	Intl.	Wettable powder	WP
Journal	J.	Serial	S1.
Kilogram	Kg	Percentage	%
Least Significant			
Difference	LSD	Microgram	μ
Liter	L	Number	No.

ABBREVIATIONS

CHAPTER-I

INTRODUCTION

Rice (Oryza sativa L.) is the most important food crop and a primary food source for more than one-third of world's population (Sarkar et al., 2017). Worldwide, rice provides 27% of dietary energy supply and 20% dietary protein (Kueneman, 2006). It constitutes 95% of the cereal consumed and supplies more than 80% of the calories and about 50% of the protein in the diet of the general people of Bangladesh (Yusuf, 1997). World's rice demand is projected to increase by 25% from 2001 to 2025 to keep pace with population growth (Maclean et al., 2002), and therefore, meeting this ever-increasing rice demand in a sustainable way with shrinking natural resources is a great challenge. In Bangladesh, majority of food grains comes from rice. Rice has tremendous influence on agrarian economy of the country. Annual production of rice in Bangladesh is about 36.28 million tons from 11.52 million ha of land (BBS, 2018). According to the USDA report in 2021 rice production for the 2020-21 marketing year is expected to rise to 36.3 million tons in Bangladesh as further cultivation of hybrid and high yield variety plantings increase. The country is expected to import 200,000 tons of rice in the 2020-21 marketing year to ease food security tensions brought on by the COVID-19 pandemic (USDA, 2021).

There are three distinct growing seasons of rice in Bangladesh, according to changes in seasonal conditions such as *Aus, Aman* and *Boro*. More than half of the total production (55.50 %) is obtained in *Boro* season occurring in December–May, second largest production in *Aman* season (37.90 %) occurring in July-November and little contribution from *Aus* season (6.60 %) occurring in April-June (APCAS, 2016).

Recently, food security especially attaining self-sufficiency in rice production is a burning issue in Bangladesh. The average yield of rice is almost less than 50% of the world average rice grain yield. The national mean yield (2.60 t ha⁻¹) of rice in Bangladesh is lower than the potential national yield (5.40 t ha⁻¹) and world average yield (3.70 t ha⁻¹) (Pingali *et al.*, 1997).

In Bangladesh, BINA, BRRI, IRRI and diverse seed organizations has been presented high yielding rice varieties and it acquires positive monumentation in rice production for the particular three distinct growing seasons (Haque and Biswas, 2011). Now-aday's different high yielding rice variety are available in Bangladesh which have more yield potential than different conventional varieties (Akbar, 2004). But still a wide gap between the potential yield and the actual yield exists in our country. Various efforts are being made in the country to narrow down this gap, of which the cultural methods and management practices are gaining importance.

Timely planting and use of appropriate aged seedlings for transplanting rice are important non cash inputs for realizing higher productivity in rice (Pattar *et al.*, 2001). An ideal age of seedlings for transplanting is governed by the duration of the variety and field conditions (Nandini and Singh, 2000).

Tillering in rice (Oryza sativa L.) is an important agronomic trait for panicle number per unit land area as well as grain production (Moldenhauer and Gibbons, 2003). The panicle-bearing tiller rate influences the grain yield of rice (Wang et al., 2007) and excessive tillering leads to high tiller abortion, poor grain setting, small panicle size, and further reduction in grain yield (Peng et al., 1994; Ahmad et al., 2005). For this reason excessive branching is often considered expensive (Dun et al., 2006), and formation of lowly productive tillers is considered an investment loss to the plant. Tillering characteristics can be altered by changes in environment and agronomic practices (Yoshida, 1973) and should be considered in relation to light intensity, temperature and carbohydrate metabolism. Higher panicle numbers per m² of directseeded rice are due to higher maximum tiller number per m² but not to higher paniclebearing tiller rate (Huang et al., 2011). Tillering dynamics of the rice plant mainly depends on the age of seedling at transplanting (Pasuquin et al., 2008). There is an inbuilt pattern of physiological development in the rice plant which puts out tillers regularly and sequentially which is described in terms of *phyllochrons*. Berkelaar (2001) reported that for maximum tillering, the plant has to complete as many phyllochrons as possible during its vegetative phase. Each tiller produces another two phyllochrons later under favorable growing conditions (Singh et al., 2007). When a seedling is transplanted carefully at the initial growth stage, the trauma of root damage caused during uprooting is minimized following a rapid growth with short phyllochrons. Mobasser et al. (2007) observed that when seedlings stay for a longer period of time in the nursery beds, primary tiller buds on the lower nodes of the main culm become degenerated leading to reduced tiller production. When the seed is not planted too deep, tillering starts early in about fortnight from sowing in case of direct seeding. But, transplanted rice takes little longer time period to start tillering as it first needs more time to recover from transplanting shock. When rice seedlings are transplanted at the right time in terms of age, tillering and growth proceed normally and only fewer tillers are produced during vegetative period leading to poor yield if transplanting is delayed (Mobasser *et al.*, 2007). Many researchers have reported that grain yields increase by transplanting seedlings that are younger than 25 days (Nandini and Singh, 2000; Thanunathan and Sivasubramanian, 2002; Singh *et al.*, 2004; Manjunatha *et al.*, 2010 and (Sarwar *et al.*, 2011).

Generally, farmers raise rice nursery about a month earlier for normal planting, expecting timely availability of water. Of late, due to delay in the onset of monsoons and frequent drought, filling of reservoirs and tanks is delayed. This situation forces the farmers to wait for the water which leads to delayed transplanting of overages seedlings. Labour scarcity during the peak season of transplanting is another reason for late planting with overages seedlings. All the varieties will not perform equally, when transplanted with overages seedlings. Under these circumstances, suitable variety is required for getting higher yields.

Hence, the present investigation was taken up with the following objectives.

- i. To compare the effect of seedling age on four modern rice varieties in relation to tillering, leaf area index, dry matter accumulationand yield.
- ii. To evaluate the performance of aforesaid rice varieties under varying seedling age.

CHAPTER II

REVIEW OF LITERATURE

An attempt was made in this section to collect and study relevant information available regarding to study the effect of seedling age on growth and yield of four modern rice varieties in *Boro* season, to gather knowledge helpful in conducting the present piece of work.

2.1 Effect of rice variety

Plant height

Akter *et al.* (2018) carried out an experiment to evaluate the effect of integrated nitrogen (N) application on the yield of *Boro* rice and reported that BRRI dhan74 produced the taller plant (89.00 cm) than the BRRI dhan29 (81.10 cm). The varietal differences might be due to heredity or varietal character.

Chamely *et al.* (2015) reported that plant height is a varietal character and it is the genetic constituent of the cultivar, therefore, plant height was different among the cultivars.

Rahman, and Bulbul (2014) observed that the tallest plant(107.00cm) was found in BRRI hybrid2 theshortestplant (101.95cm) was found in BRRI dhan29. Variation in plant height might be due to the differences in the genetic make–up of the varieties.

Tyeb *et al.* (2013) reported that the variation in plant height due varietal differences. Varietal differences in plant height might be due to the heredity or varietal character.

Shamsuddin *et al.* (1998) reported that a variable plant height existed among the varieties.

Tillering in rice

A rice tiller is a specialized grain-bearing branch that is formed on the unelongated basal internode and grows independently of the mother stem (culm) by means of its own adventitious roots (Li, 1979). Tillering determines the plant architecture and canopy development for capture of incident light for primary production (Mohapatra and Kariali, 2008). It also depends on the genotypes and on the resources available for

growth (Shahidullah *et al.*, 2009). The mother culm is the source of nutrients for tiller buds inside the leaf sheath, but after the third leaf stage, tillers start their own photosynthesis and their mode of nutrition shifts to autotrophy from heterotrophy (Hanada, 1995). A tiller possesses its own independent entity after its emergence from the enclosure of the preceding leaf sheath (Sahu *et al.*, 2004). In rice, a number of tiller types are usually formed, ranging from primary to quaternary and this depends on the type of culm from which a tiller emerges. Consequently, a primary tiller emerges from a main stem; a secondary tiller from a primary tiller, a tertiary tiller from a secondary tiller, and a quaternary tiller from a tertiary tiller. Tillers are further categorized into orders; tiller order referring to the ranking of tiller emergence from first to the last to emerge from a plant (Counce *et al.*, 1996).

Verheye (2010) showed that direct seeding may result in two to five panicle bearing (productive) tillers while transplanted rice may have 5 to 30 productive tillers.

Sahuet al. (2004) reported that a late developed tiller may not be able to produce assimilates enough to sustain growth of the reproductive organs due to poorer photosynthetic area and older condition of the plant as a whole. Since each tiller has a different generation and development pattern, among the tillers, the pattern of panicle development is hierarchical, and grain yield becomes poorer in each subsequent productive tiller.

Moldenhauer and Slaton (2001) report that rice plants generally produce two to five panicle bearing tillers per plant compared to 10 to 30 tillers per plant in transplanted rice, where more space is available between plants. Yoshida (1981) reported that, tillers that do not bear panicles are called ineffective tillers. The number of ineffective tillers is a closely examined trait in plant breeding since it is undesirable in irrigated varieties, but sometimes an advantage in rainfed lowland varieties where productive tillers or panicles may be lost due to unfavorable conditions. A study by Chaudhry and Mclean (1963) also records that there are more productive tillers per plant under flooded than non-flooded (rainfed) conditions.

Number of tillers hill⁻¹

Akter *et al.* (2018) reported that higher (10.12) number of total tillers hill⁻¹ obtained by BRRI dhan74 than (9.70) number of total tillers hill⁻¹ reported by BRRI dhan29.

Wang *et al.* (2016) reported that the unequal distribution of photosynthetically active radiation (PAR) was the source of heterogeneity in individual tiller' yields, in that early emerging superior tillers pre-empted the uppermost light source, and shaded the late emerging tillers under limited light conditions.

Rahman, and Bulbul (2014) reported that that all the yield and yield contributing characters were significantly influenced by the variety. The highest number of total tillers hill⁻¹ (10.96) was found in BRRI hybrid2 and the lowest number of total tillers was found (10.63) in BRRI dhan29. The variation in number of total tillers hill⁻¹ might be due to varietal characteristics.

Kariali *et al.* (2012) reported that premature senescence of the newer tiller's limits grain yield by reduction of effective panicle number of the plant and number of grains on the newer tillers. Higher proportion of senescing tillers, will effect on grain yield.

Mohapatra *et al.* (2011) reported that increasing the number of later-initiated tertiary tillers does not contribute much to the final grain yield.

Huang *et al.* (2011) reported that increasing the panicle number is an effective approach to enhance rice yield for many breeding programs. Panicle number however, is largely determined by the number of tillers that develop during the vegetative stage.

Verheye (2010) reported that interaction of nutrients occurs within rice tillers, vascular bundles among main stem and tillers, and among main stem and earlyemerging tillers can provide nutrients to the late-emerging tillers at tillering stage. Thus, the greater this interaction, the higher the rate of tiller survival, and hence effective mobilization and partitioning of photosynthetic assimilates, for optimum yield production. It should also be noted that, it is from the surviving tillers that the potential panicles per unit area are determined, which has an impact on yield.

Mohapatra and Kariali (2008) reports that, in rice, the manipulation of tiller number is important for grain yield, but the physiological basis of the regulation of tiller growth remains unclear.Fageria, (2007) shown that the number of tillers determined at the initiation of panicle growth stage and was more highly correlated with grain yield than at any other growth stages in lowland rice.Wang *et al.* (2007) report that excessive tillering leads to high tiller abortion, poor grain setting, small panicle size and further reduced grain yield. Variation in grain development and yield among tillers is variable over the varieties differing in tillering ability. Meanwhile, variation in grain yield and quality among tillers has been considered as a major factor affecting yield potential and quality for a given rice variety.

Counce and Keisling (1995) reported that grain yield and its components vary greatly with tiller type, and early initiated tillers produce more grains than late initiated ones.

Miller *et al.* (1991) reported that, the tillering ability of the rice plant had a great impact on panicle production, which was highly correlated with grain yield.

Chamely *et al.* (2015) showed that at all sampling dates except 25 DAT, variety BRRI dhan29 produced the highest number of total tillers hill⁻¹. The results indicate that tillering pattern of different varieties differed due to genetic potentiality of the varieties. Babikar (1986) reported the variation of tiller production due to cultivars.

Yoshida (1981) report that in high yielding semi-dwarf rice, early and high tillering capacity is considered beneficial for grain yield.

Dry matter weight hill⁻¹

Chamely *et al.* (2015) showed that among the varieties the highest total dry matter (66.41 g m⁻²) was observed in BRRI dhan45 and the lowest dry matter (61.24 g) was observed in BRRI dhan29.

Ullah *et al.* (2016) carried out an experiment to determine the suitable nitrogen source for increasing the grain yield by reducing spikelet's sterility in *Boro* rice. The experiment comprised four nitrogen sources such as no nitrogen (T₀), BRRI recommended dose of prilled urea (T₁), Govt. approved dose of mixed NPK (T₂) and BARC recommended dose of USG (T₃), and four varieties viz. BRRI dhan29 (V₁), BRRI dhan58 (V₂), BADC SL8H (V₃) and Heera (V₄). Experiment result showed that among the varieties the maximum dry matter was found for V₄ (41.5g/hill)) whereas minimum from V₁ (37.0 g/hill) at 105 DAT respectively. Alam *et al.* (2009) found difference in total dry matter accumulation in different genotypes.

Sharma and Singh (1994) noticed a wide variability in photosynthetic rates exists in rice cultivars which may cause difference in dry matter accumulation.

Effective tillers hill⁻¹

Latif *et al.* (2020) showed that the highest number of effective tillers hill⁻¹ (17.64) was produced by BRRI dhan29 whereas the lowest values of respective effective tillers were found in BR14. The reduction of number of effective tillers hill⁻¹ in BR14 was due to tiller mortality in the vegetative stages. The probable reason of these results might be due to different genetic makeup of these varieties which are influence by heredity.

Akter *et al.* (2018) carried out an experiment to evaluate the effect of integrated nitrogen (N) application on the yield of *Boro*rice and revealed that all the yield and yield contributing characters except number of sterile spikelet panicle⁻¹ were significantly influenced by the variety. Performance of BRRI dhan74 was better compared to BRRI dhan29 in terms of all parameters. BRRI dhan74 produced maximum effective tillers hill⁻¹ (9.09) than the BRRI dhan29 (8.65). The varietal differences might be due to heredity or varietal character.

Chamely *et al.* (2015) observed significant differences among rice varieties. They reported that the highest number of effective tillers hill⁻¹ (11.07) was recorded in the variety BRRI dhan29 and the lowest one was observed in BRRI dhan45. The reasons for differences in producing bearing tillers hill⁻¹ might be due to the variation in genetic make-up of the variety that might be influenced by heredity.

Non effective tillers hill⁻¹

Rahman, and Bulbul (2014) revealed that all the yield and yield contributing characters were significantly influenced by the variety. The highest number of non-effective tillers (1.95) was found in BRRI dhan29 and the lowest number of non-effective tiller hill⁻¹ (1.85) was found in BRRI hybrid2. These differences occurred due to variations of genetic make-up among the varieties. Kamal *et al.* (2007) observed significant difference on non-effective tillers among the varieties. Among the different varieties BRRI dhan28 had the lowest number of effective tillers hill⁻¹ (6.44) and lowest number of grains panicle⁻¹ (134.89) but the highest number of non-effective tillers hill⁻¹ (6.67) which contributed to the worst performance of this variety.

Panicle length

Hossain *et al.* (2016) revealed that different rice varieties and nutrient levels along with their interaction have significant effect on growth and yield of rice. It was observed that panicle length of the crop influenced by variety. Binadhan-10 produced longer panicle (24.60 cm) compared to BRRI dhan28 (20.97 cm).

Chamely *et al.* (2015) reported that the longest panicle (23.19 cm) was found in the variety BRRI dhan29 and the smallest one was observed in BRRI dhan45. The variation as assessed might be due to genetic characters of the varieties primarily influenced by the heredity. Diaz *et al.* (2000) also reported that panicle length varied among varieties.

Filled grain panicle⁻¹

Ullah *et al.* (2016) showed that among the varieties the maximum number of filled grain was for the Heera (V₄) (98.8/panicle) whereas minimum for BRRI dhan58 (V₂) (82.1/panicle) variety.

Unfilled grain panicle⁻¹

Afroz *et al.* (2019) showed that the highest number (81.20) of grains panicle⁻¹ and the lowest number (17.43) of sterile spikelet's panicle⁻¹ were observed in BRRI dhan29 cultivar. On the other hand, the lowest number (76.82) of grains panicle⁻¹ was recorded in BRRI dhan28 cultivar.

Akter *et al.* (2018) reported that numerically BRRI dhan29 gave the higher (6.32) number of sterile spikelet panicle-¹ than BRRI dhan74 (6.01).

Ullah *et al.* (2016) carried out an experiment to determine the suitable nitrogen source for increasing the grain yield by reducing spikelet's sterility in *Boro* rice. The experiment comprised four nitrogen sources such as no nitrogen (T₀), BRRI recommended dose of prilled urea (T₁), Govt. approved dose of mixed NPK (T₂) and BARC recommended dose of USG (T₃), and four varieties viz. BRRI dhan29 (V₁), BRRI dhan58 (V₂), BADC SL8H (V₃) and Heera (V₄). Experiment result showed that among the varieties the lowest number of unfilled grain was obtained from V₁ (7.5/panicle) while highest V₂ (13.7/panicle) variety.

Grains panicle⁻¹

Latif *et al.* (2020) indicated that among the varieties, BRRI dhan29 produced the highest number (111.0) of grains panicle⁻¹ and the lowest one (93.0) was recorded in BR14. Number of grains panicle⁻¹ differed significantly due to variety.

Akter *et al.* (2018) reported that higher (97.74) number of total grains panicle⁻¹obtained by BRRI dhan74 than (94.33) grains panicle⁻¹reported by BRRI dhan29.

Singh and Gangwar (1989) reported that variable numbers of grains panicle⁻¹ were found among the varieties. Varietal differences regarding the number of grains panicle⁻¹ might be due to differences in their genetic constituents.

1000 grains weight

Latif *et al.* (2020) reported that 1000 grains weight was significantly differ due to the varietal performance. The highest 1000-grain weight (26.33 g) was obtained in BR14 than BRRI dhan28 (22.60 g) and BRRI dhan29 (22.43 g).

Rahman *et al.* (2020) revealed that among the varieties the highest 1000-grain weight (26.65 g) was obtain in BRRI hybrid dhan3 while the lowest (21.43 g) was obtain in BRRI dhan28.

Grain yield

Latif *et al.* (2020) reported that BRRI dhan29 produced the highest grain yield (4.56 t ha⁻¹) than BRRI dhan28 (4.01 t ha⁻¹) and BR14 (3.77 t ha⁻¹). The probable reason of the different grain yields due to the different yield parameters (tillers hill⁻¹, grains panicle⁻¹, 1000-grain weight etc.) influenced by the genetic make-up of the variety.

Afroz *et al.* (2019) reported that the highest grain yield (5.17 t ha⁻¹) was recorded in BRRI dhan29 cultivar. This might be due to the fact of producing highest number of total and effective tillers hill⁻¹, highest number of grains panicle⁻¹, lowest number of sterile spikelet's panicle⁻¹ and heaviest 1000-grain weight of the cultivar BRRI dhan29. The lowest grain yield (3.89 t ha⁻¹) was found in BRRI dhan28 cultivar due to lowest number of total and effective tillers hill⁻¹, lowest number of grains panicle⁻¹, highest number of grains panicle⁻¹, highest number of grains panicle⁻¹.

Hossain *et al.* (2016) reported that due to difference in variety, the grain yield of rice varied significantly. The highest grain yield (6.38 t ha^{-1}) produced by the variety Binadhan-10 where BRRI dhan28 produced 4.69 t ha^{-1} .

Rahman, and Bulbul (2014) reported that among the variety's performance the highest grain yield (5.64 t/ha) was achieved from BRRI hybrid2. The lowest grain yield (4.93t/ha) was achieved from BRRI dhan29. The highest yield occurred due to higher plant height, higher total tillers hill⁻¹ and lower number non-effective tiller hill⁻¹.

Straw yield

Chamely *et al.* (2015) observed that among the varieties the highest straw yield was observed in the variety BRRI dhan28. This was due to the higher total DM production in the cultivar BRRI dhan28.

Biological yield

Chowhan *et al.* (2019) reported that variety Shakti-2 (V₄) produced the highest biological yield (18.14 t/ha), whereas the lowest by BRRI dhan28 (V₁) (12.21 t/ha) and Binadhan-14 (V₂) (12.15 t/ha). It was observed that, varieties which had higher grain and straw yield ultimately obtained the highest biological yield.

Rahman, and Bulbul (2014) reported that among the variety's performance the highest biological yield (12.34tha⁻¹) was obtained from BRRI hybrid2 and the lowest one (10.76tha⁻¹) was obtained from BRRI dhan29.

Harvest index

Chowhan *et al.* (2019) found significant differences of harvest index among different rice varieties. From their experiment, they observed that Varieties Shakti-2 (V₄), Heera-1 (V₃) and BRRI dhan28 (V₁) had an identical harvest index of 50.9%, 48.5% and 47.9 respectively. OnlyBinadhan-14 (V₂) produced the harvest index (40.0%). It appears that hybrid rice maintained higher harvest index.

Akter *et al.* (2018) reported that harvest index was higher in BRRI dhan29 (42.86%) than BRRI dhan74 (39.28%). Kamal *et al.* (2007) showed that the highest harvest index (45.35%) was recorded from BRRI dhan28 and the lowest one (41.18%) was obtained form B1NADHAN-5.

2.2 Effect of seedling age

Plant height

Pramanik and Bera (2013) reported that the increase in plant height from earlier transplanting seedlings might be due to more vigor, root growth and lesser transplant shock because of lesser leaf area during initial stages of crop growth, which stimulate increased cell division causing more stem elongation.

Sarker *et al.* (2013) conducted a study on the effect of age of seedlings on growth and yield of two modern rice varieties during *Boro* season and reported that plant height differed significantly among cultivars and increasing seedling age gradually decreasing plant height.

Krishna (2006) from Dharwad reported that 12 days old seedling performed better than 8-, 16- and 25-days old seedlings in terms of yield and yield attributes, B: C ratio, seed quality along with plant height, seedling dry weight and vigor index.

Gani*et al.* (2002) reported that young seedlings (7 or 14 days old) performed better than 21 days old seedlings. The plants of young seedlings were taller and they produced longer and heavier roots, a greater number of effective tillers and biomass.

Tillers hill-1

Krishna *et al.* (2009) conducted a experiment in Karnataka and revealed that the 12 days old seedling produced more number of tillers hill⁻¹ at harvest. The 8 days old seedling flowered and matured about four to five days early compared to 25 days old seedlings. The treatment combination of 12 days old seedling with wider spacing recorded maximum seed yield per hectare. Significantly higher seed yield (3.27 t ha⁻¹) and less spikelet sterility (16.72 per cent) recorded by 12 days old seedlings.

Sridevi and Hellmuth (2007) observed thatthe combination of single and young seedling per hill with square planting and cone-weeding gave highest tiller m⁻²and grain yield than the normal seedling or multiple seedlings with rectangular planting and hand weeding.

Uthoff (2002a) also stated that transplanting of very young seedlings usually 8-10 days old and not more than 15 days will have better tillering and rooting and it was

reduced if transplanting was done after the 4thphyllochron usually about 15 days after emergence.

Dry matter weight hill⁻¹

Ali *et al.* (2013) reported that the maximum dry matter production (211 g) was recorded from 15 days old seedlings and lowest (180 g) from 30 days old seedlings.

Mamun *et al.* (2013) reported that less dry matter production was noticed from 8 days old seedlings compared to 30-day old seedlings.

More *et al.* (2007) noticed that planting younger seedlings of 15 days age led to significant increase in dry matter production as compared to use of older seedlings of 20- and 28-days age and the extent of increase was 9.62 and 18.80%, respectively.

Mondal and Roy (1984) reported that seedling age affects dry matter accumulation. Crop raised with young seedling showed higher dry matter accumulation than older seedling.

Effective tiller hill⁻¹

Sultana *et al.* (2020) conducted a field experiment at the Agronomy Field Laboratory, Bangladesh Agricultural University, Mymensingh from July 2016 to December 2016 to find out the effect of seedlings age and different nitrogen (N) levels on the yield performance of transplant Aman rice (cv. Binadhan-15). The experiment revealed that by using optimum seedling age at 15 DAT recorded the highest number of effective tillers plant⁻¹(8.29) at harvest respectively. The differences of non-effective tillers hill⁻ ¹ is the genetic makeup of the variety.

Rahman, and Bulbul (2014) also found similar result which supported the present finding and reported that all the highest number of non-effective tillers (1.95) was found in BRRI dhan29 and the lowest number of non-effective tiller hill⁻¹ (1.85) was found in BRRI hybrid2. These differences occurred due to variations of genetic make-up among the varieties.

Ali *et al.* (2013) reported more effective tillers/hill (24.9) when seedlings of 15 days age were transplanted while 30 days old seedlings gave minimum number of effective tillers (15.6).

Kavitha and Ganesharaja (2012) reported from Madurai that 14 days old seedling recorded significantly higher number of productive tillers (m⁻²) over 18 and 22 days old seedlings under SRI.

Faghani *et al.* (2011) found the significant effect of seedlings age on tillering pattern, and concluded that the maximum tillers/ hill (16.3) was recorded by transplanting 25 days old seedlings while 35 days seedlings gave minimum tillers/hill (15.3).

Oteng and Anna (2003) from Ghana (South Africa) observed that 10-15 days old seedlings produced a greater number of effective tillers than those of 15-20 days and 20-25 days old seedlings under SRI practices.

Panicle length

Veeranna and Reddy (2010) found that panicle length did not vary significantly with transplanting different aged seedlings.

Pal and Mahunta (2010) found that longest panicle was observed with transplanting of 25 days old seedlings as compared to 35 days old seedlings. Faruk *et al.* (2009) reported that the panicle length was increased up to 4 weeks seedling age but beyond this, there was significant reduction in panicle length.

Singh *et al.* (2004) conducted an experiment at New Delhi during *kharif* season, with 21-, 31-, 41- and 51-days old seedlings and found that longest paniclewas produced by 21 days old seedlings whereas shortest panicle was produced by51 days old seedlings.

Filled grain panicle⁻¹

Pal and Mahunta (2010) reported that the number of filled spikelets per panicle did not differ significantly with different ages of seedlings.

Faruk*et al.* (2009) reported that transplanting of 3- and 4-weeks old seedlings produced maximum number of filled spikelets per panicle over crop planted with 2- and 5-weeks old seedlings.

Singh and Singh (1998) reported that transplanting of 25, 35, 45 days old seedlings responded significantly and found that number of filled spikelets per panicle decreased with increasing age of seedling.

Unfilled grain panicle⁻¹

Pattar *et al.* (2001) observed that number of sterile spikelet panicle⁻¹ was significantly highest in younger (25 days) seedlings than older seedlings used (45 days) in an experiment conducted during *kharif* season at Gangavathi.

Bhagat *et al.* (1991) observed that number of sterile spikelets per panicle increased significantly with each 10 days increase in the seedling age during transplanting.

Grains panicle⁻¹

Kavitha *et al.* (2011) observed that total number of spikelets per panicle were significantly higher with 14 days old seedlings as compared to 18 and 22 days old seedlings during *kharif* season.Singh *et al.* (2004) found that the highest number of spikelets was produced by the youngerseedlings (21 days old) and the lower number of spikelets per panicle was produced by the older seedlings (51 days old).

Patel (1999) conducted an experiment with 30-, 40- and 50-days old seedlings and found that the total number of spikelets panicle⁻¹ were highest in 30 days seedlings.

Yoshii *et al.* (1998) reported that transplanting of 10-, 15- and 20-days seedling showed significant variation with respect to yield components and 20 days seedling recorded the highest number of spikelets per unit area.

1000 seed weight

Pramanik and Bera (2013) carried out astudy to observed the Effect of seedling age and nitrogen fertilizer on growth, chlorophyll content, yield and economics of hybrid rice (*Oryza sativa* L.) and noticed that maximum 1000 grains weight 23.62 g was obtained from the transplanting of 10 days old seedling.Dahal and Khadka (2012) worked out of four aged of seedling group's viz.,8, 15, 22 and 29-days under SRI in Nepal. The results showed that 8-day-old seedlings produced significantly higher 1000-seed weight (21.10 g).Sarwa*et al.* (2011) conducted a study to investigate the impact of nursery seeding density, nitrogen, and seedling age on yield and yield attributes of fine rice and reported that younger seedlings of 10 days and 20 days oldregistered comparable higher 1000 grains weight of 21.43 g and

18.78 g respectively and its significantly superior over 30 (15.54 g) and 40days (14.8 g) old seedlings.

Tari *et al.* (2007) stated that appropriate time of transplanting resulted in higher 1000 grain weight.

Singh and Singh (1998) revealed that yield attributes viz 1000-grain weight significantly increased with transplanting of younger seedlings as compared to older seedlings.

Grain yield

Virk *et al.* (2020) carried out an experiment to identify the suitable seedling age of fine rice cultivars in transplanted rice systems under AWD and found that younger seedlings (20 days old) produced 14.69% and 13.36% longer panicle, 19.36% and 18% more filled grains panicle⁻¹ in both years (2017 and 2018) respectively as compared to the older seedlings (35 days old). Moreover, younger seedling (20 days) produced 22% and 22.92% kg ha⁻¹ more yield in comparison to (35 days) older seedling in both years, respectively.

Reuben *et al.* (2016), the study treatments adopted were three representing 8-, 12- and 15-days old seedlings. The rice variety tested was TXD 306 Super SARO, which was recommended by the ministry of Agriculture in Tanzania (United Kingdom).The yield for the three treatments was also investigated at the end of the season. No significant, differences was observed in rice yield in all the three treatments though 12 days has a slight higher yield compared to other rice ages. The rice yield were 8.4, 8.5 and 8.1 tones ha⁻¹ for 8, 12 and 15 days old transplanted seedlings respectively..

Patra and Haque (2011) reported from West Bengal, that transplantation of 10 days old seedling gave 18.66 per cent and 24.99 per cent more grain yield than 18- and 6- daysaged seedlings, respectively and also seen that for every day delay in transplanting beyond the age of 10 days caused reduction in grain yield to the extent of 4.5 per cent ha⁻¹ year⁻¹.

Krishna *et al.* (2009) conducted a experiment in Karnataka and revealed that the treatment combination of 12 days old seedling with wider spacing recorded maximum seed yield per hectare. Significantly higher seed yield (3.27 t ha^{-1}) and less spikelet sterility (16.72 per cent) recorded by 12 days old seedlings.Menete *et al.* (2008) reported that higher older seedling resulted in lesser grain yield *i.e.*, 9.3, 8.6 and 7.8t

ha⁻¹as against 10-, 20- and 30-days old seedlings, respectively. In Bhutan, Lhendup (2006) recorded maximum grain yield and other parameters with seedlings of 3-leaf stage with 30 cm x 30 cm spacing.

Porpavi *et al.* (2006) tested four rice varieties viz., ADT36, ADT43, ADT45and ADT47with using 14- and 25-days old seedlings under SRI. The performance of ADT43 and ADT47with 14 days seedling under SRI found better than 25 days aged seedling. The crop duration reduced by 5 to 6 days under system of rice intensification with14 days old seedlings as well.

Basu *et al.* (2003) opined that transplanting of 21-day old seedlings gave identical grain yield with direct sown crop and matured 8-10 days earlier. Hussain*et al.* (2003) obtained 7.7t ha⁻¹ grain yield with SRI (15 days old seedling) while it was 5.4 t ha⁻¹ in conventional practice with 36 days old seedling. Diechar *et al.* (2002) in Cambodia reported that 8-12 daysold seedlings performed better and had significantly higher yield potential then those of 15-20 days and 20-25 days old seedlings under SRI.Randriamiharisoa and Uphoff (2002) reported that young seedlingswere found tobe the most important practice in hesetrials, none could be discarded without some loss. With growing conditions controlled, using all SRI practices, young seedlings, one seedling hill⁻¹, aerated soil, and added compost gave yield increase of 140 to 245 per cent, compared to plot where only non-SRI practices -more mature seedlings, three seedling hill⁻¹, and saturated soil with NPK fertilizer used.

Straw yield

Panigrahi *et al.* (2014) conducted a field experiment during the kharif season of 2007 and 2008 at OUAT, Bhubaneswar on basmati rice varieties under system of rice intensification (SRI) that observed growth, yield and economics of basmati rice did not vary much between the crops planted with 10 and 15-day old seedlings.

Bagheri *et al.* (2011) noticed that the highest (635.8 g m⁻²) straw yield was obtained from 20 days old seedlings over 30 and 40 days.Rajesh and Thanunathan (2003) reported that the seedling age had significant difference on straw yield. Planting of 40 day old seedlings found to be optimum to get significantly higher (5.63 t ha⁻¹) straw yield compared to 30 (5.09 t ha⁻¹) and 50 (4.76 t ha⁻¹) days old seedlings.Sharma and Ghosh (1998) stated that younger seedlings produced significantly higher straw (7.53 t ha⁻¹) yields as compared to older seedlings from their studieson hybrids rice.

Biological yield

Chakrabortty (2013) conducted a field experiment at the Sher-e-Bangla Agricultural University, Dhaka, Bangladesh during the period from December 2011 to May 2012 to study the growth and yield of *Boro* rice as affected by seedling age and planting geometry under System of Rice Intensification (SRI) and reported that seedling age varied biological yield of *Boro* rice and the maximum biological yield (9.84 t ha⁻¹) was recorded in 16 days old seedling and the minimum biological yield (8.73 t ha⁻¹) was found in 30 days old seedling.

Chandrapala *et al.* (2010) a field experiment conducted during thekharifseason of 2007 and 2008 on sandy clay loam soil-having pH 7.65 at Hyderabad. That observed that the transplanting of 12-day old seedling of rice (cv. Rassi) under SRI at a spacing of 25×25 cm, was recorded significantly higher biological yield over 25 days seedling under conventional transplanting at 20×15 cm and direct sowing of sprouted rice under un-puddled condition.

Harvest index

Islam *et al.* (2021) carried out an experiment in the Agriculture Field Laboratory, Noakhali Science and Technology University (NSTU) to evaluate the effects of age of seedlings on the yield and growth performance of transplanted Aus (T. *Aus*) rice variety from April 2019 to July 2019 and observed that the age of seedlings had significantly affected total tillers/hill, effective tillers/hill, panicle length in T. *Aus* rice variety. The highest harvest index (33.88%) was obtained from 22 days old seedlings. The lowest harvest index (30.467%) was obtained from 30 days old seedlings.

Pramanik and Bera (2013) reported that maximum harvest index of 45.19 and 47.00 was noticed from 10 days and 15 days old seedlings.

CHAPTER III

MATERIALS AND METHODS

This chapter presents a concise depiction about experimental period, site description, climatic condition, crop or planting materials that were being used in the experiment,

treatments, experimental design and layout, crop growing technique, fertilizers application, uprooting of seedlings, intercultural operations, data collection and statistical analysis.

3.1 Location of the experimental site

3.1.1 Geographical location

The experiment was conducted at the Agronomy field of Sher-e-Bangla Agricultural University (SAU), Sher-e-Bangla Nagar Agargaon, Dhaka, 1207. The experimental site is geographically situated at 23°77′ N latitude and 90°33′ E longitude at an altitude of 8.6 meter above sea level (Anon., 2004).

3.1.2 Agro-Ecological Zone

The experimental field belongs to the Agro-ecological zone (AEZ) of "The Modhupur Tract", AEZ-28 (Anon., 1988 a). This was a region of complex relief and soils developed over the Modhupur clay, where floodplain sediments buried the dissected edges of the Modhupur Tract leaving small hillocks of red soils as 'islands' surrounded by floodplain (Anon., 1988 b). For better understanding about the experimental site has been shown in the Map of AEZ of Bangladesh in Appendix-I.

3.2 Experimental Duration

The experiment was conducted during the period from November 2019 to April 2020 in Transplanting *Boros*eason.

3.3 Soil characteristics of the experimental field

Soil of the experimental site was silty clay loam in texture belonging to Tejgaon series (Anon., 1988 a). The area represents the Agro-Ecological Zone of Madhupur tract (AEZ No. 28) with pH 5.8–6.5, ECE-25–28 (Anon., 1988 b). Soil samples from 0- 15 cm depths were collected from the experimental field. The analytical data of the soil

sample collected from the experimental area were analyzed in the Soil Resources Development Institute (SRDI), Soil Testing Laboratory, Khamarbari, Dhaka and have been presented in Appendix II.

3.4 Climate condition of the experimental field

The experimental area was under the subtropical climate and was characterized by high temperature, high humidity and heavy precipitation with occasional gusty winds during the period from March to August, but scanty rainfall associated with moderately low temperature prevailed during the period from March to August (Edris *et al.*, 1979). The detailed meteorological data in respect of Maximum and minimum temperature, relative humidity and total rainfall were recorded by the meteorology centre, Dhaka for the period of experimentation have been presented in Appendix III.

3.5 Planting material

BRRI dhan84, BRRI dhan88, BRRI dhan86 and BRRI dhan89were being used as test crops for this experiment.

3.6 Seed collection and sprouting

BRRI dhan84, BRRI dhan88, BRRI dhan86 and BRRI dhan89 rice varieties seed were collected from BRRI (Bangladesh Rice Research Institute), Joydebpur, Gazipur. Healthy and disease free seeds were selected following standard technique. Seeds were immersed in water in a bucket for 24 hrs. These were then taken out of water and kept in gunny bags. The seeds started sprouting after 48 hrs which were suitable for sowing in 72 hrs.

3.7 Raising of seedlings

A typical system was followed in raising of seedlings in the seedbed. The nursery bed was set up by puddling with continued ploughing followed by laddering. The sprouted seeds were planted as uniformly as possible. Irrigation was delicately given to the bed as and when required. No fertilizers were used in the nursery bed.

3.8 Preparation of experimental field

The experimental field was first opened on 17November, 2019 with the help of a power tiller, later the land was irrigated and prepared by three successive ploughings

and cross-ploughings. Each ploughing was followed by laddering, to have a good puddled field. Various kind of weeds and developments of pest crop were disposed of from the field. Final land preparation and the field layout was made on 24 November 2019. Each plotwas cleared in and finally leveled out with the help of wooden board.

3.9 Fertilizer management

The following doses of fertilizer were applied for cultivation of T. *Boro* rice (FRG, 2012).

Fertilizers	Quantity (kg/ha)
Urea	300
TSP	100
MP	120
Gypsum	60

Plant Macronutrients (*viz.* nitrogen, phosphorus, potash, sulfur) for rice were given through urea, triple super phosphate, muriate of potash, and gypsum, respectively. Plant micronutrients *viz.* Zinc and boron were as given through Zinc sulphate and boric acid according to the treatment requirements. All of the fertilizers except urea were applied as basal dose at the time of final land preparation. Urea (300 kg ha⁻¹) was applied in equal three splits.

3.10 Experimental design and layout

The experiment was laid out in Randomized Complete Block Design having 3 replications. There were 12 treatment combinations and 36 unit plots. The unit plot size was 5.76 m² (2.4 m \times 2.4 m). The blocks and unit plots were separated by 1.0 m and 0.50 m spacing, respectively. The treatments were assigned in plot at random. The layout of the experimental field was shown in Appendix- IV.

3.11 Experimental details

Seed bed preparation date: 1 November 2019.

Seed sowing date: 1 November 2019.

Spacing: $25 \text{ cm} \times 15 \text{ cm}$

Fertilizer apply date: All the fertilizers were applied at 24 November 2019 during final land preparation except total urea

Transplanting date: 25 November, 5 December and 15 December **Harvesting date**: 30 April 2020

3.12 Experimental treatments

The experiment consisted of two factors as mentioned below:

Factor A: Boro rice varieties (4) viz.:

V1: BRRI dhan84V2: BRRI dhan88V3: BRRI dhan86V4: BRRI dhan89

Factor B: Seedling age (3) viz.

 S_1 : 25 days

 $S_2{:}\ 35 \ days \ and$

S₃: 45 days old seedlings

3.13 Intercultural operations

3.13.1 Gap filling

Died off seedlings in some hills, were replaced by vigor and healthy seedling from same source within 7 days of transplantation.

3.13.2 Application of irrigation water

Irrigation water was added to each plot according to the critical stage. Irrigation was done up to 5 cm.

3.13.3 Method of water application

The experimental plots were irrigated through irrigation channels. Centimeter marked sticks were installed in each plot which were used to measure depth of irrigation water.

3.13.4 Weeding

Two hand weeding were done During plant growth period. First weeding was done at 40 DAT (Days after transplanting) followed by second weeding at 60 DAT.

3.13.5 Plant protection measures

The crop was attacked by yellow rice stem borer (*Scirpopagaincertulas*) at the panicle initiation stage which was successfully controlled with Sumithion @ 1.5 L ha⁻¹. Yet to keep the crop growth in normal, Basudin was applied at tillering stage @ 17 kg ha⁻¹ while Diazinon 60 EC @ 850 ml ha⁻¹ were applied to control rice bug and leaf hopper. Crop was protected from birds during the grain filling period by using net and covering the experimental field.

3.13.6 General observations of the experimental field

Regular observations were made to see the growth and visual different of the crops, due to application of different treatment were applied in the experimental field. In general, the field looked nice with normal green plants. Incidence of stem borer, green leaf hopper, leaf roller was observed during tillering stage and there were also some rice bug were present in the experimental field. But any bacterial and fungal disease was not observed.

3.13.7 Harvesting and post-harvest operation

The rice plant was harvested depending upon the maturity of grains and harvesting was done manually from each plot. Maturity of crop was determined when 80-90% of the grains become golden yellow in colour.Five (5) pre-selected hills per plot from which different data were collected and 1.00 m² areas from middle portion of each plot was separately harvested and bundled, properly tagged and then brought to the threshing floor.. Threshing was done by pedal thresher. The grains were cleaned and sun dried to moisture content of 12%. Straw was also sun dried properly. Finally grain and straw yields plot⁻¹ were recorded and converted to t ha⁻¹.

3.14 Data collection

The data were recorded on the following parameters

- i. Plant height
- ii. Number of tillers hill⁻¹
- iii. Leaf area index

- iv. Above ground dry matter weight hill⁻¹
- v. Number of effective tillers hill⁻¹
- vi. Number of non-effective tillers hill⁻¹
- vii. Panicle length
- viii. Number of filled grains panicle⁻¹
- ix. Number of unfilled grains panicle⁻¹
- x. Number of total grains panicle⁻¹
- xi. Weight of 1000- grain
- xii. Grain yield
- xiii. Straw yield
- xiv. Biological yield
- xv. Harvest index

3.15 Relationship

i. Functional relationship between tiller number and grain yield at harvest.

3.16 Procedure of recording data

i) Plant height

The height of the randomly selected 5 plant was determined by measuring the distance from the soil surface to the tip of the leaf at 15 DAT interval start at 30 DAT and harvest respectively.Mean plant height of rice plant were calculated and expressed in cm.

ii) Number of tillers hill⁻¹

Number of tillers hill⁻¹ were counted at 15 DAT interval start at 30 DAT up to harvest from pre-selected hills and finally averaged as their number hill⁻¹. Only those tillers having three or more leaves were considered for counting.

iii) Leaf area index

Leaf area index were estimated manually by counting the total number of leaves per plant and measuring the length and average width of leaf and multiplying by a factor of 0.75 (Kluen and Wolf, 1986). It was done at 30, 60 and 90 DAT.

Leaf area index = $\frac{\text{Surface area of leaf sample (cm²) × Correction factor}}{\text{Ground area from where the leaves were collected}}$

iv) Above ground dry matter weight hill⁻¹

Total above ground dry matter weight hill⁻¹ was recorded at 15 DAT interval start at 30 DAT and harvest respectively by drying plant sample. The sample plants were oven dried for 72 hours at 70°C and then data were recorded from plant samples hill⁻¹ plot⁻¹ selected at random from the outer rows of each plot leaving the border line and expressed in gram.

v) Panicle length

Measurement of panicle length was taken from basal node of the rachis to apex of each panicle. Panicle length was measured with a meter scale from 5 selected panicles and average value was recorded.

vi) Number of effective tillers hill⁻¹

The total number of effective tillers hill⁻¹ was counted as the number of panicle bearing tillers per hill. Data on effective tiller per hill were recorded from 5 randomly selected hill at harvesting time and average value was recorded.

vii) Number of non-effective tillers hill⁻¹

The total number of non-effective tillers $hill^{-1}$ was counted as the tillers, which have no panicle on the head. Data on non-effective tiller per hill were counted from 5 preselected (used in effective tiller count) hill at harvesting time and average value was recorded.

viii) Number of filled grains panicle⁻¹

The total number of filled grains was collected randomly from selected 5 plants of a plot and then average number of filled grains per panicle was recorded.

ix) Number of unfilled grains penicle⁻¹

The total number of unfilled grains was collected randomly from selected 5 plants of a plot based on, no or partially developed grain in spikelet and then average number of unfilled grains per panicle was recorded.

x) Number of total grains panicle⁻¹

The number of fertile grains panicle⁻¹ alone with the number of sterile grains panicle⁻¹ gave the total number of grains panicle⁻¹.

xi) Weight of 1000-grain

One thousand cleaned dried seeds were counted randomly from each sample and weighed by using a digital electric balance at the stage the grain retained 12% moisture and the mean weight were expressed in gram.

xii) Grain yield

Grain yield was adjusted at 14% moisture. Grains obtained from each unit plot were sun-dried and weighed carefully. The dry weight of grains of central 1m² area was measured and then record the final grain yield of each plot⁻¹ and finally converted to t ha⁻¹ in both locations.

xiii) Straw yield

After separating the grains, straw yield was determined from the central 1 m^2 area of each plot. After threshing the sub-samples were sun dried to a constant weight and finally converted to t ha-¹.

xiv) Biological yield

The summation of grain yield and above ground straw yield was the biological yield. Biological yield =Grain yield + straw yield.

xv) Harvest index

Harvest index was calculated on dry weight basis with the help of following formula. Harvest index (HI %) = $\frac{\text{Grain yield}}{\text{Biological yield}} \times 100$ Here, Biological yield = Grain yield + straw yield

3.17 Data analysis technique

The collected data were compiled and analyzed statistically using the analysis of variance (ANOVA) technique with the help of computer package program name Statistix 10 data analysis software and the mean differences were adjusted by Least Significant Difference (LSD) test at 5% level of probability (Gomez and Gomez, 1984).

CHAPTER IV

RESULTS AND DISCUSSION

Results obtained from the present study have been presented and discussed in this chapter with a view to study the tillering dynamics and yield contributing characters and yield of hybrid rice in *Boro* season. The results have been discussed, and possible interpretations are given under the following headings.

4.1.1 Plant growth parameters

4.1.1 Plant height

Effect of variety

Plant height is an important morphological character that acts as a potential indicator of availability of growth resources in its approach (Figure 1). From the experiment, result revealed that, plant height showed significant variation at different days after transplanting due to effect of different rice variety. Experimental result showed that the highest plant height (33.74, 47.85, 71.81, 84.20 and 93.63 cm) at 30, 45, 60, 75 DAT and at flowering respectively was recorded in V₄ (BRRI dhan89) treatment which was statistically similar with V₂ (VBRRI dhan88) treatment recorded plant height (45.04 and 92.76 cm) at 45 DAT and at flowering respectively. Whereas the lowest plant height (26.63, 37.48, 60.30, 71.44 and 83.98 cm) at 30, 45, 60, 75 DAT and at flowering respectively was recorded in V₃ (BRRI dhan86) treatment which was statistically similar with V_1 treatment recorded plant height (27.49, 40.47, 73.44 and 86.27 cm) at 30, 45, 75 DAT and at flowering respectively. The variation of plant height is probably due to the genetic make-up of the variety. Similar result also observed by Akteret al. (2018) and Chamely et al. (2015). They reported that plant height is a varietal character and it is the genetic constituent of the cultivar, therefore, plant height was different among the cultivars. Shamsuddin et al. (1998) also reported that a variable plant height existed among the varieties.

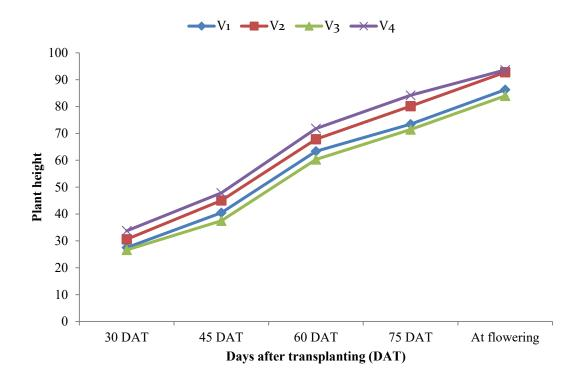


Figure 1. Effect of variety on plant height of Boro rice at different DAT

[Here, V1: BRRI dhan84, V2: BRRI dhan88, V3: BRRI dhan86 and V4: BRRI dhan89]

Effect of seedling age

Different seedling age had significant effect on plant height of *Boro* rice at different days after transplanting (Figure 2). Experiment result revealed that, the height plant height (34.16, 47.12, 71.79, 83.35 and 95.27 cm) at 30, 45, 60, 75 DAT and at flowering respectively was recorded in 25 days old seedling (S1). Whereas 45 days old seedling (S3) recorded the lowest plant height (25.53, 37.60, 59.62, 71.07 and 81.85 cm) at 30, 45, 60, 75 DAT and at flowering respectively This might be due to the fact that optimum age of seedlings helped crop to complete its vegetative phase in favorable climatic conditions. The result obtained from the present study was similar with the findings of Pramanik and Bera (2013) and reported that the increase in plant height from earlier transplanting seedlings might be due to more vigour, root growth and lesser transplant shock because of lesser leaf area during initial stages of crop growth, which stimulate increased cell division causing more stem elongation.Sarker *et al.* (2013) also reported that plant height differed significantly among cultivars and increasing seedling age gradually decreasing plant height.

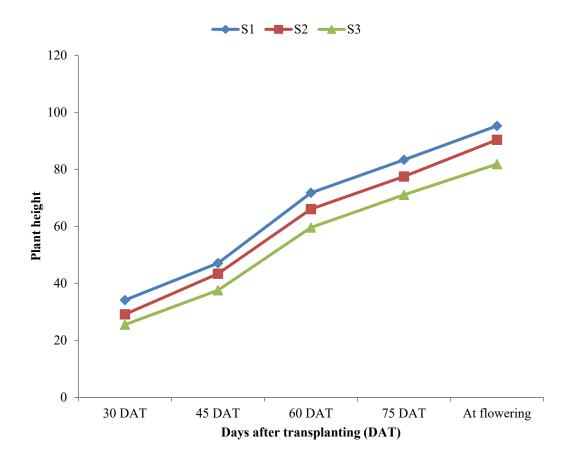


Figure 2. Effect of seedling age on plant height of *Boro* rice at different DAT[Here, S₁: 25 days, S₂: 35 days and S₃: 45 days old seedlings]

Combined effect of variety and seedling age

Plant height varied significantly due to combined effect of variety and seedling age at different days after transplanting (Table 1). Experimental result revealed that the highest plant height (38.78, 52.03, 81.02, 92.68 and 104.53 cm) at 30, 45, 60, 75 DAT and at flowering respectively was recorded in V₄S₁ treatment combination which was statistically similar with V₂S₁ treatment combination recorded plant height (35.78, 50.57, 77.01, 90.11 and 102.23 cm) at 30, 45, 60, 75 DAT and at flowering respectively whereas the lowest plant height (23.10, 32.05, 54.73, 64.70 and 76.75) at 30, 45, 60, 75 DAT and at flowering respectively was recorded in V₃S₃ treatment combination which was statistically similar with V₁S₃ (25.10 cm) and V₃S₃ (25.90 cm) treatment combination at 45 DAT; and with V₁S₃ (56.93, 66.80 and 80.85 cm) treatment combination at 60, 75 DAT and at flowering respectively.

Treatment		t			
combinations	30 DAT	45 DAT	60 DAT	75 DAT	At flowering
V_1S_1	31.18 cd	42.44 cde	65.99 bc	75.19 bc	86.31 c
V_1S_2	26.18 ef	44.91 b-d	67.14 bc	78.33 bc	91.66 b
V_1S_3	25.10 f	34.07 f	56.93 d	66.80 de	80.85 de
V_2S_1	35.78 ab	50.57 ab	77.01 a	90.11 a	102.23 a
V_2S_2	30.78 cd	43.63 cd	64.28 c	77.77 bc	91.44 b
V ₂ S ₃	25.25 ef	40.91 de	62.23 c	72.55 cd	84.60 cd
V ₃ S ₁	30.90 cd	43.44 cd	63.15 c	75.41 bc	88.00 bc
V ₃ S ₂	25.90 ef	36.95 ef	63.02 c	74.20 bc	87.20 bc
V ₃ S ₃	23.10 f	32.05 f	54.73 d	64.70 e	76.75 e
V_4S_1	38.78 a	52.03 a	81.02 a	92.68 a	104.53 a
V_4S_2	33.78 bc	48.14 abc	69.82 b	79.70 b	91.17 b
V4S3	28.66 de	43.37 cd	64.60 c	80.21 b	85.20 cd
LSD(0.05)	3.53	5.81	4.95	6.40	4.61
CV(%)	7.05	8.04	4.44	4.89	3.05

 Table 1. Combined effect of variety and seedling age on plant height of *Boro* rice at different DAT

In a column means having similar letter(s) are statistically similar and those having dissimilar letter(s) differ significantly at 0.05 level of probability. Here, V₁: BRRI dhan84, V₂: BRRI dhan88, V₃: BRRI dhan86 V₄: BRRI dhan89 and S₁: 25 days,S₂: 35 days and S₃: 45 days old seedlings.

4.1.2 Number of tillers hill⁻¹

Effect of variety

Rice tillers are special grain-bearing branch that is formed on the unelongated basal internode and grows independently of the mother stem (culm) by means of its own adventitious roots. In this experiment number of tiller number hill⁻¹significantly affected by different rice varieties at different days after transplanting (Figure 3). Experimental result revealed that, the highest number of tillers hill⁻¹ (5.80, 7.93, 15.59, 21.66 and 18.59) at 30, 45, 60, 75 DAT and at harvest, respectively, was recorded in V₄ (BRRI dhan89) treatment which was statistically similar with V₂ (BRRI dhan88) treatment recorded tillers number hill⁻¹ (7.89) at 45 DAT. Whereas the lowest number of tiller number hill⁻¹ (4.51, 6.47, 10.51, 17.05 and 13.77) at 30, 45, 60, 75 DAT and at harvest respectively was recorded in V₃ (BRRI dhan86) treatment. The variation of tiller number hill⁻¹ is probably due to the genetic make-up of the cultivars. Similar result also observed by Chamely *et al.* (2015). They showed that at all sampling dates except 25 DAT, variety BRRI dhan29 produced the highest number

of total tillers hill⁻¹. The results indicate that tillering pattern of different varieties differed due to genetic potentiality of the varieties. Rahman, and Bulbul (2014) also reported that that all the yield and yield contributing characters were significantly influenced by the variety. The highest number of total tillers hill⁻¹ (10.96) was found in BRRI hybrid2 and the lowest number of total tillers was found (10.63) in BRRI dhan29. The variation in number of total tillers hill-¹ might be due to varietal characteristics.

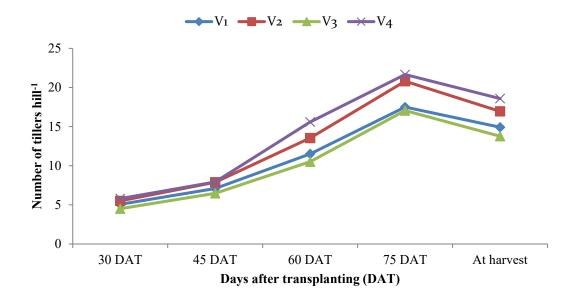


Figure 3. Effect of variety on number of tillers hill⁻¹ of *Boro* rice at different DAT

[Here, V₁: BRRI dhan84, V₂: BRRI dhan88, V₃: BRRI dhan86 and V₄: BRRI dhan89.]

Effect of seedling age

Number of tiller number hill⁻¹significantly affected by seedling age at different days after transplanting (Figure 4).Experimental result revealed that, the highest number of tillers hill⁻¹(5.75, 8.12, 14.33, 22.28 and 17.30) at 30, 45, 60, 75 DAT and at harvest, respectively, was recorded in transplanting 25 days old seedlings (S₁). Whereas the lowest number of tillers hill⁻¹(54.62, 6.48, 10.66, 16.85 and 14.18) at 30, 45, 60, 75 DAT and at harvest, respectively, was recorded in transplanting 45 days old seedlings (S₃).Overall younger seedlings produced higher numbers of tillers than older seedlings, which might be due to less root damage and minimum transplanting shock,

as younger seedlings can more easily establish themselves after transplanting in the main field. The result obtained from the present study was similar with the findings of Uphoff (2002a) and stated that transplanting of very young seedlings usually have better tillering and rooting which influences the tillering number hill⁻¹.

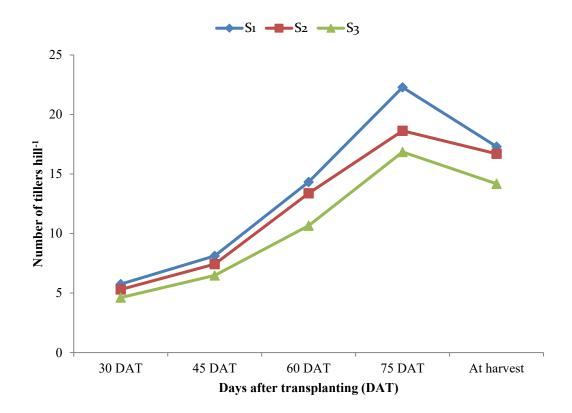


Figure 4. Effect of seedling age on number of tillers hill⁻¹ of *Boro* rice at different

DAT[Here, S₁: 25 days, S₂: 35 days and S₃: 45 days old seedlings.]

Combined effect of variety and seedling age

Combined effect of variety and seedling age significantly influenced the number of tillers hill⁻¹ at different days after transplanting (Table 2). Experimental result revealed that, the highest number of tiller number hill⁻¹ (6.20, 9.13, 17.33, 24.30 and 20.10) at 30, 45, 60, 75 DAT and at harvest, respectively, was recorded in V₄S₁ treatment combination which was statistically similar withV₂S₁ (6.07), V₄S₂ (6.00 treatment combination at 30 DAT; with V₂S₁ (8.73) treatment combination at 45 DAT; with V₄S₂ (16.77) treatment combination at 60 DAT and with V₂S₁ (23.97) at 75 DAT. Whereas the lowest number of tiller number hill⁻¹ (4.07, 6.07, 9.20, 13.86 and 10.10) at 30, 45, 60, 75 DAT and at harvest, respectively, was recorded in V₃S₃ treatment combination which was statistically similar withV₁S₃ (4.20) treatment

combination at 30 DAT; with V_1S_3 (6.20), V_3S_2 (6.47) and V_2S_3 (6.53) treatment combination at 45 DAT and with V_3S_2 (10.00) treatment combination at 60 DAT.

Treatment	Number of tillers hill ⁻¹ at				
combinations	30 DAT	45 DAT	60 DAT	75 DAT	At harvest
V ₁ S ₁	5.73 bc	7.73 c	12.00 d	20.76 b	15.23 e
V ₁ S ₂	5.27 de	7.33 с-е	12.20 d	16.87 d	15.43 e
V ₁ S ₃	4.20 fg	6.20 g	10.33 e	14.86 e	14.10 f
V ₂ S ₁	6.07 a	8.73 ab	15.67 b	23.97 a	18.10 bc
V ₂ S ₂	5.47 cd	8.40 b	14.53 c	19.10 c	17.23 cd
V ₂ S ₃	5.00 e	6.53 fg	10.42 e	19.33 c	15.53 e
V ₃ S ₁	5.00 e	6.87 ef	12.33 d	20.10 bc	15.77 e
V ₃ S ₂	4.47 f	6.47 fg	10.00 ef	17.20 d	15.43 e
V ₃ S ₃	4.07 g	6.07 g	9.20 f	13.86 e	10.10 g
V4S1	6.20 a	9.13 a	17.33 a	24.30 a	20.10 a
V ₄ S ₂	6.00 ab	7.53 cd	16.77 a	21.33 b	18.70 b
V ₄ S ₃	5.20 de	7.13 de	12.67 d	19.33 c	16.97 d
LSD(0.05)	0.32	0.58	0.85	1.28	0.94
CV(%)	3.62	4.69	3.90	3.93	3.45

 Table 2. Combined effect of variety and seedling age on number of tillers hill⁻¹ of

 Boro rice at different DAT

In a column means having similar letter(s) are statistically similar and those having dissimilar letter(s) differ significantly at 0.05 level of probability. Here, V₁: BRRI dhan84, V₂: BRRI dhan88, V₃: BRRI dhan86 V₄: BRRI dhan89 and S₁: 25 days,S₂: 35 days and S₃: 45 days old seedlings.

4.1.3 Leaf area index

Effect of variety

The leaf area index (LAI) of the crop is crucial in the quantitative description of the canopy structure and photosynthetic processes. Since leaves are essential for

photosynthesis and produce the bulk of biomass, the number of leaves and leaf area index will also influence yield.Leaf area index significantly affected by different rice varieties at different DAT (Figure5). Experiment result showed that V₄ treatment (BRRI dhan89) recorded the maximum leaf area index (0.92, 2.01 and 2.85) at 30, 45, and 60 DAT which was due to the varietal potentiality comparable to others rice varieties and it was statistically similar with BRRI dhan88 (V₂) at 45 and 60 DAT. While the BRRI dhan86 (V₃) variety recorded minimum leaf area index (0.77, 1.65and 2.25) at 30, 45 and 60 DAT. The variation in leaf area index was due to the effect of varietal differences.

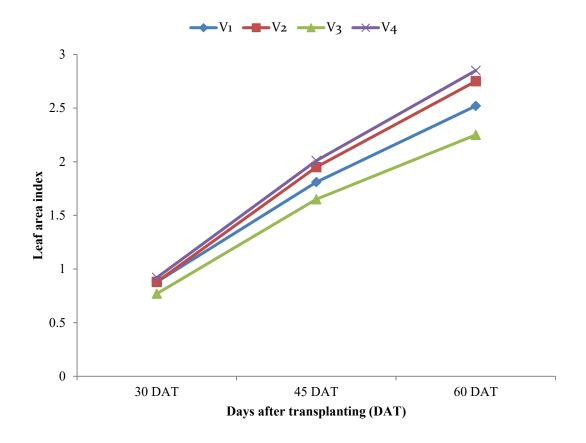


Figure 5. Effect of variety on leaf area index of *Boro* rice at different DAT

[Here, V1: BRRI dhan84, V2: BRRI dhan88, V3: BRRI dhan86 and V4: BRRI dhan89]

Effect of seedling age

Significant variation was observed in leaf area index due to the effect of different seedling age (Figure 6).Experiment result showed that S_1 treatment recorded the maximum leaf area index (0.97, 2.14 and 3.08) at 30, 45, and 60 DAT. While the

BRRI dhan86 (V₃) variety recorded minimum leaf area index (0.76, 1.65 and 2.25) at 30, 45 and 60 DAT.

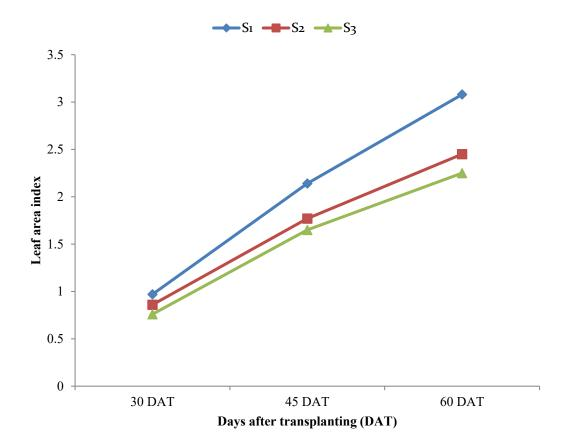


Figure 6. Effect of seedling age on leaf area index of Boro rice at different DAT

[Here, S₁: 25 days, S₂: 35 days and S₃: 45 days old seedlings.]

Combined effect of variety and seedling age

Combined effect of variety and seedling age showed significant effect on leaf area index of *Boro* rice at different days after transplanting (Table 3). Experimental result revealed that the highest leaf area index(1.03, 2.37 and 3.45) at 30, 45 and 60 DAT was recorded in V₄S₁ treatment combination which was statistically similar with V₂S₁ (0.99) and V₁S₁ (0.99) treatment combination at 30 DAT; with V₂S₁ (2.26 and 3.28) at 45 and 60 DAT. Whereas the lowest leaf area index (0.63, 1.55 and 2.09) at 30, 45 and 60 DAT was recorded in V₃S₃ treatment combination which was statistically similar with V₃S₂ (1.55) and V₁S₃ (1.60) treatment combination at 45 DAT; with V₃S₂.

Treatment		Leaf area index a	t
combinations	30 DAT	45 DAT	60 DAT
V ₁ S ₁	0.99 a	2.09 b	3.00 b
V_1S_2	0.87 b	1.72 de	2.36 d
V ₁ S ₃	0.77 d	1.60 ef	2.18 de
V_2S_1	0.99 a	2.26 a	3.28 a
V_2S_2	0.87 b	1.86 c	2.61 c
V ₂ S ₃	0.80 cd	1.71 e	2.36 d
V_3S_1	0.86 b	1.84 cd	2.57 c
V ₃ S ₂	0.84 bc	1.55 f	2.09 e
V ₃ S ₃	0.63 e	1.55 f	2.09 e
V_4S_1	1.03 a	2.37 a	3.45 a
V_4S_2	0.87 b	1.94 c	2.74 c
V_4S_3	0.85 bc	1.71 e	2.35 d
LSD(0.05)	0.05	0.12	0.19
CV(%)	3.39	3.99	4.45

Table 3. Combined effect of variety and seedling age on leaf area index ofBoro rice at different DAT

In a column means having similar letter(s) are statistically similar and those having dissimilar letter(s) differ significantly at 0.05 level of probability. Here, V₁: BRRI dhan84, V₂: BRRI dhan88, V₃: BRRI dhan86 V₄: BRRI dhan89 and S₁: 25 days,S₂: 35 days and S₃: 45 days old seedlings.

4.1.4Total dry matter weight hill⁻¹

Effect of variety

The dry matter weight hill⁻¹ (g)differ among different varieties due to reason that individual variety have individual leaf area, growth stage, and resources utilization its surrounded which influences the dry matter weight hill⁻¹ (g). In this experiment, result showed that different rice varieties showed significant effect on dry matter weight hill⁻¹ (g) of *Boro* rice at different DAT (Figure 7). Experimental result revealed that, among different treatments the highest dry matter weight hill⁻¹ (3.67, 10.04, 14.25, 18.25 and 36.39 g) at 30, 45, 60, 75 DAT and at harvest respectively was recorded in V₄ (BRRI dhan89) treatment which was statistically similar with V₂ (BRRI dhan88)

treatment recorded dry matter weight hill⁻¹ (9.74, 13.76 and 34.99 g) at 45, 60 DAT and at harvest respectively. Whereas the lowest dry matter weight hill⁻¹ (3.09, 8.24, 11.28, 14.52 and 30.35 g) at 30, 45, 60, 75 DAT and at harvest respectively was recorded in V₃ (BRRI dhan86) treatment. The result obtained from the present study was similar with the findings of Chamely *et al.* (2015) and they reported that the highest total dry matter (g m⁻²) differs among rice varieties. Alam *et al.* (2009) also found difference in total dry matter accumulation in different genotypes.

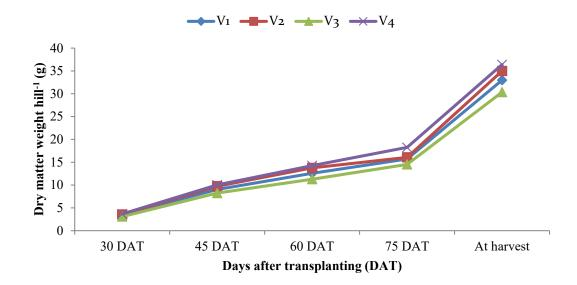


Figure 7. Effect of variety on dry matter weight hill⁻¹ of *Boro* rice at different DAT

[Here, V₁: BRRI dhan84, V₂: BRRI dhan88, V₃: BRRI dhan86 and V₄: BRRI dhan89]

Effect of seedling age

The dry matter weight hill⁻¹ (g)consists of all its constituents excluding water. Significant variation was observed in dry matter weight hill⁻¹by seedling age of *Boro* rice at different days after transplanting (Figure 8). Experiment result showed that, the highest dry matter weight hill⁻¹(3.87, 10.71, 15.39, 17.86 and 38.58 g) at 30, 45, 60, 75 DAT and at harvest respectively was recorded in transplanting 25 days old seedling (S₁). Whereas transplanting 45 days old seedling (S₃) recorded the lowest dry matter weight hill⁻¹(3.05, 8.23, 11.24, 14.94 and 30.09 g) at 30, 45, 60, 75 DAT and at harvest respectively. Delay in transplanting results in concomitant reduction in dry

matter production of seedling and longer stay of seedling in the seedbed affects seedling growth pattern in response to high seedling competition. Also the transplanting shock received during transplanting at advanced stage resulted in poor growth of old seedling, which might have hindered the dry weight accumulation. Mondal and Roy (1984) reported that seedling age affects dry matter accumulation. Crop raised with young seedling showed higher dry matter accumulation than older seedling.

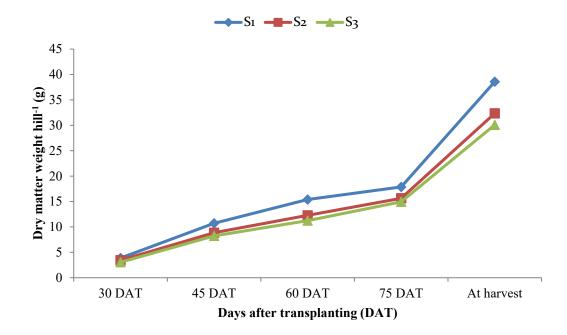


Figure 8. Effect of seedling age on dry matter weight hill⁻¹of *Boro* rice at different DAT

[Here, S₁: 25 days, S₂: 35 days and S₃: 45 days old seedlings.]

Combined effect of variety and seedling age

Dry matter weight hill⁻¹was significantly influenced by combined effect of variety and seedling ageof *Boro*rice at different days after transplanting (Table 4). Experimental result revealed that the highest dry matter weight hill⁻¹(4.13, 11.84 17.26, 21.44 and 42.32 cm) at 30, 45, 60, 75 DAT and at harvest respectively was recorded in V4S1 treatment combination which was statistically similar with V₂S₁ (3.97 g) and V₁S₁ (3.97 g) treatment combination at 30 DAT; with V₂S₁ (11.32, 16.41 and 40.61) at 45, 75 DAT and at harvest respectively. Whereas the lowest plant height (2.52, 7.77,

10.48, 13.42 and 28.76) at 30, 45, 60, 75 DAT and at harvest respectively was recorded in V₃S₃ treatment combination which was statistically similar with V₃S₂ (7.76 g) and V₁S₃ (8.02 g) treatment combination at 45 DAT; with V₃S₂ (10.47 cm) and V₁S₃ (10.90 g) treatment combination at 60 DAT; with V₃S₂ (14.42 g) and V₁S₃ (14.45 g) at 75 DAT and with V₃S₂ (28.73 g), V₁S₃ (29.60 g) and V₂S₃ (30.43 g) treatment combination at harvest respectively.

Treatment	Dry matter weight hill ⁻¹ (g)				
combinations	30 DAT	45 DAT	60 DAT	75 DAT	At harvest
V_1S_1	3.97 a	10.48 b	15.01 b	17.15 b	37.82 b
V_1S_2	3.47 b	8.59 de	11.84 d	15.56 cd	31.49 de
V ₁ S ₃	3.09 d	8.02 ef	10.90 de	14.45 de	29.60 ef
V_2S_1	3.97 a	11.32 a	16.41 a	17.12 b	40.61 a
V_2S_2	3.47 b	9.32 c	13.06 c	15.71 b-d	33.92 cd
V ₂ S ₃	3.21 cd	8.57 e	11.82 d	15.37 cd	30.43 ef
V ₃ S ₁	3.42 b	9.20 cd	12.88 c	15.71 b-d	33.56 cd
V ₃ S ₂	3.34 bc	7.76 f	10.47 e	14.42 de	28.73 f
V ₃ S ₃	2.52 e	7.77 f	10.48 e	13.42 e	28.76 f
V_4S_1	4.13 a	11.84 a	17.26 a	21.44 a	42.32 a
V4S2	3.49 b	9.71 c	13.72 c	16.82 bc	35.24 c
V ₄ S ₃	3.39 bc	8.57 e	11.76 d	16.50 bc	31.60 de
LSD(0.05)	0.19	0.63	0.98	1.46	2.44
CV(%)	3.39	3.99	4.45	5.36	4.28

Table 4. Combined effect of variety and seedling age on dry matter weight hill-1of *Boro* rice at different DAT

In a column means having similar letter(s) are statistically similar and those having dissimilar letter(s) differ significantly at 0.05 level of probability. Here, V₁: BRRI dhan84, V₂: BRRI dhan88, V₃: BRRI dhan86 V₄: BRRI dhan89 and S₁: 25 days, S₂: 35 days and S₃: 45 days old seedlings.

4.2 Yield contributing characters

4.2.1 Number of effective tillers hill⁻¹

Effect of variety

Number of effective tillers hill⁻¹significantly different by rice varieties of *Boro* rice at harvest (Figure 9). Experiment result revealed that the maximum, number of effective tillers hill⁻¹ (16.86) was recorded in V₄ (BRRI dhan89) treatment. Whereas the minimum, number of effective tillers hill⁻¹ (9.25) was recorded in V₃ (BRRI dhan86) treatment. The variation of effective tillers hill⁻¹ is probably due to the genetic make-up of the variety. The result obtained from the present study was similar with the findings of Latif *et al.* (2020) and they reported that the highest number of effective tillers hill⁻¹ (17.64) was produced by BRRI dhan29 whereas the lowest values of respective effective tillers were found in BR14. The reduction of number of effective tillers hill⁻¹ in BR14 was due to tiller mortality in the vegetative stages. The probable reason of these results might be due to different genetic makeup of these varieties which are influence by heredity. Chamely *et al.* (2015) also reported that the reasons for differences in producing bearing tillers hill⁻¹ might be due to the variation in genetic make-up of the variety that might be influenced by heredity.

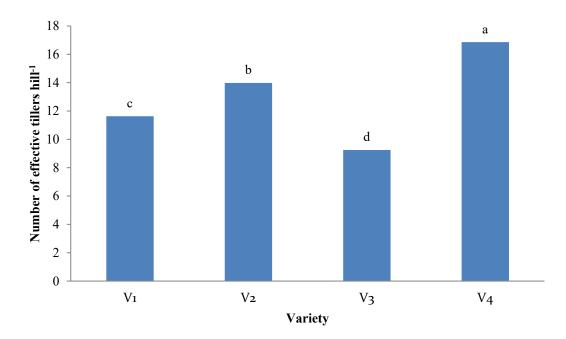
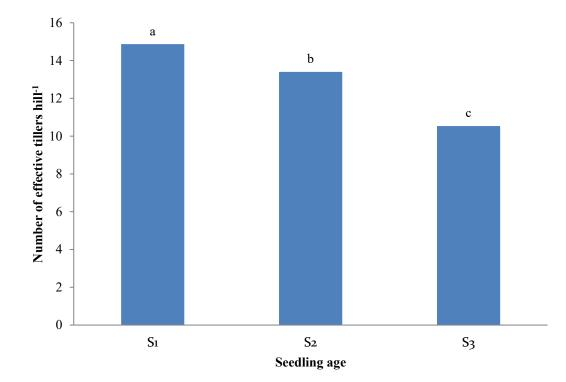


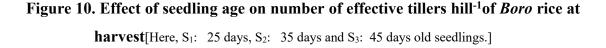
Figure 9. Effect of variety on number of effective tillers hill⁻¹of *Boro* rice at harvest

[Here, V1: BRRI dhan84, V2: BRRI dhan88, V3: BRRI dhan86 and V4: BRRI dhan89.]

Effect of seedling age

Seedling age had shown significant effect on effective tillers hill⁻¹ of *Boro* rice at harvest (Figure 10). Experiment result showed that, the highest number of effective tillers hill⁻¹ (14.87) was obtained in transplanting 25 days old seedling (S₁). Whereas the lowest number of effective tillers hill⁻¹ (10.53) was obtained in transplanting 45 days old seedling (S₃). The difference of effective tiller hill⁻¹might be due to longer growing period of the crop for better development of parts to allocate greater accumulation of photosynthesis in early planted crop. Sultana *et al.* (2020) reported that the effect of age of seedling, nitrogen levels and their interactions were significant on growth, yield and yield contributing characters of transplant rice. Ali *et al.* (2013) also reported that more effective tillers/hill (24.9) when seedlings of younger age were transplanted while 30 days old seedlings gave minimum number of effective tillers (15.6).





Combined effect of variety and seedling age

Number of effective tillers hill⁻¹ influenced by combined effect of variety and seedling age of *Boro* rice at harvest (Table 5). Experimental result revealed that the highest number of effective tillers hill⁻¹ (19.10) was recorded in V₄S₁ treatment combination, whereas the lowest number of effective tillers hill⁻¹ (11.63) was recorded in V₃S₃ treatment combination.

4.2.2 Number of non-effective tillers hill⁻¹

Effect of variety

Rice variety significantly affected on number of non-effective tillers hill⁻¹ of *Boro* rice at harvest (Figure 11). Experiment result revealed that the maximum, number of noneffective tillers hill⁻¹ (4.51) was recorded in V₃ (BRRI dhan86) treatment. Whereas the lowest, number of non-effective tillers hill⁻¹ (1.73) was recorded in V₄ (BRRI dhan89) treatment. The variation of effective tillers hill⁻¹ is probably due to the genetic make-up of the variety. The result obtained from the present study was similar with the findings of Latif *et al.* (2020) and they reported that the highest number of effective tillers hill⁻¹ (17.64) was produced by BRRI dhan29 whereas the lowest values of respective effective tillers were found in BR14. The reduction of number of effective tillers hill⁻¹ in BR14 was due to tiller mortality in the vegetative stages. The probable reason of these results might be due to different genetic makeup of these varieties which are influence by heredity. Chamely *et al.* (2015) also reported that the reasons for differences in producing bearing tillers hill⁻¹ might be due to the variation in genetic make-up of the variety that might be influenced by heredity.

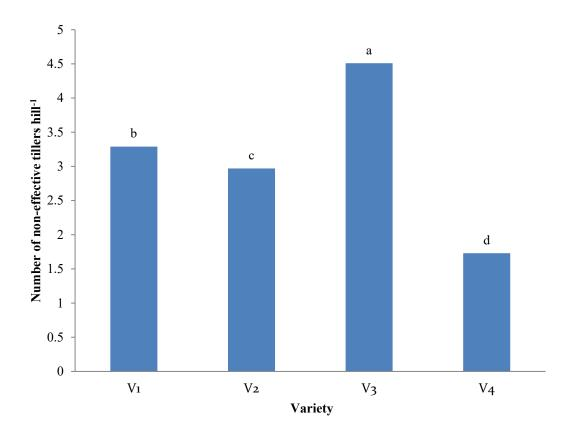


Figure 11. Effect of variety on number of non-effective tillers hill⁻¹ of *Boro* rice at harvest

[Here, V₁: BRRI dhan84, V₂: BRRI dhan88, V₃: BRRI dhan86 and V₄: BRRI dhan89]

Effect of seedling age

At harvest, the non-effective tillers hill⁻¹ of *Boro* rice are greatly affected by seedling age(Figure 12). Experiment result showed that, the highest number of non-effective tillers hill⁻¹ (3.65) was obtained in transplanting 45 days old seedling (S₃). Whereas the lowest number of non-effective tillers hill⁻¹ (2.43) was obtained in transplanting 25 days old seedling (S₃). The highest number of non-effective tillers hill⁻¹ was increasing with seedling transplanting date due to reason that if the seedling age was higher, the damage of seedlings during transplantation would be severer, which not only affects vegetative growth, but also impairs reproductive growth.

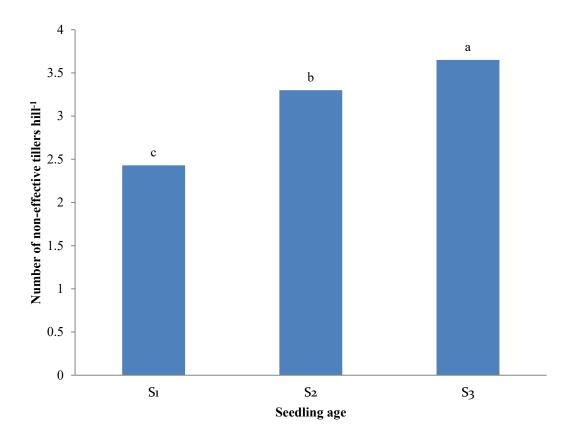


Figure 12. Effect of seedling age on number of non-effective tillers hill-¹of *Boro* rice at harvest

 $[Here,\,S_1{:}\ 25\ days,\,S_2{:}\ 35\ days\ and\ S_3{:}\ 45\ days\ old\ seedlings.]$

Combined effect of variety and seedling age

At harvest, the combined influence of variety and seedling age considerably affected the hill⁻¹ of non-effective tillers of *Boro* rice(Table 5). Experimental result revealed that the highest number of non-effective tillers hill⁻¹ (5.54) was recorded in V_3S_3 treatment combination, whereas the lowest number of effective tillers hill⁻¹ (1.00) was recorded in V_4S_1 treatment combination.

Treatment combinations	Effective tillers hill ⁻¹	Non effective tillers hill ⁻¹	
V_1S_1	13.37 d	1.86 e	
V_1S_2	11.63 e	3.80 c	
V_1S_3	9.90 f	4.20 b	
V_2S_1	15.44 c	2.66 d	
V_2S_2	13.63 d	3.60 c	
V_2S_3	12.87 d	2.66 d	
V_3S_1	11.57 e	4.20 b	
V_3S_2	11.63 e	3.80 c	
V ₃ S ₃	4.56 g	5.54 a	
V_4S_1	19.10 a	1.00 f	
V_4S_2	16.70 b	2.00 e	
V4S3	14.77 c	2.20 e	
LSD(0.05)	1.10	0.37	
CV(%)	5.05	7.10	

 Table 5. Combined effect of variety and seedling age on number of effective and non-effective tillers hill-1 of *Boro* rice at harvest

In a column means having similar letter(s) are statistically similar and those having dissimilar letter(s) differ significantly at 0.05 level of probability. Here, V₁: BRRI dhan84, V₂: BRRI dhan88, V₃: BRRI dhan86 V₄: BRRI dhan89 and S₁: 25 days ,S₂: 35 days and S₃: 45 days old seedlings.

4.2.3 Panicle length

Effect of variety

Panicle length is one aspect of panicle architecture and is usually measured as a yieldrelated trait. Panicle length, together with spikelet number and density, seed setting rate and grain plumpness, determines the grain number per panicle; hence, yield increases in rice. Experiment result revealed that different rice variety significantly influenced panicle length of *Boro* rice (Figure 13). From the experiment result it was clear that the highest panicle length (27.19 cm) was recorded in V₄ (BRRI dhan89) treatment, whereas the lowest panicle length (24.91 cm) was recorded in V₃ (BRRI dhan86) treatment.Different rice varieties have different panicle length due to the genetic makeup of the variety and higher panicle length is obtained from high yielding varieties comparable to low yielding rice varieties. Hossain *et al.* (2016); Chamely *et al.* (2015) and Diaz *et al.* (2000) found similar result which supported the present study and reported that panicle length varied among varieties.

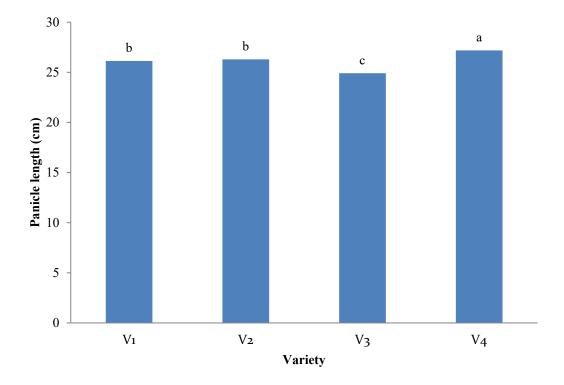


Figure 13. Effect of variety on panicle length of *Boro* rice at harvest

[Here, V₁: BRRI dhan84, V₂: BRRI dhan88, V₃: BRRI dhan86 and V₄: BRRI dhan89.]

Effect of seedling age

Panicle is an important yield contributing character as its bear grains and significantly influenced due to transplanting different age of seedling (Figure 14). Result revealed that among all the treatments the height panicle length(26.92 cm) was recorded in transplanting 25 days old seedling (S₁) whereas the lowest panicle length(25.33 cm) was recorded in transplanting 45 days old seedling (S₃). Pal and Mahunta (2010) from their study concluded that longest panicle was observed with transplanting of 25 days old seedlings as compared to 35 days old seedlings. Faruk *et al.* (2009) also reported that the panicle length was increased upto 4 weeks seedling age but beyond this, there was significant reduction in panicle length.

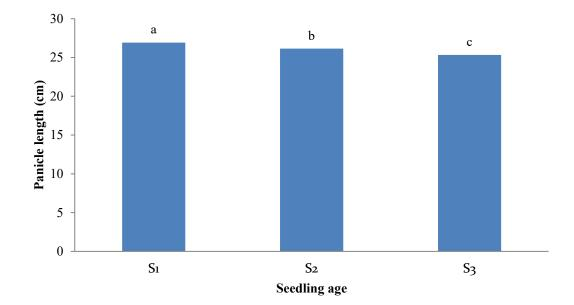


Figure 14. Effect of seedling age on panicle length of Boro rice at harvest

[Here, S₁: 25 days, S₂: 35 days and S₃: 45 days old seedlings.]

Combined effect of variety and seedling age

Panicle length was significantly affected due to combined effect of variety and seedling age of *Boro* rice at harvest.Experimental result revealed that the highest panicle length(28.87 cm) was recorded in V_4S_1 treatment combination, whereas the lowest panicle length(23.27 cm) was recorded in V_3S_3 treatment combination(Table 6).

4.2.4 Number of filled grains panicle⁻¹

Effect of variety

It is clear from the experiment data that different rice variety significantly influenced the number of filled grains panicle⁻¹ of *Boro* rice (Figure 15). Result showed that among different treatments the highest number of filled grains panicle⁻¹ (152.75) was recorded in V₄ (BRRI dhan89) treatment. While the lowest number of filled grains panicle⁻¹ (129.80) was recorded in V₃ (BRRI dhan86) treatment which was statistically similar with V₁ (BRRI dhan84) treatment recorded number of filled grains panicle⁻¹ (133.69).Variation in grain filling may have occurred due to genetic, environmental or cultural management practices adopted. Result obtained from the present study was similar with the findings of Ullah *et al.* (2016) and reported that among the varieties the maximum number of filled grain was for the Heera $(V_4)(98.8 \text{ panicle}^{-1})$ whereas minimum for BRRI dhan58 (V_2) (82.1 panicle⁻¹) variety. The variation in filled grains panicle⁻¹ was recorded due to genotypic differences of varieties.

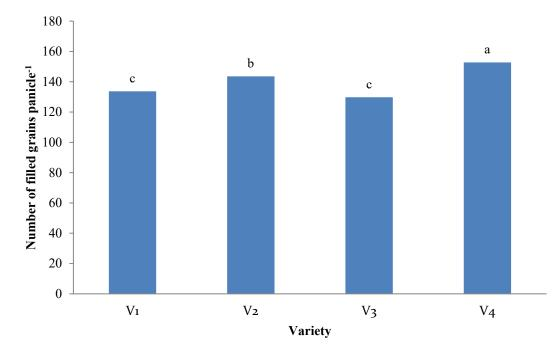


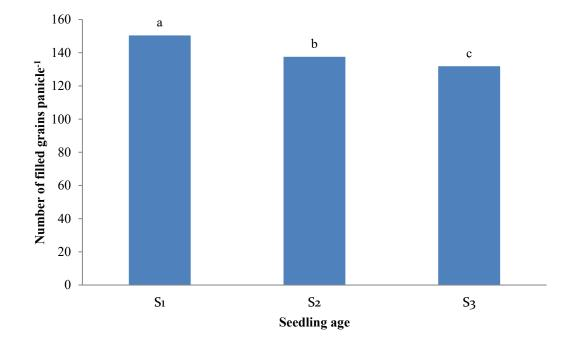
Figure 15. Effect of variety on number of filled grains panicle⁻¹ of *Boro* rice at harvest

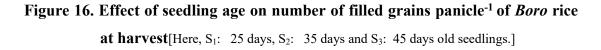
[Here, V₁: BRRI dhan84, V₂: BRRI dhan88, V₃: BRRI dhan86 and V₄: BRRI dhan89.]

Effect of seedling age

Filled grains panicle⁻¹ of *Boro* rice was significantly differ due to different age of seedling (Figure 16). Experimental result revealed that the highest number of filled grains panicle⁻¹(150.45) was obtained in transplanting 25 days old seedling (S₁). Whereas the lowest highest number of filled grains panicle⁻¹ (131.85) was recorded in transplanting 45 days old seedling (S₃). The variation of filled grains panicle⁻¹at different seedling age might be due to the reason that, transplanting seedling at early age into the field easily handle the transplanting shock and comparative little or no root damage was occurred, whereas late transplanting result in poor growth, heavy transplanting shock, root damage, less solar radiation absorption and nutrient uptake

occurred which ultimately impact on growth, yield and yield contributing characters of rice. Singh and Singh (1998) reported that transplanting of 25, 35, 45 days old seedlings responded significantly and found that number of filled spikelets per panicle decreased with increasing age of seedling.





Combined effect of variety and seedling age

At harvest, the variety and seedling age of the *Boro* rice had a combined effect that had a substantial impact on the number of filled grains panicle⁻¹.Experimental result revealed that the highest number of number of filled grains panicle⁻¹(161.63) was recorded in V₄S₁ treatment combination, which was statistically similar with V₂S₁ (156.43) treatment combination. Whereas the lowest number of filled grains panicle⁻¹(117.90) was recorded in V₃S₃ treatment combination(Table 6).

4.2.5 Number of unfilled grains panicle⁻¹

Effect of variety

Different rice variety showed significant effect on number of unfilled grains panicle⁻¹ of *Boro* rice at harvest (Figure 17). Experiment result revealed that the highest

number of unfilled grains panicle⁻¹ (23.41) was recorded in V₃ (BRRI dhan86) treatment. While the lowest number of unfilled grains panicle⁻¹ (18.03) was recorded in V₄ (BRRI dhan89) treatment. Variation in number of unfilled grains panicle⁻¹ might be due to genetic characteristics of the varieties. Akter *et al.* (2018) reported thatnumerically BRRI dhan29 gave the higher (6.32) number of sterile spikelet panicle⁻¹ than BRRI dhan74 (6.01).

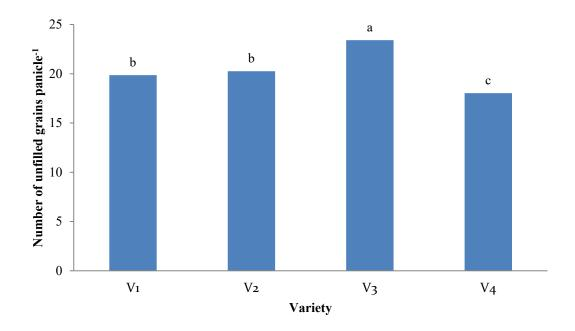


Figure 17. Effect of variety on number of unfilled grains panicle⁻¹ of *Boro* rice at harvest

[Here, V1: BRRI dhan84, V2: BRRI dhan88, V3: BRRI dhan86 and V4: BRRI dhan89]

Effect of seedling age

Number of unfilled grains panicle⁻¹ of *Boro* rice was significantly differ due to different age of seedling at harvest (Figure 18). Experimental result revealed that the highest number of unfilled grains panicle⁻¹(21.97) was obtained in transplanting 45 days old seedling (S₃). Whereas the lowest highest number of unfilled grains panicle⁻¹ (18.74) was recorded in transplanting 25 days old seedling (S₁).

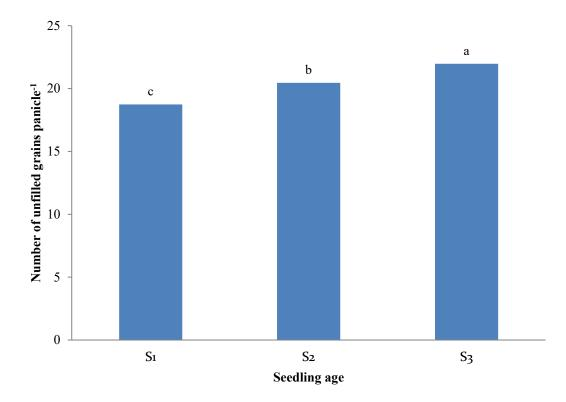


Figure 18. Effect of seedling age on number of unfilled grains panicle⁻¹ of *Boro* rice at harvest

[Here, S₁: 25 days, S₂: 35 days and S₃: 45 days old seedlings.]

Combined effect of variety and seedling age

Number of unfilled grains panicle⁻¹was significantly affected due to combined effect of variety and seedling age of *Boro* rice at harvest (Table 6). Experimental result revealed that the highest number of number of unfilled grains panicle⁻¹(26.50) was recorded in V₃S₃ treatment combination. Whereas the lowest number of filled grains panicle⁻¹(16.20) was recorded in V₄S₁ treatment combination.

4.2.6 Number of total grains panicle⁻¹

Effect of variety

Different rice variety significantly influenced the number of total grains panicle⁻¹ of *Boro* rice at harvest (Figure 19). Result showed that among different treatments the height number of total grains panicle⁻¹ (170.78) was recorded in V₄ (BRRI dhan89)

treatment. While the lowest number of total grains panicle⁻¹ (153.21) was recorded in V_3 (BRRI dhan86) treatment which was statistically similar with V_1 (BRRI dhan84) treatment recorded number of filled grains panicle⁻¹ (153.54).

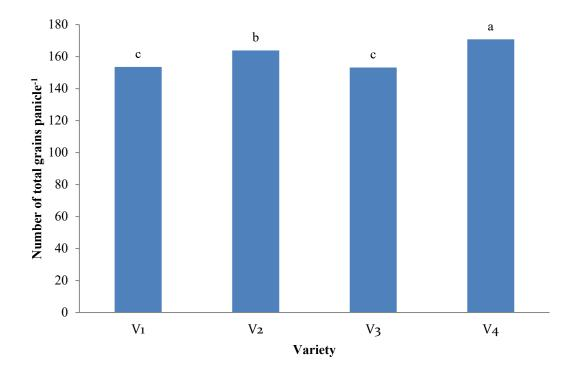


Figure 19. Effect of variety on number of total grains panicle⁻¹ of *Boro* rice at harvest

[Here, V1: BRRI dhan84, V2: BRRI dhan88, V3: BRRI dhan86 and V4: BRRI dhan89.]

Effect of seedling age

Number of total grains panicle⁻¹ of *Boro* rice was significantly differ due to different age of seedling (Figure 20). Experimental result revealed that the highest number of total grains panicle⁻¹(169.19) was obtained in transplanting 25 days old seedling (S₁). Whereas the lowest highest number of total grains panicle⁻¹ (153.82) was recorded in transplanting 45 days old seedling (S₃).

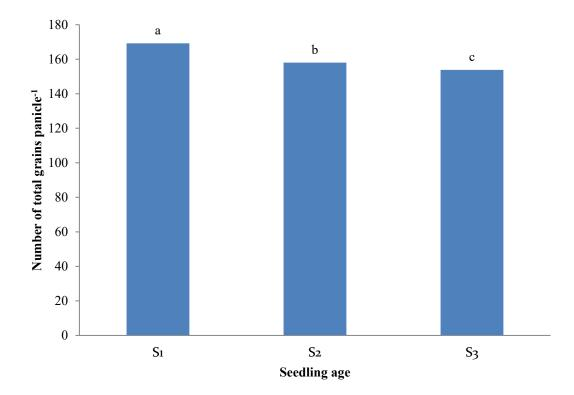


Figure 20. Effect of seedling age on number of total grains panicle⁻¹ of *Boro* rice at harvest[Here, S₁: 25 days ,S₂: 35 days and S₃: 45 days old seedlings.]

Combined effect of variety and seedling age

Number of total grains panicle⁻¹was significantly affected due to combined effect of variety and seedling age of *Boro* rice at harvest (Table 6). Experimental result revealed that the highest number of number of total grains panicle⁻¹(177.83) was recorded in V₄S₁ treatment combination which was statistically similar with V₂S₁ (175.36) treatment combination. Whereas the lowest number of filled grains panicle⁻¹(144.40) was recorded in V₃S₃ treatment combination which was statistically similar with V₁S₃ (147.64) treatment combination.

4.2.7 1000 grains weight

Effect of variety

Different rice variety significantly effect on 1000 grains weight of *Boro* rice at harvest (Figure 21). Experiment result revealed that the height 1000 grains weight (28.39 g) was recorded in V₄ (BRRI dhan89) treatment, whereas the lowest 1000 grains weight (22.51 g) was recorded in V₃ (BRRI dhan86) treatment. The differences of the 1000

grains weight among different rice varieties may be attributes to the varietal performance and genetic makeup of the varieties. Latif *et al.* (2020) reported that 1000 grains weight was significantly differ due to the varietal performance. The highest 1000-grain weight (26.33 g) was obtained in BR14 than BRRI dhan28 (22.60 g) and BRRI dhan29 (22.43 g).Rahman *et al.* (2020) revealed that among the varieties the highest 1000-grain weight (26.65 g) was obtain in BRRI hybrid dhan3 while the lowest (21.43 g) was obtain in BRRI dhan28.

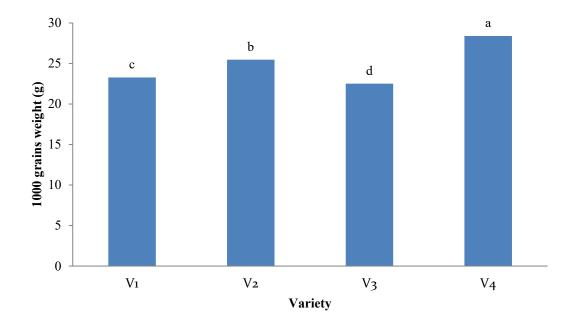
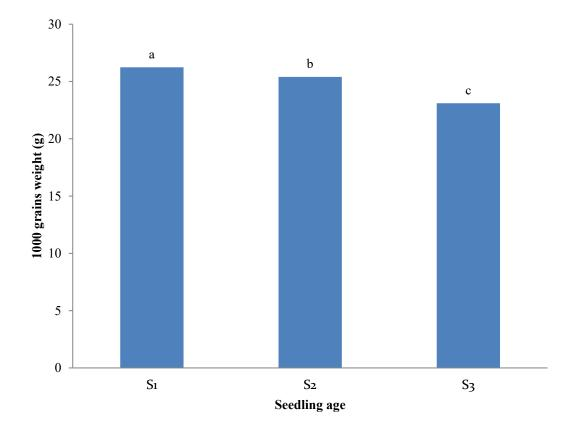


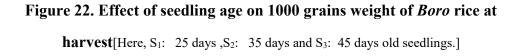
Figure 21. Effect of variety on 1000 grains weight of *Boro* rice at harvest [Here, V₁: BRRI dhan84, V₂: BRRI dhan88, V₃: BRRI dhan86 and V₄: BRRI dhan89.]

Effect of seedling age

Seedling age significantly effect on 1000 seeds weight (g) of *Boro* rice at harvest (Figure 22). Experimental result revealed that the highest 1000 seeds weight (26.24 g) was obtained in transplanting 25 days old seedling (S_1). Whereas the lowest 1000 seeds weight (23.10 g) was obtained transplanting 45 days old seedling (S_3). Plants kept for longer time in seedbed either get too leggy or become too woody due to check of growth and such old age seedlings do not make a quick start when transplanted in the main field. As a result, its causes negative impact on yield

contributing characters compares to early transplanting of the seedling. The result obtained from the present study was similar with the findings of Tari *et al.* (2007) and they stated that appropriate time of transplanting resulted in higher 1000 grain weight. Singh and Singh (1998) revealed that yield attributes viz 1000-grain weight significantly increased with transplanting of younger seedlings as compared to older seedlings.





Combined effect of variety and seedling age

1000 grains weight of *Boro* rice was significantly differed due to combined effect of variety and seedling age at harvest (Table 6). Experimental result revealed that the highest 1000 grains weight (30.20 g) was recorded in V₄S₁ treatment combination.

Whereas the lowest 1000 grains weight (20.33 g) was recorded in V_3S_3 treatment combination.

weight of Doro Tice at harvest						
Treatments combinations	Panicle length (cm)	No. of filled grains panicle ⁻¹	No. of unfilled grains panicle ⁻¹	No. of total grains panicle ⁻¹	1000 grains weight (g)	
V_1S_1	26.46 bc	139.33 de	19.40 d-f	158.73 c	24.30 e	
V_1S_2	26.00 bc	135.46 e	18.80 ef	154.26 cd	23.53 e	
V_1S_3	25.93 bc	126.27 f	21.37 c	147.64 ef	22.00 f	
V_2S_1	26.80 b	156.43 ab	18.93 ef	175.36 a	26.77 c	
V_2S_2	26.23 bc	138.10 de	21.17 cd	159.27 c	25.43 d	
V_2S_3	25.83 bc	136.21 e	20.67 с-е	156.88 c	24.20 e	
V_3S_1	25.53 c	144.40 cd	20.43 c-f	164.83 b	23.67 e	
V_3S_2	25.93 bc	127.10 f	23.30 b	150.40 de	23.53 e	
V ₃ S ₃	23.27 d	117.90 g	26.50 a	144.40 f	20.33 g	
V_4S_1	28.87 a	161.63 a	16.20 g	177.83 a	30.20 a	
V_4S_2	26.40 bc	149.57 bc	18.57 f	168.14 b	29.10 b	
V ₄ S ₃	26.30 bc	147.04 c	19.33 d-f	166.37 b	25.87 cd	

Table 6. Combined effect of variety and seedling age on panicle length, numberof filled grains, unfilled grains, total grains panicle⁻¹ and 1000 grainsweight of *Boro* rice at harvest

In a column means having similar letter(s) are statistically similar and those having dissimilar letter(s) differ significantly at 0.05 level of probability. Here, V_1 : BRRI dhan84, V_2 : BRRI dhan88, V_3 : BRRI dhan86 V_4 : BRRI dhan89 and S_1 : 25 days, S_2 : 35 days and S_3 : 45 days old seedlings.

1.89

5.47

5.40

2.00

1.01

2.39

6.99

2.95

4.3 Yield characters

1.24

2.81

4.3.1 Grain yield

LSD(0.05)

CV(%)

Effect of variety

Different rice varieties significantly influenced grain yield (t ha⁻¹) of *Boro* rice (Figure 23). Experiment result showed the highest grain yield (6.69 t ha⁻¹) was recorded in V₄ (BRRI dhan89) treatment. Whereas the lowest grain yield (5.24 t ha⁻¹) was recorded

in V₃ (BRRI dhan86) treatment. The probable reason of the different grain yields due to the different growth and yield attributes like tillers hill⁻¹, grains panicle⁻¹, 1000grain weight etc which influenced by the genetic make-up of the variety.Counce and Keisling (1995) reported that grain yield and its components vary greatly with tiller type, and early initiated tillers produce more grains than late initiated ones.Miller *et al.* (1991) reported that, the tillering ability of the rice plant had a great impact on panicle production, which was highly correlated with grain yield.

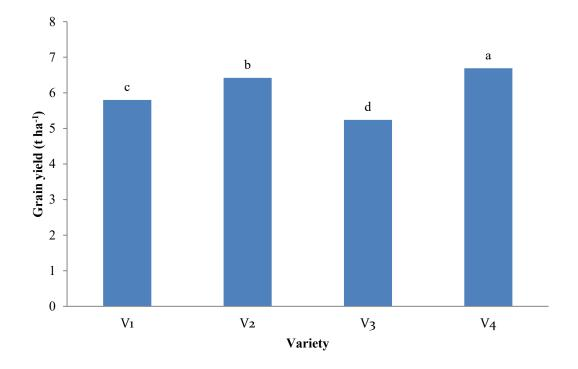
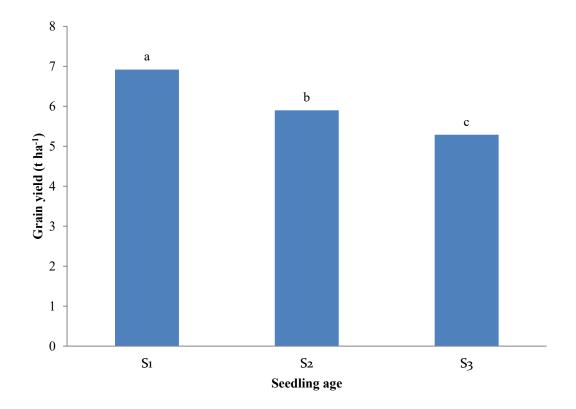


Figure 23. Effect of variety on grain yield of Boro rice at harvest

[Here, V₁: BRRI dhan84, V₂: BRRI dhan88, V₃: BRRI dhan86 and V₄: BRRI dhan89.] Effect of seedling age

Seedling age significantly influenced thegrain yield (t ha⁻¹) of *Boro* rice (Figure 24). Experimental result revealed that, the highest grain yield (6.92 t ha⁻¹) was obtained in transplanting 25 days old seedling (S₁). Whereas the lowest grain yield (5.29 t ha⁻¹) was obtained in transplanting 45 days old seedling (S₃). Transplants of early age seedlings might have availed weather conditions and environment properly through improved upper ground plant and below ground root development. Better root development of early age seedlings might have utilized plant nutrients and soil moisture in sufficient amount throughout life period in the field, thus improved plant

growth, yield attributes and finally produced higher yield per unit area. Virk*et al.* (2020) reported that younger seedling (20 days) produced 22% and 22.92% kg ha⁻¹ more yield in comparison to (35 days) older seedling in both years, respectively. Reuben *et al.* (2016) reported that grain yield of rice significantly differs due to age of different seedling. Menete *et al.* (2008) reported that higher older seedling resulted in lesser grain yield *i.e.*,9.3, 8.6 and 7.8 t ha⁻¹ as against 10-, 20- and 30-days old seedlings, respectively.





[Here, S₁: 25 days, S₂: 35 days and S₃: 45 days old seedlings.]

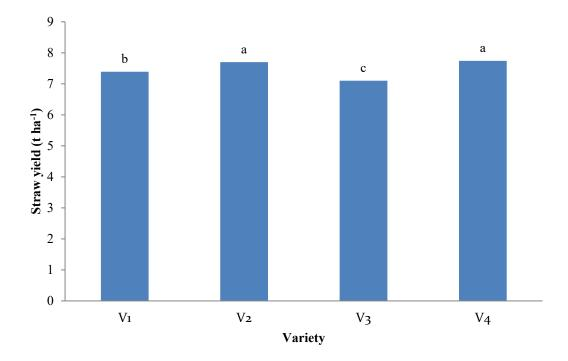
Combined effect of variety and seedling age

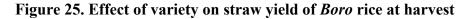
Different variety along with age of seedling significantly effect on grain yield *Boro* rice (Table 7). Experiment result showed that, the maximum grain yield (7.86 t ha⁻¹) was recorded in V₄S₁ treatment combination. Whereas, the minimum grain yield (4.80 t ha⁻¹) was recorded in V₃S₃ treatment combination which was statistically similar with V₁S₃ (5.02 t ha⁻¹) and V₃S₂ (5.17 t ha⁻¹) treatment combination.

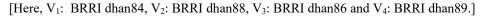
4.3.2 Straw yield

Effect of variety

It was evident from the data that different rice variety caused significant variation in respect of straw yield of *Boro* rice at harvest (Figure 25). Experiment result showed that the highest straw yield (7.74 t ha⁻¹) was recorded in V₄ (BRRI dhan89) treatment which was statistically similar with V₂ (BRRI dhan88) treatment recorded straw yield (7.70 t ha⁻¹) at harvest. Whereas the lowest straw yield (7.10 t ha⁻¹) was recorded in V₃ (BRRI dhan86) treatment. The reduction in straw yield in varied with different rice varieties and with production of less tillers hill' which mainly responsible for this reduction in straw yield.



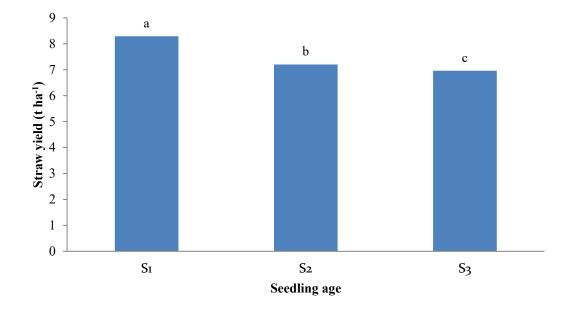




Effect of seedling age

Seedling age significantly influenced the straw yield of *Boro* rice at harvest (Figure 26). Experimental result revealed that the highest straw yield (8.29 t ha⁻¹) was obtained in transplanting 25 days old seedling (S₁). Whereas the lowest straw yield (6.96 t ha⁻¹) was obtained in transplanting 45 days old seedling (S₃). Bagheri *et al.* (2011) noticed that the highest straw yield was obtained from 20 days old seedlings

over 30 and 40 days. Rajesh and Thanunathan (2003) also reported that the seedling age had significant difference on straw yield. Sharma and Ghosh (1998) stated that younger seedlings produced significantly higher straw (7.53 t ha⁻¹) yields as compared to older seedlings from their studies on hybrids rice.





[Here, S₁: 25 days, S₂: 35 days and S₃: 45 days old seedlings.]

Combined effect of variety and seedling age

Combined effect of variety and seedling age significantly influenced the straw yield of *Boro* rice (Table 7). Experiment result showed that, the highest straw yield (8.76 t ha⁻¹) was recorded in V₄S₁ treatment combination which was statistically similar with V₂S₁ (8.59 t ha⁻¹) and V₃S₂ (5.17 t ha⁻¹) treatment combination. Whereas the lowest straw yield (6.82 t ha⁻¹) was recorded in V₃S₃ treatment combination which was statistically similar with V₃S₂ (6.92 t ha⁻¹), V₁S₂ (6.95 t ha⁻¹), V₁S₃ (6.98 t ha⁻¹), V₂S₃ (6.99 t ha⁻¹), and V₄S₃ (7.05 t ha⁻¹) treatment combination.

4.3.3 Biological yield

Effect of variety

Different rice varieties significantly influenced biological yield of *Boro* rice at harvest (Figure 27). Experiment result showed that among different treatment the highest

biological yield (14.42 t ha⁻¹) was recorded in V₄ (BRRI dhan89) treatment which was statistically similar with V₂ (BRRI dhan88) recorded biological yield (14.12 t ha⁻¹). Whereas the lowest biological yield (12.34 t ha⁻¹) was recorded in V₃ (BRRI dhan86) treatment. The differences of straw yield may be attributed to the genetic makeup and variation of the different rice varieties. Chowhan *et al.* (2019) found similar results with the present study and reported that, varieties which had higher grain and straw yield ultimately obtained the highest biological yield.

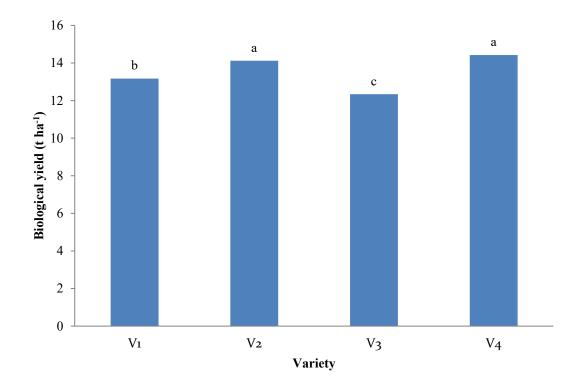
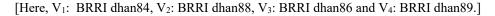


Figure 27. Effect of variety on biological yield of Boro rice at harvest



Effect of seedling age

Seedling age significantly effect on biological yield of *Boro* rice at harvest (Figure 31). Experimental result revealed that the height biological yield (15.19 t ha⁻¹) was obtained in transplanting 25 days old seedling (S₁). Whereas the lowest biological yield (12.25 t ha⁻¹) was obtained in transplanting 45 days old seedling (S₃). Chakrabortty (2013) also found similar result which supported the present finding and reported that seedling age significantly varied biological yield of *Boro* rice.

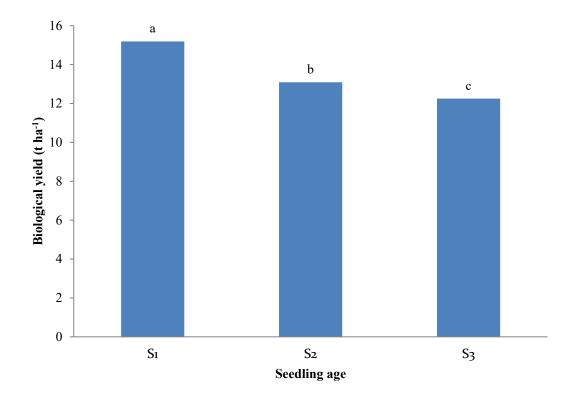


Figure 28. Effect of seedling age on straw yield of Boro rice at harvest

[Here, S₁: 25 days, S₂: 35 days and S₃: 45 days old seedlings.]

Combined effect of variety and seedling age

Combined effect of variety and seedling age significantly effect on biological yield of *Boro* rice (Table 7). Experiment result showed that, the highest biological yield (16.62 t ha⁻¹) was recorded in V₄S₁ treatment. Whereas the lowest biological yield (11.62 t ha⁻¹) was recorded in V₃S₃ treatment combination which was statistically similar with V₁S₃ (12.00 t ha⁻¹) and V₃S₂ (12.09 t ha⁻¹) treatment combination.

4.3.4 Harvest index

Effect of variety

It was evident from the data that different rice variety caused significant variation in respect of harvest index of *Boro* rice (Figure 29). Experiment result revealed that, the highest harvest index (46.26 %) was recorded in V_4 (BRRI dhan89) treatment which was statistically similar with V_2 (BRRI dhan88) treatment recorded harvest index (45.43 %) whereas the minimum harvest index (42.41 %) was recorded in V_3 (BRRI

dhan86) treatment. Chowhan *et al.* (2019) also found significant differences of harvest index among different rice varieties and reported that hybrid rice maintained higher harvest index. Akter *et al.* (2018) reported that harvest index was higher in BRRI dhan29 (42.86%) than BRRI dhan74 (39.28%).

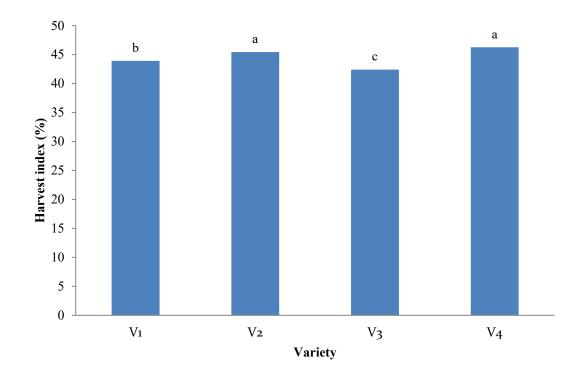


Figure 29. Effect of variety on biological yield of *Boro* rice at harvest

[Here, V₁: BRRI dhan84, V₂: BRRI dhan88, V₃: BRRI dhan86 and V₄: BRRI dhan89.]

Effect of seedling age

Transplanting different age of seedling showed significant effect on harvest index of *Boro* rice (Figure 30). Experiment result revealed that the highest harvest index (45.40 %) was obtained in transplanting 25 days old seedling (S₁) which was statistically similar with transplanting 35 days old seedling (S₂) recorded harvest index (44.98 %). Whereas the lowest harvest index (43.13 %) was obtained in transplanting 45 days old seedling (S₃). The result obtained from the present study was similar with the findings ofIslam*et al.* (2021) and reported that the highest harvest index (33.88%) was

obtained from 22 days old seedlings. The lowest harvest index (30.467%) was obtained from 30 days old seedlings. Pramanik and Bera (2013) reported that maximum harvest index of 45.19 and 47.00 was noticed from early transplanting seedlings.

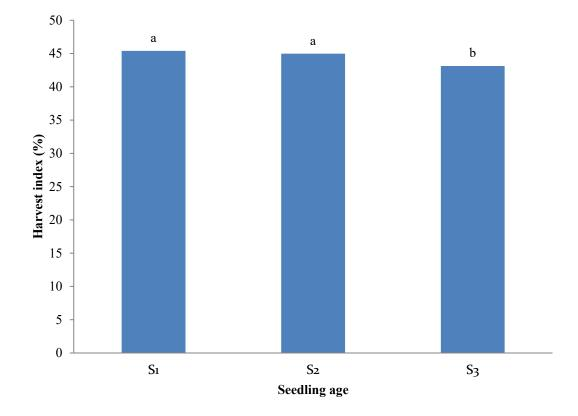


Figure 30. Effect of seedling age on biological yield of Boro rice at harvest

[Here, S_1 : 25 days, S_2 : 35 days and S_3 : 45 days old seedlings.]

Combined effect of variety and seedling age

Different rice variety along with seedling age significantly effect on harvest index of *Boro* rice at harvest (Table 6). Experiment result showed that, the highest harvest index (47.29 %) was recorded in V₄S₁ treatment which was statistically similar with V₄S₂ (46.69 %) and V₂S₁ (46.21 %) treatment combination. Whereas the lowest harvest index (41.31 %) was recorded in V₃S₃ treatment combination which was statistically similar with V₁S₃ (41.83 %) and V₃S₂ (42.76 %) treatment combination.

Treatment combinations	Grains yield (t ha ⁻¹)	Straw yield (t ha ⁻¹)	Biological yield (t ha ⁻¹)	Harvest index (%)
V_1S_1	6.69 c	8.24 b	14.87 b	44.93 cd
V_1S_2	5.68 e	6.95 e	12.63 d-f	44.97 cd
V_1S_3	5.02 f	6.98 e	12.00 fg	41.83 fg
V_2S_1	7.38 b	8.59 ab	15.97 a	46.21 a-c
V_2S_2	6.26 d	7.51 c	13.77 c	45.50 b-d
V_2S_3	5.62 e	6.99 e	12.61 d-f	44.57 de
V ₃ S ₁	5.75 e	7.57 c	13.32 cd	43.17 ef
V ₃ S ₂	5.17 f	6.92 e	12.09 e-g	42.76 fg
V ₃ S ₃	4.80 f	6.82 e	11.62 g	41.31 g
V_4S_1	7.86 a	8.76 a	16.62 a	47.29 a
V4S2	6.48 cd	7.40 cd	13.88 c	46.69 ab
V4S3	5.72 e	7.05 de	12.77 de	44.79 cd
LSD(0.05)	0.37	0.38	0.73	1.59
CV(%)	3.65	3.01	3.19	2.11

 Table 7. Combined effect of variety and seedling age on grains yield, straw yield,

 biological yield and harvest index of *Boro*rice at harvest

In a column means having similar letter(s) are statistically similar and those having dissimilar letter(s) differ significantly at 0.05 level of probability. Here, V_1 : BRRI dhan84, V_2 : BRRI dhan88, V_3 : BRRI dhan86 V_4 : BRRI dhan89 and S_1 : 25 days, S_2 : 35 days and S_3 : 45 days old seedlings.

4. 4. Functional relationship between tillers number and grain yield of *Boro* rice at harvest

A positive linear relationship was observed between tillers number and grain yield of *Boro* rice. It was evident from the figure 31 that the regression equation y = 0.298x + 1.244 gave a good fit to the data, and the co-efficient of determination ($R^2 = 0.657$) showed that, fitted regression line had a significant regression co-efficient. From this regression analysis, it was evident that there was a strongly positive relationship between tillers number and grain yield of *Boro* rice. Tillering ability as well as the tiller

type varies between varieties. Tiller produces panicle at generative phase.Tiller number per plant determines panicle number which is a key component of grain yield. Grain yield depends on panicle as its bear grains.In this present experiment the yield and yield contributing character were significantly varied due to combined effect of rice variety and seedling age and among different combination V₄S₁ treatment combination recorded the highest tillers number hill⁻¹ and grain yield comparable to others treatment combinations. Due to tillers number increased grain yield production increased in significant away.

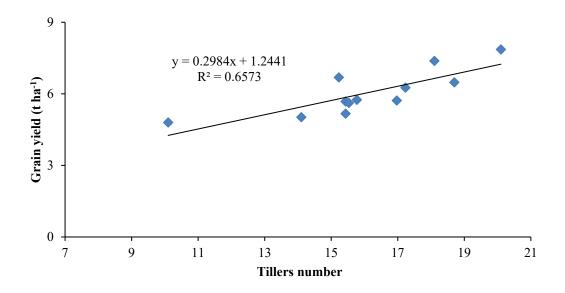


Figure 31.Functional relationship between tillers number and grain yield of *Boro* rice at harvest

CHAPTER V

SUMMARY AND CONCLUSION

5.1 Summary

A field experiment was conducted at Sher-e-Bangla Agricultural University farm, Dhaka during, November-2019 to April 2020, to study the evaluation of growth and yield of four modern rice varieties as influenced by seedling age. The experiment consisted of two factors, and followed The Randomized Complete Block Design (RCBD) with three replications.Factor A: Different rice varieties (4) *viz;* V₁: BRRI dhan84, V₂: BRRI dhan88, V₃: BRRI dhan86 and V₄: BRRI dhan89and Factor B: Transplanting different age of seedling (3) *viz;* S₁: 25 days, S₂: 35 days and S₃: 45 days old seedlings.Data on different parameters were collected for assessing results for this experiment and showed significant variation in respect of growth, yield and yield contributing characteristics of *Boro* rice due to the effect of different rice variety, seedling age and their combinations.

In case of different rice varieties, the highest number of tillers hill⁻¹ (5.80, 7.93, 15.59, 21.66 and 18.59) at 30, 45, 60, 75 DAT and at harvest, respectively, was recorded in V₄ (BRRI dhan89) treatment.In similar way, the maximum plant height and dry matter weight hill⁻¹ were recorded in V₄ (BRRI dhan89) treatment.

Different rice variety significantly effect on yield contributing parameters and yield and of *Boro*rice. The highest, number of effective tillers hill⁻¹ (16.86), panicle length (27.19 cm), filled grains panicle⁻¹ (152.75), 1000 grains weight (28.39 g), grain yield (6.69 t ha⁻¹), straw yield (7.74 t ha⁻¹), biological yield (14.42 t ha⁻¹), harvest index (46.26 %) were recorded in BRRI dhan89 variety (V₄).

In case transplanting of different agedseedlings, plant growth deceasing with increasing of seedling age. The highest number of effective tillers hill⁻¹ (5.75, 8.12, 14.33, 22.28 and 17.30) at 30, 45, 60, 75 DAT and at harvest, respectively, were recorded in transplanting 25 days old seedlings (S₁). In similar way, the maximum plant height and dry matter weight hill⁻¹ were recorded in transplanting 25 days old seedlings (S₁).

Transplanting 25 days old seedlings (S₁) increased yield contributing parameters the yield of rice comparable to transplanting 35 days (S₂) and 45 days old seedlings (S₃). The highest number of effective tillers hill⁻¹ (14.87), panicle length(26.92 cm), filled grains panicle⁻¹(150.45), total grains panicle⁻¹(169.19), 1000 seeds weight (26.24 g), grain yield (6.92 t ha⁻¹), straw yield (8.29 t ha⁻¹), biological yield (15.19 t ha⁻¹) and harvest index (45.40 %) were recorded in transplanting 25 days old seedlings (S₁).

In case of combined effect, highest number of effective tillers hill⁻¹ was seen with the cultivation of BRRI dhan89 rice variety along with transplanting at 25 days old seedling (V₄S₁).In similar way, the maximum plant height and dry matter weight hill⁻¹ were recorded in V₄S₁ treatment combination.

Cultivation of BRRI dhan89 rice variety along with transplanting at 25 days old seedling (V₄S₁) treatment combination increased yield contributing parameters and yield of *Boro*rice comparable to other treatment combination. The highest number of effective tillers hill⁻¹ (19.10), panicle length(28.87 cm), filled grains panicle⁻¹(161.63), total grains panicle⁻¹ (170.78), 1000 grains weight (30.20 g), grain yield (7.86 t ha⁻¹), straw yield (8.76 t ha⁻¹), biological yield (16.62 t ha⁻¹ and highest harvest index (47.29 %)were recorded in V₄S₃ treatment combination.

5.2 Conclusion

- i. BRRI dhan89gave the highest 1000 grains weight (28.39 g), grain yield (6.69 t ha⁻¹), straw yield (7.74 t ha⁻¹), biological yield (14.42 t ha⁻¹) and harvest index (46.26 %). Itproduced thehighest grain yield contributed by the higher tillers number and panicles hill⁻¹.
- Older seedling decreased plant growth and yield irrespective of varieties. In this experiment 25 days old seedling gave 30.81 % more yield than transplanting 45 days old seedling.
- iii. In case of combined effect, cultivation of BRRI dhan89 along with transplanting at 25 days old seedling provided the highest grain yield (7.86 t ha⁻¹) compared to other treatment combinations.

REFERENCES

- Afroz, R., Salam, M. and Begum, M. (2019). Effect of weeding regime on the performance of *Boro* rice cultivars. *J. Bangladesh Agric. Univ.*, 17(3): 265-273.
- Ahmad, S.A., Husain, H., Ali, H., Ahmad, A. (2005). Transplanted fine rice (*Oryza sativa* L.) productivity as affected by plant density and irrigation regimes. *Int. J. Agric. Biol.*, 7: 445- 447.
- Akbar, M. K. (2004). Response of hybrid and inbred rice varieties to different seedlings ages under system of rice intensification in transplant aman season.M.S. (Ag.) Thesis, Dept. Agron. B.A.U., Mymensingh. p.83.
- Akter, M. S., Yeasmin, S. and Hasan, A. (2018). Effect of integrated nitrogen application on the yield of two *Boro* rice varieties: BRRI dhan29 and BRRI dhan74. *Arc. Agric. Environ. Sci.*, 3(4): 410-415.
- Alam, M. M., Ali, M. H., Hasanuzzaman, M., Nahar, K. and Islam, M. R. (2009). Dry matter partitioning in hybrid and inbred rice varieties under variable doses of phosphorus. *Int. J. Sust. Agric.*, 1: 10-19.
- Ali M. S., Hasan M. A., Sikder S., Islam M. R. and Hafiz M. H. R. (2013). Effect of Seedling Age and Water Management on the Performance of *Boro* Rice (*Oryzasativa L.*) variety BRRI Dhan28. *The Agriculturists*, 11(2): 28-37.
- Ali, M. S., Hasan, M. A., Sikder, S., Islam, M. R., & Hafiz, M. H. (2013). Effect of seedling age and water management on the performance of *Boro* rice (*Oryza sativa* L.) variety BRRI dhan28. *The Agric.*, **11**(2): 28-37.
- Anonymous, (1989). Annual Weather Report, meteorological Station, Dhaka, Bangladesh.

Anonymous. (1988 a). The Year Book of Production. FAO, Rome, Italy.

- Anonymous. (1988 b). Land resources appraisal of Bangladesh for agricultural development. Report No.2. Agro-ecological regions of Bangladesh, UNDP and FAO. pp. 472–496.
- Anonymous. (2004). Effect of seedling throwing on the grain yield of wart landrice compared to other planting methods. Crop Soil Water Management Program Agronomy Division, BRRI, Gazipur-1710.
- APCAS (Asia and pacific commission on agricultural statistics). (2016). Agriculture Market Information System (AMIS) in Bangladesh. Twenty-sixth session on Asia and Pacific Commission Agriculture Statistics. pp. 15–19.
- Babiker, F. S. H. (1986). The effect of zinc sulphate levels on rice growth and productivity. *Alexandria J. Agri.l Res.*,**31**(2): 480–481.
- Bagheri, R., Mobasser, H. R., Ghanbari-Malidarreh, A and Dastan, S. (2011). Effect of seedling age and potassium rates on morphological traits related-lodging, yield and yield components of rice (Oryza sativa L.) in Iran. *American-Eurasian J. Agric. Env. Sci.*, **11**(2): 261-268.
- Basu, S., Sharma, S. P. and Basu, S. (2003). Effect of transplanting on vegetative, floral and seed characters of maize (Zea mays) parental lines in springsummer season. *Indian J. Agril.Sci.*, 73(1): 44-48.
- BBS (Bangladesh Bureau of Statistics). (2018). Statistical Monthly Bulletin of Bangladesh, Bureau of Statistics, Statistics Division, Ministry of Planning, Government of People's Republic. Bangladesh, Dhaka. pp. 140–144.
- Berkelaar, D. (2001). SRI, The system of rice intensification: Less can be more. Retrieved 15th July, 2009..
- Bhagat, K. L., Dahama, A. K., Harbans, S. and Azad, B. S. (1991). Influence of seedling age at transplanting on growth and yield of Basmati Rice. Ann. Agric. Res.,12(3): 249-254.

- Chakrabortty, S. (2013). Growth and yield of *Boro*rice As Affected by Seedling Age and Planting Geometry Under System of Rice Intensification. M. S. Thesis, Department of Agronomy, Sher-e-Bangla Agricultural University, Dhaka–1207, Bangladesh.
- Chamely, S. G., Islam, N., Hoshain, S. Rabbani, M. G., Kader, M. A. and Salam, M.
 A. (2015). Effect of variety and nitrogen rate on the yield performance of *Bororice. Prog. Agric.*, 26(1): 6-14.
- Chandrapala, A. G., Yakadri, M., Kumar, M. R. and Raj, G. B. (2010). Productivity and economics of rice (*Oryza sativa*) -maize (Zea mays) as influenced by methods of crop establishment, Zn and S application in rice. *Indian J. Agron.*,55(3): 171-176.
- Chaudhry, M. S. and McLean, E. O. (1963). Comparative effects of flooded and unflooded ssoil conditions and nitrogen application on growth and nutrient uptake by rice plants. *Agron. J.***55**(6): 565.
- Chowhan, S., Imdadul Hoque, M., Rani G, S., Islam, M. and Babul Akter, M. (2019). Effect of Variety and Seedling Number on the Growth and Yield of *Boro* Rice in Bangladesh. *J. Exp. Agric. Int.* pp. 1-15.
- Counce, P. A. and Keisling, T. C. (1995). Emergence date mediation of rice yield responses to equidistant spacing. *Field Crops Res.*,**41**(3): 167-171.
- Counce, P. A., Siebenmorgen, T. J., Poag, M. A., Holloway, G. E., Kocher, M. F. and Lu, R. (1996). Panicle emergence of tiller types and grain yield of tiller order for direct-seeded rice cultivars. *Field crops Res.*,47(2): 235-242.
- Dahal, K. R. and Khadka, B. R. (2012). Performance of ricewith varied age of seedlings andplanting geometry under system of rice intensification (SRI) in farmer's field in Western Terai, Nepal. Nepal J. Sci. Tech. 13(2): 1-6.

- Diechar, G., Koma, Y. and Saing. (2002). Experiments with system of rice intensification in Cambodia, Deutscher Tropentaq Rittenhouse, pp. 9-11.
- Dun, E. A., Ferguson, B. J., Beveridge, C. A. (2006). Apical dominance and shoot branching. Divergent opinions or divergent mechanisms. *Plant Physiol.*,142: 812-819.
- Edris, K. M., Islam, A. M. T., Chowdhury, M. S. and Haque, A. K. M. M. (1979).Detailed Soil Survey of Bangladesh, Dept. Soil Survey, BAU and Govt. Peoples Republic of Bangladesh. p 118.
- Fageria, N. K. (2007). Yield physiology of rice. J. Plant Nut., 30(6): 843-879.
- Faghani, R., Mobasser, H. R., Dehpor, A. A., & Kochaksarai, S. T. (2011). The effect of planting date and seedling age on yield and yield components of rice (Oryza sativa L.) varieties in North of Iran. *African J. Agric. Res.*, 6(11): 2571-2575.
- Faruk, M.O., Rahman, M. A and Hasan, M. A. (2009). Effect of seedling age and number of seedlings per hill on the yield and yield contributing characters of BRRI Dhan33. *Int. J. Sust. Crop Prod.*,4(1): 58-61.
- FRG (Fertilizer Recommendation Guide). (2012). Fertilizer Recommendation Guide, Bangladesh Agricultural Research Council (BARC), Farmgate, Dhaka 1215. p. 274.
- Gani, A., Makarim, A. K., Balasubramanian, V., Zaini, Z., Syamsiah, I., Diratmadja, I. G. P. A., Arafah, H. and Wardana, I. P. (2002). System of rice intensification (SRI): Evaluation of seedling age and selected components in Indonesia, In Water wise rice production-IRRI. pp. 129-139.
- Gomez, M. A. and Gomez, A. A. (1984). Statistical procedures for Agricultural Research. John Wiley and sons. New York, Chichester, Brisbane, Toronto. Pp. 97–129, 207–215.
- Hanada, K. I. (1995). Differentiation and development of tiller buds. *Sci. Rice Plant Phy.***2**: 61-65.

- Haque, M. M. and Biswas, J. K. (2011). Annual Research Review. Plant Physiology Division. Bangladesh Rice Research Institute, Joydebpur, Gazipur, Bangladesh. p. 23.
- Hossain, M. E., Haque, A. N. A., Haque, M. E. and Lee, H. (2016). Performance and productivity of *Boro* rice varieties cultivated in saline area of Satkhira. *J. Biosci. Agric. Res.*, 8(2): 726-733.
- Huang, M., Zou, Y. B., Feng, Y. H., Cheng, Z. W., Mo, Y., Ibrahim, M., Xia, B. and Jiang, P. (2011). No-tillage and direct seeding for super hybrid rice production in rice–oilseed rape cropping system. *Eur. J. Agron.*,34:278–286.
- Huang, M., Zou, Y. B., Jiang, P., Bing, X. I. A., Md, I., and Ao, H. J. (2011). Relationship between grain yield and yield components in super hybrid rice. *Agric. Sci. China*,10(10): 1537-1544.
- Hussain, A. M. M., Barua, P. and Halder, S. R. (2003). Verification and refinement of the system of rice intensification (SRI) project in selected areas of Bangladesh. Trial Monitoring Survey Report on Chatkhil and Begumgonj in Noakhali District.
- Islam, M., Hossen, K., Afroge, M., Hosen, A., Masum, K., Osma, M., Joy, M. and Chowdhury, F. (2021). Effect of different age of seedlings on the growth and yield performance of transplanted Aus rice variety. *Inn. Agric.*,4: 1-6.
- Kamal, M. M. Anwar, M. P., Alam, F. and Hossain, S. M. A. (2007). Performance of modern *Bororice* varieties under different planting methods. *J. Bangladesh Agril. Univ.*5(1): 43-47.
- Kariali, E., Sarangi, S., Panigrahi, R., Panda, B. B. and Mohapatra, P. K. (2012).
 Variation in senescence pattern of different classes of rice tillers and its effect on panicle biomass growth and grain yield. *American J. Plant Sci.* 3(08): 1047.

- Kavitha, M. P. and Ganesh raja, V. (2012). Evalution of agronomic options under system of rice intensification (SRI) in Periyar-Vaigai command area. Extended summeries, 3, 3rd International Agronomy Congress. New Delhi. pp. 770-772. 26-30 November.
- Kavitha, M. P., Ganesaraja, V., Paulpandi, V. K and Bala Subramanian, R. (2010). Effect of age of seedlings, weed management practices and humic acid application on system of rice intensification. *Indian J. Agric. Res.* 44(4): 294-299.
- Krishana, A., Biradarpatil, N. K. and Channappagoudar, B. B.(2009). Influence of system of rice intensification (SRI) cultivation on seed yield and quality, Karnataka J. Agric. Sci.. 21(3): 369-372.
- Krishna, A. (2006). Influence of system of rice intensification (SRI) on seed yield, quality and storability of rice. Ph.D. Thesis, University of Agricultural Sciences, Dharwad.
- Kueneman, F. A. (2006). Improved rice production in a changing environment: From concept to practice. *Intl. Rice Comm. Newsl.***55**: 1-20.
- Latif, A., Islam, M., Hasan, A., Salam, M., Rahman, A. and Zaman, F. (2020). Effect of source of irrigation water on yield performance of *Boro* rice. *Arc. Agric. Environ. Sci.* 5(3). 254-260.
- Lhendup, K. (2006). Ongoing Feasibility studyof the system of rice intensification (SRI) in Bhutan. Poster presented at the Second International Rice Congress, in New Delhi. pp. 6-13.
- Li, Y. H. (1979). Morphology and anatomy of grass family crops. Shanghai Science and Technology Press, Shanghai. pp. 138-142.
- Maclean, J. L., Dawe, D. C., Hardy, B. and Hettel, G. P. (2002). Rice Almanac. Los Banos (Philippines): International Rice Research institute, Bouake (Cote d'Ivoire): West Africa Rice Development Association, Cali (Colombia): International Center for Tropical Agriculture, Rome (Italy). pp. 253.

- Mamun, M. A. A., Rana, M. M., Mridha, A. J and Rahman, M. A. (2013). Determination of seedling age for rice transplanter. *Scientific J. Crop Sci.* ,2(8): 116-124.
- Manjunatha, B. N., Basavarajappa, R and Pujari, B. (2010). Effect of age of seedlings on growth, yield and water requirement by different system of rice intensification. *Karnataka J. Agric. Sci.***23**(2): 231-234.
- Menete, M. Z. L., Van, E. H. M., Brito, R. M. L., De Gloria, S. D. and Famba, S. (2008). Evaluation of system of rice intensification (SRI) component practices and their synergies on salt-affected soils. *Field Crops Res.*, 109: 34-44.
- Miller, B. C., Hill, J. E. and Roberts, S. R. (1991). Plant population effects on growth and yield in water-seeded rice. *Agron. J.*,**83**(2): 291-297.
- Mobasser, H. R., Tari, D.B., Vojdani, M., Abadi, R.S and Eftekhari, A. (2007). Effect of Seedling Age and Planting Space on Yield and Yield Components of Rice (Neda Variety). *Asian J. Plant Sci.*, 6(2): 438-440.
- Mohapatra, P. K. and Kariali, E. (2008). Time of emergence determines the pattern of dominance of rice tillers. *Australian J. Crop Sci.*, 1(2): 53-62.
- Mohapatra, P. K., Panda, B. B. and Kariali, E. (2011). Plasticity of tiller dynamics in wild rice Oryza rufipogon Griff.: A strategy for resilience in suboptimal environments. *Int. J. Agron.*,2: 11-12.
- Moldenhauer, K. A. K. and Gibbons, J. H. (2003). Rice morphology and development, in: C.W. Smith, R.H. Dilday (Eds.), Rice: Origin, History, Technology, and Production. John Wiley & Sons. Inc. New Jersey. pp. 103– 128.
- Moldenhauer, K. and Slaton, N. (2001). Rice growth and development. Rice production handbook. pp. 7-14.

- Mondal, B. K. and Roy, P. K. (1984). Effect of age of seedling and nitrogen level on the growth and yield of Mashuri. *Indian J. Pl. physiol.*,**27**(3): 303-306.
- More M. R., Pawar, L. G., Chavan, S. A, Chavan, P. G. and Misal, R. M. (2007).
 Effect of methods of raising seedlings and seedlings age and transplanting on growth and yield of rice. In: *System of rice intensification in India- Progress and Prospects*, (eds.). B., Gujja, Goud, V. V, Kumar, R. M., Rao, P. P., Prasad, C. S. and Shib, S. Second National Symposium, 3rd to 5th October 2007, Agartala, Tripura, India. 62-65 pp.
- Nandini, D. K. and Singh, I. A. (2000). Influence of seedling age and plant density on the performance of rice. *Oryza*. **37**(1): 99-100.
- Otenga, J. W. and Anna, R. (2003). Rice production in Africa through SRI, Senior research scientist, faculty of Agriculture University, Ghana, Accra. pp. 10-17.
- Pal, A. K and Mahunta, R. (2010). Effect of age of seedling and application of nitrogen on wet season rice. *Oryza*.47(3): 254-256.
- Panigrahi, T., Garnayak, L. M., Ghosh, M., Bastia, D. K. and Ghosh, D. C. (2014). Productivity and profitability of basmati rice varieties under SRI. Int. J. Bio. Stress Manag. 5(3): 333-339.
- Pasuquin, E., Lafarge, T. and Tubana, B. (2008). Transplanting young seedlings in irrigated Rice fields: Early and high tiller production enhanced grain yield. *Field Crops Res*, **105**(1-2): 141-155.
- Patel, J. R. (1999). Response of rice (*Oryza sativa* L.) to time transplanting, spacing and age of seedlings. *Indian J. Agron.*,44(2): 344-346.
- Patra, P. S. and Haque, S. (2011). Effect of seedling age on tillering pattern and yield of rice (Oryza sativa L.) under system of rice intensification. ARPN J. Agric. Bio. Sci.6 (11): 33-35.
- Pattar, P. S., Masthana, R. and Kuchanur, P. H. (2001). Yield and yield parameters of rice (*Oryza sativa* L.) as influenced by date of planting and age of seedlings. *Indian J. Agric. Sci.*,**71**(8): 521-522.

- Pattar, P. S., Masthana, R. and Kuchanur, P. H. (2001). Yield and yield parameters of rice (*Oryza sativa* L.) as influenced by date of planting and age of seedlings. *Indian J. Agric. Sci.*,**71**(8): 521-522
- Peng, S., Khush, G. S. and Cassman, K. G. (1994). Evolution of the new plantideotype for increased yield potential, in: K.G. Cassman (Ed.), Breaking the Yield Barrier, International Rice Research Institute, Philippines. pp. 5–20.
- Pingali, P. L., Hossain, M. and Gerpacio, R. V. (1997). The Asian rice bowls: The returning Crisis? CAB International, London and IRRI, MCPO box 3217. Makati 1271, Philippines.
- Porpavi, S., Anbumani, S., Sathiyabama, K. and Ravi, V. (2006). Evaluation of varietalperformance under SRI. In: National Symposium on System of Rice Intensification. Present Status -Future Prospects, Hyderabad Andhra Pradesh, Soil and water Management Research Institute, Kattuthottam, Thanjavur. pp. 613.
- Pramanik, K and Bera, A. K. (2013). Effect of seedling age and nitrogen fertilizer on growth, chlorophyll content, yield and economics of hybrid rice (Oryza sativa L.). *Int. J. Agron. PlantProd.*,4: 3489-3499.
- Rahman, A., Salam, M., Kader, M., Islam, M. and Perveen, S. (2020). Growth and yield of *Boro* rice (Oryza sativa L.) in response to crop establishment methods and varieties. *Arc. Agric. Environ. Sci.*, 5(2): 137-143.
- Rahman, M. R. and Bulbul, S.H. (2014). Effect of Alternate Wetting and Drying (AWD) Irrigation for *Boro* Rice Cultivation in Bangladesh. *Agric. Forest. Fish.* 3(2): 86.
- Rajesh, V. and Thanunathan, K. (2003). Effect of seedling age, number and spacing on yield and nutrient uptake of traditional Kambanchamba rice. *Madras Agric*. J. 90(1-3): 47-49.
- Randriamiharisoa, R. and Uphoff, N. (2002). Factorial trials evaluating the separate and combined effects of SRI practices, In: Assessments of the System of Rice Intensification (SRI): Proceedings of the International Conference, Sanya, China. pp. 143-147.

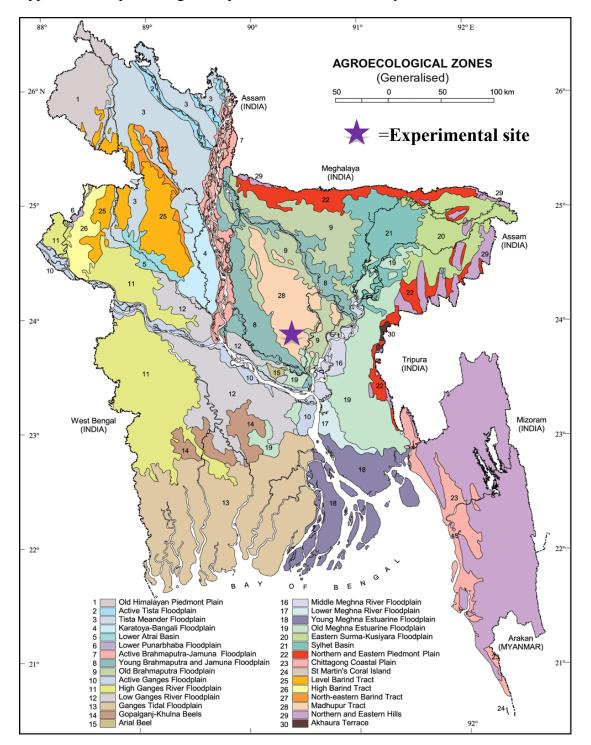
- Reuben, P., Katambara, Z., Kahimba, F. C. and Mahoo, H. F. (2016). Influence of Transplanting Age on Paddy Yield under the System of Rice Intensification. *Agric. Sci.*,7: 154-163.
- Sahu, K. C., Kariali, E. and Mohapatra, P. K. (2004). Tiller dominance in rice is dependent on assimilate concentration of the panicle during grain filling. *Indian J. plant Phy.* 9(4): 402-406.
- Sarkar, M. A. R., Paul, S. K. and Paul, U. (2017). Effect of water and weed management in *Boro*rice (cv. BRRI dhan28) in Bangladesh. *Archive. Agric. Environ. Sci.*, 2(4): 325–329.
- Sarker, M. H., Rahman, M. M., Yusouf, M. N., Kabir, M. M. M. and Alam, M. K. (2013).Effect of age of seedlings on growth and yield of two modern rice varieties during *Boro* season. *Intl. J. Bio. Res.* 15(6): 40-50.
- Sarwa, N., Maqsood, M., Wajid, S. A. and Haq, M. A. (2011). Impact of nursery seeding density, nitrogen, and seedling age on yield and yield attributes of fine rice. *Chilean J. Agric.Res.*, **71**(3): 343-349.
- Sarwar, N., Muhammad, M., Syed, A. W. and Muhammad A. H. (2011). Impact of nursery seeding density, Nitrogen and Seedling Age on Yield and Yield Attributes of Fine rice. *Chilean J. Agric. Res.* 71(3): 343-349.
- Shahidullah, S. M., Hanafi, M. M., Ashrafuzzaman, M., Ismail, M. R. and Salam, M.
 A. (2009). Tillering dynamics in aromatic rice genotypes. *Int. J Agric Biol.*11(5): 509-514.
- Shamsuddin, A. M., Islam, M. A. and Hossain, A. (1998). Comparative Studies on the Yield and Agronomic characters of nine Cultivars of Aus Rice. *Bangladesh J. Agril.*15(1): 121-124.
- Sharma, A. P. and Singh, S. P. (1994). Genotypic variation in photosynthesis and yield components in rice. *Indian J. Plant Physiol.*, **37**:188-189.

- Sharma, A. R. and Ghosh, A. (1998). Performance of direct sown and clonalpropagated transplanted rice (Oryza sativa) under semi-deep-water condition. *Indian J. Agric. Sci.*, 68(4): 347-351.
- Singh S. and Gangwar B. (1989). Comparative studies on production potentials in traditional tall and improved rice cultivars. J. Andaman Sci. Assoc., 5(1): 81-82.
- Singh, K. K., Shiv Y. K., Tomar, B. S., Singh J. N. and Singh, P. K. (2004). Effect of seedling Age on Seed Yield and Seed Quality Attributes in Rice (*Oryza sativa* L.) cv. Pusa Basmati-1. *Seed Res.*, 32(1): 5-8.
- Singh, K. K., Shiv Yadav, K., Tomar, B. S., Singh J. N. and Singh, P. K. (2004). Effect of seedling Age on Seed Yield and Seed Quality Attributes in Rice (*Oryza sativa* L.) cv. Pusa Basmati-1. Seed Res. ,32(1): 5-8.
- Singh, R. S. and Singh, S. B. (1998). Response of rice (Oryza sativa L.) to age of seedlings, and level and time of application of nitrogen under irrigated condition. *Indian J. Agron.*, 43: 632-635.
- Singh, S. P and Singh, S. B. (1998). Response of rice (*Oryza sativa* L.) to age of seedlings and level and time of application of nitrogen under irrigated condition. *Indian J. Agron.* 43(4): 632-635.
- Singh, V. P., Shankar, U. and Bora, P. (2007). Feasibility Study to support system of rice intensification (SRI). Retrieved 15th July, 2009.
- Sridevi, V. and Chellamuthu, V. (2007). Effect of system of rice intensification (SRI) practices on yield and yield attributes of rice,2ndNational Symposium on System of Rice Intensification. Progress and Prospects, Agartala, Tripura, India. pp. 74-75.
- Sultana, N., Hossain, M., Salam, M. and Rasul, S., 2020. Effect of Age of Seedling and Level of Nitrogen on the Growth and Yield of Transplant Aman Rice CV. Binadhan-15. Asian Plant Res. J., 6(4):75-85.

- Tari, D. B., Pirdashti, H., Nasiri, M., Gazanchian, A. and Hoseini, S. S. (2007). Determination of morphological characteristics affected by different agronomical treatments in rice (IR6874-3-2 Promising Line). Asian J. Plant Sci.,6(1): 61–65.
- Thanunathan, K. and Sivasubramanian, V. (2002). Age of seedling and crop management practices for high density (HD) grain in rice. *Crop Research.* 24: 421-424.
- Tyeb, A., Paul, S. K. and Samad, M. A. (2013). Performance of variety and spacing on the yield and yield contributing characters of transplanted aman rice. J. Agro. Environ.,7(1): 57-60.
- Ullah, S. S. Amin, R. A. K. M., Roy, T. S., Mandal, M. S. H. and Mehraj, H. (2016). Effect of nitrogen sources for spikelet sterility and yield of *Boro*rice varieties. 5(5): 614-622.
- Uphoff, N. (2002a). Questions and answers about the SRI for raising the productivity of land, labour and water. Cornell International Institute for Food, Agriculture and Development, Cornell University, Ithaca, NY, USA.
- USDA (United States Department of Agriculture). (2021). Foreign Agricultural Service, Bangladesh. pp. 1-2.
- Veeranna, G and Reddy, P. (2010). Studies on Standardization of spacing and Seedling age in rice (*Oryza sativa*) variety BPT-5204 for SRI cultivation. J. *Res. Ang.*, **38**(3&4): 23-27.
- Verheye, W. (2010). Soils, plant growth and crop production Vol. II. Growth and production of maize: Traditional low input cultivation. pp. 1-3.
- Virk, A., Farooq, M., Ahmad, A., Khaliq, T., Rehmani, M., Haider, F. and Ejaz, I. (2020). Effect of seedling age on growth and yield of fine rice cultivars under alternate wetting and drying system. J. Plant Nut.44(1): 1-15.

- Wang, F., Cheng, F. M. and Zhang, G. P. (2007). Difference in grain yield and quality among tillers in rice genotypes differing in tillering capacity. *Rice Sci.*, 14: 135-140.
- Wang, F., Cheng, F. M. and Zhang, G. P. (2007). Difference in grain yield and quality among tillers in rice genotypes differing in tillering capacity. *Rice Sci.*, 14(2): 135-140.
- Wang. Y., Ren, T., Lu, J. W., Ming, R., Li, P. F., Saddam, H., Cong, R. H. and Li, X. K. (2016). Heterogeneity in rice tillers yield associated with tillers formation and nitrogen fertilizer. *Agron. J.*, **108**:1717–1725.
- Yoshida, S. (1973). Effects of temperature on growth of the rice plant (*Oryza sativa* L.) in a controlled environment. *Soil Sci. Plant Nutr.*19: 299–310.
- Yoshida, S. (1981). Fundamentals of rice crop science. International Rice Research Institute, Los Baños, Laguna, Philippines. pp 269.
- Yoshii, M., Murakami, K. and Sato, T. (1998). Effect of age of rice (*Oryza sativa* cv. Mutsuyama-mii) seedlings on growth and yield in non-tillage/transplant systems. *Bull. Exptl. Farm Coll. Agric. Ehime Univ.*,19: 23-27.
- Yusuf, H. K. M. (1997). In: Report of the sustainable Food security Mission in Bangladesh (FAO, Rome), Dhaka. 1997.

APPENDICES



Appendix I. Map showing the experimental site under study

Appendix II. Characteristics of soil of experimental plot

Morphological features	Characteristics				
Location	Sher-e-Bangla Agricultural University				
	Agronomy research field, Dhaka				
AEZ	AEZ-28, Modhupur Tract				
General Soil Type	Shallow Red Brown Terrace Soil				
Land type	High land				
Soil series	Tejgaon				
Topography Fairly leveled					

A. Morphological characteristics of the experimental field

B. The initial physical and chemical characteristics of soil of the experimental site (0

- 15 cm depth)						
Physical characteristics						
Constituents	Percent					
Sand	26					
Silt	45					
Clay	29					
Textural class	Silty clay					
Chemical characteristics						
Soil characteristics	Value					
рН	5.6					
Organic carbon (%)	0.45					
Organic matter (%)	0.78					
Total nitrogen (%)	0.03					
Available P (ppm)	20.54					
Exchangeable K (mg/100 g soil)	0.10					

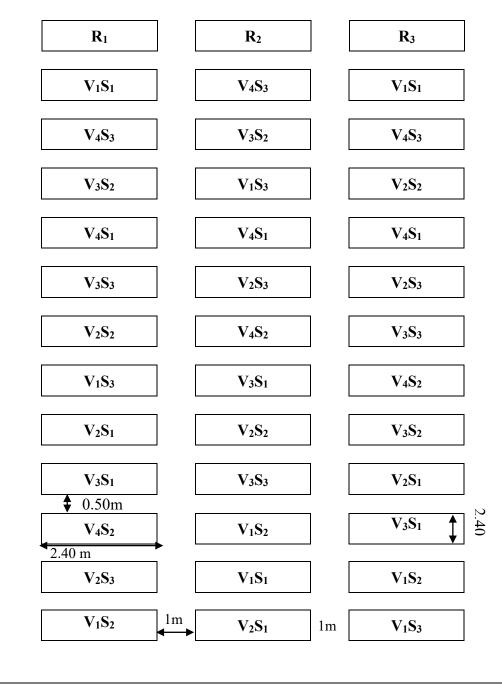
Appendix III.Monthly meteorological information during the period from
November-2019 to February 2020.

X X I		Air temperatu	$\operatorname{tre}(^{0}\mathrm{C})$	Relative humidity	Total
Year Month	Month	Maximum	Minimum	(%)	rainfall (mm)
2019	November	29.6	19.8	53	00
2019	December	28.8	19.1	47	00
	January	25.5	13.1	41	00
2020	February	25.9	14	34	7.7
2020	March	31.9	20.1	38	71
	April	33.7	23.9	74	168

(Source: Metrological Centre, Agargaon, Dhaka (Climate Division)

Appendix IV. Layout of the experimental field





Note:

Bororice varieties

V₁: BRRI dhan84 V₂: BRRI dhan88 V₃: BRRI dhan86 V₄: BRRI dhan89

Seedling age

- S_1 : 25 days
- S_2 : 35 days and
- S₃: 45 days old seedlings

Source	DF		Mean squ	uare of plan	t height at	
	DI	30 DAT	45 DAT	60 DAT	75 DAT	At harvest
Replication	2	2.083	6.333	4.083	7.000	7.000
Variety (V)	3	94.238*	192.463*	229.665*	314.780*	314.780*
Age (A)	2	225.430*	276.280*	444.838*	452.925*	452.925*
$V \times A$	6	4.340*	16.454*	40.770*	54.313*	54.313*
Error	22	4.356	11.788	8.538	14.273	14.273
Total	35					

Appendix V. Analysis of variance of the data of plant height of *Boro* rice different DAT

*: Significant at 0.05 level of probability

Appendix VI. Analysis of variance of the data of number of tillers hill⁻¹ of *Boro*rice different DAT

Source	DF	DF Mean square of number of tillers hill ⁻¹				-1
	DI	30 DAT	45 DAT	60 DAT	75 DAT	At harvest
Replication	2	0.03583	0.03694	0.0391	0.3611	0.6044
Variety (V)	3	2.83587*	4.40785*	45.7178*	48.2661*	41.2737*
Age (A)	2	3.90407*	8.07444*	43.6784*	92.2483*	32.9833*
$\mathbf{V} \times \mathbf{A}$	6	0.10014*	0.62979*	3.2380*	1.8094*	3.7990*
Error	22	0.03583	0.11876	0.2491	0.5732	0.3077
Total	35					

*: Significant at 0.05 level of probability

Appendix VII. Analysis of variance of the data of leaf area index of *Boro* rice different DAT

Source	DF	Mean square of leaf area index				
	Dr	30 DAT	45 DAT	60 DAT		
Replication	2	0.00106	0.00592	0.01403		
Variety (V)	3	0.03545*	0.23065*	0.63313*		
Age (A)	2	0.12617*	0.79931*	2.24059*		
$V \times A$	6	0.00503*	0.01837*	0.05210*		
Error	22	0.00086	0.00546	0.01331		
Total	35					

*: Significant at 0.05 level of probability

Appendix VIII. Analysis of variance of the data of dry matter weight hill⁻¹ of *Boro* rice different DAT

Source	ource DF			uare of plan	t height at	
	DF	30 DAT	45 DAT	60 DAT	75 DAT	At harvest
Replication	2	0.01701	0.1480	0.3508	0.8033	2.170
Variety (V)	3	0.56722*	5.7663*	15.8284*	21.8495*	61.879*
Age (A)	2	2.01880*	19.9828*	56.0147*	27.9354*	231.611*
$V \times A$	6	0.08040*	0.4593*	1.3025*	2.3507*	5.537*
Error	22	0.01374	0.1364	0.3327	0.7488	2.079
Total	35					

*: Significant at 0.05 level of probability

Appendix IX. Analysis of variance of the data of number of effective tillers, noneffective tillers hill⁻¹ and panicle length of *Boro* at harvest

Source		Mean square of				
Source	DF	No. of effective tillers hill ⁻¹ No. of non-effective tillers hill ⁻¹		Panicle length		
Replication	2	0.4897	0.0133	1.08333		
Variety (V)	3	95.1613*	11.7400*	7.90962*		
Age (A)	2	58.5971*	4.7356*	7.51397*		
$V \times A$	6	6.4480*	1.5264*	1.99238*		
Error	22	0.4272	0.0493	0.53788		
Total	35					

*: Significant at 0.05 level of probability

Appendix X. Analysis of variance of the data of number of filled grains, unfilled grains, total grains panicle⁻¹ and 1000 grains weight of *Boro* rice at harvest

		Mean square of					
Source	DF	No. of filled grains panicle ⁻¹	No. of unfilled grains panicle ⁻¹	No. of total grains panicle ⁻¹	1000 grains weight (g)		
Replication	2	18.86	2.3333	8.361	0.5437		
Variety (V)	3	957.51*	44.9295*	654.710*	62.5442*		
Age (A)	2	1088.68*	31.2954*	756.877*	31.6163*		
$\mathbf{V} \times \mathbf{A}$	6	48.66*	4.6439*	28.189*	1.1186*		
Error	22	17.04	1.2424	10.179	0.3552		
Total	35	1 0 1 1 1					

*: Significant at 0.05 level of probability

Appendix XI. Analysis of variance of the data of grains yield, straw yield,

biological yield and harvest index of Boro rice at harvest

Source		Mean square of				
	DF	Grains yield	Straw yield	Biological yield	Harvest index (%)	
Replication	2	0.03601	0.07084	0.1879	2.3333	
Variety (V)	3	3.78676*	0.78919*	8.0499*	25.9450*	
Age (A)	2	8.13409*	6.05152*	27.5857*	17.6139*	
V×A	6	0.19293*	0.17515*	0.6834*	0.7142*	
Error	22	0.04845	0.05087	0.1855	0.8788	
Total	35					

*: Significant at 0.05 level of probability