PROFITABILITY ANALYSIS OF DATE PALM MOLASSES COMMERCIALIZATION IN SELECTED PLACES OF JASHORE, BANGLADESH

MD. RAKIBUL HASAN



DEPARTMENT OF AGRICULTURAL STATISTICS SHER-E-BANGLA AGRICULTURAL UNIVERSITY DHAKA -1207

JUNE, 2021

PROFITABILITY ANALYSIS OF DATE PALM MOLASSES COMMERCIALIZATION IN SELECTED PLACES OF JASHORE, BANGLADESH

BY

MD. RAKIBUL HASAN REGISTRATION NO. 13-05699

A Thesis

Submitted to the Faculty of Agribusiness Management,

Sher-e-Bangla Agricultural University, Dhaka,

in partial fulfilment of the requirements

for the degree of

MASTER OF SCIENCE

IN

AGRICULTUTAL STATISTICS

SEMESTER: JANUARY - JUNE, 2021

Approved by:

Md. Abdul Latif

Professor
Department of Agricultural Statistics
Sher-e-Bangla Agricultural University
Dhaka-1207
Supervisor

Noor Md. Rahmatullah

Professor
Department of Agricultural Statistics
Sher-e-Bangla Agricultural University
Dhaka-1207
Co-Supervisor

7-16l-or Ahamad Daga

Zulfikar Ahamed Reza

Chairman

Examination Committee
Department of Agricultural Statistics
Sher-e-Bangla Agricultural University



DEPARTMENT OF AGRICULTURAL STATISTICS

Sher-e-Bangla Agricultural University, Sher-e-Bangla Nagar, Dhaka-1207.

Web: www.sau.edu.bd

CERTIFICATE

This is to certify that thesis entitled, "PROFITABILITY ANALYSIS OF DATE PALM MOLASSES COMMERCIALIZATION IN SELECTED PLACES OF JASHORE, BANGLADESH" submitted to the Faculty of Agribusiness Management, Sher-e-Bangla Agricultural University, Dhaka, in partial fulfillment of the requirements for the degree of MASTER OF SCIENCE in AGRICULTURAL STATISTICS, embodies the result of a piece of bona fide research work carried out by MD. RAKIBUL HASAN, Registration No. 13-05699 under my supervision and guidance. No part of the thesis has been submitted for any other degree or diploma.

I further certify that such help or source of information, as has been availed of during the course of this investigation has duly been acknowledged.

SHER-E-BANGLA AGRICULTURAL UNIVERS

Date:

Place: Dhaka, Bangladesh

Md. Abdul Latif

Professor
Department of Agricultural Statistics
Sher-e-Bangla Agricultural University
Dhaka-1207

Supervisor

Gratitude to my parents, siblings

and those beloved people

who are continue to mean so much to me

LIST OF ACRONYMS AND ABBREVIATIONS

AEZ Agro-Ecological Zone

BBS Bangladesh Bureau of Statistics

BDT Bangladeshi Taka

BCR Benefit Cost Ratio

DAE Department of Agricultural Extension

DAM Department of Agricultural Marketing

HVAPs High value Agricultural Products

SPSS Statistical Package for Social Science

UN United Nations

ACKNOWLEDGEMENTS

All acclamations are conveyed to the most magnanimous Allah, who empowered the

author to carry out thesis paper depicted on the theme "Profitability analysis of date

palm molasses commercialization in selected places of Jashore, Bangladesh" for the

program M.S. in department of Agricultural Statistics at Sher-e-Bangla Agricultural

University.

Now, the author would like to confer deep appreciation to his supervisor **Md. Abdul**

Latif, Professor, Department of Agricultural Statistics, Sher-e-Bangla Agricultural

University, for his enthusiastic supervision and constructive propositions all over the

study work and paper embellishment. Without his contextual outlines, this work

would never accomplish in time.

An immense respect to her Co-supervisor, Noor Md. Rahmatullah, Professor,

Department of Agricultural Statistics, Sher-e-Bangla Agricultural University, for his

eager direction and decisive suggestion to conduct the study task precisely.

The author is highly appreciative to **Zulfikar Ahamed Reza**, Chairman, department

of Agricultural Statistics as well as all cordial departmental officials for facile co-

operation during the novice period.

Additionally, the author acknowledges to the 75 household for their invaluable

assistance during data collection process without which it would not be sincere to

delineate this thesis.

Pen ultimately, earnest respect is not enough to expresses profound appreciation to

authors parents and siblings for their ever-ending blessings and supports.

Finally, the author mourned to those individuals who foregone their life in the

Corona pandemic. May Allah confer them celestial blisses in their burial lifetime.

June 2021

Md. Rakibul Hasan

iii

LIST OF CONTENTS

Chapter no.	. Title			
	LIST OF ACRONYMS AND ABBREVIATIONS			
	ACKNOWLEDGEMENTS			
	LIST OF CONTENTS			
	LIST OF TABLES			
	LIST OF FIGURES			
	LIST OF APPENDICES			
	AB	STRACT	x.	
CHAPTER 1	IN.	TRODUCTION		
	1.1	Background of the study	02	
	1.2	Research questions	03	
	1.3	Objective of this study	04	
	1.4	Justification of the study	04	
	1.5	Research framework	05	
CHAPTER 2	RE	VIEW OF LITERATURE		
	2.1	Signature heritage of Date Palm plant and molasses	07	
	2.2	Date palm molasses commercialization	08	
	2.3	Profitability and potentiality of Date palm molasses	11	
	2.4	Major perplexities in molasses production and marketing	12	
	2.5	Earlier study gaps	13	
CHAPTER 3	MA	ATERIALS AND METHODS		
	3.1	Contextual framework of the study	15	

	3.2	Study locations			16
	3.3	Sampling module and sample size			16
	3.4	Period of study			17
	3.5	Survey questionnaire arrangements Collection of data Processing of data			17
	3.6				18
	3.7				18
	3.8	Analytical technique		ue	18
		3.8.1	Descriptive analysis		18
		3.8.2	Functiona	ıl analysis	19
			3.8.2.1.	Hypothesis narration	19
			3.8.2.2.	Regression model setting up	19
	3.9	Measurement of independent variables			20
	3.10			and variability	22
	3.11			f research study	22
	3.12	Limitations in data collection			22
CHAPTER 4	RESULTS AND DISCUSSION				
	4.1	Socio-economic circumstances			24
	4.2	Impact on responded participants socio-economic position			28
	4.3	Comparative profitability analysis			29
	4.4	Factors affecting the molasses commercialization			30
	4.5 Perplexities confronted at molasses cultivation a marketing			onted at molasses cultivation and	32

	4.6	Discussion			
		4.7.1	Socio-economic context of household and vicinity	33	
		4.7.2	Welfare possessions of molasses household	34	
		4.7.3	Comparative profitability analysis between marginal and large-scale producer	34	
		4.7.4	Explanation of regression function estimated values	35	
		4.7.5.	Perplexities in molasses production and marketing	36	
CHAPTER 5	SU	UMMARY AND CONCLUSION			
	5.1	Summ	ary	39	
	5.2	Applic	able suggestions	40	
	5.3	Conclusion Limitation of the study			
	5.4				
	5.5	Pathwa	ays for further research	42	
	REFERENCES			43	
	APPENDICES				

LIST OF TABLES

Table	Title	Page
No.		No.
01.	Sampling structure of molasses households in the study area	17
02.	Age distribution of respondents in study area	24
03.	Earning source of respondents in study area	25
04.	Respondents household member and family labor source	26
05.	Women participation at molasses production activities	27
06.	Ways of marketing molasses	27
07.	Impact on food consumption, household and social security	28
08.	Comparative analysis of costs and returns of molasses production	29
09.	Estimated values of coefficient and related statistics of Cobb-	31
	Douglas production model	
10.	Perplexities during molasses cultivation and marketing activities	32

LIST OF FIGURES

Figure No.	Title	Page No.
01.	Flowchart of molasses commercialization	10
02.	Contextual framework of research study	15
03.	Survey locations at Jashore district	16

LIST OF APPENDICES

Appendix	Title	
No.		No.
I.	An English version of the interview questionnaire	47
II.	Notable photographs of the researcher during data collection	52
III.	Summary output of Cobb-Douglas production function analysis of molasses household revenue influenced by selected factors	54

PROFITABILITY ANALYSIS OF DATE PALM MOLASSES COMMERCIALIZATION IN SELECTED PLACES OF JASHORE, BANGLADESH

ABSTRACT

The objectives of this paper were to explore socio-economic profile and measure profitability analysis of date palm molasses producing households. Primary data collection was carried out at three upazila of Jashore district along with fifteen key queries. This research was based on field data purveyed from 75 households following purposive sampling technique. Cobb-Douglas production function was applied to determine the effects of premediated cost factors on molasses commercialization. Tapping tree contract, earthen sap pot, labor wage, firewood and marketing cost factors had significant impact on molasses turnover. Large scale production (BCR 2.21) was explored more profitable than marginal scale (BCR 1.88). The average market prices were attained BDT 232.93/kg (large scale) and BDT 219.90/kg (marginal scale). Almost 98% respondents privileged with nutritious food intake and had over 80% significant impact on livelihood and societal security. Finally, some perplexities were distinguished including adultrated molasses presence in market, lack of efficient artisans, theft plausibility and quality date palm saps shortage along with compatible suggestions to reincarnate such signature.

CHAPTER 01

INTRODUCTION

1.1. Background of the study

With the advent of winter, in Bangladesh, the land of cultural festive and foodie hospitality, date palm molasses appeared as blessing to all the classes in society. Molasses is an amorphous form of unrefined and non-distilled sugar prepared from the sap or the juice of plants that contains a considerable amount of sucrose or sugar. Moreover, it is immense sources vit B, Mg, K and Fe that relieves common ailments like cold and cough, boosts energy, restores healthy digestion (Rangaswami 1977, Parvin *et al.*, 2015). Khejur Gur (liquid date palm jaggery/molasses - made from boiling the sap from date palms) is one of the best delicious food items in Bengal during the wintertime (Purkait, 2019).

Every winter, gachis (date juice extractors) collect date juice, condense the juice by heating it and make date molasses (Hossen, 2021). Later, they sell that in the nearest markets or direct to final desired customers. It changes lots of households by making them solvent, bringing smiles on their faces. There are lot of date trees at the agrarian fields and roadsides in most of the southern region. Nowadays, many people nurture date trees commercially to meet the anticipated upward demand (Zaman, 2021).

Phoenix sylvestris also identified as silver date palm, sugar date palm or wild date palm, is a species of flowering plant in the palm family native to most of India, Sri Lanka, Myanmar and Bangladesh (USDA, 2020). ranges from 4 to 15 m in height and 40 cm in diameter and soil requirement pH 6-8 (Riffle and Craft, 2003)

A date tree gives juice, cooking materials, molasses and other products mostly at 7-14 years (Halim *et al.*, 2008). Male trees give more saps than female trees. A household may meet its annual family needs with getting profit doing the seasonal

molasses business. Hajong *et al.* (2016) found that 100 liters of saps could produce 16.67 kg of molasses or 15 kg of patali. In addition, Khatun *et al.* (2011) explored several places and found BCR 3.00 on average with no need of extra care of the trees (Zaman, 2021). Therefore, a decent profit margin was observed in molasses manufacturing (Sanoy, 2009).

Due to such a promising economic point of assessment, households are more enthusing in this heritage decision based on the several economic as well as nutritional livelihood factors (Hajong *et al.*, 2016; Halim *et al.*, 2008; Khatun *et al.*, 2011; Sanjoy, 2009; Zaman, 2021). Thus, an effort has been made to study some of key economic factors such tapping tree contract cost, firewood and inflaming accessories cost, artisans cost, earthen pot/pitcher cost and marketing cost that stimulate the household revenue in detail. However, this signature task confronts some perplexities that interrupt to attain a broad range and sustainable conclusion (Dharmaraj and Selvamariammal, 2019; Pareek, 2015; Seraj, 2017)

1.2. Research questions

A good research question locates the entire research task focused, relevant and feasible. Following explicit and rational questions are demonstrated to conduct the current study.

- a. What living standard do the study area molasses producers belong to?
- b. Which factors influence up to what level in the producer revenue generation?
- c. Which perplexities appear more and how enhance production range?

This paper is structured with a chronological step to depict the current queries with pertinent and rational scenarios.

1.3. Objectives of the study

Keeping view above viewpoints, the current study makes an effort to illustrate the ensuing objectives in accordance with the study queries:

- a. To explore the socio-economic profile of molasses producer households;
- b. To observe the factor's influence on producers' revenue;
- c. To find out the perplexities and applicable suggestions at the root level.

1.4. Justification of the study

Diversified seasons and multi facet festivals make Bangladesh to experience varietal sweet and cake at household level all the year round. Additionally, different roadside stall and well-decorated restaurant had been aroused to keep pace with escalating customer demand. Due to traditional flavor preference and health concern issues, rural signature date saps molasses has obtained a level of luster again. This entails date palm tree hub households are making effort to meet the demand fruitfully. However, several production and marketing level constraint make situation worsen. Moreover, molasses production cannot match up the minimum cost with the maximum revenue and this leads adverse condition for the marginal level. This notion procreates the current research theme to explore the cabalistic factors associated with producer revenue so that overall expenditure depiction can be plausible along with profit margin measurement. Furthermore, such profitability analysis was hardly found that interpret the socio-economic content of this signature substance. Finally, the outcomes outlined from this exploration are anticipated to be expedient to the academic researchers and extension policy makers to promote strategies and approaches for effective expansion actions.

1.5. Research framework

This study comprises five major chapters. At first, Chapter 1 demonstrates the elementary info on current study. Next, previous study and exploration outcome as well as deficiencies are portrayed in the chapter 2 section. Following that materials and methods (chapter 3) leads pathway of the entire study comprising with sampling and data collection techniques, regression model installation, study reliability and ethics. Chapter 4 depicts the result and discussion of present exploration. Finally, chapter 5, the conclusion and summary will cover up the entire research and depict the key findings. Furthermore, compatible suggestions, study limitations and scope for farther research will be delineated.

CHAPTER 02

REVIEW OF LITERATURE

Attempts had been furnished to compile secondary data for constructing an inclusive literature review from several sources keeping apposite with study purposes.

2.1. Signature heritage of Date Palm plant and molasses

Winter in Bengal generally appeared as foggy quiescent morning. In village, people from all ages gather together to ignited firewood having rural cake on to their platelet. A bit on the cake containing raw saps or molasses made by the mothers' hand in the parky morning is amusing.

From ancient time period, Bengal province was glorified with date palm juice or molasses for diurnal consumption (Purkait, 2019). Famous philologist Panini was astonished at molasses tradition and Bengal hospitalities and his writings 'Gurasha auang desho goura' was the first black and white clue of molasses heritage at 4th century BC (Bhowmik, 2020). However, date palm plant and molasses were popularized on early 19th centuries when British empire this to the outer nations (Banerjee and Khan, 2021).

Phoenix sylvestris also known as silver date palm, Indian date, sugar date palm or wild date palm, is a species of flowering plant in the palm family native to southern Pakistan, most of India, Sri Lanka, Nepal, Bhutan, Myanmar and Bangladesh (USDA, 2020). ranges from 4 to 15 m in height and 40 cm in diameter and soil requirement pH 6-8 (Riffle and Craft, 2003).

In Bangladesh, date plants are easily found at river or canal embankment, road side, agrarian land corner, homestead yard or someone's orchard (Halim et al., 2008). Tapping of the palms for sap production starts from mid-October and continues to

mid-March (Halim *et al.*, 2008). Usually palms of more than 5 years are selected for tapping and tapping initiated with a skillful operation. Soften portion was cut by sharpen knife and earthen pot/pitcher was placed for containing exudate. After harvesting saps, this juice was further processed and entailed in lucrative molasses.

According to the type of molasses, this molasses is divided into Jhola molasses, Danagur, Pataligur and Chitagur (Hossen, 2021). This molasses is used to make a variety of traditional cakes or dishes in our country which are incomparable in taste and smell. Some of the foods are vapa pitha, payes, kheer, dudhchitui pitha, dudhpuli pitha, palm pitha, molasses jilapi, semai, shorbat, molasses tea. However, the best food made with this molasses in Bangladesh is steamed cake (Hossen, 2021). In addition, in the winter, a small bhapa pitha shop is set up in the alleys of the city from where the people of the city also satisfy their cravings.

With rapid population growth and significant health concern issue arouse, date palm molasses superseded the concurrent sugarcane molasses (Khatun *et al*, 2011). Molasses date palm (1 g) contains 660 milligram of sugar, 10 milligram of protein, 10 milligram of fat and 790 milligrams of carbohydrate (Alanazi, 2010). Furthermore, natural sugar content has nutritional value than industrial processed sugar.

Therefore, traditional flavor preference and health concern issues arose, rural signature date saps molasses had obtained a new level of luster & commercialization of date palm plant as well as molasses incarnated (Alanazi, 2010; Halim *et al.*, 2008; Hossen, 2021; Khatun *et al.*, 2011; Riffle and Craft, 2003)

2.2. Date palm molasses commercialization

To meet the market demand traditional molasses producing pattern has turned into commercial form. Several traditional marginal scale producers were submerged and distinguished large scale household exposed. As urban dwellers enlisted such signature substance in their diurnal winter consumption, commercialization of date palm saps as well as molasses had acquired the vanquished throne again. A seven steps molasses production and marketing are portrayed underneath:

Step 1: At first molasses producer came into agreement with the date palm tree. Agreement may be on direct advanced seasonal payment, or dividing the harvested raw saps in premediated proportional rate, or providing finished molasses up to a predetermined figure to the tree owner. However, molasses producing households got privileged if they have own date palm orchard. Agreement had done before the month of winter season appeared.

Step 2: The leaves and stalks at the very top of the tree stem are cleaned towards the end of Agrahayan before collecting the sap (Hossen, 2021). In the cleaned part, small holes are made and bamboo pipes are buried hoping the saps can come out in the tube. Then, hanging earthen pot/pitchers were placed to contain the exuded saps overnight at daybreak (Salam, 2019).

Step 3: Saps collectors, locally known as Gachi (artisans) were employed to harvest raw saps and bring that signature juice towards molasses producing household yard (Rana *et al.* 2009). Meanwhile, household initiated their activities (including washing boiling and condensing substances, firewood ignition) since early morning.

Step 1: Tapping contract with the tree owner for saps collection

Step 2: Hanging pot/pitcher on date palm tree for holding exuded saps

Step 3: Saps collection and fetching that at household yard for further steaming

Step 4: Streaming up to a required condenses level

Step 5: Pouring the condensed saps in to premediated frame and keeping several hours

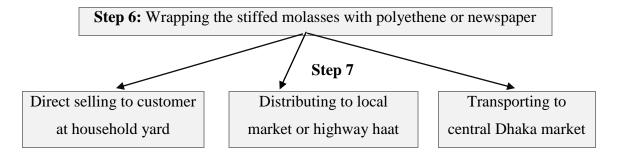


Figure 01: Flowchart of molasses commercialization inside national border (researchers own portrait) (Sources: Hossen, 2021; Purkait, 2019; Salam, 2019)

Step 4: Steaming activities were done up to late morning. Water colored raw saps turned into golden reddish condensed item. Sometimes, additional aroma flavor ingredients such as cardamom, sesame, cattle milk, bay leaves powder). For achieving more stiffed molasses, crumble sugar was mixed.

Step 5: After aforementioned boiling, condensed juice was churned and poured into several frame/molds and kept aside for at least 4-5 hours. Entire frame/molds were covered with thin cotton cloth to prevent undesired dust entrance.

Step 6: Wrapping the stiffed molasses with polyethene or newspaper depending on marketing nature. Otherwise, produced molasses were preserved into clay vessels with a traditional method for several days before marketing.

Step 7: Three major ways for molasses marketing done by household. They had to distribute their molasses to the local market but preferred to transport central Dhaka market for earning more value. Sometimes, visitors from several distinguished places often arrived at household yard and purchased to their desired requirements.

These are the common scenarios of every winter morning in the explored area. As more promotion expanded, the sale range enriched.

2.3. Profitability of Date palm molasses

Producing molasses with date juice has become a fortune changer for many households and also a significantly infusing dynamism in the rural economy. It created income opportunities for numerous households during the lean period of agriculture in this country.

Antecedently, **Hajong** *et al.* (2016) found that 100 liters of juice could produce 16.67 kg of molasses or 15 kg of patali in Magura and Jashore. Saps harvest was highest 250 liters in a season and at least BDT 150 per kg finished molasses could be earned at grass root level (**Islam and Miah, 2004**). This study also portrayed four key agents including farmer, processor, bepari and retailer in processing and marketing of date palm juice and molasses (Hajong *et al.* 2016).

Additionally, **Halim** *et al.* (2008) explored that palms 7-14 years old growing in the agricultural fields and ails produced most sap (2.5 liter, on average each night). The large-scale producer earned the highest average seasonal income (over 38 thousand BDT) from the date palm products, however the relative contribution to income from palm products was the highest (78%) among the marginal producers.

Meanwhile, **Khatun** *et al.* (2011) connoted that about 6.5 liters raw saps contributed 1 kg molasses. Date palm molasses production entailed 88% IRR with undiscounted benefit-cost ratio 3.00.

Besides, **Sanjoy** (**2009**) found selling price over BDT 135 per kilogram molasses at producer level whereby it costed about BDT 90 per kilogram. A good profit margin was observed in molasses manufacturing.

Furthermore, **Zaman** (2021) explored that country produced around 20,000 tons of date molasses in each year. Household could produce 20 to 25 kg of molasses from a single date tree in a season and earn BDT 2,000-3,000 from a tree with no need of extra care of the trees.

Therefore, aforementioned studies established that the seasonal income of the producers from date palm husbandry was a significant portion of their mean annual income and played an important role in the livelihoods in southwestern rural Bangladesh (Hajong *et al.*, 2016; Halim *et al.*, 2008; Khatun *et al.*, 2011; Sanjoy, 2009; Zaman, 2021)

2.4. Major perplexities in molasses production and marketing

Major barriers were identified including stealing outbreak, lack of quality saps, lack of gachi and efficient artisan, plausible contamination of dust and bat saliva (Pareek, 2015). Seraj (2017) explored two additional problems of adulterated molasses presence at market and lack of respective authority supervision. Furthermore, Dharmaraj and Selvamariammal (2019) put more emphasis on promotional as well as feasible advanced training deficiency and environmental stress aspects.

2.5. Earlier study gaps

Frequent comprehensive evidence and significant researches had been observed to estimate date palm molasses profitability in response to vicinity. However, cumulative studies were found absent that expressed the aforementioned contextual factors behind molasses revenue generation. Therefore, an effort has been made to study the predominant factors that influence the molasses household revenue. On the contrary, concurrent restraints need to be depicted with time compatible actions to reach on effective resource utilization.

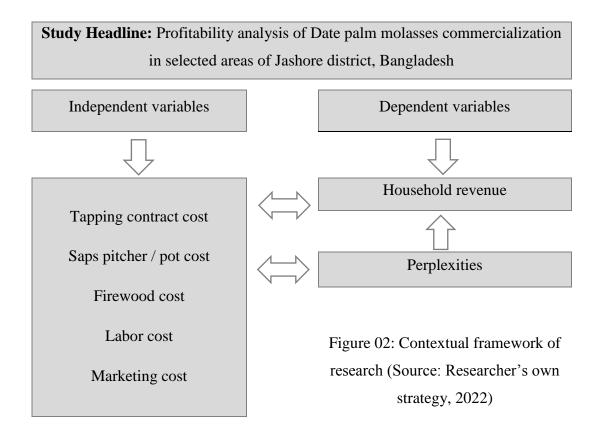
CHAPTER 03

MATERIALS AND METHODS

Methodology is the blood vein and artery of any study. Therefore, methodology along with facile informative questionnaire (including most of the quantitative data) has performed the role of pathway for this inclusive study. The methods and materials tracked in pointing this research are being described underneath:

3.1. Contextual framework of the Study

In methodological study, selection and reckon of variables is a key task. The contextual framework of Rosenberg and Hoveland (1960) was trailed while establishing layout for the dependent and independent variables which is exposed in Figure 02. This present study is attempted to focus on two scenarios: the first, the exclusive factors influencing producer revenue and benefits as well as constraints confronted due to such cultivation.



3.2. Study locations

The study was operated in three several upazila of Jashore district. The explored areas belong to the AEZ of 'High Ganges River Floodplain'. This district is located at 88°40′ to 89°50′ E and 22°47′ to 23°47′ N (Siddiqui, 2011). In this study region almost 40% of the working population is involved in agriculture (BBS 2020).

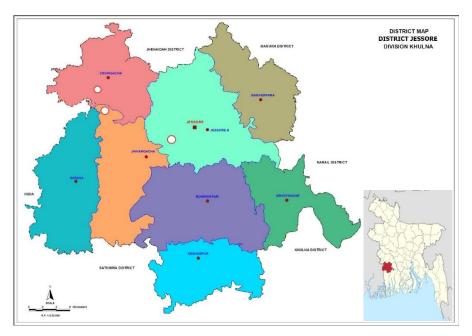


Figure 03: Survey locations at Jashore districts (Signified with inner white and bold red colored circumference)

Antecendently, Das *et al.* (2010) conducted research work on past and present scenario of date palm cultivation, its profitability and socio-economic characteristics of date palm's farmer in Jessore district. Therefore, this survey area is selected for exploring present situation after a long decade.

3.3. Sampling Module and Sample Size

A two-stage purposive sampling design was trailed to accumulate sample respondents for this study. At the initiative stage, three adjacent upazila (including Jhikorgacha, Sadar, Chougacha) were carefully chosen.

After that, one union was selected from each upazila for detailed data collection. Ganganandapur from Jhikorgacha, Chanchra from Sadar and Hakimpur from Chougacha. Finally, a total of 35 households including at least 10 from each union were purposively chosen for interview in terms of data convenience as well as expediency and logistic facilitation.

Table 01: Sampling structure of molasses households in the study area

Upazila	Union	No of each	In total	
T P	0	Large scale	Marginal scale	
Chougacha	Hakimpur	12	13	25
Jhikorgacha	Ganganandapur	10	15	25
Sadar	Chanchra	8	17	25

(Source: Field study, 2022)

3.4. **Period of Study**

Precise time management allows the researcher to attain the research efficiency (Chase *et al.* 2012). Thus, a specific time schedule was considered to accumulate the pertinent info. The data collection period was December 2021 to January 2022.

3.5. Preparation of Survey questionnaire

A set of multi-dimensional premeditated sample survey was composed to collect fixed schemed information following with the objectives of the study. Close-ended enquiries were enquired according to the survey strategy. The necessary alterations were well-appointed for a decisive survey nature.

3.6. Collection of Data

The elementary data were assembled by face-to-face interviewing the respondents according to survey nature. It was troublesome to gather detailed data since most of the growers did not retain any annals of their diurnal activities in black and white. Some refused to expose all the hidden fact as well as overstated about own selves. To overcome such tangles, all practical efforts were applied by the researcher to settle info collection accuracy. Before the interview initiation, each respondent was clarified about the purpose of researchers' Master's study project.

3.7. Processing of Data

Activities were applied during the data collection period to lessen the plausible errors. The composed data were manually reviewed. Data were transferred into tabular form to meet the study's objectives. After that, data was provided and analyzed in computer with the help of Statistical Package for Social Science (SPSS) software. After obligatory checking data was converted into international standard worldwide units including kilogram, BDT.

3.8. Analytical Technique

3.8.1. **Descriptive analysis**

Tabular and graphical approaches were often used to depict socio-economic profile of the household and to depict the profitability of molasses along with incurred cost.

Technique and strategies were followed with SPSS software inputting the revenue, cost, gross margin and net farm profit for the estimation of profitability of molasses production. The gross margin model is expressed as:

GM = TR - TVC

Where, GM = Gross Margin; TR = Total Return; and TVC = Total Variable Cost.

After this, the BCR was assessed as a ratio of gross revenue and gross variable cost.

The formula of calculating BCR (undiscounted) is shown below:

Benefit Cost Ratio = Total return / Total variable cost

3.8.2. Functional technique

3.8.2.1. Hypothesis narration

Research need to have hypothesis for conceding the significance.

Null hypothesis, H_o = Multi-dimensional incurred cost had no influence on molasses gross return/output,

Alternative hypothesis, H_1 = Multi-dimensional incurred cost had significant level influence on molasses gross return.

3.8.2.2. Regression model fitting

A technical concept of Cobb-Douglas production function may be applied to weigh the factors affecting the level of revenue outcome. The specification of the Cobb-Douglas production arrangement for molasses production was as follows:

$$Y = \alpha X_1^{\beta 1} X_2^{\beta 2} X_3^{\beta 3} X_4^{\beta 4} X_5^{\beta 5}$$

By taking natural log in every sides, the Cobb-Douglas production function was transformed into the undermentioned form since it would be solved by the ordinary least squares (OLS) method.

$\ln Y = \ln \alpha + \beta_1 \ln X_1 + \beta_2 \ln X_2 + \beta_3 \ln X_3 + \beta_4 \ln X_4 + \beta_5 \ln X_5 + e$

Where, Y = Gross income (BDT per kilogram molasses)

 $X_1 = \text{Cost of tapping tree contract (BDT per kilogram molasses)}$

 $X_2 = \text{Cost of saps pitcher / pot (BDT per kilogram molasses)}$

 $X_3 = \text{Cost of human labor (BDT per kilogram molasses)}$

 X_4 = Cost of firewood (BDT per kilogram molasses)

 X_5 = Cost of marketing (BDT per kilogram molasses)

 α = Intercept

 β_1, β_2 ----- β_5 = Regression coefficients of the respective variables to be estimated

e = Random error

3.9. Measurement of independent variables

Independent variables under this study were five selected factors, featuring by cost of tapping tree contract, cost of pitcher / pot, cost of firewood, cost of human labor and cost of marketing.

3.9.1. Cost of tapping tree contract

Tapping tree contract may be done in four major ways including direct contracted money, proportional distribution of saps, pre-defined molasses contract and tapping saps from own tree. First one requires advanced cash money, following twos depend on the production level and final one need no obligatory money. All the aforementioned methods transactions will be converted into existed market value in Bangladeshi Taka for facile calculation.

3.9.2. Cost of saps pitcher / pot

It mainly depends on the number of tapping date palm trees. At the first sight, such type cost seems fixed cost but it acts as variable for sometimes. Due to prevalence of steal, breakdown of clay pitcher or some unavoidable reasons, household requires to arrange new ones in the middle of that saps collecting season. Pot/pitcher price needs to be symmetrical with the existed market price.

3.9.3. Cost of human labor

Human labor is consisted of two major division including gachi (saps collector from tree) cost and condensing, mold &wrapping labor cost. Total daily labor cost dividing by daily production level will generate the human labor cost per unit produced molasses.

3.9.4. Cost of firewood

Depending on the degree on production bulkiness, firewood including dry date palm leaves, jute sticks, chopping wood mainly. Firewood price per kg molasses can be reckoned with total required firewood dividing by total molasses produced per day.

3.9.5. Cost of marketing

It is the entire package of sorting and wrapping labor cost, polyethene or paper cost, transportation or delivery cost, promotional activity cost and finally communication (mobile) cost. Summation of aforementioned costs will be further divided by the marketed / sold molasses per day to compute per kilogram molasses marketing cost.

3.10. Study reliability and variability

This exploration was 75 farmers oriented; twenty-five from each three upazila. Market survey as well as discussion with community dwellers were made for precise assessment. Information purveyed from these later two sources were 90% similar the collected data from farmers. Therefore, data accuracy and reliability can be legitimately ensured.

3.11. Ethical alertness of research survey

Appointments were done before farmer interviews and each respondent was well informed about the nature and purpose of the study. No overstated or misleading questions were inquired which might disrupt the confidentiality or privacy aspects. Transparent replies were chronicled and producers' consent were occupied.

3.12. Limitations in data collection

The primary constraints were the time boundary. Additionally, ceaseless exploration was not plausible during Covid-19 pandemic situation. Furthermore, unexpected interference from the side-talkers while collecting data from the target entities.

CHAPTER 04

RESULTS AND DISCUSSION

This chapter consists of the socio-economic context, existing production status comparing with previous time period, impact on respondents' socio-economic position, benefit cost analysis of molasses, opportunities as well as constraints behind this crop cultivation pattern.

4.1. Socio-economic context

The socio-economic outline is crucial to have an inclusive idea about the existing household performances. Therefore, info concerning respondents age structure, occupation nature, family size with family labor support, degree of women participation, marketing range were recorded as deliberated below:

4.1.1 **Age distribution**

Head of the households (61.3%) were in the age group between 31 to 50 years followed by the age group above 50 years (26.7). Very tiny percent was 12% under the age group less than 30 years (Table 02). Apathy of young generation may extinguish such seasonal signature in future.

Table 02: Age distribution of respondents in study area

		Responde	ed househ	old heads	
Categories (years)	Chougacha	Jhikorgacha	Sadar	Total	% in total
Young aged (up to 30)	3	3	3	9	12
Middle aged (31-50)	14	17	15	46	61.3
Old (above 50)	8	5	7	20	26.7

(Source: Field study, 2022)

4.1.2. Occupation nature

Considering their household revenue sources, the respondents were classified into several sorts: agriculture, grocery store, day labor, transport service provider, remittance privileged, desk job (public/private), apprentice and other earning sources. Table data revealed that the highest proportion of the respondent (34.7%) were attached with grocery or stationary or petty business while second highest respondents (32%) had income from agriculture solely. However, remaining one third had relevance with day labor ship, transport service, remittance privilege, official job and institutional apprentice.

Table 03: Earning source of responded participants in study area

		Respoi	nded hous	seholds	
Categories	Chougacha	Jhikorgacha	Sadar	Total	% in Total
Agriculture	5	7	12	24	32.0
Grocery or stationary store	10	9	7	26	34.7
Day labor ship	3	0	2	5	6.7
Transport service provider	2	3	2	7	9.3
Remittance privileged	2	2	1	5	6.7
Desk official job (public/private)	1	3	1	5	6.7
Institutional apprentice	2	1	0	3	4.0

(Source: Field survey, 2022)

4.1.3. Family size and family labor availability

The normal family size comprises 5.13 members per family, which is higher than national statistics (4.7) (BBS, 2020). More than half of the household members assisted in this molasses production directly or indirectly.

Table 04: Respondents household members and family labor sources

	Responded households				% in labor
Categories	Chougacha	Jhikorgacha	Sadar	Mean	respect to family members
Family members	4.9	5.3	5.2	5.13	
Active earning member	2.5	2.16	2.2	2.28	53
Available family labor for molasses	2.84	2.76	2.64	2.75	

(Source: Field study, 2022)

4.1.4. Women participation/assistance

Females participation was found significantly in labor sources under the survey zones. Overall medium level participation rate was higher (42.7%) in this area. High women assistance feasibility depicted less labor cost in other sense and met up SDG target five (gender proportionality) ultimately. As family women were good at household chores, they could support the male by inflaming and condensing syrups, packetizing. Due to village social as well as religious value, a little presence of women was explored in the market. Household women participations made a handsome turnover by minimizing the artisan's expenditure.

Table 05: Women participation at molasses production activities

		Respo	nded hous	eholds	
Categories (score)	Chougacha	Jhikorgacha	Sadar	Total	% in total
Low participation (< 3)	3	4	4	11	14.7
Medium participation (3-4)	11	10	11	32	42.7
High participation (> 4)	11	11	10	32	42.7

(Source: Field survey, 2022)

4.1.5. Marketing range

It signifies the marketing feasibility of molasses sale. Households followed several ways to reach the market.

Table 06: Ways of marketing molasses

		Respo	onded prod	lucers	
Marketing locations	Chougacha	Jhikorgacha	Sadar	Total	% in total
Household yard	6	2	5	13	17.3
Contractual production	3	12	4	19	25.3
Local market	9	7	8	24	32
Haat / highway market	3	3	5	11	14.7
Direct to central Dhaka market	4	1	3	8	10.7

(Source: Field survey, 2022)

Most of the productions (about one-third time) were sold through local markets. However, currently contractual sale (pre-order) is more popular (25.3%) and cashes out more. ICT cognizant household now moved onto Dhaka market delivery.

4.2. Impact on responded participants socio-economic position

Date palm molasses has made notable impact to many of the respondent households in this explored area. Survey outcomes exposed that 98.7% respondent household consumed some extent on nutritious food consumption (Table 07) during molasses production time period. More than 80% households attained infrastructure development. Moreover, 85.3% respondents had their recreation and societal security conveniences. Meanwhile, over fifty percent of entire respondents were engaged with social influential or voluntary community/organization.

Table 07: Impact on food consumption, household and social security

Categories	% of 1	All areas		
Categories	Chougacha	Jhikorgacha	Sadar	An areas
Nutritious food intake increase	100	96	100	98.7
Infrastructure upgrading	76	80	88	81.3
Recreation and societal security	92	74	90	85.3
Social community engagement	64	40	56	53.3

(Source: Field survey, 2022)

4.3. Comparative profitability analysis

Participants were enquired about their variable as well as fixed cost and gross return.

Both cost and return are brought under consideration to measure the BCR.

The cost of molasses commercialization varies depending on plant contract nature, availability of firewood, efficient artisans and marketing feasibility mainly. Tables showed the rational cost distribution at different household level along with revenue.

Table 08: Comparative analysis of costs and returns of molasses production

F	Particulars (per kilogram)	Large scale producer	Marginal scale producer
A.	Gross return (Marketable molasses)	232.93	219.90
В.	Fixed cost		
	Saps tapping contract	33.57	36.77
	Saps pitcher / pot	1.62	1.46
	Saps condensing materials,		
	mold and accessories, weight machine	4.95	8.41
	Total =	40.14	46.64
C.	Variable cost		
C.1.	Production cost		
	Firewood	26.06	27.37

P	articulars (per kilogram)	Large scale producer	Marginal scale producer
	Labor cost	36.45	39.82
C.2.	Marketing cost	2.83	3.91
	Total (C.1. + C.2.)	65.34	71.7
D.	Total cost	105.48	117.74
E.	Gross margin (A-C)	167.59	148.2
F.	Net profit (A-D)	127.48	102.16
G.	BCR (total cost)	2.21	1.88

(Source: Field survey, 2022)

Pointedly, both large and marginal scale household confronted profit margin. However, first one superseded later in terms of BCR measurement.

4.4. Factors affecting the molasses production

Cobb-Douglas production function was recognized to evaluate the variable significance as well as relevance level.

The statistical significance of the test was found in the 'P-value' column in the model (Table-09).

Cost of saps tapping contract (X_1) was found positive association representing 1.101 at 1 percent significant level for molasses production. It implies that 1 percent increase in the cost of plant tapping, keeping other factors constant, would increase gross revenue by 1.101 percent.

Table 09: Estimated values of coefficient of Cobb-Douglas production model

Explanatory variables	Estimated coefficient	P-Value
Intercept	-2.066	.001
Cost of saps tapping contract (X ₁)	1.101	.001
Cost of saps pitcher/pot (X ₂)	-0.182	.001
Cost of human labor (X ₃)	-0.288	.032
Cost of firewood (X ₄)	.633	.003
Cost of marketing and promotion (X ₅)	.155	.002
Adjusted R ²	0.953	
F-Value	278.852	

(Source: Field survey, 2022)

Meanwhile, earthen saps pot cost coefficient (X_2) was also found non-positive (-0.182). It depicts that 1% more cost addition would decline gross revenue by 18.2% keeping another factor cost constant.

In addition, the regression coefficient of labor cost ($X_3 = -0.288$) was negative but significant for molasses revenue. It implies the 1 percent increase in the human labor cost, keeping other factors constant, would cut gross returns by 0.288 percent.

Cost of firewood (X_4) had a positive liaison with molasses output revenue. Estimated coefficient of firewood was 5 percent significant with value 0.633. It implies that 1 percent increase in the cost of labor as additional expenditure, remaining other factors constant, would increase gross returns by 0.633 percent.

Finally, marketing and promotion cost (X_5) was found positive impact on molasses output. Estimated co-efficient 0.155 indicated that 1 percent rise in the cost of

marketing and promotion for molasses commercialization, remaining other factors constant, would increase gross returns by 0.155 percent.

The adjusted R² for molasses commercialization was found to be 0.953 which indicated that about 95.3 percent of the variations of the output were described by the explanatory variables included in the model. Meanwhile, The F-value for the molasses production was measured at 278.852 which were highly significant at 1 percent level. It means that the explanatory variables included in the model were vital for interpreting the variation in gross revenue of molasses manufacturing.

4.5. Perplexities confronted at molasses production and marketing

Molasses production evidenced a spring for root level individuals, but this group people confront most of trauma. The crucial complications were adulterated molasses presence in market (92%) and lack of gachi / efficient labor (78.7%) and stealing plausibility (76%). Furthermore, asymmetrical cost & revenue (70%), lack of quality saps (37.3%) and market infeasibility (26.7%) were also cited at household levels.

Table 10: Perplexities confronted at molasses production and marketing activities

Particulars	% of part	All		
Particulars	Chougacha	Jhikorgacha	Sadar	areas
Lack of quality saps	36	36	40	37.3
Stealing possibility	72	68	88	76
Lack of gachi / efficient labor	80	84	72	78.7
Lack of marketing feasibility	20	40	20	26.7

Particulars	% of participants responded			All
Tartediais	Chougacha	Jhikorgacha	Sadar	areas
Asymmetrical cost & revenue	64	78	68	70
Adulterated molasses presence in market	96	88	92	92

(Source: Field survey, 2022)

4.7. Discussions

4.7.1. Socio-economic context of household and vicinity

Study found active age group ranged 31-50 years majorly up to 61.3% followed by the age group over 50 years. Research also revealed that the highest proportion of the respondent (34.7%) were involved with grocery or stationary or petty business while subsequent highest respondents (32%) had income from agriculture solely. The average family size comprises 5.13 members per family in which more than half number of the household members assisted in this molasses production directly or indirectly.

Women participation was found medium level regularly about 42%. High women involvement feasibility depicted less labor cost and met up SDG target five ultimately.

Producer units under survey location had entrée to local market most of time (32%). One-fourth of entire producer community had pre-contractual scope. About 17.3% of household found convenience to sale their product at their house yard.

4.7.2. Welfare progression molasses household

After linked with molasses commercialization, almost 98% household confronted a significant nutrition advantage and most of them led a reformed life with three-time meals a day during molasses seasonal period. More than 81% farmers upgraded household and about 85% progressed in recreational as well as educational level. In addition, over 53% household were accustomed with societal organizations.

4.7.3. Comparative profitability analysis between marginal and large-scale producer

Human labor, tree tapping and firewood were the most expensive inputs in the production molasses. Together these formulate over 90% of entire expenditure. Sometimes, earthen sap pot was become crying need due to handling break down or stealing performances. Meanwhile, marketing cost varied depending on the way of selling the finished output.

Six cost items: plant tapping contract, human labor, earthen pot/pitcher, firewood, marketing and required accessories were considered as variable and fixed cost for estimating the total expenditure. For instance, large scale production, average paid for plant tapping contract, human labor, earthen pot/pitcher, firewood, marketing and required accessories were BDT 33.57/kg; BDT 36.45/kg; BDT 1.62/kg; BDT 26.06/kg; BDT 2.83/kg and BDT 4.95/kg by correspondingly (Table 2). Per kilogram of total variable cost, total fixed cost, total cost of molasses commercialization's were BDT 65.34; BDT 40.14 and BDT 105.48 individually. Meanwhile, in marginal scale molasses production, per kilogram molasses variable, fixed and total cost were BDT 71.7; BDT 46.64 and BDT 117.74 separately.

The average per kg gross return and net profit in large scale commercialization were BDT 167.59 and BDT 127.48 respectively (Table 2). Benefit cost ratio was estimated at 2.11. However, gross return and net profit in marginal scale manufacturing were little bit less than aforementioned. Average per kg gross return and net profit were BDT 148.2 and BDT 102.16 along with 1.88 BCR calculation.

Therefore, household were easily stirred with molasses commercialization and made this seasonal revenue generation on its peak point.

4.7.4. Explanation of regression function estimated values

After dealing out information, Cobb-Douglas production function was designed. The values of adjusted R² and F asserting 95.3%, and 278.852 specified the variance of explanation in the dependent variable with respect to independent ones and ultimately represented the suitable data fitness of model.

4.7.4.1. Tree tapping contract and earthen pot cost

Tree tapping contract and earthen pot cost coefficients were significant at 1 percent level of significant. However, coefficient of saps tapping contract cost (X_1) was found positively associated while earthen pot cost coefficient (X_2) was found non-positive. Increasing 1 percent in the cost of plant tapping, keeping other factors constant, would increase gross revenue by 1.101 percent. It implied that bringing under more sap tree after a level, household revenue accelerated. Meanwhile, 1 percent more cost addition in earthen pot would decline gross revenue by 0.182% keeping another factor cost constant. It concerned that uncareful handling break down and theft problem would add additional expenditure which might be checked.

4.7.4.2. Human labor and firewood cost

Regression coefficient of labor cost ($X_3 = -0.288$) was negative but significant at 5 percent for molasses revenue. It implies the 1 percent increase in the cost of human labor, keeping other factors constant, would decrease gross returns by 0.288 percent. It advocated that household might provide labor most of time to lessen the labor cost for having a good profit margin.

On the other hand, cost coefficient of firewood (X₄) had a positive liaison with molasses revenue. Estimated coefficient of firewood was 5 percent significant with value 0.633. It implied that 1 percent increase in the labor cost as additional expenditure, remaining other factors constant, would generate gross returns by 0.633 percent. It also depicted that more cost on firewood at sap boiling stage could generate proper condensed juice which procreate good quality molasses with better turnover ultimately.

4.7.4.3. Marketing cost

Marketing expenditure was positively as well as significantly associated for molasses revenue. Its coefficient ($X_5 = 0.155$) asserted that one percent extra addition on marketing activities would escalate the molasses profits 0.155 percent than before.

4.7.5. Perplexities in molasses production and marketing

Although molasses commercialization was rationally profitable, household confronted multi facet difficulties during production and marketing. Financial damage due to unrestrained spurious molasses presence in market, decreasing gachi or artisan's day by day, theft problem, good quality saps shortage and market complexity were found from alpha to omega in reincarnation of signature molasses.

A well-established management would minimize such perplexities and attain a promising economic turnover in all grass root level.

CHAPTER 05 SUMMARY AND CONCLUSION

This is the compacted chapter of the over whole paper. It is time to compact the exploration and the study's key findings. Section 5.1 portrays a summary of the exclusive study. Applicable suggestions, conclusion, limitations of the study and farther research pathways are chronologized in sections 5.2, 5.3, 5.4 and 5.5.

5.1. Summary

Naturally blessed territory and its foodie inhabitant's hospitality were cited initially. Afterwards, molasses was introduced with its signature dominance followed by its nutrition outline as well as natural plant source. Artisans were more enthused onto commercial production and made reasonably more turnover from domestic markets which was comparatively tough in case of ancestral pathways. Finally, influential factors that impacted onto molasses commercialization were asserted along with perplexities and this part welcomed the succeeding literature review section.

In literature review, antecedent explorations were evaluated and chronologized with respect to research enquiries. Signature clarification of Date Palm plant and molasses, steps of molasses commercialization process, molasses market profitability, molasses production and marketing perplexities were constructed by accumulating info from numerous sources.

In third chapter, pathway for the full thesis study named materials and methods was asserted with reliable process. A Cobb-Douglas production function was constructed with the corresponding factors. P-value test, adjusted R^2 and F tests were kept in the limelight and influential factors were categorized with proper labeling.

Finally, the results and discussion chapter were last but not the least that portrayed socio-economic context and impact analysis, molasses production changed over

time, comparative profitability analysis of two different household level, factors influencing molasses commercialization and prospect as well as challenges behind this production schedule with appropriate field survey outcomes. Stirring significant factors significance pertinent with molasses commercialization were described with aforementioned test outcomes mentioned at materials and methods part.

5.2. Applicable suggestions

On the basis of the findings of the study it is manifest that vegetable is profitable enterprises and this can generate more incentives and employment opportunity to the rural end. Therefore, undermentioned compatible strategies and tactics are put forwarded for ensuring more production willingness of vegetable in one hand and higher profit of the farmer on the other.

i. Operating as a multiparty force to stimulate the production

Research institutes, extension authorities and merchant associations should support producers as a joint dynamism. DAE may aggrandize service center for the outlying households with support of local government agency. In addition, the dimensions of DAM should be increased.

ii. Enforcing more involvement of women than before

Allowing women is not only beneficial for their own socio-economic well-being but also imperative for sustainable livelihoods of societies. The socializing concept of gender awareness by community leaders will influence rampantly.

iii. Endorsing promising policy and accreditation

The government should enact apposite strategy for the producers, traders and consumers. Authorities should provide competent authorization schemes to match standard qualifications.

5.3. Conclusion

On journey to national prosperity marked by sustainable program, date palm molasses can serve apposite winter healthful food item, strengthen rural economy, engrossing women participation and nationwide growth ultimately. Season based molasses commercialization raised the socio-economic status of the rural households and exposed optimistic results. Specifically, this exploration acknowledged the factors affecting the grass root level household revenue in three specified upazila of Jashore district. The results depicted that cost of plant tapping contract, earthen pot, artisans and marketing strategy significantly stirred the molasses production. In addition, this study asserted market scenario and commercialization perplexities with ensuing immense prospect that before. Furthermore, this exploration also suggested introducing advanced marketing facilities supervised by DAE and DAM, letting more women community engagement and formulating policies aimed at efficiently addressing producers would boost the date palm molasses at grass root level. Finally, minimizing the existed farming perplexities with effective measures could ease more venture as well as production and ultimately lead toward welfare procession.

5.4. Limitation of the study

Taking into account the money, time and other requisite resources accessible to the researcher, it was necessary to impute some margins as stated below:

- i. The study was kept to twenty-five selected household of three specified upazila.
- ii. Only five major expenditure features of were taken for survey in this study.
- **iii**. The researcher relied on the data asserted by the respondent limited within the heads of households with their memory during interview.
- **iv**. For some cases, the researcher confronted unexpected exaggerated interference. However, the researcher tried to handle this problem as far as possible with sufficient sagacity and skill.
- v. Several perplexities during productions are likely to be faced by the grass root household. However, only six difficulties had been reflected in this exploration.

5.5. Pathways for farther research

Elementary motive behind this research was to expose some pre-asserted factors affecting the household revenue in molasses production. However, inadequacy of time, capital and other obligatory possessions, it was quite tough for the researcher to cover other south-western locations rather than Jashore district solely. Hence, only selected areas of three upazila in Jashore were taken for facile survey. In addition, small sample survey from each of the cited areas were plausible during Covid-19 pandemic situation as continual expedition was also tough. Thus, this definite research finding may not specify the commercialization scenario as a whole in Bangladesh. Consequently, an ample scope of farther survey to measure the pertinent between other comparable factors and other AEZ region corresponding with this study area is conceivable for conclude the result more significantly.

REFERENCES

- Ahmed, R. (2004). Jashore district. **In:** S. Islam (ed.), *Banglapedia: National Encyclopedia of Bangladesh*, Asiatic Society of Bangladesh, Nimtali, Ramna, Dhaka, Bangladesh.
- Alam, G.M.M., Alam, M.M. and Miah, M.A.S. (2008). Socio-economic studies on Date Palm plantation in Bangladesh. *Bangladesh Journal of Sugarcane*, **30**: 71-78.
- Alanazi, F. (2010). Utilization of date syrup as a tablet binder, comparative study. Saudi Pharmaceutical Journal. **18**: 81-90.
- Al-Yahyai, R. (2012). An Overview of Date Palm Production.
- Banerjee, S. and Khan, D. (2021). Past and present of Bengali's kitchen through the ages of History and its compatibility with health.
- BBS. (2020). Year Book of Agricultural Statistics. Bangladesh Bureau of Statistics,
 Statistics and Informatics Division, Ministry of planning, Government of
 the People's Republic of Bangladesh.
- BER. (2021). Bangladesh Economic Review. Finance Division, Ministry of Finance, Government of the People's Republic of Bangladesh.
- Bhowmik, T. (2020). Date palm jaggery, and the sweetness of Bengal winters, *The Hindu*. 22 Februaury 2020.
- Chase, J., Topp, R., Smith, C. and Cohen, M.Z. (2012). Time management strategies for research productivity. *Western Journal of Nursing Research*. **35**.
- Chowdhury, S. Halim, M.A., Muhammed, N., Haque, F. and Koike, M. (2008).

 Traditional utilization of wild date palm (*Phoenix sylvestris*) in rural Bangladesh: An approach to sustainable biodiversity management. *Journal of Forestry Research*. **19**: 245-251.
- Chatterjee, A. (2019). Jaggery to get brand name in Bengal's Bankura. *The Telegraph*. 2 February 2019.

- Das, S., Alam, M.A., Ali, M.M. and Rahman, G.M.M. (2010). Date palm cultivation in Jessore district: the scenario of past and present. *Journal on Agroforestry Environment*. **4(1)**: 171-174.
- Dharmaraj, C. and Selvamariammal, K. (2019). Problems faced by the marketers in marketing of jaggery. *Journal of Emerging Technologies and Innovative Research*. **6(6)**.
- FAO (Food and Agriculture Organization). 2007. Date palm sap.

 Available at: http://www.fao.org/ DOCREP/006/Y4360I/y4360e03.htm
- Hajong, P., Mondal, S., Sikder, B., Paul, S. and Saha, D. (2016). Existing value chain assessment of date palm in selected areas of greater Jessore district.
- Halim, M.A., Chowdhury, S., Muhammed, N. and Rahman, M. (2008). Sap production from Khejur palm (*Phoenix sylvestris Roxb*.) husbandry: A substantial means of seasonal livelihood in rural Bangladesh. *Forests Trees and Livelihoods*.
- Hirpara, P., Thakare, N., Kele, V. and Patel, D. (2020). Jaggery: A natural sweetener. *Journal of Pharmacognosy and Phytochemistry*. **9:** 3145-3148.
- Hossen, M.B. (2021). Tale of Date Molasses, *The Asian Age*. 13 February 2021.
- Hussain, M.D., Hussain, M.I. and Alam, M. (1992). Juice harvesting from Date and Palmyra palm tree in Bangladesh. *Indian Journal of Agricultural Engineering*, **2(1)**: 17-24.
- Islam, A. and Miah, M.D. (2004). Date palm husbandry in a selected area of Bangladesh: A study of marketing and income generation. *Bangladesh Journal of Agricultural Research*. **29(3)**: 497-500.
- Islam, K. (2021). Does Traditional Agroforestry a Sustainable Production System in Bangladesh? An Analysis of Socioeconomic and Ecological Perspectives.

 Conservation.
- Jonoobi, M., Shafie, M., Shirmohammadli, Y., Ashori, A., Zarea, H. and Mekonnen,

- T. (2019). A Review on Date Palm Tree: Properties, Characterization and Its Potential Applications. *Journal of Renewable Materials*. **7**. Available at: 1055-1075. 10.32604/jrm.2019.08188.
- Kamaluddin, M., Nath, T.K. and Jashimuddin, M. (1996) Indigenous practice of Khejur palm (*Phoenix sylvestris*) husbandry in rural Bangladesh. *Journal of Tropical Forest Science*. **10(3):** 357-366.
- Kamble, K.D. (2003). Palm gur industry in India. *Indian Journal of Traditional Knowledge*. **2(1)**: 137-147.
- Kazin, A.R. (2020). Katiadi extractors now busy collecting date juice. *Bangladesh Post*, 13 December 2020.
- Pareek, S. (2015). Date Palm Status and Perspective in India. Availlabe at doi://10.1007/978-94-017-9707-8_14.
- Parvin, S., Easmin, D., Sheikh, A., Biswas, M., Sharma, S., Sharma, D., Rabbani,
 M., Jahan, S., Islam, A., Roy, N. and Shariar, S. (2015). Nutritional
 Analysis of Date Fruits (*Phoenix dactylifera* L.) in Perspective of
 Bangladesh. *American Journal of Life Sciences*. 3.
 Availlabe at doi://274-278. 10.11648/j.ajls.20150304.14.
- Rana, P., Sohel, M. S., Islam, S., Akhter, S., Chowdhury, S., Alamgir, M. and Koike, M. (2009). Traditional practice of palm husbandry in the southeastern region of rural Bangladesh: Status and potentials. *International Journal of Biodiversity Science & Management*. 5:155-161.
 Availlabe at doi://10.1080/17451590903234951.
- Rangaswami, G. (1977). Palm tree crops in India. *Outlook on Agriculture*, **9(4):** 167-173
- Riffle, R.L. and Craft, P. (2003) An Encyclopedia of Cultivated Palms. Timber Press: Portland, United States.
- Rosenberg, M.J. and Hovland, C.I. (1960). Cognitive, affective and behavioral components of attitudes. 1-14.

- Rumy, S.A.N. (2019). Prospects of Palmyra Palm & Date Palm in Bangladesh. *Dhaka Courier*. 14 June 2019.
- Salam, A. (2019). Delicious date juice in winter. *The Daily Observer*. 26 December 2019.
- Seraj, S. (2017). Date palm juice, Patali gur on decline. *The Daily Star*. 12 January, 2017.
- Shanta, F.H., Rahut, B.K., Islam, M.J. and Adnan, M. (2021). Development of value-added drinks from date palm juice (*Phoenix sylvestris*). *Heliyon*. **7(11)**.

Available at: doi: 10.1016/j.heliyon.2021.e08322

- Shrivastava, A. and Singh, P. (2020). Jaggery (Gur): The Ancient Indian Open-pan Non-centrifugal Sugar.
 - Available at: 10.1007/978-981-15-6663-9_19.
- USDA (2017). Phoenix sylvestris. Germplasm Resources Information Network, United States Department of Agriculture (USDA), United States.
- Zaman A.N.M. (2021). Production of Molasses with Date Juice: Many rural people find source of livelihood. *The Daily Sun.* 29 January 2022.

APPENDICES

Appendix I

Department of Agricultural Statistics Sher-e-Bangla Agricultural University

AN ENGLISH VERSION OF THE INTERVIEW SCHEDULE

An Interview Schedule for a research study entitled

"PROFITABILITY ANALYSIS OF DATE PALM MOLASSES COMMERCIALIZATION IN SELECTED PLACES OF JASHORE, BANGLADESH"

(Please response the following questions and put-check mark whenever application)

01. Preliminary information of farmer:	Sample no:
Name:	Village:
Upazila/Thana:	District
02. Age: How old are you?	Years.
03. Revenue sources : Agriculture / Stationary sto	ore / Day labor / Transport service /
Remittance / Official job / Student / Others (more	than one may be applicable)
04. Family financial condition:	
4.a. Number of family member:	
4.b. Number of earning family member:	
4.c . Availability of family labor support in molass	ses production:
05. Relevance with molasses commercialization	ı:
5.a. Relevance time period: years	
5.b. Training on molasses production: Time	es

06. Social-economic position after molasses production:

Additional nutritious food intake	
Infrastructure development	
Recreation and societal security	
Societal organization / community involvement	

07. Number of saps tapping date palm tree:

08. Revenue from molasses

09. Expenditure for tapping purpose

(Concerted market price)

Subjects	Current	10 years		
Subjects	Current	before		
Production				
(Kg)				
Price				
(BDT/kg)				
Revenue				
from other				
Total				

Methods	Current	10 years before
Direct contracted		
money		
Proportional		
distribution of saps		
Pre-defined		
molasses contract		
Tapping saps from		
own tree		

10. **Production cost:**

10.a. Fixed production cost

	Cost (BDT)		
Particulars		10	
	Current	years	
		back	
Saps tapping			
contract			
Pitcher / pot			
Saps			
condensing			
materials			

10.b. Variable production cost

	Cos	st	Cost (BDT/Kg		
	(BDT/n	nonth)	harvest)		
Particulars		10		10	
	Current	years	Current	years	
		back		back	
Firewood					
Pitcher / pot					
alteration					
Labor cost					

Mold and accessories	i. Gachi cost		
Weight	ii.		
machine	Condensing,		
Vehicle (If	mold and		
any)	wrapping		
any)	labor cost		
Total =	Total =		

11. Marketing Molasses

11.a. Molasses marketing place

Marketing place % of sale

Household yard

Contractual
production

Local market

Haat / highway
market

Direct to central
Dhaka market

11.b. Marketing cost nature

	Cost (BDT/Kg			
Cost nature	prod	oduct)		
	Current	Initial		
Sorting and				
wrapping				
Polythene /				
Paper				
Transportation /				
Delivery				
Promotion and				
mobile cost				
Total =				

	12.a. Total variable cost	12.b. Total cost	12.c . BCR
12. BCR calculation			
	10.b. + 11.b.	10.a. + 12.a.	8 / 12.a.
Current			
10 years back			

13. Women p	articipation
-------------	--------------

Other

4	1	4	7.	т .	1	C		participations:	
	•		יו	liim	her	\cap t	Women	narticinations:	
				v uiii	ואו	w	wonich	Darucidaudiis.	

13.2. Women participation score: (put-check mark the degree of participation)

Sl		Degree of participation			
no.	Technologies	Frequently (2)	Occasionally (1)	Never (0)	
i.	Syrup condensing & processing				
ii.	Molasses sorting and wrapping				
iii.	Molasses marketing				

Women participation range: Low (0-2), Medium (3-4) and High (5-6)

14. Perplexities / prospects throughout production & marketing

(put-check mark on the right side of the preferred options)

Key opportunities	Present	Absent	Key hindrances	Present	Absent
Comparatively money making			Lack of quality saps		
Relatively short production period			Stealing possibility		
Easy production			Lack of gachi /		
process			efficient labor		
Use household			Lack of promotion and		
labor			training feasibility		
Increasing			Asymmetrical cost and		
customer demand			revenue		
Others (If any)			Adulterated molasses presence in market		

15. Household own perception / opinion	/ expectation:
Thank you for your	r warm co-operation
Date:	
Signature of Responded participant	Signature of Interviewer

APPENDIX II

Remarkable photographs during data collection

















APPENDIX III

Summary output of Cobb-Douglas production function analysis of molasses household revenue influenced by selected factors

Model Summary^b

				the		on				
Model	R	R Square	Adjusted R Square	Error of	R Square Change	F Change	df1	df2	Sig. F Change	Durbin-Wats
1	.976 ^a	.953	.949	.12515	.953	278.852	5	69	.000	1.646

a. Predictors: (Constant), Ln_tap_contract, Ln_pot, Ln_labor, Ln_firewood, Ln_markteting

b. Dependent Variable: Ln_rev

ANOVA^a

Model		Sum of Squares	Df	Mean Square	F	Sig.
	Regression	21.838	5	4.368		.001 ^b
1	Residual	1.081	69	.016	278.852	
	Total	22.918	74			

a. Dependent Variable: Ln_rev

b. Predictors: (Constant), Ln_tap_contract, Ln_pot, Ln_labor, Ln_firewood, Ln_markteting

Model	Unstandardized Coefficients		Т	Sig.	95.0% Confidence Interval for B		Collinearity Statistics	
	В	Std.			Lower	Upper	Tolerance	VIF
		Error			Bound	Bound		
(Constant)	-2.066	.550	-3.755	.000	-3.163	968		
Ln_tree_tap	1.101	.195	5.658	.001	.713	1.489	.040	24.762
Ln_pot	182	.052	-3.489	.001	285	078	.230	4.351
Ln_labor	288	.131	-2.192	.032	550	026	.081	12.398
Ln_firewood	.633	.106	5.955	.000	.421	.845	.091	10.953
Ln_marketing	.155	.048	3.215	.002	.059	.251	.485	2.063

Collinearity Diagnostics^a

		Eigenvalue	Condition Index	Variance Proportions							
Model Dimension	Dimension			(Constant)	Ln_tree_tap	Ln_pot	Ln_labor	Ln_firewood	Ln_marketing		
1	1	5.992	1.000	.00	.00	.00	.00	.00	.00		
	2	.005	34.983	.03	.00	.28	.00	.00	.04		
	3	.002	55.229	.12	.00	.00	.00	.00	.57		
	4	.001	103.536	.28	.01	.43	.01	.17	.34		
	5	.000	196.800	.26	.01	.12	.52	.44	.00		
	6	4.62 E-005	359.953	.32	.99	.18	.46	.38	.05		

a. Dependent Variable: Ln_rev

...... Fi Amanillah