MORPHOLOGY AND YIELD OF TOMATO AS INFLUENCED BY VARIETIES AND PLANT GROWING MEDIA IN THE ROOFTOP GARDEN

AFRIN AHMED ANNA



DEPARTMENT OF AGRICULTURAL BOTANY SHER-E-BANGLA AGRICULTURAL UNIVERSITY DHAKA-1207

JUNE, 2020

MORPHOLOGY AND YIELD OF TOMATO AS INFLUENCED BY VARIETIES AND PLANT GROWING MEDIA IN THE ROOFTOP GARDEN

AFRIN AHMED ANNA

Registration No.: 12-04829

A Thesis

Submitted to the Department of Agricultural Botany Sher-e-Bangla Agricultural University, Dhaka In partial fulfillment of the requirements for the degree of

MASTER OF SCIENCE IN AGRICULTURAL BOTANY

SEMESTER: JANUARY- JUNE, 2020

APPROVED BY:

Dr. Mohammad Mahbub Islam Professor Department of Agricultural Botany Supervisor Dr. Kamal Uddin Ahamed Professor Department of Agricultural Botany Co-Supervisor

Dr. Kamrun Nahar Associate Professor and Chairman Department of Agricultural Botany



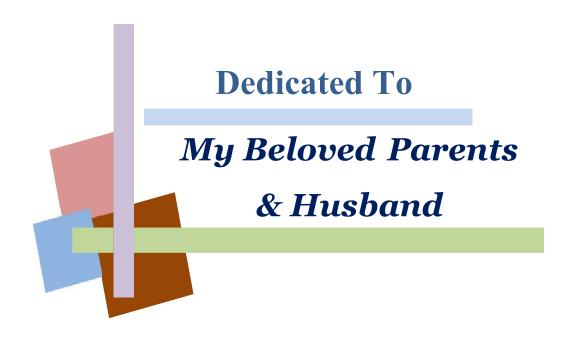
Sher-e-Bangla Agricultural University Sher-e-Bangla Nagar Dhaka-1207

CERTIFICATE

This is to certify that the thesis entitled "Morphology and Yield of Tomato as Influenced by Varieties and Plant Growing Media in the Rooftop Garden" submitted to the Department of Agricultural Botany, Sher-e-Bangla Agricultural University, Dhaka, in partial fulfillment of the requirements for the degree of Master of Science in AGRICULTURAL BOTANY, embodies the result of a piece of bonafide research work carried out by AFRIN AHMED ANNA, Registration No. 12-04829 under my supervision and guidance. No part of the thesis has been submitted for any other degree or diploma.

I further certify that any help or source of information, received during the course of this investigation has been duly acknowledged.

June, 2020 Dhaka, Bangladesh Dr. Mohammad Mahbub Islam Professor Department of Agricultural Botany Sher-e-Bangla Agricultural University, Dhaka-1207



ACKNOWLEDGEMENT

Alhamdulillah, all praises are due to the almighty **Allah (swt)** for His gracious kindness and infinite mercy in all the endeavors the author to let his successfully complete the research work and the thesis leading to the degree Master of Science.

The author would like to express her heartfelt gratitude and sincerest appreciations to her Supervisor **Dr. Mohammad Mahbub Islam,** Professor, Department of Agricultural Botany, Sher-e-Bangla Agricultural University, Dhaka, for his valuable guidance, advice, immense help, encouragement and support throughout the study. Likewise, grateful appreciation is conveyed to her Co-Supervisor **Dr. Kamal Uddin Ahamed,** Professor, Department of Agricultural Botany, Sher-e Bangla Agricultural University, Dhaka, for his constant encouragement, cordial suggestions, constructive criticisms and valuable advice to complete the thesis.

The author would like to express her deepest respect and boundless gratitude to the honorable Chairman of her department, **Dr. Kamrun Nahar** along with all the respected teachers of the Department of Agricultural Botany, Sher-e Bangla Agricultural University, Dhaka, for their valuable teaching, sympathetic co-operation, and inspirations throughout the course of this study and research work.

The author wishes to extend her special thanks to her class mates, friends and roommates for their keen help as well as heartiest co-operation and encouragement during experimentation.

The authoress is deeply indebted and grateful to her parents, husband, sisters, and relatives who continuously prayed for her success and without those love, affection, inspiration and sacrifice this work would not have been completed.

Finally, the author appreciates the assistance rendered by the staff members of the Department of Agricultural Botany and central farm, Sher-e-Bangla Agricultural University, Dhaka, who have helped him lot during the period of study and field work.

The Author

Morphology and Yield of Tomato as Influenced by Varieties and Plant Growing Media in the Rooftop Garden

ABSTRACT

This experiment was carried out at the rooftop garden of the Department of Agricultural Botany of Sher-e-Bangla Agricultural University, Dhaka, Bangladesh to find the independent effects of varieties and plant growing media and the interaction effects between varieties and plant growing media on morphology and yield of tomato grown in the rooftop garden during the period from November 2018 to March 2019. The two factorial experiment was laid out in a Randomized Complete Block Design with three replications. Two factors are, Factor A - three varieties viz. V₁ (BARI Tomato 14), V₂ (BARI Tomato 15) and V_3 (BARI Tomato 2) and Factor B – four plant growing media viz. M_1 (Soil 95% + Cow dung 5% + Inorganic Fertilizer), M₂ (Soil 80% + Cowdung 15% + Vermicompost 5% + Inorganic Fertilizer), M₃ (Cocodust 60% +Vermicompost 40% + Inorganic Fertilizer + Perlite), M₄ (Cocodust 70% + Vermicompost 30% + Inorganic Fertilizer + Perlite). Data on different morphological and yield contributing characters and yield of tomato were recorded and analyzed statistically. The recorded data on different morphological, yield and yield contributing characters were significantly influenced by different varieties and plant growing media independently and by also their interactions. Considering varietal performance, V₁ (BARI Tomato 14), V₂ (BARI Tomato 15) gave the best performance than V₃ (BARI Tomato 2) most of the studied parameters. As variety, the plant growing media also showed significant variations to morphological characters and fruit yield of tomato. In case of interaction between different variety and plant growing media, plant height, number of leaves plant ¹, number of branches plant⁻¹, number of flowers plant⁻¹ and number of fruits plant⁻¹ were found the best result from V_2M_2 treatment combination, though V₂M₃ combination were very close to the best. This experimental results highlighted that the number of flowers plant⁻¹ were highest in soil media than the soil less media and the rate of flower drop were also more in soil less than the soil media. But the fruit weight were significantly higher in soil less media than the soil media. The experimental results suggest that tomato fruit yield increased in all varieties with the application of organic fertilizers (cow dung & vermicompost) in the rooftop garden.

LIST OF CONTENTS

Chapter		Page No.			
	ACK	i			
	ABST	ii			
	LIST	LIST OF CONTENTS			
	LIST	OF FIGURES	v		
	LIST	OF TABLES	vi		
	LIST	OF APPENDICES	vii		
		REVIATIONS AND ACRONYMS	viii		
Ι	INTR	RODUCTION	1-3		
II	REV	IEW OF LITERATURE	4-13		
III	MAT	MATERIALS AND METHODS			
	3.1	Experimental site	14		
	3.2	Experimental period	14		
	3.3	Climatic condition of the experimental site	14		
	3.4	Collection of soil, vermicompost and coco dust	14		
	3.5	Chemical analysis of soil and vermicompost	15		
	3.6	Planting materials	15		
	3.7	Treatments of the experiment	15		
	3.8	Design and layout of the experiment	16		
	3.9	Raising of the seedling	16		
	3.10	Preparation of the plant growing media	16		
	3.11	Pot preparation	17		
	3.12	Uprooting and transplanting of seedlings	17		
	3.13	Intercultural operations	17		
	3.14	Irrigation	17		
	3.15	Weeding	17		
	3.16	Stalking	18		
	3.17	Top dressing	18		
	3.18	Plant Protection Measures	18		
	3.19	Harvesting	18		
	3.20	Data collection and recording	18		
	3.21	Procedure of recording data	19		

LIST OF CONTENTS (Cont'd)

Chapter	Title		Page No.
IV	RES	ULTS AND DISCUSSIONS	20-32
	4.1	Plant height	20
	4.2	Number of leaves plant ⁻¹	23
	4.3	Number of branches plant ⁻¹	26
	4.4	Number of flower clusters plant ⁻¹	29
	4.5	Number of flowers cluster ⁻¹	30
	4.6	Number of flowers plant ⁻¹	31
	4.7	Number of fruits plant ⁻¹	31
	4.8	Yield of fruits plant ⁻¹	32
V	SUMMARY AND CONCLUSION		34-36
VI	REFERENCES APPENDICES		37-40
			41-46

LIST OF FIGURES

Figure No.	Title	Page No.
1.	Plant height of tomato as influenced by different varieties at different days after transplanting in the rooftop garden	21
2.	Plant height of tomato as influenced by different plant growing media at different days after transplanting in the rooftop garden	21
3.	Leaves per plant of tomato as influenced by different varieties at different days after transplanting in the rooftop garden	24
4.	Leaves per plant of tomato as influenced by different plant growing media at different days after transplanting in the rooftop garden	24
5.	Branch per plant of tomato as influenced by different varieties at different days after transplanting in the rooftop garden	27
6.	Leaves per plant of tomato as influenced by different plant growing media at different days after transplanting in the rooftop garden	28
7.	Experimental site	41
8.	Growing plant in soil media	45
9.	Growing plant in soilless media	45
10.	M ₂ media having number of fruits	46
11.	M ₃ media having large size of fruits	46

LIST OF TABLES

Table No.	Title	Page No.
1.	Plant height of tomato as influenced by different	23
	varieties and plant growing media at different days	
	after transplanting in the rooftop garden	
2.	Number of leaves per plant of tomato as influenced by	26
	different varieties and plant growing media at different	
	days after transplanting in the rooftop garden	
3.	Number of branches plant ⁻¹ of tomato as influenced by	29
	different varieties and plant growing media at different	
	days after transplanting in the rooftop garden	
4.	Yield and yield contributing parameters of tomato as	32
	influenced by different varieties and plant growing	
	media at different days after transplanting in the rooftop	
	garden	
5.	Yield and yield contributing parameters of tomato as	33
	influenced by combined effect of varieties and plant	
	growing media at different days after transplanting in	
	the rooftop garden	

LIST OF APPENDICES

Appendix No.	Title		
Ι	Agro-Ecological Zone of Bangladesh showing the experimental location	41	
II	Monthly records of air temperature, relative humidity, rainfall and sunshine hours during the period from November to March (2018-2019)		
III	Chemical properties of soil, cow dung and vermicompost analyzed at Soil Resources Development Institute (SRDI), Farmgate, Dhaka.		
IV	Plant height of tomato influenced by different varieties and plant growing structures and also their combination at different growth stages	43	
V	Number of leaves plant ⁻¹ of tomato influenced by different varieties and plant growing structures and also their combination at different growth stages		
VI	Number of branches plant ⁻¹ of tomato influenced by different varieties and plant growing structures and also their combination at different growth stages	43	
VII	Yield contributing parameters and yield of tomato influenced by different varieties and plant growing structures and also their combination		
VIII	Preview of rooftop gardening of tomato with three different varieties in four different plant growing media	45	
IX	Preview number and size of tomato of rooftop gardening with three different varieties in four different plant growing media	46	

ABBREVIATIONS AND ACRONYMS

%	=	Percentage
AEZ	=	
BBS	=	
BCSRI	=	Bangladesh Council of Scientific Research Institute
Ca	=	Calcium
cm	=	Centimeter
CV %	=	Percent Coefficient of Variation
DAS	=	Days After Sowing
DMRT	=	Duncan's Multiple Range Test
e.g.	=	exempli gratia (L), for example
et al.,	=	And others
etc.	=	Etcetera
FAO	=	Food and Agricultural Organization
g	=	Gram (s)
GM	=	Geometric mean
i.e.	=	id est (L), that is
Κ	=	Potassium
Kg	=	Kilogram (s)
L	=	Litre
LSD	=	Least Significant Difference
M.S.	=	Master of Science
m^2	=	Meter squares
mg	=	Milligram
ml	=	Mililitre
NaOH	=	Sodium hydroxide
No.	=	Number
°C	=	Degree Celceous
Р	=	
SAU	=	Sher-e-Bangla Agricultural University
UHI		Urban Heat Island
USA	=	United States of America
var.	=	Variety
WHO	=	World Health Organization
μg	=	Microgram
		-

CHAPTER I

INTRODUCTION

Total land of our country is decreasing at alarming rate due to over population, road construction, urbanization and changes of environment. To support growing food demand of increasing population food supply should be secure and sustainable. On the other hand, with the rate of urbanization build up areas are increasing; hence source of food production is decreasing. Roof top gardening can provide solution to increase food demand and also can promote a sustainable city. It was resulted that rooftop farming can support environment by improving air quality, reducing carbon in the atmosphere and can benefit society by reducing storm water management. In the urban area, the atmospheric temperature is so high compared to the surrounding sub urban and rural areas (Arabi *et al.* 2015). The urban vegetation is an anomalous abatement strategy to keep the environment sound of the city. It has been reported that urban agriculture which can contribute to meet the demand of urban food specially fruits and vegetables and conserve the urban environment with changing climate as well as stimulate the economy of the country as a specialized agriculture in the world including Bangladesh.

Tomato (*Solanum lycopersicum* L.) is herbaceous annually cultivated crop which belongs to the family Solanaceae. It is native of South America, but is now grown worldwide for its edible fruits with many cultivars having been selected with varying fruit types and for optimum growth in differing growth conditions (Desai *et.al.*2014).

Tomatoes rank fourth among the leading world vegetables. It is one of the most popular vegetables and grouped as fruit as well as easy to grow and produce a lot of fruits. The requirement of tomato is enhancing successively due to its nutritional quality. Tomato is a key component ,so-called "Mediterranean diet", which is strongly associated with a reduced risk of chronic degenerative diseases (Agarwal and Rao 1998, Agarwal and Rao 2000). It is a large source of minerals, lycopene, and vitamins such as ascorbic acid, carotene etc. which are antioxidants that promote good health. Lycopene is one of

the most drastic antioxidant and vitamin C which are most beneficial to human beings (Willcox *et al.* 2003).

It has diverse medicinal values as it improves blood purification, cures cancer and sour throat, apart from improving quality of the prepared foods. It is a good appetizer having pleasing taste (Ram 1991).

Tomato is one of the most popular fruit vegetable which is grown commercially in rooftop garden. The diverse variation of agro climatic condition in different region of Bangladesh and the effect of global climate change can affect the growing condition, thus the performance of different tomato varieties also varies greatly. Besides these, the roof environment is unfriendly or hostile and it is difficult to grow crops there compared to land environment (Hossain 2004). BARI has also developed several modern varieties and released for commercial cultivation. However, the growth characters and nutritional quality of tomato varied significantly among different hybrid selection of high yield and nutritious hybrid tomato is important under existing agro climatic condition of Bangladesh for commercial purpose. In this aspect BARI Tomato 15, BARI Tomato 14 and BARI Tomato 2 provide high yield in winter (Siddiky et al. 2012). However, to my knowledge, little is known about performance of this variety grown in the rooftop garden under the climatic condition of Sher-e-Bangla Agricultural University. Commercial growing media were evaluated for their effect on tomato seedling emergence, growth and development in 80% roof garden.

Growing media have three main functions: 1) provide nutrition, aeration and water 2) allow for maximum root growth and 3) physically support the plant. Appropriate particle size selection or combination is critical for a light and fluffy (well-aerated) medium that promotes fast seed germination, strong root growth and adequate water drainage. Raw materials can be Inorganic or organic, but growing media are often formulated from a blend of different raw materials in order to achieve the correct balance of air and water holding capacity for the plants to be grown as well as for the long-term stability of the medium (Bilderback et al. 2005, Nair *et al.* 2011).

Plant growing media are materials, other than soils *in situ*, in which plants are grown. These can include organic materials such as peat, compost, tree bark, coconut (*Cocos nucifera* L.) coir, poultry feathers, or Inorganic materials such as clay, perlite, vermiculite, and mineral wool (Grunert et al. 2008, Vaughn *et al.* 2011) or mixes such as peat and perlite; coir and clay, peat and compost (Nair *et al.* 2011).

As the genotype of crop, plant growing media are the major concern for the sustainable development of urban agriculture in the form of rooftop garden. Urban gardeners have been using both soil and soilless media for growing crops in the rooftop garden. In the soil media different proportion of soil, cow dung, vermicompost, compost and Inorganic fertilizers are used to prepare an effective soil media. However, to my knowledge, no study has conducted to find out the suitable soil media with the composition soil, cow dung vermicompost and Inorganic fertilizers for tomato cultivation during robi season in the rooftop garden.

Skill and knowledge of diverse plant growing structures, water, pest management and fertilizer, root and shoot pruning are important for the long term attainment of rooftop garden in Bangladesh (Rahman *et al.* 2015).In addition, growing crops including tomato, chili, pepper etc. in different plant growing structures and media have great concern in different season (NeSmith and Duval 1998, Metwally 2016).

Limited study has conducted about the suitability of plant growing media including soil, coco dust, vermicompost, and Inorganic fertilizer for tomato production in rooftop garden using suitable varieties.

OBJECTIVES

- 1. To evaluate the independent effect of varieties on changes of morphology and yield of tomato in rooftop garden.
- 2. To find the effects of plant growing media between soil and soilless media on changes of morphology and yield of tomato in the rooftop garden.
- 3. To find the interaction effects between variety and plant growing media on morphology and yield of tomato in the rooftop garden.

CHAPTER II REVIEW OF LITERATURE

Over half the world's population now lives in urban as opposed to rural environments with this increasing rate of urbanization over time; it is a crucial need to increase food production sites near main consumption centers. New strategies should be devised to ensure the food security and rooftop gardens has already shown its potential as a source of Urban food production site as well as preventing environmental pollution. Cultivation of summer tomato on rooftop garden can be a great source of nutrition also a unique procedure to improve urban environment especially in Bangladesh. However, researches on rooftop garden in Bangladesh is still very limited.

This research was conducted to identify the effects of different plant growing structures on summer tomato in rooftop garden as well as to analyze the effect of gibberellins and silicon application on them with their best possible interaction. Different research work in this respect has been reviewed below.

Sharma *et al.* (2016) green roof reduced the daytime roof temperature which varied linearly with increasing green roof fractions. Green roofs also reduced the horizontal and vertical wind speeds. The lowered wind speeds during daytime led to stagnation of air near the surface, potentially causing air quality issues. The selection of green and cool roofs for UHI mitigation should be considered.

Bouzo and Favaro (2016) conducted trials to examine the effects of container size during spring-summer on tomato. The first experiment was conducted in a greenhouse to measure the effect on the initial yield. A second experiment was performed outdoors to incorpor

ate the effect of plant age on the development and yield. Commercial hybrid tomato seeds of the cv. 'Tauro' were dry sown in containers of different volumes (20, 40, 70 and 350 mL) and with variable transplant times (14, 21, 28 and 35 days). The authors found that an increase in the container size results in plants of higher size and yield.

Arabi *et al.* (2015) stated that green roofs are alleviating urban heat island (UHI). Rooftop garden as green roof mitigate the air pollution, improving management of run-off water, improving public health and enhancing the aesthetic value of the urban environment. They

recommend that the using green roofs as a main strategy for decreasing the harmful impacts of UHI especially the high air temperatures as well as their ability to add to the greening of cities.

Metwally (2016) carried out an experiment with different substrate culture systems in relation to growth and production of hot pepper; beds system (100 liters of substrate/m2, depth 10 cm), big pots system (60 liters of substrate/m2, depth 15 cm), small pots system (30 liters of substrate/m2, depth 13 cm) and horizontal bags system (90 liters of substrate/m2, depth 10 cm). The author found that hot pepper plants grown in big pots system has the highest values regarding: plant height, number of leaves, aerial parts fresh and dry weights, root fresh and dry weights, yield per m2 and highest nitrogen and phosphorus percentages in leaves and suggest that the big pots system could be recorded as the most suitable substrate culture system for producing hot pepper in rooftops gardens.

An investigation aimed to fertility management for tomato production on an extensive green roof by Ouellette (2013). This research project evaluated four fertilizer treatments on 'Bush Champion II' tomato (Solanum lycopersicum) growth and yield in a 7.62 cm green roof production system: (1) vermicompost tea, 2) Miracle-Gro fertilizer, 3) Organic Miracle-Gro fertilizer, 4) no fertilizer. Results indicated that Miracle-Gro provided the highest total tomato fruit yield, which was 30% and 50% more in 2011 and 2012, respectively, compared to the next highest treatment - Organic Miracle-Gro®. Therefore, these results suggested that tomato can be successfully grown in a 7.62 cm green roof medium when given adequate fertilizer applications.

Ahmed *et al.* (2013) reported that the amount of built-up area of Dhaka city built-up area increased by 88.78% in the past 20 years (from 1989 to 2009) and is expected to increase three-fold and four-fold by 2019 and 2029, respectively. In 1989, a larger part of the Dhaka Metropolitan (DMP) area (74%) fell within the lower temperature zones ($<18^{\circ}C$ to $<21^{\circ}C$). But in 1999, a majority of the area (91.40%) was found to fall into the midtemperature zones ($21^{\circ}C$ to $<27^{\circ}C$). This trend continues, and a larger portion of the DMP area (44%) moved into the higher temperature zones ($27^{\circ}C$ to $<30^{\circ}C$) in 2009. Therefore, it is suggesting that the temperature of Dhaka city is gradually increasing day by day with changing environment.

Celik (2010) performed a theoretical analysis of air-conditioning energy savings with different green roof applications. Thermal data was collected from a typical non-reflective (EPDM) roof membrane and model greenroof systems with three types of growth media (lava, arkalyte and hadite) matched with three sedum types (Sedum kamtchaticum, S. spurium, and S. sexangulare). Temperature readings underneath the growth media and from the non-reflective roof membrane were recorded for 32 months continuously. Results demonstrated that the right combination of growth media and vegetation can yield significant energy savings for air-conditioning.

Carter and Rasmussen (2006) reported that rooftop garden reduces ambient air temperatures, extends the roof life, energy savings, increases bird and insect habitat, increase the beauty of the building or city, improve ecosystem, source of food and nutrition.

Hui (2006) stated that green roof system showed a positive effect on mitigation of urban heat island and enhance the building thermal and environmental performance.

Liu (2002) identified rooftop garden as an important component of any strategy to reduce greenhouse gas (GHG) emissions. He stated that Rooftop garden reduce energy demand on space conditioning, and hence GHG emissions, through direct shading of the roof, evapo-transpiration and improved insulation values. From his experiment, he indicated that rooftop gardens could reduce the airborne pollutants, UHI, heat stress, energy consumption and improve storm water management.

Keller (1985) stated that rooftop gardening can be an effective method in ensuring food supply and satisfying nutritional needs of the inhabitants. Rooftop gardening, although is being practiced in the city in many forms for years in the past, there have been hardly any concerted effort on part of the Government, community organizations and as well the general citizens to integrate it to urban agriculture. Proper understanding of the problems and prospects associated with the adoption of policies will contribute, to a great extent, to increased food supply in the city.

Eumorfopoulou and Aravantinos (1998) conducted an experiment and stated that in the summer, the heat flow through the reference roof created an average daily energy demand

for space conditioning of 6.5–7.0 kWhday-1. However, this energy demand was reduced to less than 1.0 kWhday-1 in the garden roof—a reduction of over 75%, which can be attributed to the presence of the growing medium and the plants.

Effects of different plant growing media on the growth and yield of tomato

Nileema, and Sreenivasa, (2011) was conducted an experiment at main Agricultural Research Station, University of Agricultural Sciences, Dharwad to study the influence of liquid organic manures, viz. panchagavya, jeevamruth and beejamruth on the growth, nutrient content and yield of tomato in the sterilized soil during *kharif* 2009. The various types of organic solutions prepared from plant and animal origin are effective in the promotion of growth and fruiting in tomato. The Panchagavya is an efficient plant growth stimulant that enhances the biological efficiency of crops. It is used to activate biological reactions in the soil and to protect the plants from disease incidence. Jeevamruth promotes immense biological activity in soil and enhance nutrient availability to crop. Beejamruth protect the crop from soil borne and seed borne pathogens and also improves seed germination. Significantly the highest plant growth and root length was recorded with the application of RDF + Beejamruth + Jeevamruth + Panchagavya and it was found to be significantly superior over other treatments. The application of Beejamruth + Jeevamruth + Panchagavya was next best treatment and resulted in significantly the highest yield as compared to RDF alone.

Jagadeesha, (2008) conducted a field experiment was conducted at the University of Agricultural Sciences, Dharwad during *kharif* season of 2007 to study the effect of organic manures and biofertilziers on plant growth, seed yield and quality parameters in tomato. Results of field experiment in *kharif* 2007 revealed that, application of RDF (60:50:30 kg NPK/ha) + biofertilzier (Azospirillum and P solubilizing bacteria 2.5 kg/ha each) records higher plant height (64.37, 109.50 and 162.33 cm), number of leaves (92.50, 153.33 and 146.50), leaf area (898.05, 4314.31 and 4310.94 cm2) at 30, 60 and 90 DAT respectively and records lesser days to 50 per cent flowering (38.00) followed by FYM (50%) + vermicompost (50%) + biofertilzier. The application of RDF + biofertilziers records higher seed yield (106.87 kg/ha) followed by FYM (50%) + vermicompost (50%) (101.94 kg/ha) over FYM alone.

The seed yield was significantly higher with the application of RDF + biofertilziers was attributed to number of fruits per plant (45.22) number of seeds per fruit (109.45) fruit weight per plant (1280.98 g) and 1000 seed weight (2.84 g).

Sathish et al. (2009) Studies were carried out to evaluate biological activity of organic manures against tomato fruit borer, Helicoverpa armigera (Hub.) and safety of botanicals and biopesticides against egg parasitoid, richogramma chilonis Ishii and biochemical effects of Pseudomonas florescens on tomato under pot culture conditions. The feeding and infestation of the larvae of H. armigera were significantly low in farm yard manure (FYM) zospirillum+silicate solubilising bacteria (SSB)+Phosphobacteria+neem cake applied plants followed by FYM+Azospirillum+SSB+Phosphobacteria+mahua cake applied plants. Trichogramma parasitization on H. armigera eggs was adversely effected by neem oil 3% on treated plants followed by neem seed kernel extract (NSKE 5%)+spinosad 75 g a.i./ha. Under laboratory condition among the microbial pesticide tested Spinosad (75 g a.i./ha), HaNPV+Spinosad+Bt (1.5×1012 POBs/ha+75 g a.i./ha+15000 IU/mg (2 lit/ha)), Spinosad+Bt (75 g a.i./ha+15000 IU/mg-2 lit/ha) showed higher insecticidal toxicity (100 per cent mortality on 72 h) to all instars of H. armigera larvae. Biochemical parameters like phenol content, peroxidase and phenyl alanine ammonialyase (PAL) activity recorded higher levels in Pseudomonas florescens seed treatment (a) 30 g/kg of seed and its foliar spray (a) 1 g/litre in treated tomato plants.

Goutam, *et al.* (2011) Field trials was conducted a field trials where using different fertilizers having equal concentration of nutrients to determine their impact on different growth parameters of tomato plants. Six types of experimental plots were prepared whereT1 was kept as control and five others were treated by different category of fertilizers (T2-Chemical fertilizers, T3-Farm Yard Manure (FYM), T4-Vermicompost, T5 and T6- FYM supplemented with chemical fertilizers and vermicompost supplemented with chemical fertilizer respectively). The treatment plots (T6) showed 73% better yield of fruits than control, Besides, vermicompost supplemented with N.P.K treated plots (T5

Fioreze and Ceretta (2006) conducted a study in Rio Grande do Sul, Brazil to determine the organic sources of nutrients in potato production systems. The treatments include hen and hog residue and mineral fertilizers. Results indicated that organic sources are economical and technical alternatives to chemical fertilizers. However, their efficiency is maximized when coupled with chemical fertilizers, mainly to maintain nitrogen supply along the crop cycle,) displayed better results with regard to fresh weight of leaves, dry weight of leaves, dry weight of fruits, number of branches and number of fruits per plant from other fertilizers treated plants. Especially in the case of using hog residues. Hen residue is better than hog residue because it has higher amount of nutrients.

Singh and Kushwah (2006) was conducted a field experiment at Central Potato Research Station, Gwalior, Madhya Pradesh, India, during the winter seasons (rabi) of 2001-02 and 2002-03 to study the effect of organic and Inorganic sources of nutrients on potato production. The treatments included 25, 50, 75 and 100% doses of NPK with and without organic manures (farmyard manure (FYM) and Nadep compost at 30 t/ha). Application of 100% NPK+30 t FYM/ha resulted in significantly higher tuber yield of 456 q/ha compared with that of other treatments except 100% NPK+30 t Nadep/ha and 75% NPK+30 t FYM/ha. The effect of organic manures (FYM and Nadep compost) in combination with Inorganic fertilizers was more pronounced compared with that of organic manures alone. However, FYM was more effective than Nadep compost in producing higher tuber yield. Maximum net return of Rs 63 627/ha was also obtained from 100% NPK+30 t FYM/ha. However, benefit: cost ratio was almost same under 75% NPK with 30 t/ha FYM or Nadep compost and 100% NPK with 30 t/ha FYM or Nadep compost and 100% NPK with 30 t/ha FYM or Nadep compost and 100% NPK with 30 t/ha FYM or Nadep compost.

Klikocka *et al.* (2006) were conducted two experiments in Poland. In experiment 1 (1996-2001), the treatments consisted of: conventional soil tillage (ploughing at 20-cm depth, and pre-winter ploughing at 25-cm depth), autumn ridge tillage (ploughing at 20-cm depth, and establishment of 20- to 25-cm-deep ridges with a furrow plough ridger), and spring ridge soil tillage (ploughing at 20-cm depth with planting of spring potato, and establishment of 25-cm-deep ridges with a planting machine). For all treatments, cattle manure was applied at 30 t/ha. In experiment 2 (2001-03), the treatments were: summer ridge soil tillage (plough skimming at 10-cm depth, establishment of 25-cm-deep ridges, and sowing of white mustard or Sinapis alba as a catch crop), autumn ridge soil tillage (plough skimming at 10-cm depth, sowing of white mustard, cultivation at 15-cm depth, and establishment of ridges), and spring ridge soil tillage (plough skimming at 10-cm depth, sowing of spring potato, and establishment of ridges), and spring ridge soil tillage (plough skimming at 10-cm depth, sowing of spring potato, and establishment of ridges), and spring ridge soil tillage (plough skimming at 10-cm depth, sowing of spring potato, and establishment of ridges), and spring ridge soil tillage (plough skimming at 10-cm depth, sowing of spring potato, and establishment of ridges), and spring ridge soil tillage (plough skimming at 10-cm depth, sowing of spring potato, and establishment of ridges).

20- to 25-cm-deep ridges with a planting machine). For all treatments, 5 t triticale straw/ha and 1.0 kg N in the form of urea per 200 kg of straw were applied. Tillage with ridge establishment in the autumn resulted in the highest total and commercial tuber yields. The tillage treatments had no significant effects on the N content at the 0- to 25-cm soil layer. The formation of ridges in the autumn reduced the N content at the 25- to 40-cm soil layer. The use of straw as fertilizer and mulch, along with the planting of white mustard, reduced N leaching and prevented soil erosion.

El-Fakhrani (1999) conducted an experiment on the effects of N fertilizer (0, 300 or 600 kg/ha as urea) and poultry manure (0 or 10 t/ha) on the performance of potato (cv. Monaliza) irrigated with saline water (EC of 0.42, 1.56 or 2.85 dS/m). N application significantly increased shoot dry weight per plant, and tuber fresh and dry weights over the control. N at 300 kg/ha resulted in the greatest tuber volume (241.2 cm3), tuber fresh weight (257.9 g), tuber dry weight (48.8 g), and shoot dry weight (9.02 g) per plant. Poultry manure at 10 t/ha enhanced tuber volume (224.4 cm3), tuber fresh weight (239.9 g), tuber dry weight (45.2 g), and shoot dry weight (8.12 g) per plant. The values of these parameters decreased with the increase in the salinity level. N at 300 kg/ha also registered the greatest P (12.37 mg per plant) and K (652.9 mg per plant) uptake, and total carbohydrate content (36.8 g per plant). Poultry manure also increased N (209.7 mg per plant), P (13.47 mg per plant) and K (602.3 mg per plant) uptake, and total carbohydrate content (34.6 g per plant). The interaction between 300 kg N and 10 t poultry manure/ha was optimum for all parameters.

Kushwah, *et al.* (2005) was conducted an experiment during rabi 2004/05 on silty clay loam soil at Gwalior, Madhya Pradesh, India to study the effect of farmyard manure (FYM), Nadep compost, vermicompost and Inorganic NPK fertilizers on yield and economics of potato. Application of FYM, Nadep compost and vermicompost alone or in combination did not influence tuber yield significantly. However, organic manures at 7.5 t/ha in combination with 50% recommended dose of NPK significantly increased tuber yield. The highest tuber yield (321 q/ha) was recorded with 100% recommended dose of NPK fertilizers. The highest incremental benefit cost ratio (7.5) was obtained with 50% recommended dose of NPK. In an experiment, Gomes, et al. (1970) in Brazil found that the variety Floradel was slightly superior to the other varieties, namely, Maca, Caqui and Manalucie as regards to yield and number of fruits.

In a performance trial of six varieties of tomato conducted at the Bangladesh Agricultural Institute, Joydebpur, Hossain and Ahmed (1973) observed that cv. Sanmarzano was the highest yielder (28.98 t/ha), followed by 'Oxheart', 'Roma', Bulgaria, USA and Anabik. They also observed that 'Oxheart' produce the longest fruits with the average weight of 87 g followed by the Bulgaria, Roma, USA, Anabik and Sanmarzano.

Ali and Siddique (1974) found that the plants of Oxheart variety were 190.8 cmin height and yield 26.6 t/ha. In the above study they observed that the plants took 23.1 DAT for flowering.

Norman (1974) carried out an experiment to observe the performance of 13 varieties of tomato in Ghana. He found significant differences between cultivars in plant height, fruit maturity, yield and quality. He also stated that in the dry season, 'Floradel', 'Ace VF', 'Floralon', 'Piacenza 0164', 'Red colour' and No. 1 were found to be high yielders and appeared promising.

A yield trial was conducted at the vegetable Division of Agricultural Research Institute, Dhaka in 1969-70, with five varieties of tomato ('Oxheart', 'Sinkurihara', 'L-7', 'Marglobe' and 'Bulgaria'). The experiment was repeated in 1971-72. In both years, the varieties 'Oxheart' and 'Sinkurihara' were found to be similar and significantly higher yielder than the others (Hoque et al., 1975).

Prasad and Prasad (1977) carried out an experiment with 8 varieties tomato in India. The highest yield was obtained from 'Kalyanpur Angurlate' followed by 'Kolyanpur T1' and 'Sioux'. The 'Kolyanpur T1' had the largest fruit.

To compare the yielding ability and to assess the distinguishing external morphological characters of seven varieties of tomato an investigationwork carried out by Sarker and Hoque (1980) during the period from 19October 1977 to March1978. Thevarieties were, 'Master No.2', 'Ramulas', 'Roma', 'Rambo', 'Marmande', 'Bigo' and World Champion. They reported that, the 'Rambo' produced the highest yield (28.28 t/ha) followed by

'Bigo' (24.63 t/ha), 'World Champion' (23.38 t/ha), 'Master No.2' (21.98 t/ha), 'Roma' (21.03 t/ha) and 'Ramulas' (20.21 t/ha).

Ahmed *et al.* (1986) assessed eight F-7 lines of tomato at the Horticulture farm, Bangladesh Agricultural University, Mymensingh. They observed that all the lines had shown indifferences in plant height and fruit size. In contrast fruit number had shown significant difference among the varieties. The line 0014-60-3-9-1-0 gave the highest yield of fruits (56.9 t/ha), followed by 0013-52-10-27-32-0 (50.0 t/ha).

Kalloo (1989) worked with some tomato varieties (Pusa Early Dwarf, HS 102, Hisar Arun and Punjab Chhuhara) in northern India. The 'HS 102' and 'Punjab Chhuhara' were fit for summer cultivation and 'Pusa Early Dwarf' and 'Hisar Arun' were suitable for getting early fruits.

A field experiment was carried out in 1990 and 1992 with some tomato cultivars, namely, 'Punjab Kesari', 'Punjab Chhuhara', 'Punjab Tropic', 'PNR-7', 'S-12' 'Pusa Ruby' and the 'Hybrid THL- 2312' (Bhangu and Singh, 1993). They observed mean annual yield was highest in 'Punjab Tropic'. Punjab Tropic produced the largest fruits (66.69 g) and the highest number of fruits per plant was obtained 'Punjab Kesari' (123).

Singh *et al.* (1994) conducted an experiment to evaluate the performance of tomato varieties (Arka Vikas, LE 79, BT 14, Punjab Chhuhara, BWRI and Pusa Ruby). They observed that BT 12 produced the tallest plant and BT 14 the shortest plant (mean values of 75.09 cm and 62.52 cm respectively). They also reported that Arka Vikas Had the heaviest fruits (54.87 g) and Punjab Chhuhara the smallest (21.93 g). Arka Vikas gave the highest mean yield (157.55 q/ha) and BT 14 the lowest (119.79 q/ha).

Berry *et al.* (1995) conducted an experiment at Wooster, USA with Hybrid processing tomato 'Ohio Ox 38'. It was observed that, the yield of variety in 1992 and 1993 were higher (70.3 and 80.4 t/ha, respectively) compared to other cultivars.

A field trial was conducted by Ajlouni *et al.* (1996) in Jordan 1993 to study the yield of 13 local and introduced open pollinated tomato cultivars, to compare the yields to that of 3 common hybrids (Maisara F1, 898 F1and GS 12 F1) in relation to seasonal distribution of marketable and unmarketable yield and fruit number. The cultivars varied in their

marketable yield during the harvesting period (10 weeks from 22 June 1993). The results indicated that the cultivars 'Rio Grande,' 'Nagina' and 'T₂'

An experiment was conducted with two summer tomato varieties (BINA Tomato 2 and BINA Tomato 3) to study the yield performance at 3 locations of Bangladesh (Magura, Comilla and Khulna) during the summer season (BINA1998). It was observed that 'BINA Tomato 2' produced higher fruit yield at Magura (38 t/ha) and Khulna (17 t/ha), while 'BINA Tomato 3' gave higher yield (29 t/ha) at Comilla. However, mean fruit yield from three locations improved were superior to the hybrids showed that, the variety 'BINA Tomato 2' produced higher fruit yield than 'BINA Tomato 3'.

CHAPTER III MATERIALS AND METHODS

3.1 Experimental site

This experiment was carried out at the rooftop garden of the Department of Agricultural Botany, Sher-e-Bangla Agricultural University, Dhaka-1207, Bangladesh. Location of the experimental site was 23°74'N latitude and 90°35'E longitude at an altitude of 8.6 meter above the sea level (Anon., 2004) which have been shown in the Appendix I.

3.2 Experimental period

The experiment was carried out during the *Robi* season from November 2018 to March 2019. Seedlings were sown on November 2018 and were harvested up to March 2019.

3.3 Climatic conditions of the experimental site

The experimental site is situated in the subtropical monsoon climatic zone. Generally, this zone is characterized by heavy rainfall during the months from November to March in *Rabi* season. The overall weather condition at the experimental site during the cropping season have been presented in Appendix II including minimum and maximum temperature, rainfall, relative humidity and sunshine hours etc.

3.4 Collection of soil, vermicompost and coco dust

The sandy loam soil collected for this pot experiment from Amin Bazar, Dhaka. The vermicompost and coco dust was collected from Ayub Agro Limited, Dhaka.

3.5 Chemical analysis of soil and vermicompost

The Chemical analysis of both soil and vermicompost were analyzed in the Laboratory of Soil Resource Development Institute, Dhaka and the result are shown in Appendix III.

3.6 Planting materials

Three tomato varieties named BARI Tomato 14, BARI Tomato 15 and BARI Tomato 2 (Ratan) were used in this experiment as planting materials.

3.7 Treatments of the experiment

The experiment was consisted of two factors; (A) Different varieties of tomato and (B) Different plant growing media. The factors were as follows:

Factor (A) Different Tomato varieties

- i. V_1 = BARI Tomato 14
- ii. V2= BARI Tomato 15
- iii. V_3 = BARI Tomato 2 (Ratan)

Factor (B) Different plant growing media

- i. M_1 = Soil 95% +Cow dung 5% + Inorganic Fertilizer
- ii. M_2 = Soil 80% + Cow dung 15% + Vermicompost 5% + Inorganic Fertilizer
- iii. M₃= Coco dust 60% + Vermicompost 40% + Inorganic Fertilizer + Perlite
- iv. M₄= Coco dust 70% + Vermicompost 30% + Inorganic Fertilizer + Perlite

The following (3*4=12); twelve treatment combinations are:

V_1M_1	V_2M_1	V_3M_1
$V_1M_2 \\$	V_2M_2	V_3M_2
V_1M_3	V_2M_3	V_3M_3
V_1M_4	V_2M_4	V_3M_4

3.8 Design and layout of the experiment

The factorial experiment was laid out in a Randomized Complete Block Design (RCBD) with three replications. The 36 plants were planted in the earthen pot. The earthen pot size was 40 cm in diameter and 30 cm in height with the depth of 25 cm.

3.9 Raising of the Seedling

In rising of seedlings, a common procedure was followed in the seedbed. Seeds were sown in the seed bed on 8 November, 2018. Seedlings were raised in one seedbed on a relatively high land. The size of the seedbed was $3 \text{ m} \times 1 \text{ m}$. The soil was well prepared with spade and made into loose friable and dried mass to obtain fine tilth. All weeds and stubbles were removed. After 5 days seeds were sowing and seeds were covered with light soil to a depth of about 0.6 cm. Heptachlor 40 WP was applied @ 4 kg ha-1 around each seedbed as precautionary measure against ants and worm. Emergence of the seedlings took place within 6 to 8 days after sowing. Shading was provided by polythene over the seedbed to protect the young seedlings from scorching sun or heavy rain. Weeding, mulching and irrigation were done as and when required.

3.10 Preparation of plant growing media

The soil, coco dust and vermicompost were used according to treatment. According to the fertilizer recommendation guide-2012, the following Inorganic fertilizers such as Urea, TSP, MOP, Gypsum, Boric acid and Zinc oxide were applied as a source of N, P₂O₅, K₂O, S, B and Zn respectively. All Inorganic fertilizer and 1/3 Urea and 1/2 MOP were mixed in the soil during plant growing media preparation. The rest Urea and MOP were applied into three equal splits as required.

3.11 Pot preparation

According to the treatments earthen pots were filled 4 days before transplanting. Plant growing media were made completely stubbles and weed free.

3.12 Uprooting and transplanting of seedlings

Seedlings of 32 days old were uprooted separately from the seedbed and were transplanted in the beds in the afternoon of 10 December, 2018 maintaining one seedling in each pot. Before uprooting the seedlings, seedbed was watered to minimize damage of roots. After transplanting, seedlings were watered and also shading was provided for three days to protect the seedlings from the hot sun. Shading was kept after till the establishment of seedlings.

3.13 Intercultural operations

Intercultural operations were done whenever needed for better growth and development. Intercultural operations followed in the experiment were irrigation, weeding, staking and top dressing etc.

3.14 Irrigation

Irrigation was provided once in a day either at morning or at evening at early stage of seedling. After that irrigation was provided to the plants twice a day except the rainy days.

3.15 Weeding

Weeding was done whenever it was necessary, mostly in vegetative stage for better growth and development.

3.16 Stalking

Staking was given to each plant by bamboo sticks for support, when the plants were well established.

3.17 Top dressing

After basal dose, the remaining doses of urea were used as top-dressed in 3 equal installments at 15, 30 and 45 days after transplanting (DAT). The fertilizers were applied on both sides of plant rows and mixed well with the soil. Earthening up operation was done immediately after top-dressing with nitrogen fertilizer.

3.18 Plant Protection Measures

Melathion 57 EC was applied @ 2 ml/1L of water against the insect pests like cutworm, leaf hopper, fruit borer and others. The insecticide application was made fortnightly after transplanting and was stopped before second week of first harvest. Furadan 10 G was also applied during pot preparation as soil insecticide. Emitaf 20 SL @ 0.25 ml L-1 of water at 7 days interval for three weeks was also applied.

3.19 Harvesting

Harvesting was started during early ripe stage when the fruits attained slightly red color. Harvesting was done at 3 days' interval starting from 2 March and was continued up to 24 March 2019.

3.20 Data collection and recording

Experimental data were recorded from 30 DAT and continued until last harvest. The following data were recorded during the experimental period:

Plant height, Number of leaves per plant, Number of branches per plant, Number of flower per cluster, Number of flower per plant, Number of fruit per plant, Fruit number per plant, Fruit weight per plant

3.21 Procedure of Recording Data

Plant height

Plant height was measured from the sample plants in centimeter (cm) from the ground level to the tip of the highest leaf and means value was calculated. To observe the growth rate plant height was recorded at 20, 40 and 60 DAT.

Branches per plant

The total number of branches per plant was counted from each plant at 20 DAT, 40 DAT and 60 DAT.

Leaf per plant

Leaf number was counted from each plant at 20, 40 and 60 DAT.

Flower clusters per plant

The number of flower clusters produced per plant was counted and recorded.

Flowers per plant

The number of flower per plant was counted and recorded.

Fruits per plant

The number of fruits per plant was counted and recorded.

Fruit clusters per plant

The number of fruit clusters produced per plant was counted and recorded.

Individual fruit weight

Among the total number of fruits during the period from first to final harvest, fruit was considered for determining the individual fruit weight by the following formula:

Weight of individual fruit gram (g) = Total weight of fruits \div Total number of fruits

Fruit yield per plant

Fruit yield per plant was calculated by totaling fruit yield from first to final harvest and was recorded in (g).

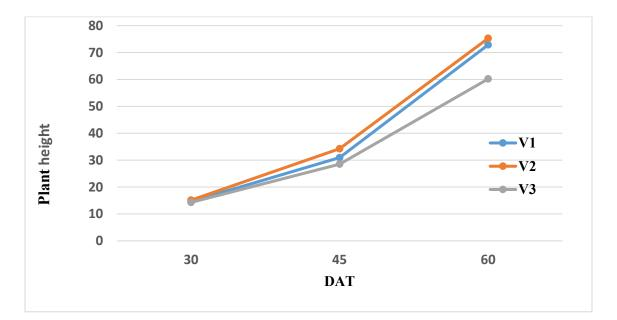
. CHAPTER IV

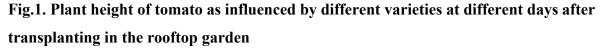
RESULTS AND DISCUSSION

The experiment was conducted to determine the effects of morphology and yield of tomato as influenced by different varieties and different growing media during *robi* season in the rooftop garden. The data of this study have been presented and expressed in table (s) and figures for discussion, comparison and understanding of the experimental findings. A summary of all the parameters have been shown in possible interpretation wherever necessary have given under the following headings.

4.1 Plant height (cm)

Plant height is one of the important parameter, which is positively correlated with the yield of tomato (Taleb, 1994). Plant height was recorded at 30, 45 and 60 days after transplanting (DAT) which showed significant differences to different varieties of tomato (Fig. 1 and Appendix IV). Result showed that, At 30 DAT, the highest plant height (15.14cm) was found from V₂ (BARI Tomato 15) on the other hand, the lowest plant height (14.30cm) was found from V₃ (BARI Tomato 2). At 45 DAT, the highest plant height (34.24cm) was found from V₂ (BARI Tomato 15) on the other hand the lowest plant height (28.53cm) was found from V₃ (BARI Tomato 2) and they are significantly different from one another. At 60 DAT, the highest plant height (75.28cm) was found from V₂ (BARI Tomato 15) on the other height (75.28cm) was found from V₂ (BARI Tomato 15) on the other hand, the lowest plant height 15) on the other hand, the lowest height was found from V₃ (BARI Tomato 2) and they are significantly different from one another.





V₁=BARI Tomato 14, V₂=BARI Tomao 15, V₃=BARI Tomato 2 (Ratan)

DAT=Days after transplanting

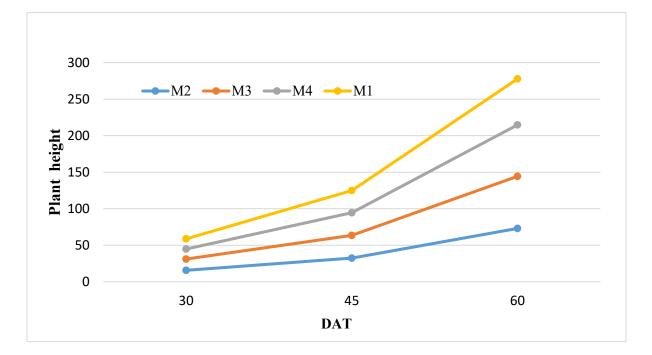


Fig.2. Plant height of tomato as influenced by different plant growing media at different days after transplanting in the rooftop garden

 M_1 = Soil 95% + Cow dung 5% + Inorganic Fertilizer

M₂= Soil 80% + Cow dung 15% + Vermicompost 5% + Inorganic Fertilizer

M₃= Cocodust 60% + Vermicompost 40% + Inorganic Fertilizer + Perlite

M₄= Cocodust 70% + Vermicompost 30% + Inorganic Fertilizer + Perlite

Hamid *et al.* (2005) also examined significant variation on plant height due to different varieties which are supported with the present result.

Significant variation was found on plant height of tomato at different growth stages affected by different growing media (Fig. 2 and Appendix IV). It was found that at 30 DAT, the highest plant height (15.69cm) was found from M_2 where the lowest plant height (13.72cm) was found from M_1 and they are not significantly different from one another. At 45 DAT, the highest plant height (32.43cm) was found from M_2 where the lowest plant height (30.38cm) was found from M_1 and they are not significantly different from one another. At 60 DAT, the highest plant height (73.03cm) was found from M_2 where the lowest plant height (63.014cm) was found from M_1 and they are significantly different from the present study and they found that different growing structures showed significant variation on plant height.

Treatment combination of different varieties and growing media showed significant variation on plant height (Table 1 and Appendix IV). Results indicated that at 30 DAT, the highest plant height (16.52cm) was found from the treatment combination of V₂M₂, where the lowest plant height (13.07cm) was found from the treatment combination of V₂M₁. At 45DAT, the highest plant height (34.65cm) was found from the treatment combination of V₂M₂ which was significantly identical where the lowest plant height (27.15cm) was found from the treatment combination of V₂M₂, the highest plant height (79.37cm) was found from the treatment combination of V₂M₂ which was significantly identical with V₂M₃ where the lowest plant height (54.33cm) was found from the treatment combination of V₃M₁. Metwally (2016) also found similar result with the present study and they found that different growing media showed significant variation on plant height.

	Plant height (cm)			
Treatment	30 DAT	45 DAT	60 DAT	
V ₁ M ₁	13.75 ef	30.41 d	70.74 d	
V_1M_2	15.27 с	32.22 c	74.48 b	
V1M3	15.26 c	30.67 d	73.41 bc	
V_1M_4	14.18 de	30.67 d	72.90 c	
V2M1	13.57 ef	33.56 b	63.96 e	
V_2M_2	16.52 a	34.65 a	79.37 a	
V2M3	16.11 ab	34.59 a	79.21 a	
V2M4	14.33 de	34.15 ab	78.60 a	
V ₃ M ₁	13.07 f	27.15 f	54.33 h	
V ₃ M ₂	15.30 bc	30.41 d	65.41 e	
V3M3	14.89 cd	28.43 e	62.48 f	
V3M4	13.93 e	28.07 e	58.55 g	
LSD	0.83	0.75	1.45	
CV(%)	3.36	1.43	1.24	

Table 1. Plant height of tomato as influenced by different varieties and plant growing media at different days after transplanting in the rooftop garden

 V_1 =BARI Tomato 14, V_2 = BARI Tomato 15, V_3 =BARI Tomato 2(Ratan)

 M_1 = Soil 95% + Cow dung 5% + Inorganic Fertilizer

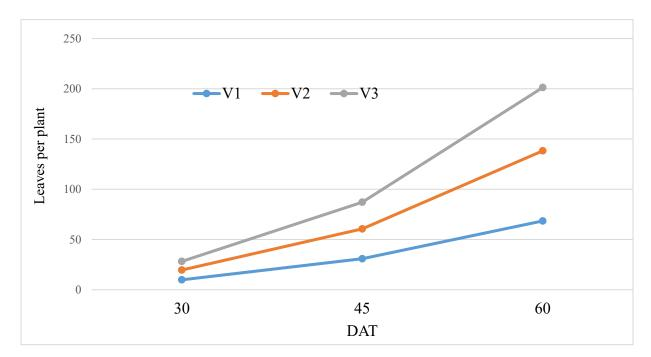
M₂= Soil 80% + Cow dung 15% + Vermicompost 5% + Inorganic Fertilizer

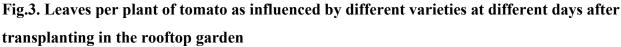
M₃= Coco dust 60% + Vermicompost 40% + Inorganic Fertilizer + Perlite

M₄= Coco dust 70% + Vermicompost 30% + Inorganic Fertilizer + Perlite

4.2 Number of leaves per plant

The formation of number of leaves per plant was influenced by tomato varieties at 30, 45 and 60 DAT (Fig 3 and Appendix V). Leaf is the main photosynthetic part and it is very crucial part of plant. So leaf number is very important character for plant growth and development. Significant variation was observed in terms of number of leaves plant⁻¹ at all growth stages influenced by different variety of tomatoes (Fig. 3 and Appendix V). At 30 DAT, the highest number of leaves plant⁻¹ (9.91) was found from V₁ (BARI Tomato 14) where the lowest number of leaves plant⁻¹ (8.58) was found fromV₃ (BARI Tomato 2) and they are not significantly different from one another. At 45DAT, the highest number of leaves plant⁻¹ (30.92) was found from V₁ (BARI Tomato 14) where the lowest number of leaves plant⁻¹ (26.58) was found from V₃ (BARI Tomato 2) Similarly, at 60DAT, the highest number of leaves plant⁻¹ (69.75) was found from V₂ (BARI Tomato 15) where the lowest number of leaves plant⁻¹ (63) was found from V₃ (BARI Tomato 2) which are significantly different from one another. Similar results was also observed by Bhati (2017) and found that variety showed significant variation on leaf number.





V₁=BARI Tomato 14, V₂=BARI Tomao 15, V₃=BARI Tomato 2 (Ratan)

DAT=Days after transplanting

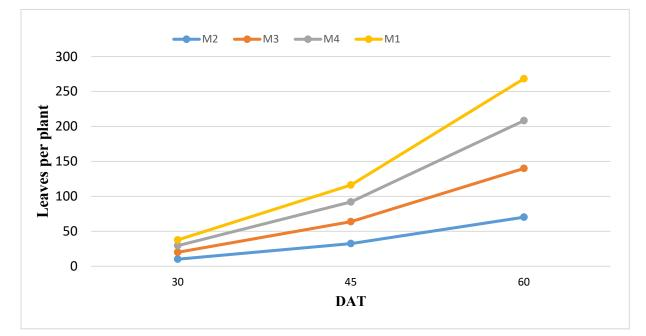


Fig.4. Leaves per plant of tomato as influenced by different plant growing media at different days after transplanting in the rooftop garden

- M_1 = Soil 95% + Cow dung 5% + Inorganic Fertilizer
- M₂= Soil 80% + Cow dung 15% + Vermicompost 5% + Inorganic Fertilizer
- M₃= Coco dust 60% + Vermicompost 40% + Inorganic Fertilizer + Perlite
- M₄= Cocodust 70% + Vermicompost 30% + Inorganic Fertilizer + Perlite

Different plant growing media showed significant influence on number of leaves plant⁻¹ at different growth stages (Fig. 4 and Appendix V). It was observed that at 30 DAT, the highest number of leaves plant⁻¹ (10.11) was found from M₂ where the lowest number of leaves plant⁻¹ (8.22) was found from M₁ and they are not significantly different from one another. At 45DAT, the highest number of leaves plant⁻¹ (32.44) was found from M₂ where the lowest number of leaves plant⁻¹ (24.22) was found from M₁, and they are significantly different from one another. At 60 DAT, the highest number of leaves plant⁻¹ (60) was found from M₁.

Interaction effect of different varieties and plant growing media gave significant variation on number of leaves plant⁻¹ at different growth stages of tomato (Table 2 and Appendix V). At 30 DAT, the highest number of leaves plant⁻¹ (11) was found from the treatment combination of V_2M_2 where the lowest number of leaves plant⁻¹ (8) was found from the treatment combination of V_3M_1 . At 45DAT, the highest number of leaves plant⁻¹ (34.33) was found from the treatment combination of V_2M_2 , where the lowest number of leaves $plant^{-1}$ (23.33) was found from the treatment combination of V_3M_1 . At 60 DAT, the highest number of leaves plant⁻¹ (72) was found from the treatment combination of V1M2 where the lowest number of leaves $plant^{-1}(55)$ was found from the treatment combination of V_3M_1 .

Treatment	Number of leaves plant ⁻¹					
	30 DAT	45 DAT	60 DAT			
V_1M_1	8.66 de	24.66 gh	60.23 g			
V_1M_2	10.66 ab	34.33 a	72.12 a			
V ₁ M ₃	10.33 bc	32.66 bc	71.12 b			
V_1M_4	10.33 c	32.12 c	71.12 b			
V_2M_1	8.12 f	24.66 gh	65.45 e			
V_2M_2	11.34 a	34.45 ab	72.55 a			
V ₂ M ₃	10.56 c	33.33 abc	72.11 a			
V_2M_4	10.12 c	26.66 ef	70.11 c			
V_3M_1	8.67 f	23.33 h	55.54 h			
V_3M_2	9.27 d	29.71 b	67.66 d			
V ₃ M ₃	9.12 d	28.11 de	67.33 d			
V ₃ M ₄	8.33 ef	26.22 fg	62.12 f			
LSD	0.57	1.50	0.94			
CV(%)	3.58	3.05	0.83			

Table 2. Number of leaves per plant of tomato as influenced by different varieties and plant growing media at different days after transplanting in the rooftop garden

 V_1 =BARI Tomato 14, V_2 = BARI Tomato 15, V_3 =BARI Tomato 2(Ratan)

 M_1 = Soil 95% + Cow dung 5% + Inorganic Fertilizer

M₂= Soil 80% + Cow dung 15% + Vermicompost 5% + Inorganic Fertilizer

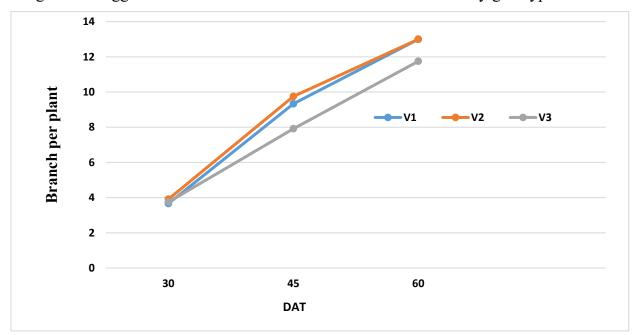
M₃= Coco dust 60% + Vermicompost 40% + Inorganic Fertilizer + Perlite

M₄= Cocodust 70% + Vermicompost 30% + Inorganic Fertilizer + Perlite

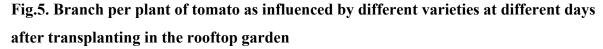
4.3 Number of branch per plant

It is found that proper vegetative growth is an important factor for increasing the fruit yields of different crops including tomato. The formation of branches of a plant is the character of vegetative growth.

Significant influence was recorded on number of branches plant⁻¹ at 30, 45 and 60 DAT affected by different varieties of tomato (Fig. 5 and Appendix VI). At 30 DAT, the highest number of branches plant⁻¹ (3.91) was found from V₂ (BARI Tomato 15) where the lowest number of branches plant⁻¹ (3.66) was found from V₁ (BARI Tomato 14). At 45DAT, the highest number of branches plant⁻¹ (9.75) was found from V₂ (BARI Tomato 15) where the lowest the lowest number of branches plant⁻¹ (7.91) was found from V₃ (BARI Tomato 2). At 60 DAT, the highest number of branches plant⁻¹ (13) was found from V₁ (BARI Tomato 14) where the lowest number of branches plant⁻¹ (11) was found from V₃ (BARI Tomato 14). Similar results were also observed by Bhati (2017) and Hamid *et al.* (2005) who found that variety had significant effect on number of branches per plant of tomato. Therefore



altogether it suggest that number of branch of tomato is influenced by genotype of tomato.



V₁=BARI Tomato 14, V₂=BARI Tomao 15, V₃=BARI Tomato 2 (Ratan)

DAT=Days after transplanting

Significant influence was identified on number of branches plant⁻¹ at 30, 45 and 60 DAT affected by different plant growing media (Fig. 6 and Appendix VI). At 30DAT, the highest number of branches plant⁻¹ (4.11) was found from M₂ where the lowest number of branches plant⁻¹ (3.11) was found from M1 and they are not significantly different from one another. At 45DAT, the highest number of branches plant⁻¹ (9.77) was found from M₂ where the lowest number of branches plant⁻¹ (13.22) was found from M₂ where the lowest number of branches plant⁻¹ (11.61) was found from M₁ and they are not significantly different from one another. At 45DAT, the highest number of branches plant⁻¹ (11.61) was found from M₂ where the lowest number of branches plant⁻¹ (11.61) was found from M₁ and they are not significantly different from one another.

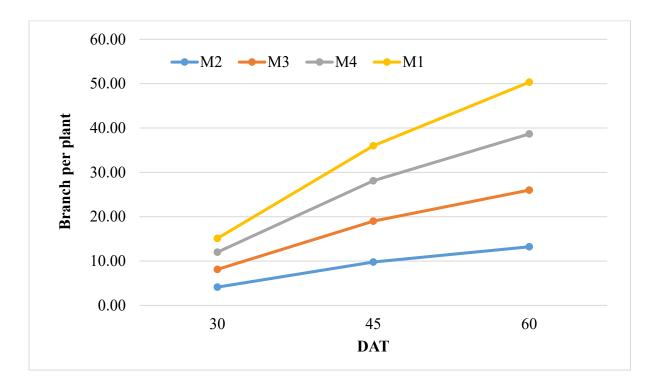


Fig.6. Branch per plant of tomato as influenced by different plant growing media at different days after transplanting in the rooftop garden M_1 = Soil 95% + Cow dung 5% + Inorganic Fertilizer

 M_1 Soil 95% + Cow dung 5% + Inorganic Fertilizer M_2 = Soil 80% + Cow dung 15% + Vermicompost 5% + Inorganic Fertilizer

 W_2 = Soft 80% + Cow dung 13% + verificompost 3% + morganic Fertilizer

 M_3 = Coco dust 60% + Vermicompost 40% + Inorganic Fertilizer + Perlite

M₄= Cocodust 70% + Vermicompost 30% + Inorganic Fertilizer + Perlite

The significant variation was remarked on number of branches plant⁻¹at 30, 45 and 60 DAT influenced by treatment combination of different varieties and growing media (Table 3 and Appendix VI). At 30 DAT, the highest number of branches plant⁻¹(4.34) was found from the treatment combination of V_2M_2 which was not significantly different from all other treatment combinations where the lowest number of branches plant⁻¹ (3.00) was found from the treatment combination of V_3M_1 . At 45 DAT, the highest number of branches plant⁻¹ (11.00) was found from the treatment combination of $V_2 M_2$ which was not statistically different from one another where the lowest number of branches plant⁻¹ (7.00) was found from the treatment combination of V_3M_1 . At 60 DAT, the highest number of branches plant⁻¹ (14) was found from the treatment combination of V_3M_1 . At 60 DAT, the highest number of branches plant⁻¹(14) was found from the treatment combination of V_3M_1 . At 60 DAT, the highest number of branches plant⁻¹(14) was found from the treatment combination of V_3M_1 . At 60 DAT, the lowest number of branches plant⁻¹(11.0) was found from the treatment combination of V_3M_1 . At 60 DAT, the highest number of branches plant⁻¹(11.0) was found from the treatment combination of V_3M_1 .

Treatment	Nu	Number of branches plant ⁻¹					
	30DAT	45DAT	60DAT				
V_1M_1	3.00 d	8.66 cd	12.11 d				
V_1M_2	4.12 ab	10.00 b	14.12 a				
V_1M_3	4.23 ab	9.66 b	13.43 c				
V_1M_4	3.66 bc	9.00 c	13.15 c				
V2M1	3.00 d	8.00 e	12.56 d				
V2M ₂	4.33 a	11.00 a	13.66 ab				
V2M3	4.33 a	10.11 b	13.33 bc				
V2M4	4.00 ab	10.04 b	13.00 c				
V_3M_1	3.33 cd	7.05 f	11.00 e				
V_3M_2	4.00 ab	8.33 de	12.11 d				
V ₃ M ₃	4.00 ab	8.33 de	12.44 d				
V_3M_4	3.66 bc	8.00 e	12.23 d				
LSD	0.6536z	0.5314	0.4169				
CV(%)	10.22	3.49	1.96				

Table 3. Number of branches per plant of tomato as influenced by different varieties and plant growing media at different days after transplanting in the rooftop garden

V₁=BARI Tomato 14, V₂=BARI Tomato 15, V₃=BARI Tomato 2(Ratan)

M₁= Soil 95% + Cow dung 5% + Inorganic Fertilizer

M₂= Soil 80% + Cow dung 15% + Vermicompost 5% + Inorganic Fertilizer

M₃= Coco dust 60% + Vermicompost 40% + Inorganic Fertilizer + Perlite

M₄= Cocodust 70% + Vermicompost 30% + Inorganic Fertilizer + Perlite

4.4 Number of flower clusters per plant

There was a significant difference among the growing media and varieties in the number of flower clusters per plant (Table. 4 and Appendix VII). , the maximum number of flower cluster (7.33) was produced in V_1 (BARI Tomato 14). The minimum number of flower cluster per plant (6.42) was produced in V_3 (BARI Tomato 2). These result are consistent with the morphological data with this present study including plant height (Fig.1), leaf number (Fig.3) and branches per plant (Fig.5). Therefore it suggest that genotype character is one of the key factor for the development of reproductive parameter - Number of flower cluster per plant of tomato.

The different growing media showed significant variation in the number of flower cluster per plant (Table. 4 and Appendix VII). The result showed that, the maximum number of flower cluster per plant (7.55) was produced from M_2 whereas M_1

produced the minimum number of flowers per cluster (5.88) .This result are also consistent with the finding of different morphological characters of tomato such as plant height (Fig. 2), leaf number (Fig. 4) and branches per plant (Fig. 6) of this study. These results indicate that proper composition of organic fertilizer along with Inorganic fertilizer both in soil and soilless media provide better vegetative and reproductive growth of tomato in the rooftop garden.

A significant variation among the treatment combinations in number of flowers cluster per plant (Table. 4 and Appendix VII). The maximum number of flowers cluster per (8.0) was found in V_1M_2 treatment combination and the minimum number of flowers cluster per plant (5.34) was found in V_3M_1 treatment combination. This result are also consistent with the finding of different morphological characters of tomato such as plant height (Table. 1), leaf number (Table. 2) and branches per plant (Table. 3) of this study. These results indicate that proper composition of organic fertilizer along with Inorganic fertilizer both in soil and soilless media provide better vegetative and reproductive growth of tomato in the rooftop garden.

4.5 Number of flowers cluster⁻¹

Number of flowers cluster⁻¹ was not significantly influenced by different varieties of tomato (Table 4 and Appendix VII). But it was observed that the highest number of flowers cluster⁻¹ (3.66) was found from V₁ (BARI Tomato 14) where the lowest number of flowers cluster⁻¹ (2.08) was found from V₃ (BARI Tomato 2).Hamid *et al.* (2005) also found similar result with the present study.

Different growing media showed significant influence on number of flowers cluster¹ of tomato (Table 4 and Appendix VII). Results revealed that the highest number of flowers cluster⁻¹ (3.34) was found from M_2 where the lowest number of flowers cluster⁻¹ (2.34) was found from M_1 .

Interaction effect of different varieties and plant growing structures gave significant variation on number of flowers cluster⁻¹ of tomato (Table 6 and Appendix VII). Results exposed that the highest number of flowers cluster⁻¹ (4.0) was found from the treatment combination of V_1M_2 where the lowest number of flowers cluster⁻¹ (1.33) was found from V_3M_1 and they are not significantly different from other.

4.6 Number of flowers per plant

There was a difference among the growing media in the number of flowers per plant. The maximum number of flower (27.16) was produced in V₁ (BARI Tomato 14) The minimum number of flower per plant (13.58) was produced in V₃ (BARI Tomato 2). The different plant growing medium showed significant variation in the number of flower per plant. The maximum number of flower per plant (32.00) was produced from M₂ and M₁ treatment produced the minimum number of flower (24.00) (table 5 Appendix V). A significant variation was observed among the treatment combinations in number of flowers per plant. The maximum number of flower per plant (32) was found in V₁M₂ treatment combination, whereas the minimum number of flower per plant (7) was found in V₃M₁.

4.7 Number of fruits plant⁻¹

Significant influence was found on number of fruits plant⁻ affected by different variety of tomato (Table 4 and Appendix VII). It was noted that the highest number of fruits plant⁻¹ (19.55) was found from V₁ (BARI Tomato 14) where the lowest number of fruits plant⁻¹ (15.33) was found from V₃ (BARI Tomato 2). The result obtained from the present study was similar with the findings of Hamid *et al.* (2005).

Significant influence was identified on number of fruits plant⁻¹ affected by different plant growing media (Table 4 and Appendix VII). It was indicated that the highest number of fruits plant⁻¹ (19.56) was found from M₂ where the lowest number of fruits plant⁻¹ (14.77) was found from M₁. Metwally (2016) and Bouzo and Favaro (2016) also found similar results with the present study.

Remarkable variation was noted on number of fruits plant⁻¹ influenced by treatment combination of different varieties and plant growing media (Table 5 and Appendix VII). Results verified that the highest number of fruits plant⁻¹ (19.00) was found from the treatment combination of V_1M_2 . The lowest number of fruits plant⁻¹ (15.33) was found from the treatment combination of V_3M_1 .

4.8 Yield of fruits (gm) per plant

The different plant growing structures of tomato influenced on the yield of fruits per plant. The maximum yield of fruits per plant (1007.0) was obtained from V_2 and the minimum yield of fruits per plant (998.3) was obtained from V_3 .

The different time of different plant growing medium had significant effect on the yield of fruits per plant. The maximum yield of fruits per plant (1168.9) was produced by M_2 and M_1 produced the minimum yield of fruits per plant (838.9).

The combined effect of different varieties and different plant growing medium was significant on yield of fruit per plant. The highest yield of fruits per plant (1110.00) was obtained from $V_1 M_2$ which was statistically identical with other. The lowest yield of fruits per plant (650.7) was obtained from $V_3 M_1$.

Table. 4. Yield and yield contributing parameters of tomato as influenced by
different varieties and plant growing media at different days after transplanting in
the rooftop garden

		Yield contributing parameters						
Treatment	Number of	Number of	Number of	Number	Yield			
	flower	flowers	flowers	of fruits	plant ⁻¹ (g)			
	clusters	cluster ⁻¹	plant ⁻¹	plant ⁻¹				
	plant ⁻¹							
		Effect of	variety					
V ₁	7.33 a	3.66 a	27.16 a	19.16 a	1007.20 b			
V2	7.16 a	3.41 a	24.75 a	18.16 a	1012.5 a			
V3	6.41 b	2.08 b	18.87 b	15.33 b	998.3 c			
LSD0.05	0.41	0.32	2.45	0.27	1.45			
CV (%)	7.02	12.63	13.26	4.67	0.28			
	Effect	of plant growing n	nedia in rooftop g	arden				
M_1	5.88 c	2.33 b	24.00 b	14.55 c	838.9 d			
M2	7.55 a	3.33 a	32.44 a	19.55 a	1108.9 a			
M3	7.45 ab	3.33 a	29.00 a	11.44 a	1030.6 b			
M4	7.00	3.22 a	26.88 b	10.78 b	910.4 c			
LSD0.05	0.47	0.37	2.83	0.32	1.68			
CV (%)	7.02	12.63	13.26	4.67	0.28			

V₁=BARI Tomato 14, V₂=BARI Tomato 15, V₃=BARI Tomato 2(Ratan)

 M_1 = Soil 95% + Cow dung 5% + Inorganic Fertilizer

M₂= Soil 80% + Cow dung 15% + Vermicompost 5% + Inorganic Fertilizer

M₃= Coco dust 60% + Vermicompost 40% + Inorganic Fertilizer + Perlite

M₄= Cocodust 70% + Vermicompost 30% + Inorganic Fertilizer + Perlite

Table. 5. Yield and yield contributing parameters of tomato as influenced by
combined effect of varieties and plant growing media at different days after
transplanting in the rooftop garden

	Yield contribu	iting paramet	ers		
Treatment	Number of flower clusters plant ⁻¹	Number of flowers cluster ⁻¹	Number of flowers plant ⁻¹	Number of fruits plant ⁻¹	Yield plant ⁻¹ (g)
V_1M_1	6.33 cd	3.00 b	24.00 c	16.00 d	840.0 i
V_1M_2	8.00 a	4.00 a	32.00 a	19.00 a	1110.0 a
V ₁ M ₃	7.66 ab	4.00 a	30.67 ab	17.67 a	1100.0 c
V ₁ M ₄	7.33 ab	3.67 a	27.00 b	17.00 b	913.0 f
V ₂ M ₁	6.00 de	2.67 bc	26.00 c	16.00 d	845.0 h
V ₂ M ₂	7.66 ab	3.67 a	28 00 ab	18.00 a	1105.0 b
V ₂ M ₃	7.66 ab	3.67 a	28 00 ab	17.67 a	1070.0 d
V ₂ M ₄	7.33 ab	3.67 a	27.00 b	17.00 b	920.0 e
V ₃ M ₁	5.33 e	1.33 d	20.00 d	15.33 e	650.71
V ₃ M ₂	7.00 bc	2.33 c	26.33 c	17.00 b	880.7 g
V ₃ M ₃	7.00 bc	2.33 c	26.33 c	16.67 bc	749.7 j
V ₃ M ₄	6.33 cd	2.33 c	24.67 c	16.33 cd	718.63 k
LSD _{0.05}	0.82	0.65	4.90	0.54	2.91
CV (%)	7.02	12.63	13.26	4.67	0.28

V₁=BARI Tomato 14, V₂ = BARI Tomato 15, V₃=BARI Tomato 2(Ratan)

 M_1 = Soil 95% + Cow dung 5% + Inorganic Fertilizer

M₂= Soil 80% + Cow dung 15% + Vermicompost 5% + Inorganic Fertilizer

M₃= Coco dust 60% + Vermicompost 40% + Inorganic Fertilizer + Perlite

M₄= Cocodust 70% + Vermicompost 30% + Inorganic Fertilizer + Perlite

CHAPTER V SUMMARY AND CONCLUSION

This experiment was conducted at the rooftop garden of Department of Agricultural Botany of Sher-e-Bangla Agricultural University, Dhaka, Bangladesh during the period from November 2018 to March 2019 to investigate the response of different tomato varieties to different plant growing media in the rooftop garden. Two factors were used in the experiment, viz. three types of variety and four types of plant growing media. Two factors as Factor A consisted of three varieties viz. V₁ (BARI Tomato 14), V₂ (BARI Tomato 15) and V₃ (BARI Tomato 2) and Factor B comprised of four plant growing media viz. M_1 (Soil 95% +Cow dung 5% + Inorganic Fertilizer), M₂ (Soil 80% + Cowdung 15% + Vermicompost 5% + Inorganic Fertilizer), M₃ (Coco dust 60% + Vermicompost 40% + Inorganic Fertilizer + Perlite), M₄ (Cocodust 70%) + Vermicompost 30% + Inorganic Fertilizer + Perlite). The experiment was laid out in a Randomized Complete Block Design (RCBD) with three replications. Data on different growth, yield contributing parameters and yield were recorded and analyzed significantly. The recorded data on different morphological, yield and yield contributing parameters were significantly influenced by different varieties and plant growing media and also their combination.

In terms of varietal performance, considering morphological parameters, the highest plant height (15.14, 34.24 and 75.28 cm) at 30, 45 and 60 DAT respectively were found from V_2 , highest number of leaves plant⁻¹ (9.91, 30.92, and 69.75) at 30, 45 and 60 DAT respectively were found from V_1 and highest number of branches plant⁻¹ (3.91, 9.75, and 13) at 30, 45 and 60 DAT respectively were found from V_2 (BARI Tomato 15).

Considering yield and yield contributing parameters, the highest number of flower clusters plant⁻¹ (7.33), Number of flowers cluster⁻¹(3.66), highest number of flowers plant⁻¹ (27.16), highest number of fruits plant⁻¹ (19.55) and highest yield plant⁻¹ (1007.20 g) were also found from V₂ (BARI Tomato 15). On the other hand, V₃ (BARI Tomato 2) gave the lowest plant height (14.30, 28.53, 14.30cm at 30, 45 and

60 DAT respectively), lowest number of leaves plant⁻¹ (8.53, 26.58, and 63 at 30, 45 and 60 DAT respectively) and lowest number of branches plant⁻¹ (3.66, 7.91 and 11 at 30, 45 and 60 DAT respectively). Again, the lowest number of flower clusters plant⁻¹ (6.42), Number of flowers cluster⁻¹(2.08), lowest number of flowers plant⁻¹ (13.58), lowest number of fruits plant⁻¹ (13.33) and lowest yield plant⁻¹ (998g) were also found from V₃ (BARI Tomato 2).

In terms of the studied parameters affected by different plant growing media, the highest plant height (15.69, 32.43 and 73.63 cm at 30, 45 and 60 DAT respectively), highest number of leaves plant⁻¹ (10.11, 32.44 and 70.22 at 30, 45 and 60 DAT respectively) and highest number of branches plant⁻¹(4.11, 9.77 and 13.22 at 30, 45 and 60 DAT respectively) were found from M₃. Similarly, the highest number of flower clusters plant⁻¹ (7.55), highest number of flowers cluster⁻¹ (3.34), highest number of flowers plant⁻¹ (10.89 g) were also achieved from M₂. Meanwhile, the lowest plant height (13.72, 30.38 and 63.14 cm at 30, 45 and 60 DAT respectively), lowest number of leaves plant⁻¹ (8.23, 24.22 and 60.00 at 30, 45 and 60 DAT respectively), lowest number of branches plant⁻¹ (3.11, 7.88 and 11.61 at 30, 45 and 60 DAT respectively) were found from M₁. Accordingly, the lowest number of flowers plant⁻¹ (24.12), lowest number of flowers clusters plant⁻¹ (14.77) and lowest yield plant⁻¹ (838.9g) were also found from M₁.

Regarding treatment combination of different varieties and plant growing structures, the highest plant height (16.52, 34.65 and 79.37 cm at 30, 45 and 60 DAT respectively) was observed from the treatment combination of V_2M_2 whereas the highest number of leaves plant⁻¹ (11.00, 34.33 and 72.00 at 30, 45 and 60 DAT respectively) and highest number of branches plant⁻¹ (4.34, 11.75 and 14.25 at 30, 45 and 60 DAT respectively) were found from the treatment combination of V_1M_2 and V_2M_2 . The highest number of flower clusters plant⁻¹ (8.00), highest number of flowers plant⁻¹ (32.12), highest number of fruits plant⁻¹ (19.25) and highest yield plant⁻¹ (1110.00 g) were also found from the treatment combination of V_1M_2 . On the contrary, the lowest plant height (13.07, 27.15 and 54.33 cm at 30, 45 and 60 DAT respectively), lowest number of leaves plant⁻¹ (8.00, 23.50 and 55.50 at 30, 45 and 60 DAT respectively) and lowest number of branches plant⁻¹(3.00, 7.25 and 11.50 at 30,45 and 60 DAT respectively) were found from the treatment combination of V₃M₁. This treatment combination, V₃M₁ also gave the lowest number of flower clusters plant⁻¹ (5.34), lowest number of flowers plant⁻¹ (17.50), lowest number of fruits plant⁻¹ (15.50) and lowest yield plant⁻¹ (650g).

From the above findings under the present study, it can be concluded that the most of the yield and yield contributing parameters of tomato on rooftop garden was increased while using the variety V_1 (BARI Tomato 14) and V_2 (BARI Tomato 15) with combination of plant growing media M_2 (Soil 80% + Cow dung 15%+ Vermicompost 5% + Inorganic Fertilizer) and M_3 (Coco dust 60% + Vermicompost 40% + Inorganic Fertilizer + Perlite). It was found that number of fruits per plant were highest in M_2 but fruit weight per plant were highest in M_3 , ultimately the yield was about same on that two media.

Considering the situation of the present experiment, further studies in the following areas may be suggested:

- 1. Further study is needed in the rooftop garden for definite results of the present experiment.
- 2. Other variety can be included to conduct related experiment.
- 3. Some other plant growing media can be included for further experiment in the rooftop garden.
- 4. Scope to conduct similar experiment for *kharif* season in the rooftop garden.

REFERENCES

- Ahmed, B., Kamruzzaman, M., Zhu, X., Rahman, M., Shahinoor and Choi, K. 2013.Simulating land cover changes and their impacts on land surface temperature in Dhaka, Bangladesh. Remote Sensing, 5(11), pp. 5969-5998.
- Ahmed, S.U., Saha, H.K, Rahman L. and Sharfuddin. A.F.M. 1986. Performance of some advance lines of tomato. Bangladesh Hort., 14(1): 47-48.
- Ajlouni, M.M., Shibli, R.A., Hussein, A. and Ereifej, K.I. 1996. Seasonal distribution of yield of tomato (*Lycopersicon esculentum* Mill) cultivars grown in Jordan. Indian J. Agric. Sci., 66(9): 541-545.
- Ali, H. M. and Siddique. M. A., 1974. Effect of cycocel of plant size and fruiting responses of tomato. Bangladesh Hort., 2(2): 5-10.
- Arabi, R., Shahidan, M. F., Kamal, M. S. M., Ja'afar, M. F. Z. B. and Rakhshandehroo, M. 2015. Mitigating urban heat island through green roofs, Current World Environ. 10 (1): 918-927.
- BBS (Bangladesh Bureau of Statistics). 2013-2014. Statistical Pocketbook 2000,Bangladesh Bureau of Statistics Ministry of Planning, Bangladesh, Dhaka.
- Berry, S.Z., Wiese K.L. and Aldriel. T.S. 1995. "Ohio 85563" hybrid processing tomato. Hort. Sci. 30 (1): 159 -161.
- Bhangu, J. S. and Singh. S. 1993. Comperative performance of tomato cultivars under rainfed conditions of kandi area (Punjab). J. Panjab Hort., 33(1/2): 123 -126.
- BINA. 1998. New varieties of summer tomato Tomato-2 and BINA Tomato-3 (Folder in Bengali). Bangladesh Institute of Nuclear Agriculture, Mymensingh.
- Bouzo, C. A. and Favaro, J. C. 2016. Container size effect on the plant production and precocity in tomato (*Solanum lycopersicum* L.). *Bulgarian J. Agri. Science*, 21 (2):325–332.

- Carter, T. L. and Rasmussen, T. 2006. Hydrologic Behavior of Vegetated Roofs. In Journal of the American Water Resources Association Paper #05090. Middleburg, VA: American Water Resources Association.
- Celik, S., William A. Retzlaff, W. A. and Morgan, M. 2010. Evaluation of energy savings for buildings with green roofs having different vegetation. International High Performance Buildings Conference. Paper 24.
- El-Fakhrani, Y. M, 1999. Response of potato plants irrigated with different levels of saline water to organic manuring and N fertilization. Annals of Agricultural Science, Moshtohor. Saudi Arabia. 37 (2): 1553-1564.
- Eumorfopoulou, E. and Aravantinos, D. 1998. The Contribution of a Planted Roof to the Thermal Protection of Buildings in Greece, Energy and Buildings. **27**:29-36
- Fioreze, C. and Ceretta, C. A. 2006. Organic sources of nutrients in potato production systems. Extensao Rural do RS (EMATER/RS-ASCAR), Brazil. Ciencia-Rural. 36(6): 1788-1793[Cited from ort.Abst.48:4013(1978)]
- Gomes, J.G., Menezes Sobrinho, J.A.D. and Fernendes, F.T. 1970. Tomato variety trails to improve yield and disease resistance. Pesquisa Agro. Pecuaria Brasilaria., 5: 255-258. [Cited from Hort. Abst. 42: 1402 (1972)]
- Goutam K. H., Goutam B. and Susanta K. C. February 2011. The effect of vermicompost and other fertilizers on cultivation of tomato plants. J. Hort. and Forestry, 3(2):pp. 42-45.
- Hoque, M. M., Mia, C. M. and. Ali, K. M 1975. A study on the performance of different varieties of tomato. Bangladesh Hort.,3 (1): 37-40.
- Hui, S. C. M. 2006. Benefits and potential applications of green roof systems in Hong Kong, In Proceedings of the 2nd Megacities International Conference, Guangzhou, China, pp. 351-360.
- Jagadeesha V M., 2008 department of seed science and technology, effect of organic manures and biofertilizers on growth, seed yield and quality in tomato

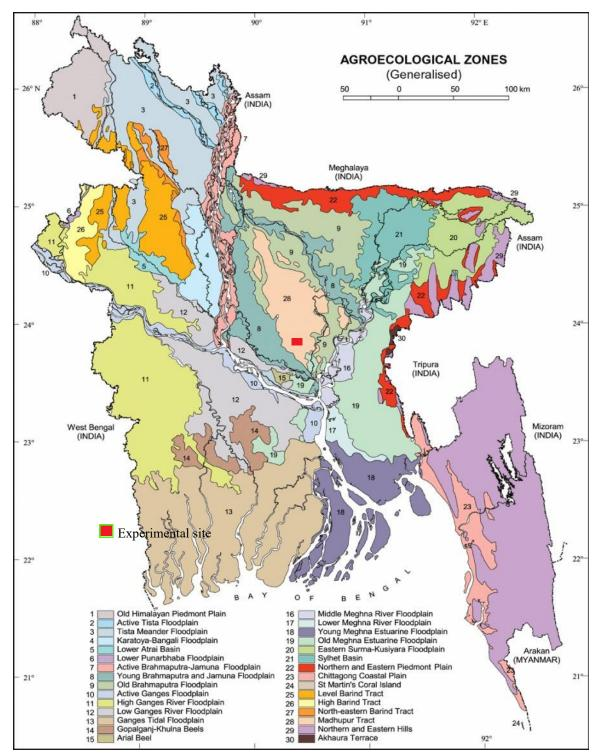
(Lycopersicon esculentum Mill.) cv. Megha University of Agriculture Sciences, Dharwad, AC, Dharwad-580005 Karnataka State, India .

Kalloo. 1989. Tomato (Lycopersicon esculentum Mill). Indian Hort., 33 (1): 12-15.

- Keller, H. 1985. International and Institute of Public Health Nutrition. Bangladesh Nutritional Blindness Study 1982-83, Dhaka.
- Klikocka, H., Haneklaus, Schnug, E. S. 2006. Effects of soil tillage methods and organic fertilizer application on potato growth and residual soil nitrogen content. Poland. Fragmenta Agronomica. 29(3): 159-169.
- Kostopoulou, P., Radoglou, K., Papanastasi, O. and Adamidou, C.(2011). Effect of miniplug container depth on root and shoot growth of four forest tree species during early developmental stages. *Turk. J. Agric. For.* 35: 379-390.
- Kushwah, V.S., Singh, S.P., Lal, S.S. 2005. Effect of manures and fertilizers on potato (Solanum tuberosum) production. India. Potato-J, 32(3/4): 157-158.
- Liu, K. 2002. Energy Efficiency and Environmental Benefits of Rooftop Gardens. Construction Canada, **44**(2):17, 20-23.
- Metwally, N. E. 2016. Effect of using different substrate culture systems on growth and production of hot pepper grown in rooftops gardens. *Int. J. Environ.* **5**(2):25-35.
- NeSmith, D. S. and Duval, J. R. (1984). The effect of container size. HortTech.,8(4): 495–498.
- Nileema, S.G. and Sreenivasa, M. N. 2011. Influence of liquid organic manures on growth, nutrient content and yield of tomato (Lycopersicon esculentum Mill.) in the sterilized soil. Karnataka J. Agric. Sci., 24 (2) : 153-157.
- Norman, J.C. 1974. Some observation on the performance of 13 tomato cultivars at Kummasi Ghana. Ghana J. Agric., 7(1): 51-56 [Cited from Hort. Abs. 45(12): 968].
- Ouellette, N., Walters, S.A. and Midden, K.S. 2013. Fertility management for tomato production on an extensive green roof. *J. Living Architecture*. 1(1):1-14.

- Prasad, A. and Prasad R. 1977. Studies on varietal performance of tomato. Prog. Agric., 9(2): 57-61.
- Sarker, A. and Hoque, M. M., 1980. Studies on the comparative characters and yield of seven varieties of tomato. Proc. 4thand 5thBangladesh Sci. Con., 2-5 March, BAAS, Dhaka, p.18.
- Sathish, K., Raguraman, S. and Ganapathy, N. 2009. Biorational effects of organic manures, botanicals and biopesticides against tomato fruit borer, Helicoverpa armigera and its egg parasitoid, Trichogamma chilonis. Madras Agric. J.96(1/6) pp. 243-250.
- Sharma, A., Conry, p., Fernando, H. J. S., Hamlet, A. F., Hellmann, J. J. and Chen, F. 2016. Green and cool roofs to mitigate urban heat island effects in the Chicago metropolitan area: evaluation with a regional climate model, Environ. Res. Lett. 1:1-15.
- Singh, S. P. and Kushwah, V.S. 2006. Effect of integrated use of organic and-Inorganic sources of nutrients on potato (Solanum tuberosum) production. Indian J. Agrono., 51(3): 236-238
- Singh, S. P. and Kushwah, V.S. 2006. Effect of integrated use of organic and-Inorganic sources of nutrients on potato (Solanum tuberosum) production. *Indian J. Agrono.*, 51(3): 236-238
- Tomalty, R. and Komorowski, B. 2010. The Monetary Value of the Soft Benefits of Green Roofs. Canada Mortgage and Housing Corporation, (CMHC)
- Wong, E. Akbari, H, Bell, R. and Cole, D. 2011. Reducing urban heat islands: compendium of strategies Environmental Protection Agency

APPENDICES



Appendix I. Agro-Ecological Zone of Bangladesh showing the experimental location

Fig.7. Experimental site

Appendix II: Monthly record of air temperature, rainfall, relative humidity and sunshine hours of the experimental site during the period from November to March (2018-2019)

Year Month	Average Air temperature (°F)		Total rainfall	Average	Average sunshine		
	WIOIT	Maximum	Minimum	Average	(mm)	RH (%)	hours
	November	85.3	66.6	85.3	34.4	53	8
	December	79.5	57.4	79.5	12.8	50	9
2018- 2019	January	77.7	54.9	70.5	7.7	47	9
2019	February	82.6	59.9	57.6	28.9	38	8.1
	March	90.5	68.7	60.7	65.8	37	7

Appendix III: Chemical properties of soil, cow dung and vermicompost analyzed at Soil Resources Development Institute (SRDI), Farmgate, Dhaka.

Soil	Cowdung	Vermicompost	
pH: 6.0	Moisture: 44.5 %	Moisture: 53.80 %	
Organic matter:	pH: 6.7	pH: 7.1	
1.21 %	Organic carbon: 10.2%	Organic carbon: 10.7 %	
Total nitrogen:0.061	Total nitrogen: 0.65 %	Total nitrogen: 1.12 %	
%		Phosphorus: 0.67 %	
Potassium: 0.19	Phosphorus: 0.39 %	Potassium: 0.95 %	
meq/100 g	Potassium: 0.40 %	Sulphur: 0.01 %	
Phosphorus: 1.31 ppm	Sulphur: 0.02 %	Boron: 0.007 %	
Sulphur: 42.13	Boron: 0.02 %	Iron: 0.01 %	
ppm	Iron: 0.003 %	Manganese: 0.004 %	
Zinc: 0.95	Manganese: 0.006 %	Zinc: 0.01 %	
	Zinc: 0.01 %	Copper: 0.003 %	
	Copper: 0.002 %	Chromium: 22.43 ppm	
	Chromium: 10.12 ppm	Cadmium: 0.44 ppm	
	Cadmium: 0.19 ppm	Lead: 2.97 ppm	
	Lead: 5.76 ppm		

Source: Soil Resource Development Institute (SRDI)

Appendix IV: Plant height of tomato influenced by different varieties and plant growing media and also their combination at different growth stages

Sources of	Degrees of	Mean square of plant height (cm) at				
variation	freedom	30 DAT	45 DAT	60 DAT		
Replication	2	0.04	0.00059	1.27		
Factor A	2	2.13 ^{ns}	98.99*	789.118*		
Factor B	3	9.37*	6.67*	176.37**		
AB	6	0.67 ^{ns}	1.00*	35.87 ^{ns}		
Error	22	0.24	0.20	0.74		

NS = Non-significant * = Significant at 5% level ** = Significant at 1% level

Appendix V: Number of leaves plant⁻¹ of tomato influenced by different varieties and plant growing media and also their combination at different growth stages

Sources of	Degrees of	Mean square of number of leaves plant ⁻¹				
variation	freedom	30 DAT	45DAT	60 DAT		
Replication	2	0.08	2.69	0.25		
Factor A	2	6.33*	59.69**	154.75*		
Factor B	3	6.39*	122.18 ^{ns}	206.54 ^{ns}		
AB	6	0.70*	8.88*	14.38*		
Error	22	0.11	0.78	0.311		
		<u> </u>	** 0	10/ 1 1		

NS = Non-significant * = Significant at 5% level ** = Significant at 1% level

Appendix VI: Number of branches plant⁻¹ of tomato influenced by different varieties and plant growing media and also their combination at different growth stages

Sources of	Degrees of	Mean square of number of Branches plant ⁻¹				
variation	freedom	30 DAT	45DAT	60 DAT		
Replication	2	0.02	0.25	4.39		
Factor A	2	0.19 ^{ns}	11.08*	6.25*		
Factor B	3	1.85*	5.70**	3.87*		
AB	6	0.15*	0.67*	0.21 ^{ns}		
Error	22	0.14	0.09	0.06		

NS = Non-significant * = Significant at 5% level ** = Significant at 1% level

Appendix VII: Yield contributing parameters and yield of tomato influenced by different varieties and plant growing media and also their combination at different growth stages

		Mean square of yield contributing parameters				
Sources of variation	Degrees of freedom	Number of flower clusters plant ⁻¹	Number of flowers cluster ⁻¹	Number of flowers plant ⁻¹	Number of fruits plant ⁻¹	Yield plant ⁻¹ (g)
Replication	2	0.02	1.36	71.08	0.52	120.80*
Factor A	2	2.86**	8.69*	630.08*	2.78*	612.7*
Factor B	3	5.21*	2.11 ^{ns}	256.63 ^{ns}	6.00**	2205.0 ^{ns}
AB	6	0.04 ^{ns}	0.02*	4.04*	0.11*	80.87*
Error	22	0.23	0.14	8.38	0.10	10.70

NS = Non-significant * = Significant at 5% level ** = Significant at 1% level

Appendix VIII: Preview of rooftop gardening of tomato with three different varieties in four different plant growing media.



Fig. 8. Growing plant in soil media



Fig. 9. Growing plant in soilless media

Appendix IX: Preview number and size of tomato of rooftop gardening with three different varieties in four different plant growing media.



Fig. 10. M₂ media having number of fruits



Fig. 11. M₃ media having large size fruits