### AGROFORESTRY PRACTICES WITH CHILLI DURING THE EARLY ESTABLISHMENT PERIOD OF *MORINGA* PLANTATION

## MD. MAHEDI HASAN



## DEPARTMENT OF AGROFORESTRY & ENVIRONMENTAL SCIENCE SHER-E-BANGLA AGRICULTURAL UNIVERSITY DHAKA -1207

**JUNE, 2020** 

### AGROFORESTRY PRACTICES WITH CHILLI DURING THE EARLY ESTABLISHMENT PERIOD OF *MORINGA* PLANTATION

BY

### **MD. MAHEDI HASAN**

### **REGISTRATION NO: 13-05562**

A Thesis

Submitted to the Department of Agroforestry and Environmental Science Sher-e-Bangla Agricultural University, Dhaka, in partial fulfillment of the requirements for the degree of

### **MASTER OF SCIENCE (MS)**

IN

## DEPARTMENT OF AGROFORESTRY & ENVIRONMENTAL SCIENCE SEMESTER: JANUARY- JUNE, 2019

**Approved by:** 

Dr. Md. Kausar Hossain Professor Supervisor

Golam Jilani Helal Assistant Professor Co-supervisor

Dr. Jubayer-Al-Mahmud Chairman Examination Committee



# CERTIFICATE

This is to certify that the thesis entitled "AGROFORESTRY PRACTICES WITH CHILLI DURING THE EARLY ESTABLISHMENT PERIOD OFsubmitted to PLANTATION the OFMORINGA DEPARTMENT ENVIRONMENTAL SCIENCE, AGROFORESTRY AND Faculty of Agriculture, Sher-e-Bangla Agricultural University, Dhaka, in partial fulfillment of the requirements for the degree of MASTERS OF SCIENCE (M.S.) in AGROFORESTRY AND ENVIRONMENTAL SCIENCE, embodies the result of a piece of research work carried out by MD. MAHEDI HASAN, Registration No. 13-05562 under my supervision and guidance. No part of the thesis has been submitted for any other degree or diploma.

I further certify that any help or source of information, received during the course of this investigation has duly been acknowledged.

June, 2020 Dhaka, Bangladesh (Dr. Md. Kausar Hossain) Professor Supervisor

ACKNOWLEDGEMENTS

The author seems it a much privilege to express his enormous sense of gratitude to the almighty Allah for there ever ending blessings for the successful completion of the research work.

The author wishes to express his gratitude and best regards to his respected Supervisor, Dr. Md. Kausar Hossain, Professor, Department of Agroforestry & Environmental Science, Sher-e-Bangla Agricultural University, Dhaka, for his continuous direction, constructive criticism, encouragement and valuable suggestions in carrying out the research work and preparation of this thesis.

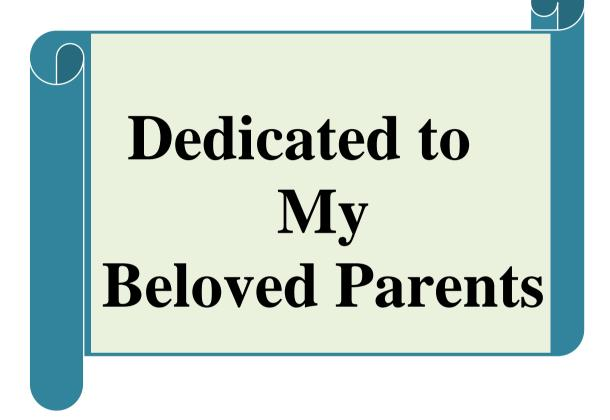
The author wishes to express his earnest respect, sincere appreciation and enormous indebtedness to his reverend Co-supervisor, Golam Jilani Helal, Assistant Professor, Department of Agroforestry & Environmental Science, Sher-e-Bangla Agricultural University, Dhaka, for his scholastic supervision, helpful commentary and unvarying inspiration throughout the research work and preparation of the thesis.

The author feels to express his heartfelt thanks to the honorable Chairman, Dr. Jubayer-Al-Mahmud, Professor, Department of Agroforestry & Environmental Science along with all other teachers and staff members of the Department of Agroforestry & Environmental Science, Sher-e-Bangla Agricultural University, Dhaka, for their co-operation during the period of the study.

The author feels proud to express his deepest and endless gratitude to all of his course mates and friends to cooperate and help him during taking data from the field and preparation of the thesis. The author wishes to extend his special thanks to his lab mates, class mates and friends for their keen help as well as heartiest co-operation and encouragement.

The author expresses his heartfelt thanks to his beloved parents, Elder Sister and Brother and all other family members for their prayers, encouragement, constant inspiration and moral support for his higher study. May Almighty bless and protect them all.

The Author



## AGROFORESTRY PRACTICES WITH CHILLI DURING THE EARLY ESTABLISHMENT PERIOD OF *MORINGA* PLANTATION

### ABSTRACT

The experiment was conducted at the Agroforestry Farm of Sher-e-Bangla Agricultural University (SAU), Dhaka during the period from October 2018 to March 2019 to study the performance of chilli during the early establishment period of Moringa plantation. Four different treatments viz., (i) T<sub>1</sub> (20 cm distance from the tree base), (ii)  $T_2$  (30 cm distance from the tree base), (iii)  $T_3$  (40 cm distance from the tree base), and  $(iv)T_4$  (open field plantation considered as control), were assessed by following Randomized Complete Block Design (RCBD) with four replications. The seedlings of chilli (var. BARI chilli-2) were used in this study. Recorded data on different growth, yield attributing parameters and yield were higher in control condition  $(T_4)$  compared to agroforestry treatments where chilli plants were grown at different distances from Moringa tree base. Results revealed that the highest plant height (44.13 cm), number of branches plant<sup>-1</sup> (8), fruit length (6.65 cm), fruit diameter (0.96 cm), number of fruits plant<sup>-1</sup> (307), fruit weight plant<sup>-1</sup> (565.58 g), single fruit weight (1.84 g), fruit yield plot<sup>-1</sup> (2.31 kg) and fruit yield ha<sup>-1</sup> (10.29 t) were observed in T<sub>4</sub> (control) treatment. But under agroforestry practice, the highest plant height (37.54 cm), number of branches plant<sup>-1</sup> (7), fruit length (6.48 cm), fruit diameter (0.92 cm), number of fruits plant<sup>-1</sup> (268), fruit weight plant<sup>-1</sup> (465.46 g), single fruit weight (1.74 g), fruit yield plot<sup>-1</sup> (1.82 kg) and fruit yield ha<sup>-1</sup> (8.15 t) were found in T<sub>3</sub> (40 cm distance from the tree base) treatment. Whereas the lowest plant height (22.8 cm), number of branches plant<sup>-1</sup> (5), fruit length (5.18 cm), fruit diameter (0.82 cm), number of fruits plant<sup>-1</sup> (183), fruit weight plant<sup>-1</sup> (291.85 g), single fruit weight (1.59 g), fruit yield plot<sup>-1</sup> (1.16 kg) and fruit yield ha<sup>-1</sup> (5.15 t) were recorded in  $T_1$  (20 cm distance from the tree base) treatment. The results of the experiment signified that there were negative tree-crop interactions in respect of different planting distances i.e., increased interaction of Moringa and chilli decreases growth and yield of chilli when Moringa tree were at their early stage of establishment. To obtain better result under tree crop interaction, measurement of optimum distances between tree and crop is very important which may be contributed to achieve best results on both tree and crop yield. According to regression analysis showed that 80 cm distance was optimum for minimizing these competitions and resulting approximately 10.44 ton/ha chilli yield.

### LIST OF CONTENTS

Chapter		Title	Page No.
	ABST	TRACT	
	LIST	OF CONTENTS	
	LIST	OF TABLES	
	LIST	OF FIGURES	
	LIST	OF APPENDICES	
		OF PLATES	
		REVIATIONS AND ACRONYMS	
	ADD	EVIATIONS AND ACKON I MS	
Ι	INTR	ODUCTION	1-5
II	REVIEW OF LITERATURE		6-27
III	MATERIALS AND METHODS		28-35
	3.1	Location and time	28
	3.2	Weather and climate	28
	3.3	Soil characteristics	28
	3.4	Planting materials	29
	3.5	Land Preparation	29
	3.6	Experimental design and treatment combination	29
	3.7	Chilli transplanting	31
	3.8	Management practices	31
	3.9	Data collection	32
	3.10	Procedure of recording data	32
	3.11	Analysis of data	35
	3.12	Modelling of Chilli yield as a function of distance from	35
	2.12	tree base	
	3.13	Estimation of chilli yield in the Moringa based	25
		agroforestry system of different distances from tree base	35
IV	RESU	JLTS AND DISCUSSION	36-53
	4.1	Growth parameters	37
	4.1.1	Plant height	37
	4.1.2	Number of branches plant <sup>-1</sup>	38

Chapter		Title	Page No.
IV	RESU	LTS AND DISCUSSION	
	4.2	Yield contributing parameters and yield	39
	4.2.1	Days to 1 <sup>st</sup> flowering	39
	4.2.2	Days to 1 <sup>st</sup> harvest	39
	4.2.3	Days to complete harvest	39
	4.2.4	Fruit length (cm)	41
	4.2.5	Fruit diameter (cm)	41
	4.2.6	Number of fruits plant <sup>-1</sup>	41
	4.2.7	Fruit weight plant <sup>-1</sup> (g)	42
	4.2.8	Single fruit weight (g)	42
	4.2.9	Fruit yield plot <sup>-1</sup> (kg)	43
	4.2.10	Fruit yield ha <sup>-1</sup> (t)	43
	4.3	Relationship between different planting distances and	45
	4.2.1	the growth and yield parameters of chilli	
	4.3.1	Relationship between different planting distances and	46
	4.3.2	plant height of chilli Polationship between different planting distances and	
	4.5.2	Relationship between different planting distances and number of branches plant <sup>-1</sup> of chilli	47
	4.3.3	Relationship between different planting distances and	40
		fruit weight plant <sup>-1</sup> of chilli	48
	4.3.4	Relationship between different planting distances and	49
	4.3.5	single fruit weight (g) of chilliRelationship between different planting distances and	
	4.5.5	fruit yield (t ha <sup>-1</sup> ) of chilli	50
	4.3.6	Estimated chilli yield as a function of the distance	<b>F</b> 1
		from Moringa tree base	51
	DISCU	JSSION	52-53
V	SUMN	IERY AND CONCLUSION	54-57
	REFE	RENCES	58-73
	APPE	NDICES	74-78

## LIST OF TABLES

Table No.	Title	Page No.
1.	Days to 1 <sup>st</sup> flowering, days to 1 <sup>st</sup> harvest and days to complete harvest of chilli as affected by <i>Moringa</i> and chilli interaction under agroforestry system	40
2.	Yield contributing parameters and yield of chilli as affected by <i>Moringa</i> and chilli interaction under agroforestry system	44
3.	Correlation between different planting distances from tree base and various growth and yield parameters of chilli grown in association with <i>Moringa</i>	45

## LIST OF FIGURES

Figure No.	Title	
1.	Layout of the Experiment Field	30
2.	Plant height of chilli as affected by <i>Moringa</i> and chilli interaction under agroforestry system	37
3.	Number of branches plant <sup>-1</sup> of chilli as affected by <i>Moringa</i> and chilli interaction under agroforestry system	38
4.	Relationship between different planting distances and plant height of chilli	46
5.	Relationship between different planting distances and number of branches plant <sup>-1</sup> of chilli	47
6.	Relationship between different planting distances and fruit weight plant <sup>-1</sup> of chilli	48
7.	Relationship between different planting distances and single fruit weight (g)of chilli	49
8.	Relationship between different planting distances and fruit yield (t/ha) of chilli	50
9.	Estimated chilli yield as a function of the distance from tree base in a <i>Moringa</i> based Agroforestry system	51

# LIST OF APPENDICES

Appendix No.	Title	
I.	Monthly records of air temperature, relative humidity and	74
	rainfall during the period from October 2018 to March 2019	
II.	Characteristics of experimental soil analyzed at Soil Resources	74
	Development Institute (SRDI), Farmgate, Dhaka	
III.	Mean square of plant height of chilli at different days after	75
	transplanting (DAT)	
IV.	Mean square of Number of branches plant <sup>-1</sup> of chilli at different	75
	days after transplanting (DAT)	
V.	Mean square of Days to 1st flowering, days to 1st harvest and	76
	days to complete harvest of chilli	
VI.	Mean square of Yield contributing parameters and yield of chilli	76
VII.	Some pictorial presentation of the experiment	77

## LIST OF PLATES

Plate No.	Title	Page No.
1.	Field preparation	77
2.	Seedling transplanting and irrigation	77
3.	Reproductive stages of chilli	78

### ABBREVIATIONS AND ACRONYMS

AEZ	=	Agro-Ecological Zone
BBS	=	Bangladesh Bureau of Statistics
BCSRI	=	
cm	=	Centimeter
CV %	=	Percent Coefficient of Variation
DAS	=	Days After Sowing
DMRT	=	Duncan's Multiple Range Test
et al.,	=	And others
e.g.	=	exempli gratia (L), for example
etc.	=	Etcetera
FAO	=	Food and Agricultural Organization
g	=	Gram (s)
i.e.	=	id est (L), that is
Kg	=	Kilogram (s)
LSD	=	Least Significant Difference
$m^2$	=	Meter squares
ml	=	MiliLitre
M.S.	=	Master of Science
No.	=	Number
SAU	=	Sher-e-Bangla Agricultural University
var.	=	Variety
°C	=	Degree Celceous
%	=	Percentage
NaOH	=	Sodium hydroxide
GM	=	Geometric mean
mg	=	Miligram
Р	=	Phosphorus
Κ	=	Potassium
Ca	=	Calcium
L	=	Litre
μg	=	Microgram
USA	=	United States of America
WHO	=	World Health Organization

### **CHAPTER I**

### INTRODUCTION

Bangladesh is one of the most densely populated country in the world where 1015 persons are living per square kilometer (BBS, 2018). The per capita land area is decreasing at an alarming rate due to increasing population (Hossain and Bari, 1996). This availability of land has been declined from 0.19 ha in 1961 to 0.101 ha in 1992 and now the country is claimed to have the lowest per capita arable land of 0.02 ha (Iqbal *et al.*, 2002).

To feed this over increasing population, agricultural land needs to be intensified. The productive capacity of our agricultural land is low due to poor soil health. In fact, rising population pressure and urbanization coupled with land degradation, soil salinization and global warming causing food and nutritional insecurity of Bangladesh (Chakraborty *et al.*, 2015). Because of the increasing environmental hazards and demand for food, timber, fuel wood, fodder, fruits and poles etc. production of multiple products from the same land management unit is urgently needed. Multiple productions from homesteads and croplands are indispensable for a country like Bangladesh where the population growth rate is very high and faster than its agricultural growth rate (Hanif *et al.*, 2010). Since there is neither scope for expanding forest area nor sole grain crop area, the country has to develop combined production system integrating trees and crops which is now being called agroforestry.

Agroforestry involves managing interactions between tree and non-tree components to produce diversified sustainable production system. Akinbile

*et al.* (2007) described agroforestry as an aspect of farm forestry that encourages a deliberate integration of woody perennials with agricultural crops or animals on the same land management unit, with the aim of increasing income through the use of economic trees. By selecting tree and crop species with complementary patterns of light, water and nutrient acquisition, overall system productivity can be higher than for conventional agriculture or forestry and leaching losses can be reduced. Adding trees to agricultural fields provides wildlife habitat and so increases biodiversity, which in some circumstances may enhance biological control of crop pests through the encouragement of natural predators. As trees mature, they ameliorate soil and cast increasingly heavy shade creating a succession of different opportunities for intercropping. Thinning with above and below ground pruning allow the farmer considerable flexibility in controlling the speed and extent to which trees affect agricultural productivity (Hasan *et al.*, 2008).

According to Garrity (2004) agroforestry as alternative land management system addresses many of the global challenges, including deforestation, unsustainable cropping practices, loss of biodiversity, increased risk of climate change, as well as rising hunger, poverty and malnutrition. Agroforestry systems make maximum use of the land, every part of the land being suitable for useful plants. Well-designed systems of agroforestry maximize beneficial interactions of the crop plants while minimizing unfavorable interactions. Competition is the most common interaction which may be for light, water, or soil nutrients. Competition invariably reduces the growth and yield of any crop. Yet competition occurs in monoculture as well, and this need not be more deleterious in agroforestry than monoculture systems (Jahan and Rahman, 2012).

Fruit-crop-based agroforestry involves intentional, simultaneous association of annual or perennial crops with perennial fruit-producing trees on the same farm unit. Because of the relatively short juvenile (pre-production) phase of fruit trees, high market value of their products, and the contribution of fruits to household dietary needs, fruit-crop-based agroforestry enjoys high popularity among resource limited producers worldwide (Bellow, 2004).

Agroforestry is an integral part of the rural livelihood systems for centuries in Bangladesh and plays a key role in providing household food and energy security, income and employment generation, investment opportunities and environmental protection (Miah *et al.*, 2002). The integration of trees, agricultural crops, and/or animals into an agroforestry system has the potential to enhance soil fertility, reduce erosion, improve water quality, enhance biodiversity, increase aesthetics, and sequester carbon (Garrity et al., 1992). Moreover, tree plantations improve soil physical, chemical and biological properties through accretion and decomposition of organic matter through litter fall, and roots decay. Deep and extensive root systems of trees enable them to absorb substantial quantities of nutrients below the rooting zone of crops and transfer them to surface soil (Hartemink *et al.*, 1996; Allen *et al.*, 2004).

It is understood that total production of agroforestry is several times higher than that of annual crop system or forestry alone because of efficient use of growth resources *viz*. light, nutrient, water in this system. It is a sustainable and highly productive system that provides continuous production around the year. The vegetables that are grown in Bangladesh are not satisfactory. The demand of vegetables is increasing but unfortunately the area under vegetable production is decreasing due to increasing the area of rice and wheat cultivation.

Chilli is a common spice crop and very important for our daily dietary. It is an important spice as well as vegetable crop, where both ripe and unripe fruits are used for culinary, salad and processing purposes. Its extract is used in pharmaceutical industry for coloring the drugs. It is an excellent source of vitamin A and C. Being richest source of vitamin C, it is sometimes referred as capsule of vitamin C (Durust *et al.*, 1997). It contains high nutritive value with 1.29 mg/100 g protein, 11 mg/100 g calcium, 870 I.U vitamins-A, 175 mg ascorbic acid, 0.06 mg thiamine, 0.03 mg riboflavin, 0.55 niacin per 100 g edible fruit and 321mg per 100 g of vitamin C (Agarwal *et al.*, 2007). They have beta carotene which is as much as that found in spinach of 180 mg per 100 g (Olivier *et al.*, 1981). It is cultivated in all over the country. In the country, chilli crops occupy 103.24 thousand hectares of land with a production of 137 thousand metric ton (BBS, 2017).

In Bangladesh, *Moringa* is a common tree growing mainly in homestead areas (Padulosi *et al.*, 2013). *Moringa* is a multipurpose vegetable tree with potential uses of nutritional and medicinal properties. *Moringa (Moringa oleifera)* commonly known as 'drumstick tree' is the most commonly cultivated species. This multipurpose tree is characterized by high biomass yield and tolerance to unfavorable environmental conditions (Foidl *et al.*, 2001). *Moringa* is said to provide 7 times more vitamin C than oranges, 10 times more vitamin A than carrots, 17 times more calcium than milk, 9 times

more protein than yoghurt, 15 times more potassium than bananas and 25 times more iron than spinach (Rockwood *et al.*, 2013).

Plantation of *Moringa* during establishment period of 1 to 2 years can easily grow in their surrounding areas. At this period, the competition for plant nutrients and water between tree and associated crop is probably absent or minimum. Plantation of *Moringa* tree in relation with vegetables and spices as agroforestry practice would be beneficial for socio economic development and also for better environment. Hence, the present study during the early period of the *Moringa* tree plantation in association with different vegetables at different spacing might be beneficial in terms tree-crop combination. Therefore, the present study was undertaken with the following objectives:

- 1. Feasibility of growing chilli with *Moringa* during the early establishment period of *Moringa* plantation.
- 2. To find out the optimum distance from *Moringa* root zone to minimize competition for obtaining better yield.

### **CHAPTER II**

### **REVIEW OF LITERATURE**

Different vegetables and spices such as chilli, tomato, carrot, onion, garlic, ginger, etc. are usually grown throughout the world; their performance is largely affected under multistoried agroforestry system because of inappropriate sunlight. Under the present study, chilli crop was grown with the interaction of *Moringa* tree. Limited review of literature of the past studies related to the present experiment is collected from journals, thesis, reports and from other scientific publications. And these findings are reviewed under the following headings.

### 2.1 Concepts of Agroforestry

Agroforestry is an age-old and ancient concept (Haque *et al.*, 1996). Many definitions have been advanced for the term agroforestry. A widely used definition given by the International Centre for Research in Agroforestry (Nair, 1984) is that "Agroforestry is a collective name for all land-use systems and practices where woody perennials are deliberately grown on the same land management unit with agricultural crops or animals in some form of spatial arrangement or temporal sequence".

From a bio-economic point of view, agroforestry is a combined agriculture/tree crop or tree farming system which enables a farmer to make more effective use of his land and thereby receive a higher net economic return on a sustainable basis (Harou, 1983).

Agroforestry is a land use system, which contributes pragmatically in all these spheres to materialize the desired goals. The unmatchable advantages and implications of this land use system have precipitated the recent concerned interest in agroforestry all around including India. Agroforestry offers not only a sustained productivity, but also its sustainability over the longer period. It buffers against the vagaries of climate through its unique way of amelioration of microclimate and reshapes the agro-ecosystem with enhanced stability and resilience (Sanjeev *et al.*, 2012 and Nair, 2007).

Agroforestry is receiving attention as an alternative land-use practice that is resource efficient and environmentally friendly in Ghana (Owusu, 2002). Multiple outputs and the flexibility of having several options for management make agroforestry an attractive alternative to conventional agriculture and forestry for landowners in many parts of both the Temperate and Tropical regions of the world (Jose and Gordon, 2008).

Agroforestry has been practiced by many groups of people in various way under different conditions over a long period of time such as bush following, taungya, alley cropping, green hedge and fences, afforestation blocks, protein banks, woody perennials for shelter, soil and water conservation, homestead agroforestry, cattle under woody perennials, dune fixing, aquaforestry Api-silviculture and many others (Torquaebian, 1990).

Among these, the taungya is a very ancient agroforestry system (Haque *et al.*, 1996). The Burmese word "taungya" literally means hill (taung) cultivation (ya). It describes a method of raising forest trees in combination with agricultural crops on the same piece of land (Enabor, 1973). This is the most widely used term in Asia, Africa and Latin America.

Saxena (1984) pointed out that proper agroforestry utilizes the interspaces between tree rows for agricultural crops, and this does not impair the growth and development of the trees but enable farmers to derive extra income in addition to benefits accrued from the use of fuel and timber from trees. Agroforestry systems improve and maintain soil fertility. It was hypothesized by Nair (1987) that an agroforestry system can play an important role in improving soil fertility by: (i) increasing organic matter content of soil through addition of leaf litter, pruning and other biomass, (ii) efficient nutrient recycling within the system, (iii) biological  $N_2$  fixation in case of leguminous shrubs and trees; and (iv) possible complementary interactions among associated species due to differences in canopy structure, root system and active zone of water and nutrient absorption.

The physical, chemical and biological conditions of the soil are greatly influenced by the addition of organic matter through pruning of hedgerow (Nair, 1985; Young, 1984). Groot and Soumare (1995) observed that decomposition of tree roots and the substances of the root exudes greatly enhance soil organic matter and thereby soil fertility. Tree lateral roots may reduce loss of nutrients from the soil by recycling them that would have been otherwise leached from the system. Taproots may take up nutrients, which are released by weathering from deeper soil layers. A common hypothesis is strongly implied to the agroforestry system that integration of trees with annual crops improves the chemical properties of the soil (VonMaydell, 1987).

Shankarnaryan (1984) claimed that tree in agroforestry systems conserve soil moisture, increase atmospheric humidity and improve soil fertility. The process is enhanced by tree canopy cover which moderates the microclimate and enhances organic matter accumulation, microbial activity and mineralization (Verinumbe, 1987).

Bhatia and Singh (1994) observed that the agroforestry in India plays an important role in increasing biomass production, maintaining soil fertility, conserving and improving soil, and averting risk.

#### 2.2 Agroforestry system and its structure

Morris *et al.* (2002) found that boundary vegetation is important resource for farmland wildlife, for biodiversity and as a landscape component. While commercial aspects generally dominated field boundary management, farmers and professionals and the wider public also appreciated hedgerows as landscape or countryside features. The study suggests it may be useful to build on or influence these attitudes to maintain or enhance the conservation value of field boundary vegetation.

Oiu *et al.* (2002) reported that the fields using curly willow in draws had substantially higher economic returns than thebaseline, which uses agricultural crops in alternative uses of two draws (i.e. switch grass and cottonwood) that had lower economic returns than the baseline for all three agricultural systems without Conservation Reserve Program payments. Three scenarios of crop price were evaluated, *viz.* 5, 10 and 15% simultaneous decreases in maize, soybean and wheat prices. Lower crop prices reduce the profitability of agricultural systems, thus encourage alternative uses of draws. Alternative uses of draws increase return flow and reduce surface runoff, sediment yield and nutrients, pesticide pollutants associated with runoff and sediment, such as N, P and pesticides.

Stirzakerm *et al.* (2002) predicted that the success of a tree/crop mixture becomes less likely with declining crop season rainfall and increasing seasonal variability and more likely when the tree products have a direct economic benefit.

Ahmed (2001) reported that Swiss Agency for Development and Cooperation (SDC) undertook a major cropland agroforestry initiative in the North Bengal in 1996 through its Village and Farm Forestry Project (VFFP). This was an actionoriented programme aimed at promoting production in non-forest areas (cropland and homegardens). The main objectives were to generate cash, fuel wood and fodder from privately owned farmland for the subsistence and sustenance of landless, marginal and poor farmers through planting trees on cropland and homegardens.

Koirala *et al.* (2001) found that landholding size, education level and forestry extension media play an important motivational factor in varying degrees in plantation programme in cropland agroforestry.

Neupane *et al.* (2001) observed that practices that minimize the rate of soil degradation, increase crop yields and raise farm income are key to sustaining agricultural productivity in the hills of Nepal. They also stated that agroforestry has great potential for enhancing food production and farmers economic conditions in a sustainable manner through its positive contributions to household income.

Basavaraju *et al.* (2000) concluded that selection of suitable tree species for agroforestry is important. However, it is not always possible to select tree species having all the desirable characteristics for agroforestry, because of different production and protection goals It is stated that in such cases, agroforestry systems have to be managed through planting optimum density of trees, proper spatial arrangement and pruning and thinning of tree crowns and roots to reduce the negative effects of trees.

Francisco (1999) conducted the profitability analyses of the dominant agroforestry farming system I (agricultural crops with forest/fruit trees), agroforestry system II (mixed fruit/forest trees) and mono-perennial cropping systems) in Makiling Forest Reserve (MFR), in Philippines. He suggested that an average size of approximately two hectares can be an adequate farm size for farm households.

Kumar *et al.* (1998) conducted a research and found that there were 3 windbreaks situated on the North, West and East sides of the crop field. Crop infection was greater near the West and South windbreaks than the North windbreak or the open part of the field Microclimate investigations in the vicinity of the South windbreak showed lower air temperatures and light (i.e., greater shade), and greater relative humidity under the tree canopy than outside it during the day. *Alternaria* leaf blight was also recorded on *H. campestris*, but levels of this disease were not increased by the shelterbelts.

Solanki (1998) stated that agroforestry can significantly contribute in increasing demand of fuel wood, fodder, cash and infrastructure in many developing countries. He also stated that agroforestry has high potential to simultaneously satisfy 3 important objectives: (i) protecting and stabilizing the ecosystems (ii) producing a high-level output of economic goods (fuel, fodder, small timber, organic fertilizer etc.) and (iii) providing stable employment, improved income and basic material to rural populations.

Hocking and Islam (1997) observed that due to pruning of shoot and root the tree yield was reduced by 41% and crop (rice, wheat, jute and pulses) yield by 7%.

Shaikh (1996) conducted a study on the profitability of cropland agroforestry method of cultivation vis-a-vis non-agroforestry methods of crop cultivation. Cost benefit analysis of different cropping patterns on cropland agroforestry method (net area 2.2 ha.) showed that the net return was Tk 26686, as against a net return of Tk 44829 from the assumed area of the same 2.2 ha. under non-agroforestry method. Financial analysis of cropland agroforestry showed that benefit-cost ratio was 1.59, percent worth of net benefit was Tk. 291515, and internal rate of return was 19.15 percent. This study indicated that the cropland agroforestry method.

Pavlovksy (1995) observed that agroforestry protected the ecology of farmlands by shelterbelt systems (including vertebrate fauna, agricultural productivity and ecology of afforested slopes, sands and grasslands; shelterbelts as a source of timber; the sanitary role of shelterbelts (in protecting against pollution); the aesthetic and recreational role of forest shelterbelts and design of agricultural lands; oasis type reclamation of arid steppe and semi-desert by afforestation; and organization of agroforestry.

Trees are grown in the cropland, homestead, orchard not only produce food, fruits, fodder, fuel wood or to generate cash for various purposes (Chowdhury and Satter, 1993) but also give better living environment (Haque, 1996).

Fernandes and Nair (1990) reported that the intimate mix of diversification agricultural crops and multipurpose trees fulfils most of the fundamental needs of the total populations and their multi-storied configuration and high species diversity avoid the environmental deterioration commonly associated with monocultural production systems. Moreover, they have produced sustained yields for centuries in a most resource efficient way. Thus, cropland is economically efficient, ecologically sound and biologically sustainable agroforestry systems.

Homestead gardens are common in Bangladesh where the fanners take up combination of 10-15 species of fruit, ornamental and multipurpose trees, along with vegetables to meet their own or aesthetic value (Rang *et al.*, 1990)

Zabala (1990) reported that the most level areas where there are no problems of soil erosion and runoff, protective trees are not required and thus there is no intercropping, instead trees are planted along the border of the area Fast growing, multipurpose trees are planted along properly borders; they are lopped off periodically for fuel wood and their leaves are also harvested and used as fodder or as green manure. In addition, normal litter-fall serves as added green fertilizer for the food crop.

Akter *et al.* (1989) mentioned that farmers also consider trees as savings and insurance against risk of crop failure and low yield, as well as assets for their children. Some farmers stated that tree would contribute toward expenses for marriage of their daughters.

Hosier (1989) observed that an agroforestry system, planners must pay attention to input and output mixes and attitudes toward risk as components of smallholder profitability. From the smallholder's perspective, local market conditions and existing practices may provide a greater indicator of project success or failure than environmental benefits, which may be nearly impossible to quantify. A positive on-farm economic analysis provides a necessary but not significant indication of the successful introduction of an agroforestry project

Akter *et al.* (1988) conducted a survey in the fanning system research site, Bagherpara, Jessore to understand the existing agroforestry situation. The investigation revealed that Date palm, Babla, Palmyra palm and Jackfruit were grown on the croplands for fruit, fuel, timber, juice, molasses, building materials etc. It was stated that manufacture of molasses, use of fuel and mat making are the primary reasons behind date palm cultivation. It was observed that among marginal and small fanner, income from date palm sustains the family maintenance for 5-6 months in a year.

Ong (1988) reported that intercorporating trees with arable crops could increase biomass production per unit area increased substantially when the roots of trees exploit water and nutrients below the shallow roots of crops and when a mixed canopy intercepts more solar energy.

Jackson (1987) stated that Agroforestry systems that incorporate a range of tree and crop species offer much more scope for useful management of light interception and distribution than do monoculture forests and agricultural crops. The potential benefits as a result of combining field crops with crops with trees are so obvious from consideration of the waste nutrient resources experienced in orchards and tree crop combination.

Lagemann (1987) opined that the cropland agroforestry system is very important in the economy of Bangladesh. In fact, agroforestry is a term that invariably brings up the homesteads to the forefront particularly in a country like Bangladesh.

Further, Asaduzzaman *et al.* (1986) conducted a study on existing agroforestry systems of crop field and the homestead area at the farming system research site, Bagherpara, Jessore district, Bangladesh. The study revealed that there exist 22 horticultural and 16 forestry species in the homestead and 7 horticultural and 8 forestry species in the crop field. Among the horticultural species in the crop field, the intensity of date palm was highest (17.45 trees per farm). It was shown that 5-15 percent yield of field crops reduced due to trees but this yield losses subsituated by the fruits, juice and wood of the trees in the crop field on an average farmer earned yearly Tk. 5093.00 per farm from the crop field trees.

Rocheleau and Hock (1984) reported that in the densely settled farming community in the sub-humid mid-lands of Kenya, pathways, water courses, farm boundaries and internal borders were fully utilized for planting of appropriate trees and shrubs some 50 percent of the fuel wood and 40 percent of fodder requirements of the households in the area could be supplied by these hedgerows, with very little competition with existing agricultural land uses.

### 2.3 Features of Moringa and its benefits

The germination rate of *Moringa* seeds is high (Saint Sauveur and Broin, 2010). Furthermore, *Moringa* seeds have no dormancy period, so they can be planted as soon as they are mature. Seeds may be sown in seedbeds (for transplanting) or directly in the main field. *Moringa* seeds germinate 5 to 12 days after seeding (Saint Sauveur and Broin, 2010). *Moringa* trees will at least flower and fruit annually. During its first year, a *Moringa* tree will grow up to five meters in height and produce flowers and fruits; when left alone, the tree can eventually reach 12 meters in height with a trunk 30 cm wide (Fugli and Sreeja, 2011). If the trees are left to grow naturally, yields will be low. Maintenance pruning is also required. This can be done at each harvest (i.e. if the leaves are removed). In fruit and seed producing farms, pruning helps induce more fruits, as well as larger fruits (Saint Sauveur and Broin, 2010). *Moringa* trees will generally grow well without adding very much fertilizer, but in order to achieve good yields the soil needs to provide enough nitrogen and minerals to the plant. Before seeding/planting, manure or compost need to mix with the soil used to fill the planting pits. Afterwards it is important to apply manure or compost at least once a year, for instance before the rainy season, when the trees are about to start an intense growth period (Saint Sauveur and Broin, 2010).

*Moringa* leaves are an exceptionally good source of vitamins A, B, and C, minerals (in particular iron and calcium), and the sulphur-containing amino acids methionine and cystine (Foidl *et al.*, 2001). *Moringa* leaves also acts as a good source of natural antioxidant due to the presence of various types of antioxidant compounds such as ascorbic acid, flavonoids, phenolics and carotenoids (Anwar *et al.*, 2007).

Biodiesel derived from *Moringa* oil is an acceptable substitute for petro-diesel when compared to biodiesel fuels derived from other vegetable oils. A survey conducted on 75 indigenous (India) plant derived non-traditional oils concluded that *M. oleifera* oil, among others, has good potential for. biodiesel production (Azam et al., 2005). A number of medicinal properties can be ascribed to the various parts of the *Moringa* tree. Almost all the parts of this plant: root, leaf, bark, gum, leaf, flowers, seed and fruit (pods) have been used for various ailments in the indigenous medicine of South Asia (Anwar *et al.*, 2007). Because of the

nutritional characteristics of the *Moringa* tree, it is an excellent source of fresh forage material for livestock feed. The leaves are rich in protein, carotene, iron and ascorbic acid and the pod is rich in the amino acid lysine (Foidl *et al.*, 2001). Feeding animals *Moringa* has been linked to increased milk production, increased nutrient uptake, and faster weight gain than with other feeds (Reyes-Sánchez *et al.*, 2006; Foidl *et al.*, 2001). Another important advantageous characteristic of *Moringa* for livestock forage is its high productivity of fresh material per unit area compared with other forage crops (Foidl *et al.*, 2001).

### 2.4 Chilli cultivation

Chilli is an annual crop which grows at an altitude ranging from 1400m up to 2100m. Growing chilli requires soil that is well drained and rich in organic matter, as well as 600–650 mm annual rainfall. It grows well on well-prepared soil that is free from perennial weed. It is propagated by raising seedlings in a nursery. Depending on the area, harvesting starts from 4 to 5 months from transplanting. Planting is carried out in the beginning of rainy season (Abay, 2010).

Transplanting is used for more precise control of plant population and spacing, thinning, cost avoided and with efficient use of seed (0.8 to 0.9 kg seeds/ha) than direct planting (6.25 kg seeds/ha) (Sam-Aggrey, 1985; Leskkovar and Cantliffe, 1993).

Effective irrigation is essential to obtain the best yields of the fruit of the right size. The soil must be kept moist to a minimum depth of 45 cm. During the first 2 weeks after transplanting, the plants should be irrigated twice or thrice per week for the transplants to become established, thereafter once or

twice per week depending on climatic conditions and soil type (Berke et al., 2002).

Farmyard manures are responsible to nutrient availability for the crop in demand, improve soil physical properties (aggregation) and hence improve water retention capacity, particularly organic in nature, infiltration rate and biological activity of soil (Aliyu, 2000.). The advantage of farmyard manure application, however, greatly depends, among others, on proper application methods, which increase the value, reduce cost, and effectiveness (TekluEshetu and Tabor, 2004).

The most important traits for yield calculation of chilli include number of branches per plant (count), plant height, number of fruits per plant, days to maturity (count from days of transplanting), dry fruit yield per plant, fruit length, and single fruit weight (Lemma *et al.*, 2008).

About 103381.49 ha of land of Bangladesh is under chilli cultivation in both Rabi (winter season) and Kharif (spring and summer season), the production is about 136,872 metric ton (BBS, 2017).

### 2.5 Tree-crop interaction

Chauhan *et al.* (2013) evaluated an agri-horti-silvicultural model involving poplar (*Populus deltoides* Bartr. Ex Marsh.) as timber tree component, fruit trees and agronomic crops viz, turmeric (Curcuma longa L.) and mungbean (*Vigna radiata* L.) for yield. Net photosynthesis, stomatal conductance and transpiration in both crops were higher in open areas than in shaded ones. Agronomic crops showed initially better performance under partial shade in yield and yield contributing parameters, subsequently decreased as poplar canopy advanced in age. Changes in

these parameters showed inverse relationship with canopy age and vice versa with more yield reduction under fifth year old canopy followed by preceding years and control. The results of studies on the micro-climatic interaction and resultant effect on physiology, yield and economics of agronomic crops under poplar tree canopy. There was gradual reduction in crop yield with advancement of age but the economic benefits of intercropping were two to three times higher than traditional crop rotation.

Shylla and Chauhan (2004) evaluated six orchard floor management practices, i.e., clean cultivation, glyphosate herbicide application, hay mulch, black polythene mulch, green manuring with cowpea and intercropping with soyabean for their influence on improving the cropping and quality of plum (*Prunus salicina*) cv. Santa Rosa grown on Myrobalan rootstock in a field trial conducted at Solan situated in the mid hill zone of Himachal Pradesh, India. According to their report, intercropping produced larger and heavier fruits compared with other management practices though it recorded a 15.95% less yield compared with herbicide treatment, which recorded the highest yield of 40.75 kg tree<sup>-1</sup>.

Jha and Chhimwal (1995) studied the effect of *Eucalyptus camalduleuysis* on soil properties. Soil characters were changed under the trial area, which includes a reduction in soil pH and K and an increase in organic matter.

Hosur and Dasog (1996) investigated the influence of tree plantation (*Tectona grandis, Dalbergia sissoo* and *Acacia catechu*) on the properties of red soil (Inceptisol) in Karnataka, India. Tree plantation decreased bulk density and pH whereas soil aggregation, organic matter and exchangeable calcium of the soils were increased. The nutrient status of the soil was little changed by tree plantations. The nutrient return through litter fall followed the order Ca>K>N in *D. sissoo* and *A. catechu* and Ca>N>K in Teak.

Sreemannarayana *et al.* (1996) evaluated some multipurpose tree species and their influence on a red loamy soil in southern Andhra Pradesh. Best growth was shown by *Eucalyptus camcldulensis* and *Leucaena leucocephala*, while fertility (as measured by soil organic matter and available  $P_2O_5$  and  $K_2O$ ) was best under *Albizia lebbek*, followed by *L. leucocephala*.

There are numerous examples of self-propagated trees that are allowed to persist in rice fields. In Bangladesh, trees of *Acacia nilotica, A. catechu* and *Acacia albida* are found growing in paddy fields in Meherpur. Kushtia, Pabna. Sirajgonj, Rajshahi and Natore district. A similar system is reported from Madhya pradesh (India), where *Acacia nilotica* is intercropped with rice (Vismananath and Kaushik, 1993).

In a small ancillary study, the crop impact of these existing trees was measured by standard crop cut method, comparing yield under the tree canopy and outside (well away from tree influence). Rice yield under the various tree species were depressed by 20% - 50% depending on the tree species (canopy density) and size, and on season and availability of irrigation (Hocking, 1997).

To maintain sustainable production, the diversification of agriculture by changing the crops in the present crop rotation itself, and by including fast growing tree species in the present agriculture system were suggested by Johi *et al.* (1986) and Bhalla (1989).

Khan and Aslam (1974) studied the effect of single shishoo (*Dalbergia sissoo*) tree on the yield of wheat crop. Yield was measured from plots within a quadrat of  $Im^2$ . The quadrats were taken at a distance of 3m, 4.5m and 6m from the base of tree. One quadrat was taken from the center of the field, that is, well away from the influence of trees involved. The grain yield showed a decrease of 30.88%, 23.6% and 12.7% at the distance of 3, 4.5 and 6m respectively as compared to of the field. Both the trees and the crop were raised under irrigated condition.

Khattak *et al.* (1980) found that the yield of wheat in association with *Dalbergia sissoo* was significantly higher than that with *Eucalyptus camaldulensis*, *Populus deltoides* and *Bombax ceiba*. Sheikh and Cheema (1976) conducted a study to find out the effects of 3 row belts of *Eucalyptus camaldulensis* on the yield of wheat and cotton. It was observed that the yield was not depressed when wheat was sown at the time the trees were 5 to 6m's in height. However, in case of cotton when the height of tree belts was up to 7 m the yield was comparatively poor within a distance of 15-30 m on either side of the belt. The experiment was maintained under irrigated conditions and the observations were recorded for two years.

Sheikh and Haq (1986) summarized the important finding of tree-crop interaction in agroforestry as under:

- 1. tree in close proximity depress the crop yield.
- 2. this effect varies with the crop and tree species
- 3. farmers are prepared to raise the tree species if they are fast growing and have good market value.

For tree planting in crop fields to be acceptable by farmers, the interaction of the trees with the arable crop should be positive or neutral, or, if negative, the value of the tree crop should be more than that of the arable crop. Selected species of trees, either without additional management (tree with a thin, light canopy or that are leafless in the cropping season) or with appropriate thinning of the leafy canopy, can be grown in crop fields with minimal or no impairment of yields of the undercrops. Well-documented examples include *Paulownia* spp and wheat in china (Zhu *et al.* 1986), and poplars and wheat in India (Chaturvedi, 1982). Such trees are commonly tolerated and even encouraged by farmers for the sake of their valuable products, but their overall contributions to the farming system are more subtle and complex. For example, in situations of low fertility and low levels of management intensity, yield of under crops may be enhanced through contribution

of nutrients recycled in the dropped leaves (Charreau and Niccou, 1971), although other factors also to partially explain enhanced crop yields under such trees (Geiger *et al.*, 1992; VandenBeldt and Williams, 1992).

Agroforestry systems offer a great scope for efficient nutrient use because of their distinct root systems. Tree is known to be deep rooted and are described as "Nutrient pump" which use nutrients from below the crop rooting zone (Beer, 1987) and recycle them to the crop in litter fall and in the green pruning (Beer, 1988).

When trees and crops are grown close together, they inevitably compete each other for growth resources (Ong *et al.*, 1992). The competition becomes critical when trees remain unpruned or when pruning are removed for use as fuelwood and fodder. Above and belowground interactions in alley cropping were critically examined by Singh *et al.* (1989) who found out that growth and yield of crops declined from 15% to 30% than that of sole crops as the distance from the tree rows decreased from 5m to 0.3m. Thicker roots, close to the tree stem, help anchor the plant while fine roots take up water and nutrients depends on the relative distribution of fine roots of both trees and crops. Competition is usually more severe if trees are shallow rooted and occupy the same soil layers as food crops occupy (Noordwijk *et al.*, 1995).

Lai (1989) evaluated the growth and yield of maize and cowpea grown in association with single row hedges of *Gliricidia sepium* and *Leucaena leucocephala* in a tropical Alfisol. He observed that maize growth and yield were suppressed only in the vicinity of hedgerows. Maize grain yield was about 10% lower than that of the control. In contrast, the agroforestry system drastically suppressed cowpea grain yield. The mean cowpea yield was 30-50% of the control. He concluded that shading was responsible for suppression of yield while in the shorter second season, where rains ended abruptly, moisture competition

was the main factor causing the reduction of yield. Hoekstra (1982) and Singh *et al.*, (1989) also reported similar competitive effects of hedges and crops.

Szott (1987) investigated the *edulis* rows were reduced by 50% compared with those in rows farthest away. A follow-up research was designed to observe the effect of *edulis* on upland rice yield. It was shown that Inga *edulis* has a pronounced effect, reducing rice yields by 50% up to 2.5 m away; beyond that, yield was similar to those in rows 6m away (Palm *et al.* 1992).

Basri *et al.* (1990) observed that hedgerow trees competed for nutrients and light with upland rice crop to a significant extent. Competition was most severe in the 2-3 rice rows closest to the hedgerows where yields were reduced by 50-70% compared with those in the center of the alley.

Garrity *et al.* (1992) observed that in an alley cropping system, yield depression of upland rice was obtained in the zone near the hedgerows, although plant height was not affected much. Results of three years trial indicated that *Gelirici dasepium* exhibited the lowest yield depression on upland rice in rows near the hedges.

Itnal *et al.* (1993) observed influence of various economic tree species on growth and yield of rabi sorghum. Sorghum was grown in strips on the upstream side of *Dalbergia sissoo, Tectona grandis, Casuarina equisetifolia, Acacia auriculiformis, A. nilotica, Albizia lebbek., Eucalyphtus tereticornis, Acacia catechu, and Leacaena leucocephala.* Reductions in stover yields compared with controls were 75.7-97.1% at 0-1.35 m and 0-58.1% at 9.45- 10.8m from the trees.

Puri and Bangarwa (1993) studied wheat yield in agroforestry system. They collected data on crop yield for each tree species at different distances (1,3,5 and 7m) and in 4 directions (east, west, north and south) from the tree bases and control (no trees). The results indicated that *Azadirachta indica* and *Prosopis cineraria* did not make any significant difference to wheat yield. While *Acacia* 

*nilotica* reduced yield by 4-30%, but reduction was only up to a distance of 3 m. In general, the effect of trees on wheat yield was observed up to 3m distance and there was little effect from 3 to 5 m distances, and almost no effect at 7 m distance. In all the tree species, the wheat yield was reduced to a maximum on the north side of the trees and had almost no effect in the southern direction.

Khan and Ehrenreich (1994) determined the influence of boundary trees of *Acacia nilotica* on the growth and yield of associated wheat (*Triticum aestivum*) crops under irrigated conditions. The results indicated that close proximity to trees adversely affected tillers/m<sup>2</sup> weight/1000 grain and the grain yield of wheat planted up to distance of 8.5 m from the trees. Tree size did not affect wheat height, tillers/ m<sup>2</sup> grains/spike or weight/1000 grains, but grain yields were slightly lower near the largest trees (diameter at breast height 50- 54.9 cm).

For most trees, the depressing effect on the yield of rice crop was extended up to 4 m distance from the tree. There was no adverse effect on crop beyond 4m distance from the trees. Of the total 73 farmers managed trees, the impact on yield was limited up to 2-3m distance for 63 trees and 3-4 m for 33 trees. This impact was rather positive for 22 trees beginning at 2-3m and 13 trees at 3-4m distance from trees. All naturally- growing trees in crop fields had yield depressing effect up to 4m away from the trees (Indrajit, 1997).

Hocking (1997) reported that traditional management of trees in crop fields resulted in 20-50% loss in yield, mainly through competition for light. In Bangladesh, competition for water is important only in the post monsoon season and only in areas where there is no irrigation. Farmers know that tree cause losses of under crops, but they nevertheless raise valuable trees in their fields for compensating tree products.

#### 2.6 Tree crop competition in agroforestry system

Growing of woody perennials with annual crops is an old practice to facilitate easy availability of various products. The continuous removal of nutrients from soil by crops creates deficiency of certain nutrients such as N, P K, Sulphur, Zinc and even Boron. The deficiency of organic matter decreases the soil fertility which causes ultimately low yield of crop (Misra, 2011).

Essentially the underlying processes involved in the partitioning of resources (e.g. light, water and nutrients) are not well understood. A better mechanistic understanding of resource capture and utilization in agroforestry system is required to facilitate the development of improved systems in terms of species combinations, planting arrangement and management (Howard *et al.*, 1995).

Thicker roots, close to the tree stem, help to anchor the plant and they contain transport tissue, while line roots take up water and nutrients. Competition for water and nutrients depends on the relative distribution of fine roots of both trees and crops. Competition is usually more severe if trees are shallow rooted and occupy the same soil layers as food and crops (Nasiruddin *et al.*, 1995). When trees and crops are grown close together, they inevitably compete each other of growth resources (Ong *et al.*, 1992).

#### 2.7 Light and shade on plant growth, development as well as production

The effect of shade is not always a decrease in the yield of the associated crop. Some forage plants (e.g., tall fescue) can, under partial shade (i.e. 50%), produce a total biomass and protein content greater than those observed in full light (Lin *et al.*, 1999). In Ontario, Clinch *et al.* (2009) also observed improved performance of a willow crop under moderate shade compared with the same crop grown in monoculture.

Jayachandran *et al* (1998) conducted studies in Kerala, India and indicated that the coconut (*Cocos nucifera*)-ginger (*Zingiber officinale*) system under rainfed condition gives good returns, because ginger performs well under shade where few other crops do. The yield of ginger under 0, 25, 50 and 75% artificial shade was tested.

Light is an essential factor on plant growth and development. The major light factors affecting plant growth are light quality, light intensity, photoperiod and day/night cycle (Goto, 2003).

Harinder *et al.* (2001) observed that the effect of three species namely eucalyptus *(Eucalyptus tereticomis),* acacia *(Acacia nitotica)* and poplar *(Populus deltonics)* on the performance of turmeric *(Curcuma longa)* was investigated in Kamal, Haryana, India. The mean germination count of turmeric was maximum when grown in association with acacia and minimum in the control i.e., in open. The mean height attained by turmeric after 90 days was highest under eucalyptus and lowest under poplar. The yield of turmeric was in the order: eucalyptus> control> poplar> acacia.

Ali (1999) conducted that red amaranth and lady's finger could be grown successfully under drumstick tree although 10-15 percent yield was reduced compared to the open field.

Battistelli *et al.* (1998) stated that at low light levels, plant growth rate, leaf area and specific leaf dry weight were reduced and shoot: root ratio was increased compared with plants grown at high levels.  $CO_2$  assimilation rate was higher for plants grown under high light levels. Low light affected photosynthetic light driven reactions, the capacity of Calvin cycle and starch and sucrose synthesis pathways, enabling acclimatization to shade condition and thus promoting survival under shade condition. Control *et al.* (1998) studied the effect of shade (0 or 30%) on growth and photosynthetic parameters of capsicum in Italy and reported that shaded plants exhibited better growth and higher yields than control plants. Fruits from shaded treatments showed better quality than those of control treatments.

Solanki (1998) stated that fruit trees and crops are grown together in various ways. Depending on the pattern and configuration, these companion crops are known as intercrops, under planting, hedgerow planting or alley cropping. In agroforestry systems where agricultural crops are normally grown between rows of fruit trees, the agricultural crops provide seasonal revenue, whereas fruit trees managed for 30-35 years giving regular returns of fruit and in some cases fuel wood from pruned wood and fodder. Several kinds of crops are also under planted to take the advantage of shade provided by the canopy of fruit trees.

Wang and Zhang (1998) conducted an experiment under reduced light by 0, 20, 60 and 80% and reported that stem height was greatest with 80% shading. Stomatal density was greatest without shading.

Miah *et al.* (1995) reported that the mean light availability on crop rows decreased as they approached the tree rows across the alleys. The rate of decrease was greater in unpruned than in pruned alleys. Rice and mungbean yield decreased more in pruned conditions (13 kg/ha) than in unpruned condition (9 kg/ha).

Michon and Mary (1994) said that multistoried village gardens in the vicinity of Bogor, West Java, Indonesia have long been essential multipurpose production system for low-income households. However, they are being subjected to important conversion processes linked to socioeconomic changes presently found in over cowed semi urban zones.

Nair (1993) stated that multispecies tree gardens characterized by a large variety of multipurpose plants in various vegetation layers, which provides for effective

utilization of environmental factors like water nutrients and sunlight. He also stated that shade lowers ground surface temperature which may reduce the rate of soil organic matter by oxidation.

According to Ong *et al.* (1991) shading by trees is responsible for poor yields of associated crops. Limiting light is obviously the most important factor that causes poor performance of under storied crops.

Singh (1988) reported that low light (25% of normal sunlight) produced by shading, significantly decreased tuber yields due to reduction in tuber size apparently caused by uses partitioning (harvest index) of the lower biomass production.

Zhong and Kato (1988) observed that decreasing the light intensity decreased dry weight and low light intensity decreased the rate of exudation Shading also decreased the starch and soluble sugar contents of roots.

Reifanyder (1987) reviewed that solar radiation in one of the major constraints' mono-climate and growth agroforestry practice is. Interaction among the trees and sole geometry produce the particular solar climate of a tree/crop system These interaction and effects include interception of radiation by tree stands of various densities, effect of canopy structure, effect of spacing, effect of latitude and time of year on solar paths, shade from single crowns and spectral quality of sunlight under partial shade.

### **CHAPTER III**

### **MATERIALS AND METHOD**

The experiment was carried out to evaluate the responses of chilli in association with drumstick (*Moringa oleifera*) as well as to find out the best tree crop interactions in Agroforestry system. The materials, followed by methodologies and other relevant activities during the experimental period are elaborately presented in this chapter. A brief description on experimental details are presented in this chapter under the following headings.

#### **3.1 Location and time**

The experiment was carried out at the Agroforestry Field under the Department of Agroforestry and Environmental Science, Sher-e-Bangla Agricultural University, Dhaka during the period from October 2018 to April 2019. The location of the site is 23°74'N latitude and 90°35'E longitude with an elevation of 8.2 meter from sea level.

#### **3.2 Weather and climate**

The experimental site is situated under monsoon climate that is characterized by scanty rainfall during the months of October to April. The rate of annual rainfall, maximum and minimum temperature, relative humidity and other relevant information were collected from Bangladesh Meteorological Department (Dhaka).

#### 3.3 Soil characteristics

The research work was conducted in a high land belonging to the AEZ 28, Madhupur tract (Tejgaon soil series). The structure of the soil was fine with an organic carbon content of 0.45%. The texture was silty clay with a pH of 5.6. The general soil type was non-calcareous dark grey. The experimental area was on medium to high land above the flood level (FAO, 1988).

#### **3.4 Planting materials**

In this experiment, a total of 12 established *Moringa oleifera* trees (1 year old) were selected for conducting the research. From each plot, four mother trees were selected and tagged properly. Another plot was selected for control treatment. The seedlings of chilli cv. BARI chilli-2 (30 days old seedlings) were collected from Agriculture Training Institute (ATI), Dhaka-1207.

#### **3.5 Land Preparation**

The experimental field preparation was started on 5th October 2018 and all operations were done by spades. Then the land was left fellow for one month. During this time all crop residues and weeds were removed from the land, broken stones and bricks were sorted out and finally 20 cm raised bed was leveled properly for transplanting chilli seedlings.

#### **3.6 Experimental design and treatment combination**

Chilli in association of one year old *Moringa* plants were planted following the Randomized Complete Block Design (RCBD). The unit plot size was  $1.5 \text{ m} \times 1.5 \text{ m}$ . Each of the four treatments was replicated four times. Four treatments which were used in this study are as follows: -

 $T_1 = 20$  cm distance from the tree base

 $T_2 = 30$  cm distance from the tree base

 $T_3 = 40$  cm distance from the tree base

 $T_4$ = Open field as control

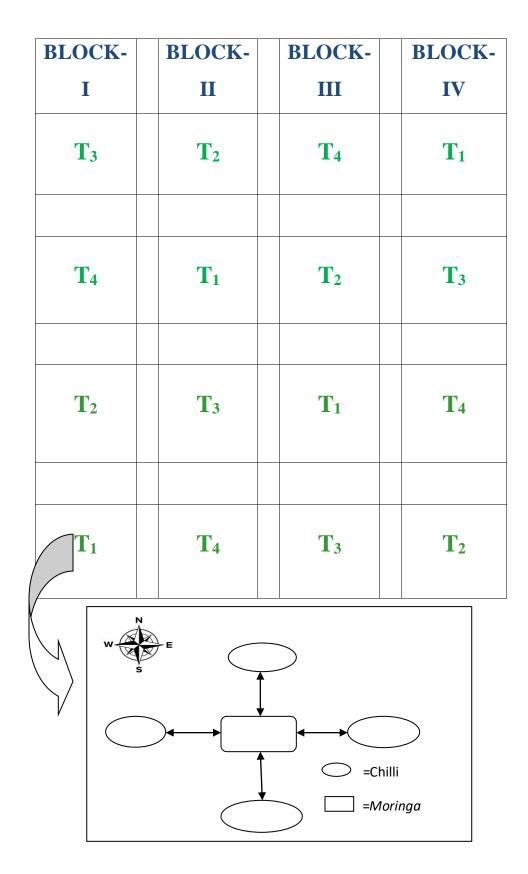


Figure 1: Layout of the Experiment Field

# 3.7 Chilli transplanting

Thirty (30) days old chilli seedlings were transplanted in the experimental plot on 10 November 2018 according to the treatment assigned.

# **3.8 Management practices**

# **3.8.1 Fertilizer application**

No chemical fertilizers were used for this experiment but only cow dung (20 t ha<sup>-1</sup>) was applied into the experimental field during final land preparation.

# **3.8.2** Weeding and irrigation

Weeding was done as and when necessary to keep the field free from weed during the experimental period. To maintain optimum soil moisture all plots were irrigated as and when necessary.

# 3.8.3 Pest and Disease Management

No pesticide and insecticide were applied as the crops were not infected by any major pest and disease.

# **3.9 Data collection**

Growth and yield data of chilli were collected at different days after transplanting (DAT). Harvesting of chilli was completed at 139 DAT.

The following parameters were collected from chilli during data collection

- 1. Plant height (cm)
- 2. Number of branches per plant
- 3. Days to 1<sup>st</sup> flowering
- 4. Days to 1<sup>st</sup> harvest
- 5. Days to complete harvest
- 6. Fruit length (cm)
- 7. Fruit diameter (cm)
- 8. Number of fruits per plant
- 9. Fruit yield per plant (g)
- 10. Individual fruit weight (g)
- 11. Fruit yield per plot(kg)
- 12. Fruit yield per ha(t)

# 3.10 Procedure of recording data

# 3.10.1 Plant Height (cm)

Plant height at different days after transplanting (DAT) was measured from the selected plants in centimeter from the ground level to the tip of the uppermost leaf and the mean value for each treatment was calculated. Plant height was recorded at 30, 60, 75, 100 DAT and at harvest of fruits.

#### **3.10.2** Number of branches per plant

At different days after transplanting (DAT), all the primary branches were counted in each selected plants and their average value was taken as number of branches per plant. Number of branches plant<sup>-1</sup> was recorded at 60, 100 DAT and at harvest of fruits.

# **3.10.3 Days to 1<sup>st</sup> flowering**

The interval between transplanting to first flowering from each replication was calculated and expressed in days.

# **3.10.4 Days to 1<sup>st</sup> harvest**

The interval between transplanting to first harvest from each replication was calculated and expressed in days.

#### **3.10.5 Days to complete harvest**

The interval between transplanting to final harvest of each replication was calculated and expressed in days.

#### 3.10.6 Fruit length (cm)

By using a digital slide calipers fruit length was measured from the neck of the fruit to the tip from ten randomly selected fruits and their average value was taken as the length of the fruit.

#### **3.10.7 Fruit diameter (cm)**

By using a digital slide calipers fruit diameter was measured randomly from ten fruits and their average was taken as the diameter of the fruit.

#### 3.10.8 Number of fruits per plant

The average value of the total number of fruits per plant harvested at different dates from the selected plants was counted and expressed as number of fruits per plant.

#### 3.10.9 Fruit yield per plant (g)

Total weight of fruits (g) from four selected plants was recorded and yield per plant was calculated.

### **3.10.10 Individual fruit weight (g)**

Based on the ten randomly selected fruits individual fruit weight in gram was calculated.

#### 3.10.11 Fruit yield per plot (kg)

Total fruit weight of whole plants in each plot was recorded and yield per plot was calculated.

### 3.10.12 Fruit yield per ha

It was measured by the following formula:

Fruit yield 
$$(t'_{ha}) = \frac{\text{Fruit yield per plot (kg)} \times 10000}{\text{Area of plot (m}^2) \times 1000}$$

### 3.11 Analysis of data

The correlation and relationship in between distance from tree base, growth and yield parameters were regressed by using Microsoft Excell version-2013.All the data were subjected to analysis of variance (ANOVA) and tested for significance using Least Significant Difference (LSD) using R-3.5.1 software (R Core Team, 2013).

# 3.12 Modelling of Chilli yield as a function of distance from tree base

The observed yield of chilli in the study were regressed on distance from tree base of the respective plots using various forms of models such as linear, quadratic, semi-log, log, etc. and the best-fit model was selected. The regression analysis was done using the data analysis facilities of Microsoft Excel (Version-2013).

# 3.13 Estimation of chilli yield in the *Moringa* based agroforestry system of different distances from tree base

The expected yield of chilli in the *Moringa* based agroforestry system with different distances from tree base ranging from 10-100cm were computed by using the equations developed for this purpose through regression analysis described above. Then, the expected yield of chilli in the *Moringa* based agroforestry system were computed by using the equation developed for estimating chilli yield as a function of distances from tree base, described earlier.

### **CHAPTER IV**

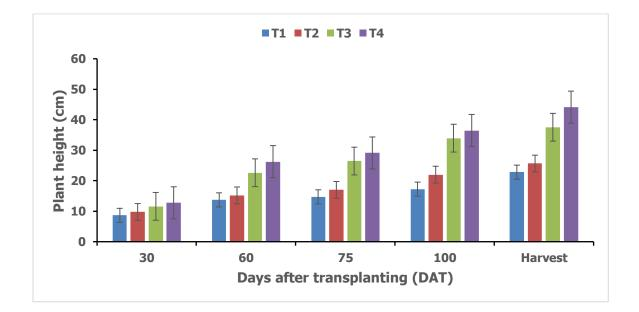
# **RESULTS AND DISCUSSION**

This chapter deals with tree-crop interactions under *Moringa* based agroforestry system maintaining different chilli plantation distances from *Moringa* tree base during cropping period of chilli. The analytical result of the study was presented and discussed and possible interpretation was given through different Tables and Graphs. The experiment was carried out to study *Moringa* and chilli interactions on the growth, yield and yield contributing characters of chilli. Under the following headings, the results of the experiment are presented and discussed:

#### **4.1 Growth parameters**

#### 4.1.1 Plant height (cm)

All the treatments under study showed significant variations in terms of chili plant height at different sampling dates (Figure 2 and Appendix III). The plant height in all treatments increased gradually up to final harvest where the initial growth increments were higher than that of the advanced growth stages. The highest plant height was recorded in the plants under T<sub>4</sub> treatment at all sampling dates (12.76, 26.26, 29.1, 36.47 and 44.13 cm at 30, 60, 75, 100 DAT and at harvest, respectively) which was closely followed by the plants under T<sub>3</sub> treatment (40 cm distance from tree base). The least plant height was recorded in T<sub>1</sub> treatment (8.63, 13.72, 14.71, 17.23 and 22.8 cm at 30, 60, 75, 100 DAT and at harvest, respectively) which was only 20 cm away from *Moringa* tree base.

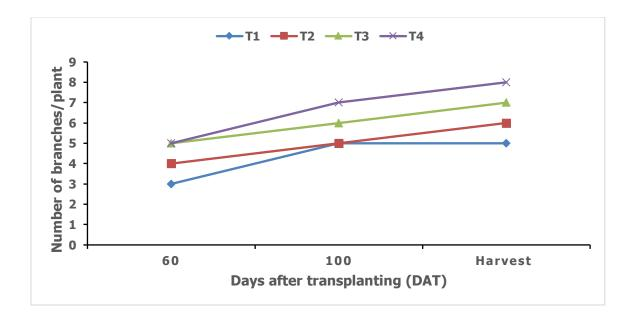


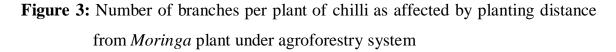
# Figure 2: Plant height of chilli as affected by planting distance from *Moringa* plant under agroforestry system

Note:  $T_1 = 20$  cm distance from the tree base,  $T_2 = 30$  cm distance from the tree base,  $T_3 = 40$  cm distance from the tree base,  $T_4 =$  Open field plantation considered as control

#### 4.1.2 Number of branches per plant

All the treatments were significantly differed in their branching ability (Figure 3 and Appendix IV). Chilli plants under study started branching very early even before 60 DAT. Chilli belongs to the treatment  $T_4$  and  $T_3$  emerged as the most prolific branch producing plants (5 branch/plant) at 60 DAT. At 100 DAT, the trend was almost similar for all treatments where  $T_4$  produced the highest number of branches/plants. As expectation, at harvest the significantly highest branching (8 branch/plant) was found in plants belong to treatment  $T_4$  followed by  $T_3$  (7 branch/plant). During harvest, only 5 branch/plant were recorded in the plants of treatment  $T_1$  which were 20 cm away from the *Moringa* tree base.





Note:  $T_1 = 20$  cm distance from the tree base,  $T_2 = 30$  cm distance from the tree base,  $T_3 = 40$  cm distance from the tree base,  $T_4 = 0$  pen field plantation considered as control

#### 4.2 Yield contributing parameters and yield

# 4.2.1 Days to 1<sup>st</sup> flowering

Chilli plants studied under different treatments demonstrated a broad range in days required for  $1^{st}$  flowering of chilli (Table 1 and Appendix V). First flowering duration of the plants in this study ranged from 45 to 56 days. The minimum days to  $1^{st}$  flowering (45 days) was recorded in T<sub>4</sub> (open field plantation considered as control) treatment which was statistically identical with T<sub>3</sub> (40 cm distance from the tree base). Chilli plants grown in control condition took less than 11 days for  $1^{st}$  flowering of the plants grown under T<sub>1</sub> treatment.

# 4.2.2 Days to 1<sup>st</sup> harvest

Plants belongs to different treatments revealed a broad range in days required for  $1^{st}$  harvest (Table 1 and Appendix V). It was observed that the highest days to  $1^{st}$  harvest (85 days) was required for plants under T<sub>1</sub> treatment (20 cm away from the tree base) which was significantly different from other treatments whereas the lowest days to  $1^{st}$  harvest (74 days) was needed for T<sub>4</sub> (open field referred to as control) treatment which was significantly lower from other treatments. Under tree crop association, the lowest days to  $1^{st}$  harvest (77 days) was required for T<sub>3</sub> (40 cm distance from the tree base) treatment.

#### **4.2.3 Days to complete harvest**

Different treatments under *Moringa* based agroforestry system demonstrated significant variation on days to complete harvest of chilli (Table 1 and Appendix V). In this study growth duration of chilli plants under different treatments ranged from 117 to 139 days. Plants under treatment  $T_1$  took less than 22 days to complete chilli harvesting. The highest duration (139 days) to complete chilli

harvesting was recorded in plants under control treatment (T<sub>4</sub>) whereas the least days to complete harvesting (117 days) was observed in T<sub>1</sub> (20 cm distance from the tree base) treatment which was significantly different from other treatments. Regarding the treatment under chilli and *Moringa* interaction, the highest duration to complete harvest was recorded in T<sub>3</sub> (40 cm distance from the tree base) treatment followed by T<sub>2</sub> (20 cm distance from the tree base) and T<sub>1</sub> (30 cm distance from the tree base) treatments, respectively.

**Table 1:** Days to 1<sup>st</sup> flowering, days to 1<sup>st</sup> harvest and days to complete harvest of chilli as affected by planting distance from *Moringa* plant under agroforestry system

	Yield contributing parameters of chilli				
Treatments	Days to 1 <sup>st</sup>	Days to 1 <sup>st</sup>	Days to complete		
	flowering	harvest	harvest		
<b>T</b> <sub>1</sub>	56 a	85 a	117 d		
T <sub>2</sub>	51 b	81 b	126 c		
T <sub>3</sub>	48 c	77 c	135 b		
T <sub>4</sub>	45 d	74 d	139 a		
LSD <sub>0.01</sub>	3.30	2.21	2.99		
CV (%)	3.34	1.40	1.16		
Significance level	**	**	**		

Note:  $T_1 = 20$  cm distance from the tree base,  $T_2 = 30$  cm distance from the tree base,  $T_3 = 40$  cm distance from the tree base,  $T_4 = 0$  pen field plantation considered as control

#### 4.2.4 Fruit length (cm)

Chilli fruit length significantly differed in between different treatments in *Moringa* based Agroforestry system (Table 2 and Appendix VI). Among the different treatments, the highest fruit length (6.65 cm) was recorded in open field condition (T<sub>4</sub>) which (6.48 cm) was statistically at par with the plants grown under T<sub>3</sub> (40 cm distance from the tree base) treatment. Comparing the treatments of tree crop association, T<sub>3</sub> (40 cm distance from the tree base) produced the longest fruit (6.48 cm) and the least fruit length (5.18 cm) was found in T<sub>1</sub> (20 cm distance from the tree base) treatment.

#### 4.2.5 Fruit diameter (cm)

Statistically significant differences were not found on fruit diameter due to varied distance of chilli plot from *Moringa* tree base (Table 2 and Appendix VI). However, the highest fruit diameter (0.96 cm) was recorded in  $T_4$  (open field plantation considered as control) treatment, closely followed by fruits in  $T_3$  treatment whereas the least fruit diameter (0.82 cm) was recorded in  $T_1$  (20 cm distance from the tree base) treatment.

#### 4.2.6 Number of fruits per plant

Chilli plantation with or without interaction of *Moringa* tree showed significant influence on number of fruits per plant of chilli (Table 2 and Appendix VI). The highest number of fruits per plant (307) was recorded in T<sub>4</sub> (open field plantation considered as control) treatment but under agroforestry practice (*Moringa*-chilli interaction), the treatment T<sub>3</sub> (40 cm distance from the tree base) showed highest number of fruits per plant (268) compared to T<sub>1</sub> (20 cm distance from the tree base) and T<sub>2</sub> (30 cm distance from the tree base). The lowest number of fruits per plant (183) was recorded in T<sub>1</sub> (20 cm distance from the tree base) treatment which

was (40.40%) lower than  $T_4$  (open field plantation considered as control) and 31.72% lower than  $T_3$  (40 cm distance from the tree base) treatment.

#### 4.2.7 Fruit weight per plant (g)

Different plantation distances of chilli from tree base of *Moringa* showed significant variation on fruit weight per plant of chilli (Table 2 and Appendix VI). Results indicated that the highest fruit weight per plant (565.58 g) was recorded from without tree crop interaction i.e., control treatment T<sub>4</sub> (open field condition). But under tree crop interaction, the highest fruit weight per plant (465.46 g) was recorded from T<sub>3</sub> (40 cm distance from the tree base) treatment which was  $2^{nd}$  highest among the treatments. The lowest fruit weight per plant (291.85 g) was recorded in T<sub>1</sub> (20 cm distance from the tree base) treatment which was 49.18% lower than control treatment and 37.30% lower than T<sub>3</sub> (40 cm distance from the tree base) treatment.

#### **4.2.8 Single fruit weight (g)**

Significant variation was observed on single fruit weight due to varied distance of chilli plant from the base of *Moringa* tree (Table 2 and Appendix VI). The highest single fruit weight (1.84 g) was recorded in T<sub>4</sub> (open field plantation considered as control) treatment whereas the lowest single fruit weight (1.65 g) was recorded in T<sub>1</sub> (20 cm distance from the tree base) which was statistically same with T<sub>2</sub> (30 cm distance from the tree base) treatment.

#### 4.2.9 Fruit yield per plot (kg)

Fruit yield plot<sup>-1</sup> among the different treatments was statistically significant due to different distance of chilli plantation from *Moringa* tree (Table 2 and Appendix VI). The highest fruit yield plot<sup>-1</sup> (2.31 kg) was recorded in T<sub>4</sub> (open field plantation considered as control) treatment. Under agroforestry practice (tree crop interaction), the best fruit yield plot<sup>-1</sup> was found in T<sub>3</sub> (40 cm distance from the tree base) treatment and it was 2<sup>nd</sup> highest among the treatments. The lowest fruit yield plot<sup>-1</sup> (1.16 kg) was recorded in plants under T<sub>1</sub> (20 cm distance from the tree base) treatment which was 49.78% lower than control treatment and 36.26% lower than T<sub>3</sub> (40 cm distance from the tree base) treatment.

#### 4.2.10 Fruit yield per ha (t)

Fruit yield per ha was significantly varied among the different treatments due to different distance of chilli plantation from *Moringa* tree (Table 2 and Appendix VI). The highest fruit yield (10.29 t/ha) was recorded in T<sub>4</sub> (open field plantation considered as control) treatment i.e., non agroforestry practice. But under agroforestry practice (tree crop interaction), the best fruit yield (8.15 t/ha) was found in T<sub>3</sub> (40 cm distance from the tree base) treatment which was the 2<sup>nd</sup> highest among the treatments and 20.80% lower than control treatment. The lowest fruit yield (5.15 t per ha) was recorded in T<sub>1</sub> (20 cm distance from the tree base) treatment and 36.81% lower than T<sub>3</sub> (40 cm distance from the tree base) treatment and 36.81% lower than T<sub>3</sub> (40 cm distance from the tree base) treatment.

**Table 2:** Yield contributing parameters and yield of chilli as affected by planting distance from *Moringa* plant under agroforestry system

	Yield contributing parameters and yield							
Treatments	Fruit length (cm)	Fruit diameter (cm)	Number of fruits plant <sup>-1</sup>	Fruit weight per plant (g)	Single fruit weight (g)	Fruit yield plot <sup>-1</sup> (kg)	Fruit yield per ha (t)	
T <sub>1</sub>	5.18 c	0.82	183 d	291.85 d	1.59 c	1.16 d	5.15 d	
T <sub>2</sub>	6.05 b	0.86	239 c	391.21 c	1.64 c	1.57 c	6.95 c	
<b>T</b> <sub>3</sub>	6.48 a	0.92	268 b	465.46 b	1.74 b	1.82 b	8.15 b	
<b>T</b> <sub>4</sub>	6.65 a	0.96	307 a	565.58 a	1.84 a	2.31 a	10.29 a	
LSD <sub>0.01</sub>	0.43	0.16	10.23	19.27	0.09	0.11	0.43	
CV (%)	3.51	0.80	2.05	2.25	2.70	3.19	2.85	
Significance level	**	NS	**	**	**	**	**	

Note:  $T_1 = 20$  cm distance from the tree base,  $T_2 = 30$  cm distance from the tree base,  $T_3 = 40$  cm distance from the tree base,  $T_4 =$  Open field plantation considered as control

# 4.3 Relationship between different planting distances and the growth and yield parameters of chilli

Analyzed data showed strong positive correlation in between different planting distances from *Moringa* tree base with the growth parameters and yield of chilli. Plant height had highly significant and strong positive correlation with number of branch (0.977) of chilli. Number of branch had shown highly significant and strong positive correlation with fruit yield (0.995). Fruit yield had shown highly significant and strong positive correlation with single fruit weight (0.985) (Table 3).

**Table 3:** Correlation between different planting distances from tree base and various growth and yield parameters of chilli grown in association with *Moringa*

	Distance	PLH	NB	FWP	SFW	FY
Distance	1					
PLH	0.887**	1				
NB	0.898**	0.977**	1			
FWP	0.908**	0.965**	0.998**	1		
SFW	0.931**	0.992**	0.990**	0.985**	1	
FY	0.928**	0.959**	0.995**	0.998**	0.985**	1

Note: PLH: Plant height; NB: Number of branches; FWP: Fruit weight per plant; SFW: Single fruit weight and FY: Fruit yield per ha.

#### 4.3.1 Relationship between planting distances and plant height of chilli

Significant relationship was found in between planting distances from *Moringa* tree base and plant height of chilli (Figure 4). Results showed that plant height increased gradually with increasing planting distance from *Moringa* tree base. A positive polynomial relationship was observed between them. The equation under the correlation between planting distances and plant height were

$$Y = -0.0071X^2 + 1.1369X + 1.3789$$

Where, the coefficient of determination,  $R^2 = 0.9389$  which indicates a good fit around the observed data points.

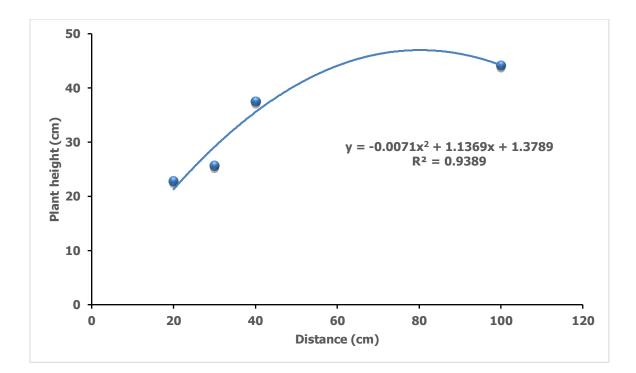


Figure 4: Relationship between different planting distances and plant height of chilli

# 4.3.2 Relationship between planting distances and number of branches per plant of chilli

Results showed that number of branches in chilli plant increased with increasing planting distance of chilli plot from *Moringa* tree base. A quadratic relationship was observed between them (Figure 5). The equation under the regression analysis in between planting distances and number of branches per plant were

$$Y = -0.001X^2 + 0.1611X + 2.1586$$

Where, the value of the coefficient of determination,  $R^2 = 0.9986$  which indicates 99.86% of the total variations could be explained by using the regression equation to predict the number of branches in chilli plants due to distance from *Moringa* tree base.

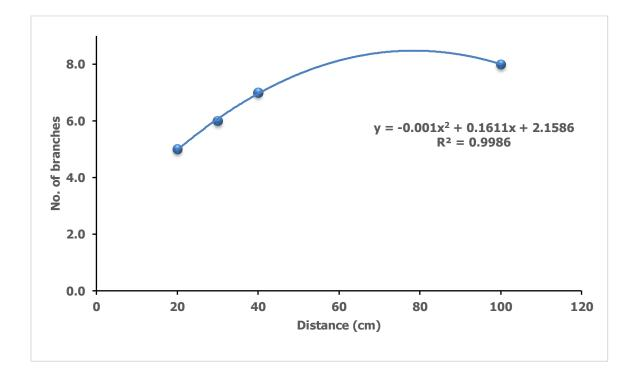


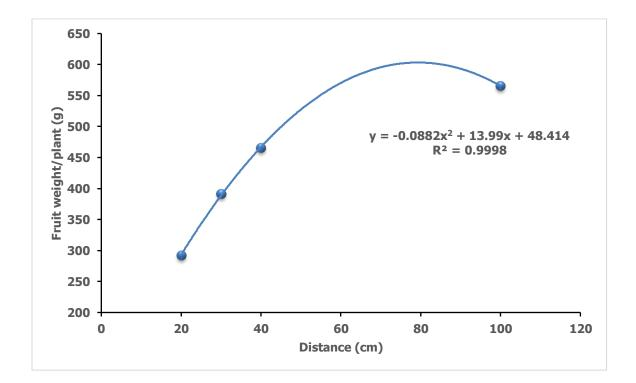
Figure 5: Relationship between different planting distances and number of branches per plant of chilli

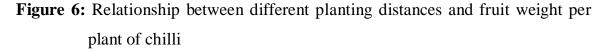
# 4.3.3 Relationship between planting distances and fruit weight per plant of chilli

Significant relationship between planting distances of *Moringa*-chilli and fruit weight per plant of chilli was found (Figure 6). Results revealed that fruit weight per plant increased initially with increasing planting distance of chilli plot from *Moringa* tree base up to certain distance and thereafter decline. The equation of the regression analysis in between planting distances and fruit weight per plant were

$$Y = 48.414 + 13.99X - 0.0882X^2$$

Where, the value of the coefficient of determination,  $R^2 = 0.9998$  which indicated a good fit of the estimated regression line around observed data points.



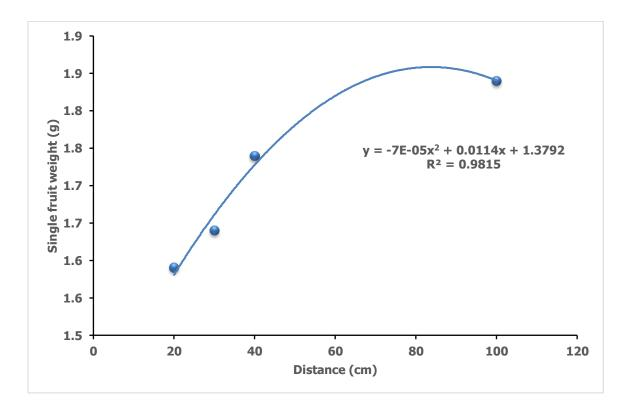


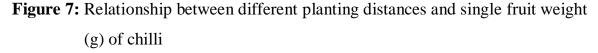
# 4.3.4 Relationship between planting distances and single fruit weight (g) of chilli

Significant relationship was found between planting distances of *Moringa*-chilli and single fruit weight of chilli (Figure 7). As expectation, results revealed that single fruit weight increased with increasing planting distance of chilli plot from *Moringa* tree base up to a certain point thereafter declined. The equation of the relationship between planting distances and single fruit weight were

$$Y = 1.3792 + 0.0114X - 7E - 05X^2$$

Where, the value of the coefficient of determination,  $R^2 = 0.9815$  which indicated a good fit regression line around the observed values.



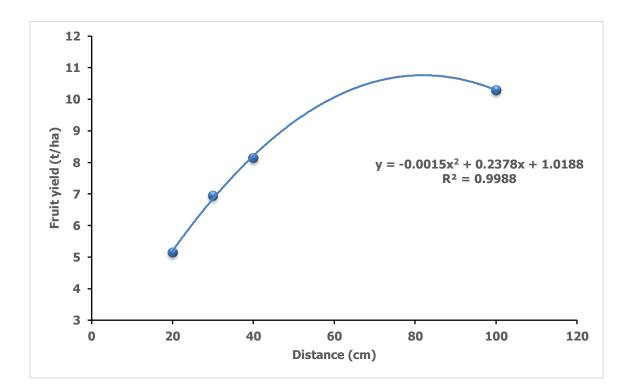


#### 4.3.5 Relationship between planting distances and fruit yield of chilli (t/ha)

Figure 8 depicted that fruit of chilli increased with increasing planting distance of chilli plot from *Moringa* tree base. A polynomial relationship was observed between them (Figure 8). The equation of the regression analysis between planting distances and chilli yield were

$$Y = 1.0188 + 0.2378X - 0.0015X^2$$

Where, the value of the coefficient of determination,  $R^2 = 0.9988$  which was a good fit line around the observed chilli yield.



**Figure 8:** Relationship between different planting distances and fruit yield (t/ha) of chilli

# 4.3.6 Estimated chilli yield as a function of the distance from *Moringa* tree base

The estimated yields of chilli in *Moringa* based Agroforestry system derived by using the developed model are presented in Figure 9. The Figure 9 showed that estimated chilli yield increased with increasing planting distance from *Moringa* tree base and thereafter declined with further increase in planting distance. The estimated equation of the quadratic relationship between planting distances from *Moringa* tree base and chilli yield was

$$Y = 1.0188 + 0.2378X - 0.0015X^2$$

The estimated model depicted that optimum distance in between *Moringa* tree base and chilli plot would be 80 cm where predicted chilli yield was approximately 10.44 ton/ha.

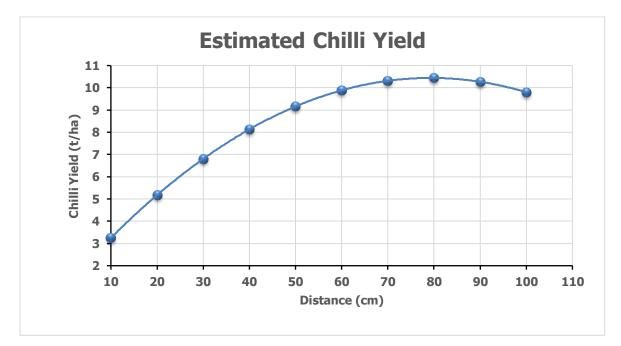


Figure 9. Estimated chilli yield as a function of the distance from tree base in a *Moringa* based Agroforestry system

### DISCUSSION

The result obtained from the treatments evaluated in this study showed dissimilarities in yield contributing characters of Chilli. None of the treatments in association with *Moringa* performed better than  $T_4$  treatment which was cultivated in open field without any interaction of *Moringa* tree. Chilli under  $T_3$  treatment (40 cm away from *Moringa*) showed better result than the other agroforestry treatments. Association of *Moringa* with Chilli was responsible for yield loss of Chilli. Such low yield could be due to declining soil fertility (Batino, 2007).

Competition among *Moringa* and Chilli for resources (light, water and nutrients) was also reflected in the result. Closer spacing between *Moringa* and Chilli caused higher competition for resources resulting least yield. Similar observation was found by Bayala (2002). Trenbath (1974) also found greater yield in monoculture than agroforestry systems.

Belowground competition for nutrients and water was a major determinant of the performance of Chilli growing under *Moringa* tree. This competition can be minimized at a significant level by applying fertilizer and irrigation and crop performance can potentially be improved (Bayala, 2004).

Sunlight intercepted by *Moringa* canopy was seem to be responsible for reduced yield of Chilli. Other studies have also found that shading by trees can reduce crop yields by 50 to 70% (Bayala, 2002).

Photosynthetically active radiation (PAR) is considered as another important limiting factor for yield loss of Chilli. Shading used to impede photosynthetic capacity of plants resulting reduced accumulation of photosynthates. Our findings also corrobated by Miah (2008).

In this study the degree of competition was varied by maintaining different distances between *Moringa* and Chilli. The regression analysis showed that 80 cm distance was optimum for minimizing these competitions and resulting approximately 10.44 ton/ha Chilli yield.

#### **CHAPTER V**

### SUMMARY AND CONCLUSION

The experiment was carried out at the Agroforestry Farm of Sher-e-Bangla Agricultural University (SAU), Dhaka-1207 during the period from October 2018 to March 2019 to evaluate the performance of chilli during the early establishment period of Moringa plantation. Chilli was grown under two different levels with four treatments viz. (i)  $T_1$  (20 cm distance from the tree base), (ii)  $T_2$  (30cm distance from the tree base), (iii)  $T_3$  (40 cm distance from the tree base), and (iv)  $T_4$  (open field considered as control), by following the Randomized Complete Block Design (RCBD). Each treatment was replicated four times, and thus as a total of 16 unit of plots having  $1.5 \text{ m} \times 1.5 \text{ m}$  sized were in the experimental plot. The seedlings of chilli (var. BARI chilli-2) were transplanted at 15 October 2018. Data on the selected parameters were collected from randomly selected plants of each plot and analyzed and means were compared by LSD test at 0.05 and 0.01 levels of significance. Data were collected on plant height, number of branches plant<sup>-1</sup>, days to 1<sup>st</sup> flowering, days to 1<sup>st</sup> harvest, days to complete harvest, fruit length, fruit diameter, number of fruits plant<sup>-1</sup>, fruit weight plant<sup>-1</sup>, single fruit weight, fruit yield plot<sup>-1</sup> and fruit yield ha<sup>-1</sup>.

Recorded data on different growth, yield attributing characters and yield were higher in control treatment (T<sub>4</sub>) compared to agroforestry treatments where plants were grown at different distances from tree base. The significant variations were found on all the parameters tested except fruit diameter. Results revealed that the highest plant height (44.13 cm) was observed in T<sub>4</sub> (open field considered as control) treatment but under agroforestry practice, the 2nd highest plant height (37.54 cm) was found in T<sub>3</sub> (40 cm distance from the tree base) treatment whereas the lowest plant height (22.8 cm) was recorded in  $T_1$  (20 cm distance from the tree base) treatment.

Again, the maximum number of branches plant<sup>-1</sup> (8) was observed in the T<sub>4</sub> (open field plantation considered as control), Among the agroforestry treatments, the highest number branches plant<sup>-1</sup>, (7) was recorded in T<sub>3</sub> (40 cm distance from the tree base) treatment whereas the lowest number of branches plant<sup>-1</sup> (5) was recorded in T<sub>1</sub> treatment.

Regarding days to 1<sup>st</sup> flowering and days to 1<sup>st</sup> harvest, the lowest (45 and 74 days, respectively) was recorded from control treatment T<sub>4</sub> but under tree crop interaction (agroforestry practice), the lower days to 1<sup>st</sup> flowering and days to 1<sup>st</sup> harvest, (48 and 77 days, respectively) was found from T<sub>3</sub> (40 cm distance from the tree base) whereas the highest days to 1<sup>st</sup> flowering and days to 1<sup>st</sup> harvest (56 and 85 days, respectively) was found from T<sub>1</sub> (20 cm distance from the tree base) treatment. In terms of days to complete harvest, the highest result (139 days) was found in T<sub>4</sub> (open field considered as control) treatment followed by T<sub>3</sub> treatment (135 days) whereas the lowest days to complete harvest (117 days) was found from T<sub>1</sub> (20 cm distance from the tree base) treatment.

Considering, the highest result in respect of fruit length, fruit diameter, number of fruits plant<sup>-1</sup>, fruit weight plant<sup>-1</sup>, single fruit weight, fruit yield plot<sup>-1</sup> and fruit yield ha<sup>-1</sup>; (6.65 cm, 0.96 cm, 307, 565.58 g, 1.84 g, 2.31 kg and 10.29 t, respectively) were found in open field condition (T<sub>4</sub> treatment). But under agroforestry practice, the highest fruit length, fruit diameter, number of fruits plant<sup>-1</sup>, fruit weight plant<sup>-1</sup>, single fruit weight, fruit yield plot<sup>-1</sup> and fruit yield ha<sup>-1</sup> (6.48 cm, 0.92 cm, 268, 465.46 g, 1.74 g, 1.82 kg and 8.15 t, respectively) were found in T<sub>3</sub> (40 cm distance from the tree base) treatment whereas the lowest (5.18 cm, 0.82 cm, 183, 291.85 g, 1.59 g, 1.16 kg and 5.15 t, respectively) were found in T<sub>1</sub> (20 cm distance from the tree base) treatment. Here it can also be mentioned

that fruit yield ha<sup>-1</sup> from T<sub>3</sub> treatment was 20.80% lower than T<sub>4</sub> (control) treatment and yield from T<sub>1</sub> (20 cm distance from the tree base) was 49.95% lower than control treatment and 36.81% lower than T<sub>3</sub> treatment. According to regression analysis 80 cm distance was optimum for minimizing competition and resulting approximately 10.44 ton/ha Chilli yield.

#### **Conclusion:**

So, from the above findings, it can be concluded that there were significant variations among different treatments in terms of growth, yield parameters and yield of chilli. The treatment under open field condition (without tree crop interaction,  $T_4$ ) exhibited the highest results in respect of growth, yield parameters and yield of chilli but under tree crop interaction, the best results were found from  $T_3$  (40 cm distance from the tree base) treatment compared to  $T_1$  (20 cm distance from the tree base) and  $T_2$  (30 cm distance from the tree base) treatments. So, it can be acknowledged that chilli is a suitable crop in association of *Moringa* tree as an agroforestry practice. Correlation and regression analysis revealed that 80 cm was optimum for Chilli-*Moringa* intercropping and resulting approximately 10.44 ton/ha Chilli yield. The aim of the study was to evaluate the tree-crop interactions between *Moringa* and chilli. The results of the experiment signified that there were negative tree-crop interactions in respect of different planting distances i.e., increased interaction of *Moringa* and chilli decreases growth and yield of chilli when *Moringa* tree were at their early stage of establishment.

#### **Recommendations:**

To construct a final ending, repeated trails of chilli should be conducted in association with *Moringa* with different ages and planting densities. These interactions should also be in consideration of different environmental factors (air temperature, rainfall, relative humidity, sunshine hour etc.), soil, plant nutrient

status and water availability, hence study should be repeated in different Agroecological zones. Some other vegetable crops should also be intercropped with *Moringa* to justify the present findings.

#### REFERENCES

- Abay, A. (2010). Market chain analysis of red pepper: The case of Bureworeda, west Gojjam zone (pp. 13). Ethiopia: Amhara national regional state.
- Agarwal, A., Gupta, S. and Ahmed, Z. (2007). Influence of plant densities on productivity of bell pepper (Capsicum annuum) under greenhouse in high altitude cold desert of Ladakh. *Acta Hort*. 756: 309-314.
- Akinbile L A, Salmonu K K and Yekini O T. 2007. 'Farmers' participation in agroforestry practices in Ondo state, Nigeria. Res. J. Appl. Sci. 2(3):229– 232.
- Akter, M. S., Haque, M. F. and Abedin, M Z. 1988 Survey on existing agroforestry systems at FSR site, Bagherpara, Jessore. Res. Rep (1987-88), OFRD Reg. Agric. Res. Stn, Jessore BARI, Gazipur.
- Akter, N. S., Abedin, M. Z. and Quddus, M A. 1989. Why farmers grow trees in agricultural fields: some thought, some results. In: Research Report 1988-89. On-Farm Research Division Bangladesh Agricultural Research Institute, Jessore.
- Ali, M. A. 1999. Performance of Red amaranth and Lady's Finger growth at different orientations and distances under Guava and Drumsticks trees. M
   S. Thesis, BSMRAU, Gazipur, Bangladesh.
- Allen, S.C., Nair, P.K.R., Brecke, B.J., Nkedi-Kizza, P. and Ramsey, C.L. 2004. Safety-net role of tree roots: evidence from a pecan (*Caryaillinoensis* K. Koch)-cotton (*Gossypium hirsutum* L.) alley cropping system in the southern United States. For Ecol Manage 192:395-407.

- Anwar, F., Ashraf, M. and Gilani, A.H. (2007). *Moringa oleifera*: A food plant with multiples medicinal uses. Phyto therapy Res, Vol. 21 No 1, pp. 17 -25.
- Asaduzzaman, S. M., Hasan, M K. and Hussain, M. A. 1986. Existing agroforestry system of crop field and homestead at farming system research site, Bagherpara, Jessore. Research Report 1985-86, OFRD. BARI, Bangladesh.
- Basavaraju, T. B. Hussain, M. A. and Gururaja, M R 2000. Tree-crop interactions in agroforestry system. Zonal Research Station, University of Agriculture Sciences, Konehally, Tiptur, India. Indian Forester. 126(11): 1155-1164.
- Basri, I. H., Mercado, A. R. and Garrity, D.P. 1990. Upland rice cultivation using leguminous tree hedgerows on strongly acid soils. Paper presented at the IRRI Saturday seminar, 31 March, 1990 14 p.
- Bationo A, Kihara J, Vanlauwe B, Waswa B, Kimetu J (2007) Soil organic carbon dynamics, functions and management in West African agro-ecosystems. AgricSyst J 94:13–25
- Battistelli, A. S., Moseatello, G., Proietti, S., Salvini, D., ScartazzaAugusti, A. and Garah, G. 1998. Growth light intensity affects photosynthetic carbon metabolism in spinach photosynthesis: mechanisms and effects. Volume V. Proceedings of the XI<sup>th</sup> International Congress of Photosynthesis. Budapest, Hungary, 17-22 August, 1998.
- Bayala J (2002) Trees crown pruning as management tool to enhance the productivity of parkland in West Africa. Ph.D. Dissertation, School of Agricultural and Forest Sciences, University of Wales, Bangor UK.

- Bayala J, Teklehaimanot Z, Ouedraogo SJ (2004) Fine root distribution of pruned trees and associated crops in a parkland system in Burkina Faso. AgroforSyst 60:13–26.
- BBS (Bangladesh Bureau of Statistics). (2017). Statistical Yearbook of Bangladesh, Bangladesh Bureau of Statistics, Statistical division, Ministry of Planning, Govt. of the people's Republic of Bangladesh, Dhaka. p. 142.
- BBS. 2013. Statistical Year Book of Bangladesh. Bangladesh Bureau of Statistics, Statistical Division, Ministry of Planning, Government of the People's Republic of Bangladesh.
- Beer, J. 1988. Litter production and nutrient cycling in coffee (*Coffea arabica*) or Cacao (*Theobroma cacao*) plantations with shade trees, Agroforestry systems, 7: 103 – 114.
- Bellow J. 2004. Fruit tree-based agroforestry in the western highlands of Guatemala. Dissertation, University of Florida, Gainesville, FL, USA.
- Berke, T. (2002). The Asian vegetable research and development center pepper project. Proceedings of the 16th International Pepper Conference (pp. 1– 16). Tampico.
- Bhalla B. K. 1989. Agroforestry for Meeting the Industrial Requirements. Wimco Ltd. Indian Mercantite chambers, RamjibhaiKamani Marg. Ballard Estate. Bombay.
- Bhatia, K.S. and Singh, R.P. 1994. Trees for sustainable agriculture production. Agroforestry Abst. 7(3): 125.

- Chakraborty, M., M.Z. Haider, M.M. Rahaman. 2015. Socio-Economic Impact of Cropland Agroforestry: Evidence from Jessore District of Bangladesh. International J. Research in Agriculture and Forestry 2 (1), PP 11-20.
- Charreau, C. and Nicon, R. 1971. L' amelioration du profit cultural dans les sols sableux et sablo-grileun de la zone tropicalesecheouest- Africane et ses incidences agronomiques. L' Agronomic Tropicale 26: 565-631
- Chaturvedi, A.N.1982. Poplar farming in UP (India). UP For Ball No. 45, Lucknow.
- Chauhan, S.K., Dhillon, W.S., Singh, N. and Sharma, R. (2013). Physiological Behavior and Yield Evaluation of Agronomic Crops Under Agri-hortisilviculture System. International Journal of Plant Research, 3(1): 1-8.
- Clinch, R.L., Thevathasan, N.V., Gordon, A.M., Volk, T.A., Sidders, D. 2009. Biophysical interactions in a short rotation willow intercropping system in southern Ontario, Canada. Agriculture, Ecosystems and Environment 131: 61-69.
- Contntto, M., Dolphino, S., Viullain, M. C., Aluino, A and Marco, G. D 1998. Improved growth of pepper under reduced light intensity, photosynthesis, mechanism and effects. Proceeding of the eleventh international congress on photosynthesis, Budapest, Hungary, 17-22 August 1998, 3773-3776.
- Durust, N., Sumengen, D. and Durust, Y. (1997). Ascorbic acid and element contents of Trabzon (Turkey). *J Agric Food Chem*. 45:2085-87.
- Enabor, E. E. 1973. Economic aspects of Taungya as a tool for rural development in Nigeria. 4 Annual Conference on the Forestry Association (FAN) of Nigeria, Enugu, 3-8<sup>th</sup>December, 1973, P-30.

- Fernandes, E. C. M. and Nair, P. K. R. 1990 An evaluation of the structure and function of tropical Agroforestry. In: Kathleen, I. and Mark, B. (eds). Tropical home garden. United Nations University Press.
- Foidl, N., Makkar, H.P.S. and Becker, K. (2001). The potential of *Moringa* oleifera for agricultural and industrial uses. Fuglie, L.J. (Ed.) (2001). The miracle tree: the multiple attributes of *Moringa*. CTA Publication. Wageningen, the Netherlands, pp 45–76.
- Francisco, H. A. 1999. Do agroforestry systems provide incentives for conservation? The case of Making Forest Reserve in the Philippines. Indian J. of Agroforestry, 1 (2): 99-105.
- Fugli, L.J. and Sreeja, K. V. (2011). Cultivation of *Moringa*. http://Moringafarms.com/cultivation-ofMoringa/
- Garrity D. 2004. World agroforestry and the achievements of the Millennium Development Goals. Agroforestry Syst. 61: 5-17.
- Garrity, D. P., Mercado, A. (Jr). and Solera, C. 1992. The nature of species interference and soil changes in contour hedgerow systems on sloping acidic lands. Paper presented at the International conference on Alley Farming in (International Institute of Tropical Agriculture) IITA, Ibadan, Nigeria, 14-18 September 1992.
- Garrity, D.P., Mescado, A. Jr. and Solera, C. 1992. The nature of species interference and soil change in contour hedge row system on slopping acidic lands. Paper presented at the Int. Conf. Alley Farming IITA (Int. Inst. Trop. Agric) Ibam, Nigeria, 14-18 Sept.1992.

- Geiger, S. C., Van Den Beldt, R. J. and Manu, A. 1992. Preexisting soil fertility and the variable growth *Faidherbia albida*. In: Van den Beldt RJ (ed) F. albida in the west African semi-Arid Tropics proceeding of a workshop, 22-26 April 1991, Niamey, Niger, PP 121-125. ICRISAT, Patanchem and ICRAF, Nairobi.
- Goto, E. 2003. Effects of light quality on growth of crop plants under artificial lighting. Environment control in Biology, 41 (2): 121-132.
- Groot, J. J. R. and Soumare, A. 1995. The roots of the matter: Soil quality and tree roots in the Sahel. Agroforestry Today. 7(1): 9-11.
- Hanif, M.A., Amin, M.H.A., Bari, M.S., Ali, M.S. and Uddin, M.N. 2010. Performance of okra under litchi-based agroforestry system.J. Agrofor. Environ. 4 (2): 137-139.
- Haque, M. A. 1996. Agroforestry in Bangladesh. Paper presented at the National Workshop on Homestead Plantation and Agroforestry in Bangladesh, July 17-19 1988, BARI, Gazipur. Bangladesh.
- Haque, M. A., Bhuiya, M.S.U., Prodhan, A.K.M.A.U. 1996. Concept, scope and classification of agroforestry In: M.A. Haque (ed) 1996. Agroforestry in Bangladesh. Hamid U1 Haque, Jahanara Villa, 14 Brahma Palli, Mymensingh pp. 10-20.
- Harou, 1983. Economic principles of appraise agroforestry project. Agricultural Administration. 12: 127-139.
- Hartemink, A.E., Buresh, R.J., Jama, B. and Janssen, B.H. 1996. Soil nitrate and water dynamica in sesbania fallows, weed fallows and maize. Soil Sci. Soc. Amer. J. 60:568-574.

- Hasan, M.K., Ahmed, M.M., Miah, M.G. (2008). Agro- Economic Performance of Jackfruit-Pineapple Agroforestry System in Madhupur Tract. J Agric Rural Dev. 6(1&2): 147-156.
- Hocking, D. 1997. Trees in wetland rice fields, An exciting project in Bangladesh, Agroforestry Today, 3: 4-6.
- Hocking, D. and Islam, K. 1997. Trees on farms in Bangladesh growth of top and root pruned trees in woodland rice fields and yields of understorey crops. Agroforestry system, 39: 101-115.
- Hoekstra, D. A. 1982. *Leucaena leucocephala* hedgerows intercropped with maize and beans. An ex-ante analysis of a condidate agroforestry land use system for these semi-arid areas in machakos District, Kenya. Agroforestry system. 1: 335-345.
- Hosier, H A 1989. The economics of smallholder agroforestry': two case studies World Development Oxford, 17 (11): 1827-1839.
- Hossain, S.M.A and Bari, M.N. 1996. Agroforestry farming System. In: Agroforestry in Bangladesh. PP. 22-29
- Hosur, G. C. and Dasog, G.S. 1996. Effect of tree species on soil properties. Agroforestry Abst. 9(1): 41.
- Howard, S. B., Ong, C. K., Rao, M. R., Mathuva, M and Black, C. R 1995. The partitioning of light and water in Leucaena-maize agroforestry systems. In. Sinoquet, H. and P. Cruz (ed). Ecophysiology of tropical intercropping IRNA, Edition, Paris, France.
- Iqbal, M.A; S. Ahmed, and A. Razzaque. 2002. Balancing crop with environment: Agroforestry Bangladesh Perspective, PP: 120-128.

- Itnal, C. J., Dixit, L. A. and Patil, S. V. 1993. Influence of various economic tree species on growth and yield of rabi sorghum in an agroforestry system. Agroforestry Abstracts. 6(1): 5-6.
- Jackson, J. E. 1987. Tree and crop selection and management to optimize overall system productivity, especially light utilization agroforestry Meteorology and Agroforestry ICRAF, WMO and UNEP
- Jahan, M., and Rahman, M. Z. (2012). Agroforestry Sustains Agricultural Development through Efficient Land-Use Systems.
- Jayachandran, B. K., Ancy, J., Babu, P., Nizam, S. A. and Mindula, K R 1998. Under the coconut tree: in India, ginger has it made in the shade. Agroforestry Today. 10: 16-17.
- Jha, K. K., Chhimwal, C. B. 1995. Performance of different provenances of *Eucalyptus camldulensis* in Terai and its effect on soil properties. Agroforestry Abst. 8(1): 14.
- Johi, S.S., Singh, S., Dev, D. S., Nijjar, G. S., Sidhu, A. S. and Grewal, S. S. 1986. Report of the Expert committee on Diversification of Agriculture in Punjab. Submitted to Govt, of Punjab 62 PP.
- Jose, S. and A. M. Gordon, (2008) Ecological Knowledge and Agroforestry Design: An Introduction. Advances in Agroforestry, Toward Agroforestry Design.
- Khan, G. S. and Ehrenreich, J. J. 1994. Effects of increasing distance from *Acacia nilotica* trees on wheat yield. Agroforestry Abst. 7 (4): 182.

- Khan, G.S. and Aslam, R.M. 1974. Extend of Damage of wheat by Sissoo.Proceedings of the Pakistan Forestry conference (Nov. 4-8. 1974).Pakistan Forest Institute, peshawar PP 37-40.
- Khattak, G.M. Sheikh, M.I. and Khaliq, A. 1980. Growing trees with Agricultural crops Pak. J. For 31 :(95-97).
- Koirala, B., Nath, T. K., Hossain, N. K. and Achet, S. H. 2001. People's attitude towards plantation among three ethnic communities in eastern Kathmandu Valley, Nepal. Banke-Janakan. 2001. No. 11. 1. pp. lb- 19.
- Kumar, A., Solanki, K. R , Singh, R and Kumar, A. 1998. Effect of windbreak on white rust and downy mildew of mustard (Brass.ca campestris). Forest, Farm and Community Iree Research Reports, pp. 4-6.
- Lagemann, J. 1987. Traditional farming system in Eastern Nigeria. African studies. Special series 98 Weltforum, Verlag.
- Lai, R. 1989. Agrofoestry system and soil surface management of a tropical altisol: I: Soil moisture and crop yields. Agroforestry systems 8: 7-29.
- Lemma, D., Fekadu, M., & Chemeda, F. (2008). Research Journal of Agriculture and Biological. Lin, C.H., McGraw, R.L., George, M.F., Garrett, H.E. 1999. Shade effects on forage crops with potential in temperate agroforestry practices. Agroforestry Systems 44: 109-119.
- Miah, M.G., Ahmed, F.U., Ahmed, M.M., Alam, M.N., Choudhury, N.H. and Hamid, M.A. 2002. Agroforestry in Bangladesh: Potential and opportunities. Paper presented in South Asia Regional Agroforestry Consultation Workshop held on 23-25 November, 2002 at New Delhi. India.

- Miah. M G., Garrity, D. P. and Argon, M. L. 1995. Light availability, to the understorey annual crops in an agroforestry system In: Sinnoquet, H. and Crus, P. (ed). Ecophysiology of tropical inter cropping IRNA Editions, Paris, France.
- Michon, G. and Mary, F. 1994 Conservation of traditional village gardens and new economic strategies of rural households in the area of Bogor, Indonesia Agroforestry Systems, 25 (I): 31-54.
- Misra, P.K. (2011). Soil Fertility Management in Agroforestry System. International Journal of Biotechnology and Biochemistry. ISSN 0973-2691 Volume 7, Number 5 (2011) pp. 637-644.
- Morris, R M., Oreszezyn, S. M., Stoate, C., Lane, A. B. and Frame, J. 2002. Fanners' attitudes, perceptions and the management of field boundary vegetation on farmland. Conservation pays reconciling environmental benefits with profitable grassland systems: Proceedings of the joint British Grassland Society, British Ecological Society Conference, University of Lancaster, 15-17 April, 2002 pp 105-108.
- Nair, P. K. R. 1984. Soil Productivity Aspects of Agroforestry. ICRAF, Nairobi, Kenya.
- Nair, P. K. R. 1993. An Introduction to Agroforestry. Kluwer Academic Publishers, ICRAF pp. 121 & 273.
- Nair, P. K. R. 2007. The coming age of agroforestry. Journal of the Science of Food and Agriculture. 87 (9): 1613–19.
- Nair, P.K. R. 1985. Agroforestry in the context of land clearing and development in the tropics working paper No. 33, ICRAF, Nirobi.

- Nair, P.K. R. 1987. Agroforestry in the context of land clearing and development in the tropics In: R. Lai et al. (eds)Tropical land clearing for sustainable agriculture. IBSRAM. Proc. Series No. 3, Bangkok, Thailand: 29-44.
- Nasiruddin, K. M., Sharfuddin, A. F. M and Begum, R. 1995. Effect of different shading treatments in growth and yield of tomato cv. Roma VF and Marglobe, Punjub Vegetables grower (1995), 30: 35-44. Department of Flort., BAU, Mymensingh-2202, Bangladesh
- Neupane, R P., Thapa, G. B and Mathur, M 2001. Impact of agroforestry intervention on farm income under the subsistence farming system of the middle lulls, Nepal. Agroforestry Systems, 53 (1): 31-37.
- Noordwijk, M. V. Spek, L. Y. and Pumomosidhi, P. 1995. Quantifying shallow roots: tree geometry makes root research easy. Agroforestry Today. 7(2): 9-11.
- Oiu, Z. Y., Proto, T., Godsey, L. and Renson, V. 2002. Integrated assessment of uses of woody draws in agricultural landscape J of the American water resources association Vol. 38 (5): 1255-1269.
- Olivier, O. J., Boelema, B. H., Daiber, C. C. and Ginsberg, L. (1981). The cultivation of green peppers. No. A2, Farming in South Africa, Horticultural Research Institute, Roodeplaat, Pretoria.
- Ong, C. K. 1988. The interaction of light, water and nutrients in agroforestry system. Chapter for book on 'Application of Biological Research on Asian Agroforestry J. A., 885'
- Ong, C. K., Rao, M. R. and Mathuva, M. 1992. Trees and crops: Competition for resources above and below ground. Agroforestry Today, 4(2): 4-5.

- Ong, C. K., Rao, M R and Mathuva, M. 1991. Trees and crops Competition for resources above and below ground. Agroforestry. Today. 4(2): 4-5.
- Ong, C. K., Rao, M R. and Mathuva, M. 1992. Trees and crops: Competition for resources above and below ground Agroforestry Today. 4(2): 4-5.
- Owusu, A. K. (2002) Assessment of modified taungya system in Sunyani forest district. A case study of the Tain II forest reserve. Diploma Dissertation. CRNR, Sunyani. (Unpublished).
- Padulosi, S., Thompson, J. and Rudebjer, P. (2013). Fighting poverty, hunger and malnutrition with neglected and underutilized species (NUS): needs, challenges and the way forward. Biodiversity International, Rome.
- Palm, C. A., Salazar, A. A. Szoot, L. T. and Fernandes, E. C. M. 1992. Long term performance of alley cropping on an acid soil of the Amazon Basin. Paper presented at the International conference on Alley farming in IITA, Ibadan, Nigeria, 14-18 September 1992.
- Pavlovsky, E. S. 1995. Ecological and social problems of agroforestry VI pp. 176.
- Puri, S. and Bangarwa, K. S. 1993. Effects of trees on the yield of irrigated wheat crop in semi-arid regions. Agroforestry Abst. 6(2): 9.
- R Core Team, 2013. A language and environment for statistical computing. R foundation for statistical Computing, Vienna, Austria. URL http://www.R-project.org/.
- Reyes-Sánchez, N., Sporndly, E. and Ledin, I. (2006). Effect of feeding different levels of foliage of *Moringa oleifera* to creole dairy cows on intake, digestibility, milk production and composition. Livestock Science, 101 (1-3) 24-31.

- Rang, A. M. L., Bhat, A. S., Makaya, N. A., Masoodi, A. Z. and Sharma, D P. 1990. Cited in Solanki, K. R., Agroforestry research in India J. of Agril. Sci., 68 (8, Special issue): 559-66, 1998.
- Reifanyder, W E. 1987. Control of solar radiation in agroforestry practices. Meteorology and Agroforestry. 1CRAF, WHO and UNEP
- Rocheleau, D. and Hock, A. V. D 1984 The application of ecosystems and landscape analysis in agroforestry diagnosis and design: a case study from Kathama Sub-location Machakos District, Kenya Working Paper No. 11. Nairobi, ICRAF.
- Rockwood, J.L. Anderson, B.G. and Casamatta. D.A. (2013). Potential uses of *Moringa oleifera* and an examination of antibiotic efficacy conferred by M. oleifera seed and leaf extracts using crude extraction techniques available to under-served indigenous populations, Int. J. Phytoth. Res. 3, pp 61–71.
- Saint Sauveur, A. and Broin, M. (2010). Growing and Processing Moringa Leaves. Published by CDE CTA Moringanews5 / Moringa Association of Ghana.
- Sam-Aggrey, W. G., and Bereke-TsehaiTuku. (1985). Proceedings of the 1<sup>st</sup> Ethiopian Horticultural workshop (pp. 212), 20–22 February. Addis Ababa: IAR.
- Sanjeev K.C., Sharma, R. and Dhillon, W.S. (2012). Status of Intercropping in Poplar Based Agroforestry in India Forestry Bulletin, 12(1): 49.
- Saxena, M. B. L. 1984. Improved crop varieties in Agroforestry. Agroforestry in Arid and Semi-Arid Zones. Central Arid Zone Research Institute, Jodhpur, India.

- Shaikh P H. 1996. An economic analysis of cropland agroforestry in some selected areas of Bangladesh. An M.S. thesis submitted to the Department of Agricultural Economics, Bangladesh Agricultural University, Mymensingh.
- Shankarnaryan, K. A. 1984. Agroforestry, its concept and implication for a sound land use goal. Agroforestry in Arid and Semi-Arid Zones. Central Arid zone Research Institute, Jodhpur, India.
- Sheikh, M. I. and Cheema, A.M. 1976. Effect of windbreak (Tree rows) on the yields of wheat crop Pak J. for 26 (1): 38-47.
- Sheikh, M. I. and Haq, R. 1986. Study of size, placement and composition of windbreak for optimum production of annual crops and wood. Final technical report. P. FI, Peshawar.
- Shylla B and Chauhan J S. 2004. Influence of orchard floor management practices on cropping and quality of Santa Rosa plum grown under mid hillconditions. ActaHorticulturae 662: 213-216.
- Singh, L. 1988 Adoption and yield of potato under low light intensity. Indian J. Plant Physiol., 31 (1): 114-116.
- Singh, R. P. Ong, C. K. and Sharma, N. 1989a. Above and below ground interactions in alley cropping in semi-acid India. Agroforestry systems. 9: 259-274.
- Singh, R. P. Van, D. B. Hocking, D. H. and Korwar, A. R. 1989b. Alley cropping inthe semi-arid regions of India. Proceedings of workshop on Alley Farming in the Humid and sub-humid. P. 98
- Solanki, K R 1998 Agroforestry Research in India Indian J Agric. See 68 (8, special issue): 559-566.

- Sreemannarayan, B. Rao, L. G. G. and Joseph, B. 1996. Evaluation of multipurpose tree species and their influence on soil fertility improvement. Forestry Abst. 57(7): 696.
- Stirzaker, R. J., Lefroy, E. C., Ellis, T. W., Turner, N. C. and Ward, P. R 2002. An index for quantifying the tradeoff between damage and productivity in tree crop mixtures. Special Issue: The role of agroforestry and perennial pasture in mitigation water logging and secondary salinity. Selected papers from a symposium held at Albany, Western Australia. 13-14 June 2000. Agricultural-Water-Management 53(1-3): 187-199.
- Szott, L. T. 1987. Improving the productivity of shifting cultivation in Amazon Basin of Perce through the use of leguminous vegetation. Ph.D. dissertation, North Carolina State University, Raleigh.
- TekluEshetu, K. S., & Tabor, G. (2004). Integration of organic and inorganic fertilizers: Effect on vegetable productivity. Humboldt: International research on food security, National Resource Management and Rural Development. Univeritatzuberlin.www.tropentag.de/2004/proceedings/nod e.html
- Torquaebian, E. 1990. The concepts of Agroforestry. Lecture Notes. 2<sup>nd</sup> ed. ICRAF, Nairobi, Kenya.
- Tropices, International Institute of Tropical Agriculture (IITA), Ibadan, Nigeria. March 10-14, 1986.
- Vanden-Beldt, R. J. and William J. H.1992. The effect of soil surface temperature on the growth of milletin relation to the effect of *Faidherbia albida* trees. Agric and For Met 60: 93-100.

- Verinumbe, I. 1987. Crop production on soil under some forest plantations in the sahel. Agroforestry systems. 5: 185-88.
- Vismananaths, and Kaushik, P.K. 1993. *Acacia nilotica* paddy agroforestry system of chhattisgarth, India, APAN News 5:8.
- VonMaydell, J. J. 1987. Agroforestry in the dry zone of Africa: Past, present and future. Agroforestry: A Decade of Development (Steppler, H.A. and Nair, P.K.R. eds): 89-116, ICRAF, Kenya.
- Wang, S. H. and Zhang, Z X. 1998 Effect of shade on growth and yield of ginger. China Vegetables, 5: 5-8
- Young, A. 1984. Impact of trials on soil in experimental plots. In: Huxley P. A. (ed.) Methodology for Exploration and Assessment of Multipurpose Trees. Selection 3. Part 3e: 70-74.
- Zhong, L F and Kato, T. 1988. The effect of sunlight intensity on growth, yield and chemical composition of xylem exudates in solanaceous fruits. Research Reports of the Kochi University, Agricultural Science, 37: 39-40.
- Zhu, Zhao-Hua, Chao ching Ju, Lu Xin-Yu, and Xiong Yao Gao. 1986. Paulownia in china: cultivation and utilization Asian Network for Biological sciences and International Development Res. center, Ottawa.

## **APPENDICES**

- ppenam	1. 1. 10 mining 1	evolus of an temperature, fer		and funnun			
during the period from October 2018 to March 2019.							
Year	Month	Air temperature (°C)	Relative	Rainfall			

Min

27.10

22.4

18.05

11.70

14.26

21.00

Mean

28.6

25.95

22.38

17.75

18.51

28.10

humidity (%)

53.55

49.01

42.25

46.20

37.90

52.44

(mm)

15.3

4.9

0.0

0.0

0.0

20.4

Appendix I. Monthly records of air temperature, relative humidity and rainfall

Source: Bangladesh Meteorological Department (Climate division), Agargaon, Dhaka-1212.

Appendix II. Characteristics of experimental soil analyzed at Soil Resources Development Institute (SRDI), Farmgate, Dhaka.

A. Morphological characteristics of the experimental field

Max

30.10

29.5

26.7

23.80

22.75

35.20

2018

2018

2018

2019

2019

2019

October

November

December

January

February

March

Morphological features	Characteristics
Location	Agronomy Farm, SAU, Dhaka
AEZ	Madhupur Tract (28)
General Soil Type	Shallow red brown terrace soil
Land type	High land
Soil series	Tejgaon
Topography	Fairly leveled
Flood level	Above flood level
Drainage	Well drained
Cropping pattern	Not Applicable

Source: Soil Resource Development Institute (SRDI)

Characteristics	Value				
Partical size analysis % Sand	27				
%Silt	43				
% Clay	30				
Textural class	Silty Clay Loam (ISSS)				
pH	5.6				
Organic carbon (%)	0.45				
Organic matter (%)	0.78				
Total N (%)	0.03				
Available P (ppm)	20				
Exchangeable K (me/100 g soil)	0.1				
Available S (ppm)	45				

Source: Soil Resource Development Institute (SRDI)

Appendix III. Mean square of plant height of chilli at different days after transplanting (DAT)

Sources of	Degrees	Mean square of plant height					
variation	of	30 DAT	60 DAT	75 DAT	100 DAT	Harvest	
variation	freedom						
Replication	2	0.10	0.25	0.10	0.35	1.03	
Factor A	3	10.24**	107.23**	148.14**	258.06**	301.92**	
Error	6	0.16	0.40	0.82	1.31	1.28	

NS = Non-significant \* = Significant at 5% level \*\* = Significant at 1% level

Appendix IV. Mean square of Number of branches plant<sup>-1</sup> of chilli at different days after transplanting (DAT)

Sources of	Degrees of	Mean square of number of branches plant <sup>-1</sup>				
variation	freedom	60 DAT	100 DAT	Harvest		
Replication	2	0.08	0.08	0.25		
Factor A	3	2.08**	2.75**	4.08**		
Error	6	0.08	0.08	0.25		

NS = Non-significant \* = Significant at 5% level \*\* = Significant at 1% level

## Appendix V. Mean square of Days to 1<sup>st</sup> flowering, days to 1<sup>st</sup> harvest and days to complete harvest of chilli

Sources of	Degrees	Mean square of yield contributing parameters of chilli				
variation	of freedom	Days to 1 <sup>st</sup> flowering	Days to 1 <sup>st</sup> harvest	Days to complete harvest		
Replication	2	0.33	2.33	0.58		
Factor A	3	63.44**	64.97**	296.75**		
Error	6	2.78	1.22	2.25		

NS = Non-significant \* = Significant at 5% level \*\* = Significant at 1% level

Appendix VI. Mean sc	uare of Yield contributing	parameters and yield of chilli

	Degrees	Mean square of yield contributing parameters and yield						
Sources of variation	of freedom	Fruit length	Fruit diameter	Number of fruits plant <sup>-1</sup>	Fruit weight plant <sup>-1</sup>	Single fruit weight	Fruit yield plot <sup>-1</sup>	Fruit yield ha <sup>-1</sup>
				plant <sup>2</sup>	piant <sup>2</sup>	weight	piot -	
Replication	2	0.08	0.0004	10.3	73	0.0004	0.002	0.03
Factor A	3	1.3**	0.01**	8085.9**	40223**	0.04**	0.70**	13.93**
Error	6	0.05	0.0006	26.2	93	0.002	0.003	0.05

NS = Non-significant \* = Significant at 5% level \*\* = Significant at 1% level

Appendix VII. Some pictorial presentation of the experiment



Plate 1. Field preparation





Plate 2. Seedling transplanting and irrigation



Plate 3. Reproductive stages of chilli