QUALITY IMPROVEMENT OF SOME VEGETABLE SEEDLINGS THROUGH SEED PRIMING WITH H₂O₂ AND GA₃

UMMAY MOHSINA

REGISTRATION NO. 13-05454



DEPARTMENT OF HORTICULTURE SHER-E-BANGLA AGRICULTURAL UNIVERSITY DHAKA -1207

DECEMBER, 2019

QUALITY IMPROVEMENT OF SOME VEGETABLE SEEDLINGS THROUGH SEED PRIMING WITH H₂O₂ AND GA₃

BY

UMMAY MOHSINA

REGISTRATION NO. 13-05454

A Thesis

Submitted to the Department of Horticulture Sher-e-Bangla Agricultural University, Dhaka In partial fulfillment of the requirements for the degree of

MASTER OF SCIENCE (MS)

IN

HORTICULTURE

SEMESTER: JULY- DECEMBER, 2019

Approved by:

Prof. Dr. Mohammad Humayun Kabir Supervisor Department of Horticulture Sher-e-Bangla Agricultural University Asst. Prof. Khairul Kabir Co-Supervisor Department of Horticulture Sher-e-Bangla AgriculturalUniversity

Prof. Dr. Mohammad Humayun Kabir Chairman

Department of Horticulture Sher-e-Bangla Agricultural University Sher-e-Bangla Nagar, Dhaka-1207



DEPARTMENT OF HORTICULTURE Sher-e-Bangla Agricultural University Sher-e-Bangla Nagar, Dhaka-1207

CERTIFICATE

This is to certify that the thesis entitled "QUALITY IMPROVEMENT OF SOME VEGETABLE SEEDLINGS THROUGH SEED PRIMING WITH H₂O₂ AND GA₃" submitted to the DEPARTMENT OF HORTICULTURE, Faculty of Agriculture, Sher-e-Bangla Agricultural University, Dhaka, in partial fulfillment of the requirements for the degree of MASTERS OF SCIENCE (M.S.) in HORTICULTURE, embodies the result of a piece of bonafide research work carried out by UMMAY MOHSINA, Registration No. 13-05454 under my supervision and guidance. No part of the thesis has been submitted for any other degree or diploma.

I further certify that any help or source of information, received during the course of this investigation has been duly acknowledged.

December, 2019 Dhaka, Bangladesh

(**Prof. Dr. Mohammad Humayun Kabir**) Supervisor Department of Horticulture Sher-e-Bangla Agricultural University Sher-e-Bangla Nagar, Dhaka-1207

Dedicated to My Beloved Parents

ACKNOWLEDGEMENTS

The author seems it a much privilege to express her enormous sense of gratitude to the almighty Allah for there ever ending blessings for the successful completion of the research work.

The author wishes to express her gratitude and best regards to her respected Supervisor, Professor Dr. Mohammad Humayun Kabir, Department of Horticulture, Sher-e-Bangla Agricultural University, Dhaka, for his continuous direction, constructive criticism, encouragement and valuable suggestions in carrying out the research work and preparation of this thesis.

The author wishes to express her earnest respect, sincere appreciation and enormous indebtedness to her reverend Co-supervisor, Assistant Professor Khairul Kabir, Department of Horticulture, Sher-e-Bangla Agricultural University, Dhaka, for his scholastic supervision, helpful commentary and unvarying inspiration throughout the research work and preparation of the thesis.

The author feels to express her heartfelt thanks to the honorable Chairman, Professor Dr. Mohammad Humayun Kabir, Department of Horticulture along with all other teachers and staff members of the Department of Horticulture, Sher-e-Bangla Agricultural University, Dhaka, for their co-operation during the period of the study.

The author feels proud to express her deepest and endless gratitude to all of her course mates and friends to cooperate and help her during taking data from the field and preparation of the thesis. The author wishes to extend her special thanks to her lab mates, class mates and friends for their keen help as well as heartiest co-operation and encouragement.

The author expresses her heartfelt thanks to her beloved parents, husband and all other family members for their prayers, encouragement, constant inspiration and moral support for her higher study. May Almighty bless and protect them all.

The Author

QUALITY IMPROVEMENT OF SOME VEGETABLE SEEDLINGS THROUGH SEED PRIMING WITH H₂O₂ AND GA₃

ABSTRACT

This experiment was carried out at The Net House of Horticulture Farm of Sher-e-Bangla Agricultural University (SAU), Sher-e-Bangla Nagar, Dhaka-1207 during the period from 1st November to 30th November 2018 to study the quality improvement of three vegetable seedlings viz. tomato, brinjal and chilli through seed priming with H_2O_2 and GA_3 . Six priming treatments were applied under the present study viz. P_0 (no priming), P_1 (Hydro priming), P_2 (Priming with 0.5% aqueous solution of H_2O_2), P_3 (Priming with 1% aqueous solution of H_2O_2), P_4 (Priming with 50 ppm GA₃) and P_5 (Priming with 100 ppm GA₃). The experiment was laid out in Completely Randomized Design (CRD) with three replications. Data were collected on seed germination and growth parameters for each crop and analyzed statistically. Regarding seed priming performance on tomato (Part-1), P_4 showed the highest percentage of seed germination (96.00%), shoot length (19.60 cm), root shoot ratio (0.38), RGR (0.30) and vigor index (3367.68) whereas P₀ showed lowest performance for the respected parameters. The lowest abnormal seedlings of tomato were also found from P₄ treatment. In case of seed priming performance on brinjal (Part-2), P₅ gave the highest percentage of seed germination (97.33%), shoot length (18.92 cm), RGR (0.30) and vigor index (3421.15) whereas P₀ showed lowest results for the aforesaid parameters. The lowest abnormal seedlings of brinjal were also recorded from P₅ treatment. Consideration of seed priming performance on chilli (Part-3), P₅ showed highest percentage of seed germination (88.00%), shoot length (17.88 cm), RGR (0.30) and vigor index (2921.60) whereas P_0 showed lowest performance. The minimum abnormal seedlings were also recorded from P5 treatment.

LIST OF CONTENTS

Chapter		Title	Page No.
	ACKN	IOWLEDGEMENTS	i
	ABST	RACT	ii
	LIST (OF CONTENTS	iii
	LIST (OF TABLES	v
	LIST (OF FIGURES	vi
	LIST (OF APPENDICES	viii
	ABBR	EVIATIONS AND ACRONYMS	ix
I	INTR	ODUCTION	1-3
Π	REVI	EW OF LITERATURE	4-18
III	MATERIALS AND METHODS		19-23
	3.1	Experimental site	19
	3.2	Climate	19
	3.3	Pot preparation	20
	3.4	Planting materials	20
	3.5	Experimental details	20
	3.6	Part-1: Improving seedling quality of tomato priming with GA_3 and H_2O_2	20
	3.6.1	Experimental treatment	20
	3.6.2	Methods of seed priming techniques	21
	3.6.3	Experimental design and layout	21
	3.6.4	Sowing of seeds	21
	3.6.5	Intercultural operations	21
	3.7	Collection of experimental data	21
	3.8	For the Part 2 and 3	23
	3.9	Statistical analysis	23
IV	RESULTS AND DISCUSSION		24-42
	4.1	Part-1: Improving seedling quality of tomato priming with GA_3 and H_2O_2	24
	4.1.1	Percent seed germination	24
	4.1.2	Percent abnormal seedlings	25
	4.1.3	Shoot length (cm)	27
	4.1.4	Root length (cm)	29

LIST OF CONTENTS	(Cont'd)
------------------	----------

Chapter		Title	Page No.	
IV	RESU	LTS AND DISCUSSION		
	4.1.5	Shoot dry weight (%)	29	
	4.1.6	Root dry weight (%)	29	
	4.1.7	Root shoot ration (dry weight basis)	30	
	4.1.8	Relative growth rate (RGR)	30	
	4.1.9	Seedling vigor index	30	
	4.2	Part-2: Improving seedling quality of brinjal priming with GA_3 and H_2O_2	31	
	4.2.1	Percent seed germination	31	
	4.2.2	Percent abnormal seedlings	32	
	4.2.3	Shoot length (cm)	33	
	4.2.4	Root length (cm)	35	
	4.2.5	Shoot dry weight (%)	35	
	4.2.6	Root dry weight (%)	35	
	4.2.7	Root shoot ration (dry weight basis)	36	
	4.2.8	Relative growth rate (RGR)	36	
	4.2.9	Seedling vigor index	37	
	4.3	Part-3: Improving seedling quality of chilli priming with GA ₃ and H ₂ O ₂	37	
	4.3.1	Percent seed germination	37	
	4.3.2	Percent abnormal seedlings	38	
	4.3.3	Shoot length (cm)	39	
	4.3.4	Root length (cm)	41	
	4.3.5	Shoot dry weight (%)	41	
	4.3.6	Root dry weight (%)	41	
	4.3.7	Root shoot ration (dry weight basis)	42	
	4.3.8	Relative growth rate (RGR)	42	
	4.3.9	Seedling vigor index	42	
V	SUMMERY AND CONCLUSION		43-45	
	REFE	RENCES	46-53	
	APPE	NDICES	54-58	

LIST	OF	TABLES
------	----	---------------

Table No.	Title	Page No.
1.	Influence of seed priming on seedling quality parameters in tomato	28
2.	Influence of seed priming on seedling quality parameters in brinjal	34
3.	Influence of seed priming on seedling quality parameters in chilli	40

LIST OF FIGURES

Figure No.	Title	Page No.
1.	Germination percentage of tomato seeds as influenced by	25
	different priming treatments	
2.	Effect of priming with GA ₃ and H ₂ O ₂ on % abnormal	26
	seedling of tomato	
3.	Germination percentage of brinjal seeds as influenced by	31
	different priming treatments	
4.	Effect of priming with GA_3 and H_2O_2 on % abnormal	32
	seedling of brinjal	
5.	Germination percentage of chilli seeds as influenced by	38
	different priming treatments	
6.	Effect of priming with GA ₃ and H ₂ O ₂ on % abnormal	39
	seedling of chilli	
7.	Experimental site	54

LIST OF APPENDICES

Appendix No.	Title	Page No.
I.	Agro-Ecological Zone of Bangladesh showing the experimental location	54
II.	Monthly records of air temperature, relative humidity and rainfall during the period from November 2018 to December 2018	55
III.	Characteristics of experimental soil analyzed at Soil Resources Development Institute (SRDI), Farmgate, Dhaka	55
IV.	Germination percentage of tomato seeds as influenced by different priming treatments	56
V.	Influence of seed priming on seedling quality parameters in tomato	56
VI.	Germination percentage of brinjal seeds as influenced by different priming treatments	57
VII.	Influence of seed priming on seedling quality parameters in brinjal	57
VIII.	Germination percentage of chilli seeds as influenced by different priming treatments	58
IX	Influence of seed priming on seedling quality parameters in chilli	58

ABBREVIATIONS AND ACRONYMS

AEZ	=	Agro-Ecological Zone
BBS	=	Bangladesh Bureau of Statistics
BCSRI		
cm	=	~ .
CV %	=	
DAS	=	
DMRT		
	=	
e.g.		exempli gratia (L), for example
etc.	=	
FAO	=	
g	=	0 0
i.e.	=	id est (L), that is
Kg	=	
LSD	=	Least Significant Difference
m^2	=	e e
ml	=	MiliLitre
M.S.	=	Master of Science
No.		Number
SAU		
var.	=	
°C	=	Degree Celceous
%	=	Percentage
NaOH	=	Sodium hydroxide
GM	=	Geometric mean
mg	=	Miligram
Р	=	Phosphorus
Κ	=	Potassium
Ca	=	Calcium
L	=	
μg	=	Microgram
USA		United States of America
WHO	=	World Health Organization
		-

CHAPTER I

INTRODUCTION

Among vegetable crops solanaceous vegetables like tomato, brinjal and chilli have high demand in our country. Tomato (*Solanum lycopersicum* L.) is one of the most important edible and nutritious vegetable crop in the world. It ranks next to potato and sweet potato with respect to world vegetable production. It ranks third in terms of world vegetable production. The demand for the crop is year round, owing to the versatility of its usages both in fresh and processed food preparation. It gains more popularity due to its antioxidant property. It is a very good source of vitamin A and C (Behera, 2016).

Vegetables crops are important in human nutrition and its importance in daily nutrition is getting increases all around the world. Rapid germination and emergence of seedlings are essential for successful crop establishment, importance of good and high crop establishment is recognized by researchers and as well as by farmers they are major challenges in successful crop production (Murungu *et al.*, 2004). Main reasons for the successful crop stand are high germination percent and good vigor of seedlings (Noor *et al.*, 2013). Modern strategic approaches are however necessary for sustainable development of crops so as to meet increasing demand in both domestic and export market (Soubhagya Behera, 2016).

Research on techniques for improving the germination, growth and yield of crop species has been done for many years. For successful crop establishment seed priming could play a vital role in crop production. It is a cost effective technique to ensure uniform emergence and high vigourity of seeds which is leading to better crop establishment and yield. Priming can also help to increase enzyme activity and neutralize the effects of seed ageing. According to Lee and Kim (2000), de novo synthesis of α - amylase is also known during priming. Thus, higher vigour of the primed seeds relates to metabolic activities in seeds due to increased α -amylase activity.

It is a simple, effective and low cost technique in which seeds are partially hydrated to a point where pre-germination metabolic activities start without actual germination by treating with different chemicals or growth regulators, and then re-dried until close to the original dry weight. In crop production, stand establishment determines plant density, uniformity, and management options. For expensive hybrid vegetable seeds, it is particularly important that seeds germinate rapidly and uniformly, tolerate adverse germination conditions, and produce normal seedlings. Seed vigor has been proved to be the primary factor governing seed quality, in the context of successful stand establishment. Hence seed invigouration or enhancement of seed vigor has been a major area of interest for researchers, owing to its high industrial and economic implications. Seed invigouration is a post-harvest, pre-sowing technique for improvement of seedling emergence and stand establishment. The most promising invigouration technique for improving the rate and uniformity of plant stand is seed priming (Pandey *et al.*, 2017).

Several chemicals including synthetic plant hormones have been used for seed priming (Afzal *et al.* 2012). The effectiveness of these different priming agents, however, varies under different stresses as well as between crop species. Plant hormones are active members of the signal cascade involved in the induction of plant stress responses (Pedranzani *et al.* 2003). H_2O_2 is one of the main chemicals which are induced to elevate in plants by biotic and abiotic stresses. Environmental stresses are known to induce H_2O_2 and other toxic oxygen species production in cellular compartments and result in acceleration of leaf senescence through lipid peroxidation and other oxidative damage. It also changes the redox status of surrounding cells where it initiates an antioxidative response by acting as a signal of oxidative stress (Sairam and Srivastava, 2002). Some authors suggested that H_2O_2 plays a dual role in plants: at low concentration, it acts as a messenger involved in signaling and in triggering tolerance against various abiotic stresses, but at high concentrations H_2O_2 causes oxidative stress which leads to a loss of protein function,

membrane integrity, and to programmed cell death (Asada, 1996). In case of GA_3 priming, Yogananda *et al.* (2004) noticed that bell pepper seeds invigorated with GA_3 (200 ppm) recorded higher germination, root and shoot length seedling dry weight, rate of germination and seedling vigour index over control. Tzortzakis (2009) suggested that priming with Gibberellin (GA₃) treatments in endive and chicory may improve rapid and uniform seedling emergence and plant development in nurseries and/or in greenhouses, which is easily applicable by nursery workers with economic benefits.

Priming enhances seed performance by increasing germination rate and uniformity which will be resulted in faster and better seedling development that was reported in various crop seeds (Powell *et al*, 2000). In Bangladesh little is known about seed priming and information regarding seed priming with H_2O_2 and GA_3 in vegetable crops like tomato, brinjal and chilli in Bangladesh is scarce. Therefore, the present study will be undertaken with the following objectives:

- > To achieve uniform and faster germination through seed priming with H_2O_2 and GA_3 .
- To enhance the rate of germination, improve seedling stand and crop establishment thereby providing a simple and cheap technology to the farmer for better crop production.
- To find out the safe limit of priming duration and concentration of H₂O₂ and GA₃ for maximum benefit of germination and seedling growth of those three (3) vegetables.

CHAPTER II

REVIEW OF LITERATURE

Tomato, brinjal and chilli are important vegetable crops in our country. Farmers suffer from various natural problems like germination, salinity etc. for vegetable cultivation. Seed priming can reduce the water requirement and increase germination percentage, adaptability to adverse situation which contribute to increase total production of crops. The following review is presented regarding quality improvement of some vegetable seedlings as influenced by seed priming.

2.1 Effect of seed priming

Hejazi *et al.* (2018) tested seed priming effect on guava (*Psidium gujava* L) seeds. The seeds were extracted from the guava fruits and were soaked in 100, 300, 500 ppm GA_3 concentrations, H_2O_2 , bleach solution and a control treatment (distilled water) for 24 hrs. Germination was earlier (20 days after sowing) and higher in the GA_3 concentrations than the seeds received any other treatments. After final measurement, the highest percent germination (40%) occurred in 300 ppm GA_3 while the lowest (22%) noticed in the bleach solution. The seedlings of the bleach treatment didn't have primary leaves and died soon after they emerged.

Kamra *et al.* (2017) conducted a study to examine the effect of seed priming with different chemicals on germination and nursery raising of Ridge Gourd (*Luffa acutangula*) and Summer Squash (*Cucurbita pepo*). The seeds of both ridge gourd and summer squash were treated with GA_3 (0.1% and 0.2%) and KNO₃ (0.3% and 0.4%) for 24 hrs at room temperature on 14th Feb, 2017. Untreated seeds of both ridge gourd and summer squash were used as control. After 24 hrs of priming, the seeds were surface washed with distilled water. 10 treated seeds of each treatment were then sown in germination tray filled with

growing media (cocopeat) and 10 control seeds of both vegetables were sown in plastic cups containing cocopeat. Both treated and untreated (control) seeds were then allowed to grow in laboratory for 30 days. Priming with 0.2% GA₃ solution enhanced the germination initiation, percentage of germination, mean germination time and vigour index of ridge gourd and summer squash than unprimed seeds. Average seedling length was higher in 0.3% KNO₃ primed seeds than the other seeds.

Debbarma *et al.* (2018) conducted an experiment on seed priming of chilli and coriander seeds. Seeds of chilli cv. Pusa Jwala and coriander cv. Akash Ganga primed with water (hydro priming), GA₃ (50, 100 and 150 ppm), PEG 6000 (-1.1 and -1.5 MPa) for 12, 24 and 36 hours at 25°C and keeping unprimed seeds as control were tested to study the priming effects on germination and seedling growth traits. Significant variation for germination percent, fresh ungerminated seeds, mean germination time, germination index, seed vigour index, root and shoot length, seedling fresh and dry weight, and seedling emergence were observed among the treatments. For both the crops, GA₃ and PEG priming were found the most effective. Twelve hours of hydro-priming and 24 hours of GA₃ and PEG priming were found to be the best duration. GA₃ @ 50 ppm and PEG 6000 @ -1.1 MPa were the best for enhancement of germination and seedling growth traits in both the crops.

Soubhagyabehera, (2016) reported when tomato seeds were primed with GA₃ in Utkal Kumari germination was increased by 30.56%. Venkatasubramanian and Umarani (2010) conducted storage studies to compare four different methods of priming *viz.*, hydropriming, halopriming, sand matrix priming and osmopriming accomplished for two durations. The results revealed that viability of primed seeds were dependent on the method as well as duration of priming. Among the protocols studied, hydropriming (48 hours) for tomato and sand matrix priming (80% water holding capacity, 3 days) for eggplant and chilli were established as best methods of seed priming.

Sikhondze and Ossom (2011) conducted an experiment to determine how long okra seeds should be primed in order to influence seedling growth and development. Four time durations (6, 12, 24, or 36 hours) were taken for hydro priming okra seeds. The results showed that seedlings grown from seeds that are primed for 24 hours had the greatest mean stem length and diameter, as compared to other durations and control. Tajbakhsh *et al.*, (2004) conduct experiment on onion carried different treating methods. The results indicated that hydro-priming in high humidity leads to shortening the average germination time. Kaur *et al.*, (2002) found that priming of pea by water and mannitol (4%) for 12 hours at 25°C increased the number and biomass of plants knots. The positive effect of hydro priming may be due to the maintenance of tissue water content, increase in antioxidant activities and carbohydrate metabolism (Farooq *et al.*, 2005). Hydro-priming of bean seeds in water for 7-14 hours can improve the plant performance (Ghassemi-Golezani *et al.*, 2010).

Sharma *et al.*, (2013) reported that he has taken four different priming methods like hydro-priming, osmopriming, halo-priming and solid matrix along with control. The hydro-priming technique for 12 hour duration and SM priming with calcium aluminum silicate for 24 hour significantly increased the seed germination, seedling vigour, mean germination time and marketable fruit yield. Priming in seed improve seed germination, seedling vigour and fruit yield in okra.

Saleem *et al.* (2013) set an experiment to study the effect of seed soaking on seed germination and growth of bitter gourd cultivars. Three cultivars of bitter gourd Faisalabad Long, Jaunpuri and Palee were soaked in water for various soaking durations (4, 8, 12 and 16 hours) along with control to determine the optimal soaking duration and find out the best growing cultivar. The highest germination percentage (85.18%), number of branches plant⁻¹ (8.64), fruits plant⁻¹ (20.70) were obtained when the bitter gourd seeds soaked for 12 hours.

Earlier emergence (6.28) and earlier flowering (39.40) were recorded in plants where seeds soaked for 16 hours. Seed soaking in water for 12 hours has the potential to improve germination, seedling growth of bitter gourd cultivars.

Mehta *et al.* (2014) reported that presowing seed priming helps to improve germination and stand establishment. Seeds of bitter gourd cultivar Solan Hara were hydro-primed at 20 C between wet germination papers for different durations keeping unprimed seeds as control. The plateau phase (Phase-II) with little change in water content from 53.3 to 57.3% (after 24 hours to 72 hours of seed priming) found as seed priming regime for bitter gourd. Significantly higher speed of germination, total% germination, seedling length, seedling dry weight, vigour index-I and II were recorded in hydro-priming for 72 hours as compared to other durations and control. Based on seed priming regime i.e. phase-II of seed germination and performance with respect to seed quality parameters it was found that 72 hours of seed priming is optimum in bitter gourd.

Abdoli (2014) set an experiment to evaluate the effects of seed priming on certain important seedling characteristic and seed vigor of fennel (*Foeniculum vulgare L.*) at Department of Agronomy and Plant Breading, Faculty of Agriculture, Maragheh University in Maragheh state, Iran. Treatment included untreated seeds (control) and those primed in water (H₂O), sodium chloride (NaCl, 100 mM) and polyethylene glycol 6000 (PEG-6000, water potential-1.6 MPa), in darkness for 18 hrs. Among them unsoaked seed (control) and hydropriming treatments had the lowest plumule, radicle and seedling length, seedling dry weight and seedling vigor index. PEG and NaCl in all of traits were better than the water priming treatments, respectively. PEG-6000 (1.6 MPa) is the best treatment for breaking of fennel seed dormancy.

Rastin *et al.* (2013) conducted an experiment in 2011 in Arak, Iran, to evaluate the effect of seed priming treatments on the seed quality of red bean. The experiment was conducted in split plot in the form of a randomized complete

block design with three replications and two factors. The first factor was primary seed priming, in which seeds were or were not treated with water, for 14 hours. The second factor was complementary seed priming which was conducted after drying the seeds treated in the first stepand water, 100 ppm KCl, 0.5% CaCl₂.2H₂O, 50 ppm KH₂PO₄ and 20 ppm GA₃ were used to treat seeds for 14 hours. They found that Primary seed priming had no significant effect on none of the measured traits but complementary seed priming significantly affected plant dry matter, grain yield, 100 grain weight and the number of pods. The highest plant dry matter (53.06 g) and the highest grain yield (5.98 t/ha) were achieved when seeds were first treated with water (as the primary seed priming) and after drying were treated with GA3 (as the complementary seed priming).

Meena *et al.* (2013) conducted an experiment for two consecutive years 2010-11 and 2011-12 to evaluate the influence of hydropriming on the water use efficiency and grain yield of wheat *(Triticum aestivum L.)* under moisture stress. The hydroprimed and pregerminated seeds established earlier than dry seeds leading to better crop establishment under optimum, sub optimum soil moisture as well as dry soil conditions leading to higher tillering and grain yield.

Ajirloo *et al.* (2013) reported that germination and early growth under prevailing environmental conditions improves by seed priming technique. Their result showed that all the priming treatments significantly affect the fresh weight, shoot length, number of roots, root length, vigor index, time to start emergence, time to 50% emergence and energy of emergence of forage maize. The interactive effect of varieties and priming techniques were not significant for mean emergence time and coefficient of uniformity of emergence.

Aymen *et al.* (2014) reported that with increasing salinity, emergence traits (total emergence, mean emergence time), growth parameters (plant height, shoot fresh and dry weight) and mineral contents (K^+ and Ca^{2+}) decreased, but

to a less degree in primed seeds. At different salinity levels, primed seeds possessed higher emergence and growth rate than control.

Dastanpoor *et al.* (2013) carried out an experiment to find out the influence of hydro priming treatments on seed parameters of *Salvia officinalis* L. (sage). Seeds of sage were treated by hydro priming at three temperatures 10, 20, 30°C for 0, 12, 24 and 48 h. Hydro priming clearly improved the final germination percentage (FGP), mean germination time (MGT) and synchronized the germination of seeds at each three temperature. All the treatments resulted in germination enhancement except hydro primed seeds for 48 h at temperature 30°C. Hydro priming (12 h at 30°C) was most effective in improving seed germination that FGP was increased by 25.5% as compared to that of non-primed seeds.

Kisetu and Nagwale (2013) conducted a field study to assess the effects of priming okra (*Abelmoschus esculentus* L.) seeds var. clemson spineless in tapwater, di ammonium phosphate (DAP) and Minjingu (M) Mazao fertilizers at varying hours from non-primed (absolute control) to 48 h at an interval of 12 h. The priming materials used contained 0.115 g L⁻¹ DAP, 1 g L⁻¹ M-Mazao, and 1 L tap-water. Seeds primed with DAP for 36 h gave the highest number of pods (6) as compared with the absolute control (3), tap-water (5) at 36 h and M-Mazao (5) at 12 h. The highest yield (4.52 t/ha) was obtained for DAP at 36 h compared with M-Mazao (3.32 t ha⁻¹) at 12 h, tap-water (3.16 t ha⁻¹) at 36 h and absolute control (1.88 t ha⁻¹).

Ogbuehi *et al.* (2013) carried out a field experiment in 2012 at Teaching and Research Farm of faculty of Agriculture and Veterinary Medicine, Imo State University, Owerri to assess the effect of hydro priming duration on performance of morphological indices of Bambara groundnut (*Vigna subterranean* (L.) Verdc). The treatments were 12 hrs, 24 hrs, 36 hrs, 48 hrs and 0 hrs which served as control (untreated seeds). Among the treatments 24 hours hydro priming duration found to improve the performance of growth indices measured whereas the 36 hours was the least effective.

Ali *et al.* (2013) reported that seed priming improves irrigation water use efficiency, yield, and yield components of late-sown wheat under limited water condition. Seed priming treatments reduced the mean emergence time and promoted germination, early canopy development, and tillering in comparison to the untreated control. The number of fertile tillers, plant height, 1000-grain weight, and grain and biological yield were also increased by different priming techniques. On-farm priming and hydropriming for 12 h gave higher grain and biological yields and higher harvest index than other priming treatments. Seed priming increased the irrigation water use efficiency (IWUE) of all irrigation regimes. Grain yields were linearly increased at 100% ETo while maximum IWUE was achieved at 80% ETo.

Amoghein *et al.* (2013) conducted an experiment on the effect of osmopriming and hydropriming on the different index of germination & early growth of wheat under salty stress. They reported that the simple effect of priming for all the characteristics under study, except of shoot dry weight and simple effect of salinity for all the characteristics under study in the experiment at 1% level was significantly simple effect of seed soaking time (4 hours) only on hypocotyle length was significantly. Interaction of salinity on seed priming for root dry weight, longest root on the 5% level showed a statistical significant difference. Also shoot dry weight had a positive and significant correlation with the first and second leaf length, root number and root longest at the %1 level.

Azadi *et al.* (2013) set an experiment on seed germination, seedling growth and enzyme activity of wheat seed primed under drought and different temperature conditions. They found that the highest germination percentage (GP) (94.33%), normal seedling percentage (NSP) (92%), germination index (GI) (44.85) and seedling length (11.03 cm) were attained from osmo-priming in control conditions. Seed priming with PEG 6000 significantly increased germination characteristics as compared to the unprimed seeds under drought stress. Osmopriming also increased catalase (CAT) and ascorbate peroxidase (APX) as compared to the unprimed.

Abbasdokhta and Edalatpisheh (2013) studied the effect of priming and salinity on physiological and chemical characteristics of wheat (*Triticum aestivum* L.). They showed that primed plants significantly reduced its gas exchanges by accelerating senescence under a series of salt stress, which became more serious along with the increasing of salt concentrations, especially at 21 d after anthesis. Under each level of salt stress, dry matter accumulation of primed plants was always higher than the non-primed plants. Primed plants had higher potassium selectivity against sodium than non-primed plants. Salt stresses caused significant declines in growth period of wheat successfully preserved normal growth by maintaining *Pn*, K+/Na+, leaf area duration (LAD) and dry matter accumulation (DMA), while non-primed plants decreased considerably in those parameters.

Dey *et al.* (2013) carried out an experiment at the Seed Laboratory of the Department of Agronomy, Bangladesh Agricultural University, Mymensingh during the period from January to April 2012 to study the effect of hydropriming on field establishment of seedlings obtained from primed seeds of *Boro* rice cv. BRRI dhan29. Seeds were soaked in water for 0, 24, 30, 36, 42, 48, 54 and 60 hours. They found that priming treatments had significant effect on germination and other growth parameters of rice seedlings. The highest germination, vigor index, population m-², length of shoot and root and their weights were found at 15 and 30 DAS. The lowest mean germination time was observed from hydropriming of seeds with 30 hours soaking. On the contrary, no priming treatment showed the lowest germination, vigor index, population m-², and the highest mean germination time.

Tilahun *et al.* (2013) carried out a field experiment in 2010 and 2011 at Fogera plains, Ethiopia to study the effect of hydro-priming and pregerminating rice seed on the yield and response of the crop to terminal moisture stress. They found that planting pre-germinated seeds as well as seeds soaked and dried for 24 hrs at the local (farmers') sowing time resulted in significantly earlier seedling emergence, heading, and maturity. Higher numbers of productive tillers, filled spikeletes, leaf area index, crop growth rate, net assimilation rate, grain yield, biomass yield, and harvest index were recorded in response to planting pre germinated seeds followed by seeds soaked and dried for 24 hrs at farmers' sowing time.

Shirinzadeh *et al.* (2013) set an experiment to evaluate the effects of seed priming with Plant Growth Promoting Rhizobacteria (PGPR) on grain yield and agronomic traits of barley cultivars in 2009. Seed priming with Plant Growth Promoting Rhizobacteria affected plant height, spike length, number of spike per area, grains per spike, 1000-grain weight and grain yield, significantly. Maximum of these traits were obtained by the plots in which seeds were inoculated with *Azospirillium* bacteria. The highest grain yield (3063.4kg.ha⁻¹) was obtained in cultivar of Makori. Application of PGPR bacteria (especially Azospirillum) had an appropriate performance and could increase grain yield to an acceptable level and could be considered as a suitable substitute for chemical fertilizer in organic agricultural systems

Hoseini *et al.* (2013) examines the effect of priming on laboratory experiments and field studies. They found that the influence of various treatments on germination percentage and rate were significant. The length of plumule and radicle in magnetic field in comparision with others were the highest. Some treated seeds were stored and reduction of germination percentage were observed. Considering physiological characters, the most Leaf Area Index and Leaf Area Ratio were seen in magnetic field treatment. The effects of priming on plant height, biomass dry weight and essential oil were significant. Different durations of magnetic field had the most positive effect on essential oil.

Dastanpoor *et al.* (2013) carried out an experiment to find out the influence of hydro priming treatments on seed parameters of *Salvia officinalis* L. (sage). Seeds of sage were treated by hydro priming at three temperatures 10, 20, 30°C for 0, 12, 24 and 48 h. Hydro priming clearly improved the final germination percentage (FGP), mean germination time (MGT) and synchronized the germination of seeds at each three temperature. All the treatments resulted in germination enhancement except hydro primed seeds for 48 h at temperature 30°C. Hydro priming (12 h at 30°C) was most effective in improving seed germination that FGP was increased by 25.5% as compared to that of non-primed seeds.

Sarkar (2012) noted that seed priming improved seedling establishment under flooding. Acceleration of growth occurred due to seed pretreatment, which resulted longer seedling and greater accumulation of biomass. Seed priming greatly hastened the activities of total amylase and alcohol dehydrogenase in variety Swarna-Sub 1 than Swarna. Priming had positive effects on yield and yield attributing parameters both under non-flooding and early flooding conditions.

Moghanibashi *et al.* (2012) conducted a laboratory experiment to evaluate the effect of aerated hydropriming (24h) on two cultivar of sunflower (Urfloar and Blazar) seed germination under a range of drought stress and salt stress. They found that hydropriming for 24 h increased germination percentage, germination rate, germination index, root and shoot length, root and shoot weight of seed sunflower as compared with the control. Primed seeds produced higher germination rate and percentage, D50 and GI under all salinity and drought levels as compared with non-primed seeds. There was interaction between cultivar and priming on the germination rate and D50 as hydropriming was more effective in cultivar Urfloar.

Mirshekari (2012) studied the effects of seed priming with solutions of Fe and B, each at concentrations of 0.5%, 1%, 1.5%, and 2%, and 1.5% Fe + 1% B, on the germination and yield of dill *(Anethum graveolens)* in both field and laboratory condition .He found that in laboratory the effect of the studied treatments on the final germination percentage was significant. The seedling vigor index of dill was restricted when the Fe and B concentrations increased beyond 1.5% and 1%, respectively. The highest seed yield was recorded for the concentration of 1.5% Fe + 1% B in solution, which produced nearly 20% greater yield than the control. The essential oil concentration of the seeds ranged from 2.60% for 0.5% Fe to 2.81% for 1.5% B for the priming solutions. There was a positive response to seed priming with Fe and B regarding the essential oil yield. Priming dill seeds in the 1.5% Fe + 1% B solution resulted in a further increase in dill yield

Elouaer and Hannachi (2012) reported that in a study to the effect of seed priming with 5 g/L NaCl and KCl on germination and seedlings growth of safflower (*Carthamus tinctorius*) exposed to five levels of salinity (0, 5, 10, 15 and 20 g/L). NaCl and KCl priming have improved germination parameters (germination percentage, mean germination time, germination index and coefficient of velocity) and growth parameters (radicle and seedling length, seedling fresh and dry weight and Vigour Index) of safflower under saline condition.

Lemrasky and Hosseini (2012) conducted an experiment on the effect of seed priming on the germination behavior of wheat. They found that Maximum seed germination percentage was observed when seed primed by PEG 10% for 45 h. The most stem and radical length were obtained for seeds with KCl 2% and KCl 4% for 45 h. Rate of germination was improved when the seed soaked water and PEG 10%. There was interaction between seed priming media priming duration showed the beneficial effects on germination percentage and stem length.

Yousaf *et al.* (2011) noted that in an experiment of effects of seed priming with 30 mM NaCl on various growth and biochemical characters of 6 wheat varieties (Tatara-96, Ghaznavi-98, Fakhri Sarhad, Bakhtawar-92, Pirsabaq-2004 and Auqab- 2000) under 4 salinity levels (0, 40, 80 and 120 mM), the effects of varieties and salinity were significant (P < 0.05) and of seed priming was non significant (P > 0.05) on plant height (cm), root length (cm) and shoot chlorophyll- a contents.

Sharifi *et al.* (2011) set an experiment to evaluate the effects of seed priming with Plant Growth Promoting Rhizobacteria (PGPR) on dry matter accumulation and yield of maize (*Zea mays* L.) hybrids in 2009 at the Research Farm of the Faculty of Agriculture University of Mohaghegh Ardabili. They showed that seed priming with Plant Growth Promoting Rhizobacteria affected grain yield, plant height, number of kernel per ear, number of grains per ear significantly. Maximum of these characteristics were obtained by the plots which seeds were inoculated with *Azotobacter* bacteria. Mean comparison of treatment compound corn hybrids xvarious levels of priming with PGPR showed that maximum grain yield and number of kernel per ear were obtained by the plots which was applied SC-434 hybrid with *Azotobacter* bacteria and minimum of it was obtained in SC-404 hybrid without of seed priming.

Yari *et al.* (2011) set an experiment on the effect of seed priming on grain yield and yield components of bread wheat. They found that osmotic priming with PEG10% had positive significant effects on emergence percentage, straw, grain and biological yield compared to other seed priming treatments (KCl 2%, KH2 PO₄ 0.5% and distilled water). It was recognized that the maximum straw, biological yield, kernel weight, number of spikes per m² was obtained from Sardari-101 meanwhile the highest number of kernels per spike was achieved from Azar-2.

Arif *et al.* (2010) carried out an experimen to study the effect of seed priming on growth parameters of soybean (*Glycine max* L.) cv. William-82. Three seed priming durations (6, 12 and 18 h) and five Polyethylene glycol (PEG 8000) concentrations (0, 100, 200, 300 and 400 g L⁻¹ water) along with dry seed (non primed) as control treatment were included in the experiment. They found that primed seed plots recorded higher AGR and CGR as compared with nonprimed seed plots at I₁ during 2004 and RGR showed the same trend at I₁ and I₂ during 2003.

Tzortzakis (2009) noted that halopriming (KNO₃) or growth regulators (gibberelic acid; GA₃) improved the rate of germination of endive and chicory and reduced the mean germination time needed. 30 min pre-sowing treatment with NaHClO₃, methyl jasmonate and dictamus essential oil decreased seed germination as well as seed radicle length *in vitro*. 6 benzylaminopurine (BAP) or NaHClO₃ treatment reduced plant growth. He suggested that KNO₃ and secondly GA₃ treatments may improve rapid and uniform seedling emergence and plant development in nurseries and/or in greenhouses, which is easily applicable by nursery workers with economic profits.

Farahbakhsha and Saiid (2009) studied the effects of seed priming on agronomic traits in maize using NaCl solutions containing different salt concentrations. Salinity treatments were 0, 4, 8 and 12 dS.m⁻¹ and salt solutions for priming were 0.0, 0.5 and 1.0 molar NaCl. Seed characteristics like shoot dry weight, stem length, number of leaves, leaf area, chlorophyll and ion leakage were measured. They found that the effects of salinity and seed priming on shoot dry weight, stem length, number of leaves, leaf area, chlorophyll and ion leakage were significant at the probability level of 1% (P< 0.01). The increase in salinity up to 12 dS.m⁻¹ negatively influenced all traits except ion leakage and the amounts of reduction for the mentioned traits were 75.67, 52.25, 25, 69.97 and 21.17%, respectively, as compared with the control. In the case of ion leakage, the difference was 3.03 times less than that

of control. Seed priming compensated the negative effects of salinity on plant traits and all the traits positively responded to the treatment of seed priming.

Amjad et al. (2007) set an experiment to evaluate the influence of seed priming using different priming agents (distilled water, NaCl, salicylic acid, acetyl salicylic acid, ascorbic acid, PEG-8000 and KNO₃) on seed vigour of hot pepper cv. They found that all priming treatments significantly improved seed performance over the control. KNO₃ primed seeds excelled over all other treatments; decreased time taken to 50% germination, increased root and shoot length, seedling fresh weight and vigour over all other priming agents. Seeds were primed in water (hydropriming) and NaCl (1% solution) (halopriming) and sown in pots at different salinity levels [1.17 (control), 3, 5 and 7 dS m-1], along with unprimed seeds. Emergence rate (ER), final emergence percentage (FEP), reduction percentage of emergence (RPE), shoots length, number of secondary roots, seedling fresh weight and vigour were significantly improved by both priming treatments over the control; halopriming was more effective than hydropriming. Number of secondary roots was maximum in haloprimed and unprimed seeds. Seed priming treatment did not significantly affect root length, fresh and dry weight of seedlings.

Ghana *et al.* (2003) reported that Insufficient stand establishment of winter wheat (*Triticum aestivum* L.) is a major problem in the low-precipitation (300mm annual) dryland summer fallow region of the inland Pacific Northwest, USA. A 2- yr rstudy involving laboratory, greenhouse, and field components to determine seed priming effects on winter wheat germination, emergence, and grain yield. They suggested that seed priming has limited practical worth for enhancing emergence and yield of winter wheat planted deep into summer fallow.

Giri and Schillinger (2003) conducted an experiment at Washington State University showed that priming media enhanced germination during the first 24 to 48 h, but RGP of checks was generally equal to or greater than all priming treatments at 72 h. Water was equal to or more effective than any other priming media tested. Soaking seed for more than 12 h duration in any priming media tended to reduce rate and extent of germination, suggesting that optimum soaking time for wheat may be less than 12 h.

CHAPTER III

MATERIALS AND METHODS

A field experiment was conducted to find out the effects of seed priming on quality improvement of tomato, brinjal and chilli seedlings through seed priming with H_2O_2 and GA_3 . This chapter provided a brief description on location, climate, soil, experimental design, seed collection, cultural operations, materials used in the experiment and the methods followed and statistical analyses.

3.1 Experimental site

The research work was conducted at the Net House of Horticulture Farm of Sher-e-Bangla Agricultural University, Dhaka-1207 during 1^{st} to 30^{th} November 2018. Experimental field was located at $90^{\circ}22^{7}$ E longitude and $23^{\circ}41^{7}$ N latitude and altitude of 8.2 m above the sea level. The experimental site is presented in Appendix I.

3.2 Climate

Experimental area belongs to subtropical climatic zone which is characterized by heavy rainfall, high temperature and relatively long day period during "Kharif-1" season (April-September) and scarce rainfall, low humidity, low temperature and short day period during "Rabi" season (October-March). This climate is also characterized by distinct season, *viz*. the monsoon extending from May to October, the winter or dry season from November to February and per-monsoon period or hot season from March to April (Edris *et al.* 1979). The meteorological data in respect of temperature, rainfall, relative humidity, average sunshine and soil temperature for the entire experimental period have been shown in Appendix II.

3.3 Pot preparation

Before planting seeds of tomato, brinjal and chilli, the pots were prepared with silt loam soils. Well, rotten cow dung and soil were mixed using the ratio of 1:3. Earthen pots were filled 10 days before transplanting. Soils were made completely stubbles and weed free.

3.4 Planting materials

Three crops *viz*. tomato, brinjal and chilli were used in the study. The variety of tomato was PushaRubi, brinjal variety was BARI begun-1 and chilli variety was Sunflower (improved). The seeds were fresh, clean, and disease and insect free.

3.5 Experimental details

This experiment was divided into three partviz.

Part-1: Improving seedling quality of tomato priming with GA₃ and H₂O₂

Part-2: Improving seedling quality of brinjal priming with GA₃ and H₂O₂

Part-3: Improving seedling quality of chilli priming with GA₃ and H₂O₂

3.6 Part–1: Improving seedling quality of tomato priming with GA₃ and H₂O₂

3.6.1 Experimental treatment

The following treatments for tomato seed were included in the experiment:

Treatments for tomato

- 1. $P_0 = Control (no priming)$
- 2. $P_1 = Priming$ with plain water (H₂O)/Hydro priming
- 3. P_2 = Priming with 0.5% aqueous solution of H_2O_2
- 4. $P_3 =$ Priming with 1% aqueous solution of H_2O_2
- 5. P_4 = Priming with 50 ppm GA₃
- 6. $P_5 =$ Priming with 100 ppm GA₃

3.6.2 Methods of seed priming techniques

Procedures of pre-sowing seed treatments

- a. Five (5) g of seeds for each of the test crop was taken for priming
- b. The seeds were soaked in different priming agent for separately at room temperature as per treatments.
- c. Twenty four hours seed priming was done for the treatment P_1 , P_2 , P_3 , P_4 and P_5 .
- d. Primed seeds were sown on each pot for seedling emergence and growth.

3.6.3 Experimental design and layout

The experiment was laid out in Completely Randomized Design (CRD) with three replications. There were 6 treatments in the study for each crop. In total of 54 unit pots for seed sowing.

3.6.4 Sowing of seeds

The seeds of tomato, brinjal and chilli were sown in the field on 1st November 2018.

3.6.5 Intercultural operations

Intercultural operations were done whenever needed for better growth and development. Intercultural operations followed in the experiment were watering, weeding etc.

3.7 Collection of experimental data

Data on the following characters were collected

3.7.1 Germination percentage

The number of sprouted and germinated seeds was counted daily commencing. Germination was recorded at 4 days interval and continued up to 12th. More than 2 mm long plumule and radicle was considered as germinated seed.

The germination rate was calculated using the following formula:

Total number of germinated seeds Rate of germination (%) ------×100 Total seeds placed for germination

3.7.2 Percent (%) abnormal seedlings

The % abnormal seedlings (lacking the functional root/shoot system or abnormal growth) were assessed following the (ISTA, 2010) rules. After 24 days from seed sowing, all the germinated seedlings were kept on a table and then abnormal seedlings were identified.

3.7.3 Shoot length

The shoot length of seedlings from each pot was measured finally at 24 DAS. Measurement was done using the unit millimeter (mm) by a meter scale.

3.7.4 Root length

The Root length of seedlings from each pot was recorded finally at 24 DAS. Measurement was done using a meter scale and unit was expressed in millimeter (mm).

3.7.5 Dry weight plant⁻¹

The dry weight of seedlings from each pot was measured and finally at 24 DAS. Dry weight was recorded by drying the sample in an oven at 70°C till attained a constant weight. Then the weight was converted to gram (g).

3.7.6 Root shoot ratio

Root shoot ration was calculated by the following formula

Root shoot ratio = (Dry weight of root) / (dry weight of shoot)

3.7.7 Relative growth rate (RGR)

Relative growth rate was calculated with the following formula

 $RGR = (lnW_2 - lnW_1)/t_2 - t_1$

Where, W_2 = seedling dry weight at t_2 time

 W_1 = seedling dry weight at t_1 time

3.7.8 Seed vigor index

The vigor index (VI) of the seedlings can be estimated as suggested by Abdul-Baki and Anderson (1973):

$$VI = RL + SL \times GP$$
,

Where,

RL = root length (cm), SL = shoot length (cm) and GP = germination percentage.

3.8 For the Part 2 and 3

Same as the experimentalPart - 1. But the seeds were brinjal and chilli.

3.9 Statistical analysis

The collected data were compiled and tabulated. Statistical analysis was done on various plant characters to find out the significance of variance resulting from the experimental treatments. Data were analyzed using analysis of variance (ANOVA) technique with the help of computer package programme MSTAT-C (software) and the mean differences were adjudged by least significant difference test (LSD) as laid out by Gomez and Gomez (1984).

CHAPTER IV

RESULTS AND DISCUSSION

Effects of seed priming on quality improvement of tomato, brinjal and chilli vegetable seedlings through seed priming with H_2O_2 and GA_3 was studied in this experiment. This experiment was divided into three parts including three crops viz. tomato, brinjal and chilli. The parameters studied in the experiment were statistically analyzed and the results obtained were presented in Tables and figures with an effective interpretation to arrive at logical conclusions as per objectives of the study. Discussion on the result of the experiment has been made in this chapter under the following headings and sub headings:

4.1 Part 1: Improving seedling quality of tomato priming with GA_3 and H_2O_2

4.1.1 Percent seed germination

Significant variation was remarked on percent seed germination of tomato as influenced by different seed priming treatments (Fig. 1 and Appendix III). It was observed that the highest percent seed germination (88.33, 91.33 and 96.00% at 4, 8 and 12 days after priming, respectively) was found from the priming treatment P_4 (Priming with 50 ppm GA₃) followed by P_3 (Priming with 1% aqueous solution of H_2O_2), P_2 (Priming with 0.5% aqueous solution of H_2O_2) and P_5 (Priming with 100 ppm GA₃) whereas the lowest percent seed germination (20.67, 60.33 and 73.33% at 4, 8 and 12 days after priming, respectively) was found from the priming treatment, P_0 (control; No priming).

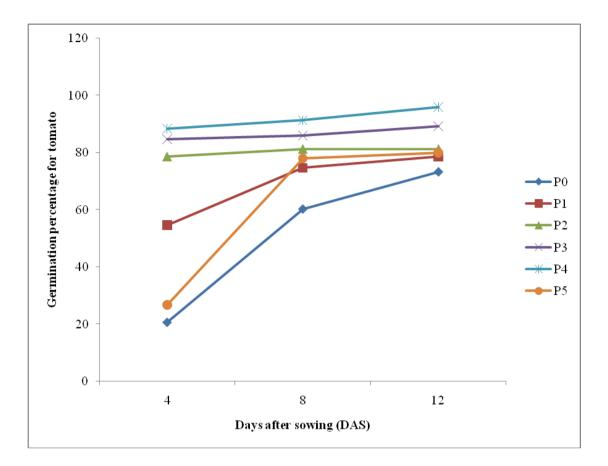
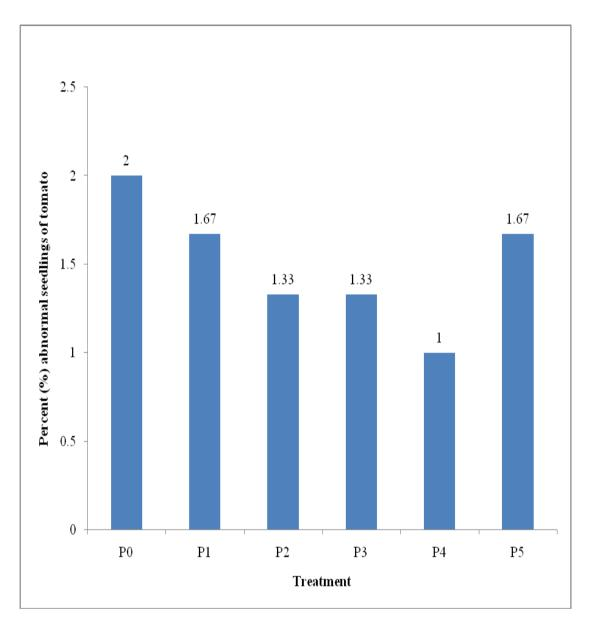


Fig. 1. Germination percentage of tomato seeds as influenced by different priming treatments

 P_0 = Control (no priming), P_1 = Priming with plain water (H₂O)/Hydro priming, P_2 = Priming with 0.5% aqueous solution of H₂O₂ P₃ = Priming with 1% aqueous solution of H₂O₂, P_4 = Priming with 50 ppm GA₃ and P_5 = Priming with 100 ppm GA₃

4.1.2 Percent abnormal seedlings

No significant variation was found on abnormal seedling of tomato among the treatments influenced by different levels of priming treatments (Fig. 2). However, results showed that the maximum abnormal seedling (2%) was found from control treatment P_0 (no priming) while minimum abnormal seedling (1%) was recorded from P_4 (Priming with 50 ppm GA₃) treatment. this result indicated that lower concentration of GA₃ showed lowest abnormal seedling compared to control or higher GA₃ and/or H₂O₂ primed seed.





 P_0 = Control (no priming), P_1 = Priming with plain water (H₂O)/Hydro priming, P_2 = Priming with 0.5% aqueous solution of H₂O₂ P₃ = Priming with 1% aqueous solution of H₂O₂, P₄ = Priming with 50 ppm GA₃ and P₅ = Priming with 100 ppm GA₃

4.1.3 Shoot length (cm)

Significant variation was remarked on shoot length of tomato as influenced by different seed priming treatments (Table 1 and Appendix III). Results showed that the highest shoot length (8.72 and 19.60 cm at 12 and 24 DAS, respectively) was found from the priming treatment, P_4 (Priming with 50 ppm GA₃) which was statistically identical with P_3 (Priming with 1% aqueous solution of H_2O_2) at 24 DAS whereas the lowest shoot length (5.88 and 14.21 cm at 12 and 24 DAS, respectively) was found from the priming treatment, P_0 (control; No priming).

				Effect	of priming	g on seedling	quality of	of tomato			
Treatment	Treatment Shoot length (cm) at two DAS				th (cm) at % shoot d		dry weight at % root		Root	Relative	
			two DAS		two	two DAS		at two DAS		growth	Vigor
	12	24	12	24	12	24	12	24	ratio at 24 DAS	rate (RGR) at 12-24 DAS	index at 24 DAS
P ₀	5.88 f	14.21 d	5.48 e	9.89 d	3.30	25.40 d	0.51	3.53 d	0.14	0.26	1237.05 f
P ₁	6.44 e	16.00 c	5.91 d	12.10 c	3.52	29.48 c	0.54	7.75 c	0.26	0.27	2098.23 e
P ₂	7.14 d	16.10 c	6.88 c	13.44 b	3.90	31.64 b	0.61	9.63 b	0.30	0.28	2402.49 d
P ₃	8.36 b	19.22 a	8.12 b	15.32 a	4.14	35.72 a	0.72	12.88 a	0.36	0.29	3085.46 b
P ₄	8.72 a	19.60 a	8.33 a	15.48 a	4.56	36.64 a	0.79	13.78 a	0.38	0.30	3367.68 a
P ₅	7.92 c	17.45 b	6.83 c	13.60 b	3.71	32.86 b	0.65	10.40 b	0.32	0.28	2484.00 c
LSD _{0.05}	0.215	1.063	0.191	1.136	NS	1.051	NS	1.314	NS	NS	21.47
CV(%)	3.44	6.422	4.89	7.547	2.17	7.06	2.44	6.14	3.73	2.43	10.15

Table 1. Influence	of seed r	oriming on	seed quality	parameters in tomato
				I I I I I I I I I I I I I I I I I I I

 P_0 = Control (no priming), P_1 = Priming with plain water (H₂O)/Hydro priming, P_2 = Priming with 0.5% aqueous solution of H₂O₂ P_3 = Priming with 1% aqueous solution of H₂O₂, P_4 = Priming with 50 ppm GA₃ and P_5 = Priming with 100 ppm GA₃

4.1.4 Root length (cm)

Significant influence was recorded on root length of tomato as influenced by different seed priming treatments (Table 1 and Appendix III). It was observed that the highest root length (8.33 and 15.48 cm at 12 and 24 DAS, respectively) was found from the priming treatment, P_4 (Priming with 50 ppm GA₃) which was statistically identical with P_3 (Priming with 1% aqueous solution of H_2O_2) at 24 DAS whereas the lowest root length (6.44 and 9.89 cm at 12 and 24 DAS, respectively) was found from the priming treatment, P_0 (control; No priming).

4.1.5 Shoot dry weight (%)

Non-significant variation was observed on % shoot dry weight of tomato at 12 DAS, but at 24 DAS significant variation was found among the treatments as influenced by different seed priming treatments (Table 1 and Appendix III). However, it was observed that the highest % shoot dry weight (4.50 and 36.64% at 12 and 24 DAS, respectively) was found from the priming treatment, P_4 (Priming with 50 ppm GA₃) which was statistically identical with P_3 (Priming with 1% aqueous solution of H_2O_2) at 24 DAS, whereas the lowest % shoot dry weight (3.30 and 25.40% at 12 and 24 DAS, respectively) was found from the priming treatment, the priming treatment, P_0 (control; No priming).

4.1.6 Root dry weight (%)

Non-significant variation was observed on % root dry weight of tomato at 12 DAS, but at 24 DAS significant variation was found among the treatments as influenced by different seed priming treatments (Table 1 and Appendix III). However, it was observed that the highest % root dry weight (0.79 and 13.78% at 12 and 24 DAS, respectively) was found from the priming treatment, P_4 (Priming with 50 ppm GA₃) which was statistically identical with P_3 (Priming with 1% aqueous solution of H_2O_2) at 24 DAS, whereas the lowest % root dry weight (0.51 and 3.53% at 12 and 24 DAS, respectively) was found from the priming treatment, P₄ priming treatment, P_0 (control; No priming).

4.1.7 Root shoot ration (dry weight basis)

Non-significant variation was observed on root shoot ratio of tomato as influenced by different seed priming treatments (Table 1 and Appendix III). However, it was observed that the highest root shoot ratio (0.38) was found from the priming treatment, P_4 (Priming with 50 ppm GA₃) whereas the lowest root shoot ratio (0.14) was found from the priming treatment, P_0 (control; No priming).

4.1.8 Relative growth rate (RGR)

Non-significant variation was observed on RGR at 24 DAS of tomato as influenced by different seed priming treatments (Table 1 and Appendix III). However, it was observed that the highest RGR (0.30) was found from the priming treatment, P_4 (Priming with 50 ppm GA₃) whereas the lowest RGR (0.26) was found from the priming treatment, P_0 (control; No priming).

4.1.9 Seedling vigor index

Significant variation was found on vigor index of tomato seeds as influenced by different seed priming treatments (Table 1 and Appendix III). It was observed that at 24 DAS, the highest vigor index (3367.68) was found from the priming treatment, P_4 (Priming with 50 ppm GA₃) followed by P_3 (Priming with 1% aqueous solution of H_2O_2) where the lowest vigor index (1237.05) was found from the priming treatment, P_0 (control; No priming).

4.2 Part 2: Improving seedling quality of brinjal priming with GA_3 and H_2O_2

4.2.1 Percent seed germination

Percent seed germination of brinjal was significantly influenced due to different seed priming treatments (Fig 3 and Appendix IV). Results revealed that the highest percent seed germination (38.67, 97.33 and 97.33% at 4, 8 and 12 days after priming, respectively) was found from the priming treatment, P_5 (Priming with 100 ppm GA₃) followed by P_3 (Priming with 1% aqueous solution of H_2O_2) whereas the lowest percent seed germination (5.67, 58.71 and 71.33% at 4, 8 and 12 days after priming, respectively) was found from the priming treatment, P_0 (control; No priming).

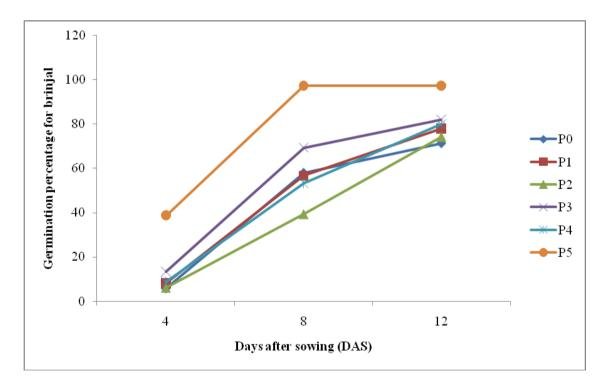


Fig. 3. Germination percentage of brinjal seeds as influenced by different priming treatments

 P_0 = Control (no priming), P_1 = Priming with plain water (H₂O)/Hydro priming, P_2 = Priming with 0.5% aqueous solution of H₂O₂, P_3 = Priming with 1% aqueous solution of H₂O₂, P_4 = Priming with 50 ppm GA₃ and P_5 = Priming with 100 ppm GA₃

4.2.2 Percent abnormal seedlings of brinjal

Significant variation was not found on abnormal seedling of brinjal among the treatments influenced by different levels of priming treatments (Fig. 4). However, results indicated that the maximum abnormal seedling (2.67%) was found from control treatment P_0 (no priming) while the minimum abnormal seedling (1.50%) was recorded from P_5 (Priming with 100 ppm GA₃) and P_3 (Priming with 1% aqueous solution of H_2O_2) treatment. This result indicated that higher concentration of GA₃ or H_2O_2 showed minimum abnormal seedling compared to control or lower GA₃ and/or H_2O_2 primed seed of brinjal.

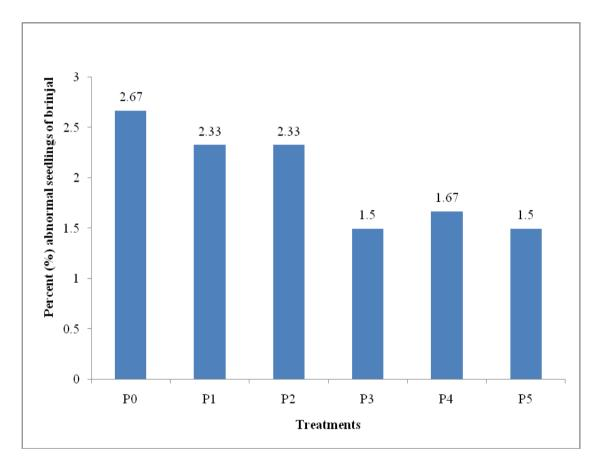


Fig. 4. Effect of priming with GA₃ and H₂O₂ on % abnormal seedling of brinjal

 P_0 = Control (no priming), P_1 = Priming with plain water (H₂O)/Hydro priming, P_2 = Priming with 0.5% aqueous solution of H₂O₂, P_3 = Priming with 1% aqueous solution of H₂O₂, P_4 = Priming with 50 ppm GA₃ and P_5 = Priming with 100 ppm GA₃

4.2.3 Shoot length (cm)

Significant variation was remarked on shoot length of brinjal as influenced by different seed priming treatments (Table 2 and Appendix IV). Results showed that the highest shoot length (8.33 and 18.92 cm at 12 and 24 DAS, respectively) was found from the priming treatment, P_5 (Priming with 100 ppm GA₃) which was statistically identical with followed by P_3 (Priming with 1% aqueous solution of H_2O_2) at 24 DAS whereas the lowest shoot length (4.80 and 9.44 cm at 12 and 24 DAS, respectively) was found from the priming) which was significantly different from other treatments at all growth stages.

				Effect	t of primin	g on seedli	ng quality	of brinjal			
	Shoot len	Shoot length (cm)		Root length (cm) at		% shoot dry		% root dry weight		Relative	
	at two DA	AS	two DAS		weight a	weight at two DAS		o DAS	Root	growth Vigor	Vigor
Treatment	12	24	12	24	12	24	12	24	shoot ratio at 24 DAS	rate (RGR) at 12-24 DAS	index at 24 DAS
P ₀	4.80 f	9.44 d	4.32 f	8.42 e	2.87	27.45 d	0.67	6.53 d	0.24	0.27	666.71 f
P ₁	5.72 e	12.72 c	5.14 e	10.06 d	3.63	33.63 c	0.73	11.74 c	0.35	0.28	1412.36 e
P ₂	6.12 d	15.48 b	5.78 d	13.11c	3.14	35.78 b	0.88	15.44 b	0.43	0.29	1410.34 d
P ₃	7.78 b	18.55 a	7.33 b	15.11 ab	3.82	37.45 b	1.12	21.72 a	0.58	0.29	2760.12 b
P ₄	6.67 c	15.60 b	6.24 c	13.32 c	3.70	36.84 b	0.96	16.80 b	0.46	0.29	1966.56 c
P ₅	8.33 a	18.92 a	7.83 a	16.23 a	4.18	42.76 a	1.14	22.48 a	0.53	0.30	3421.15 a
LSD _{0.05}	0.199	1.507	0.188	1.022	NS	2.063	NS	2.36	NS	NS	17.44
CV(%)	2.81	7.331	2.06	5.871	1.52	8.571	5.281	8.271	2.79	3.87	11.52

Table 2. Influence of seed priming on seed quality parameters in brinjal

 P_0 = Control (no priming), P_1 = Priming with plain water (H₂O)/Hydro priming, P_2 = Priming with 0.5% aqueous solution of H₂O₂ P_3 = Priming with 1% aqueous solution of H₂O₂, P_4 = Priming with 50 ppm GA₃ and P_5 = Priming with 100 ppm GA₃

4.2.4 Root length (cm)

Significant influence was recorded on root length of brinjal as affected by different seed priming treatments (Table 2 and Appendix IV). It was observed that the highest root length (7.83 and 16.23 cm at 12 and 24 DAS, respectively) was found from the priming treatment, P_5 (Priming with 100 ppm GA₃) which was statistically similar with P_3 (Priming with 1% aqueous solution of H_2O_2) at 24 DAS whereas the lowest root length (4.32 and 8.42 cm at 12 and 24 DAS, respectively) was found from the priming treatment, P_0 (control; No priming) which was significantly different from other treatments.

4.2.5 Shoot dry weight (%)

Non-significant variation was observed on % shoot dry weight of brinjal at 12 DAS but at 24 DAS it was found significant as influenced by different seed priming treatments (Table 2 and Appendix IV). However, it was observed that the highest % shoot dry weight (4.10 and 42.76% at 12 and 24 DAS, respectively) was found from the priming treatment, P_5 (Priming with 100 ppm GA₃) which was significantly different from other treatments whereas the lowest % shoot dry weight (2.50 and 27.45% at 12 and 24 DAS, respectively) was found from the priming treatment, P₀ (control; No priming).

4.2.6 Root dry weight (%)

Non-significant variation was observed on % root dry weight of brinjal at 12 DAS but at 24 DAS it was found significant as influenced by different seed priming treatments (Table 2 and Appendix IV). It was observed that the highest % root dry weight (1.14 and 22.48% at 12 and 24 DAS, respectively) was found from the priming treatment, P_5 (Priming with 100 ppm GA₃) which was statistically identical with P_3 (Priming with 1% aqueous solution of H_2O_2) whereas the lowest % root dry weight (0.67 and 6.53% at 12 and 24 DAS, respectively) was found from the priming treatment, P_0 (control; No priming).

4.2.7 Root shoot ration (dry weight basis)

Non-significant variation was observed on root shoot ratio of brinjal as influenced by different seed priming treatments (Table 2 and Appendix IV). However, it was observed that the highest root shoot ratio at 24 DAS (0.58) was found from the priming treatment, P_3 (Priming with 1% aqueous solution of H_2O_2) whereas the lowest root shoot ratio (0.24) was found from the priming treatment, P_0 (control; No priming).

4.2.8 Relative growth rate (RGR)

Non-significant variation was observed on RGR of brinjal as influenced by different seed priming treatments (Table 2 and Appendix IV). However, it was observed that the highest RGR (0.30) was found from the priming treatment, P_5 (Priming with 100 ppm GA₃) whereas the lowest RGR (0.27) was found from the priming treatment, P_0 (control; No priming).

4.2.9 Seedling vigor index

Significant variation was found on vigor index of brinjal seeds as influenced by different seed priming treatments (Table 2 and Appendix IV). It was observed that the highest vigor index (3421.15) was found from the priming treatment, P_5 (Priming with 100 ppm GA₃) followed by P_3 (Priming with 1% aqueous solution of H_2O_2) whereas the lowest vigor index (666.71) was found from the priming treatment, P_0 (control; No priming).

4.3 Part - 3: Improving seedling quality of chilli priming with GA_3 and H_2O_2

4.3.1 Percent seed germination

Chilli seeds used in the present study showed significant variation among the priming treatments in respect of percent seed germination (Fig. 5 and Appendix VI). Results indicated that the highest percent seed germination (14.67, 75.33 and 88.00% at 4, 8 and 12 days after priming, respectively) was found from the priming treatment, P_5 (Priming with 100 ppm GA₃) followed by P_3 (Priming with 1% aqueous solution of H_2O_2) whereas the lowest percent seed germination (5.00, 6.33 and 70.00% at 4, 8 and 12 days after priming, respectively) was found from the priming treatment, Po (control; No priming).

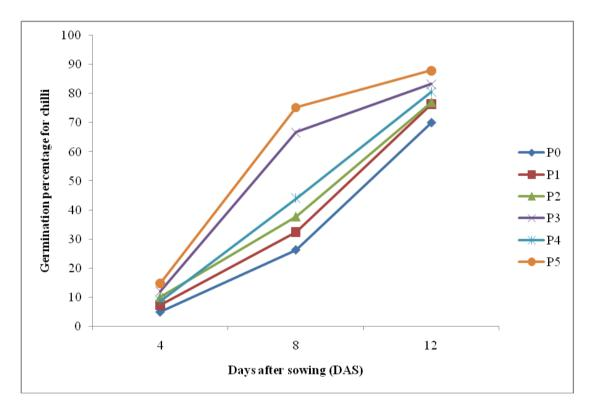


Figure 5. Germination percentage of chilli seeds as influenced by different priming treatments

 P_0 = Control (no priming), P_1 = Priming with plain water (H₂O)/Hydro priming, P_2 = Priming with 0.5% aqueous solution of H₂O₂ P_3 = Priming with 1% aqueous solution of H₂O₂, P_4 = Priming with 50 ppm GA₃ and P_5 = Priming with 100 ppm GA₃

4.3.2 Percent abnormal seedlings of chilli

No significant variation was found on abnormal seedling of chilli among the treatments influenced by different levels of priming treatments (Fig. 6). However, it was found that the maximum abnormal seedling (3.33%) was found from control treatment P_0 (no priming) while minimum abnormal seedling (2.33%) was recorded from P_5 (Priming with 100 ppm GA₃) treatment. This result indicated that higher concentration of GA₃ and H₂O₂ showed lowest abnormal seedling in chilli compared to control or lower GA₃ or H₂O₂ primed seed.

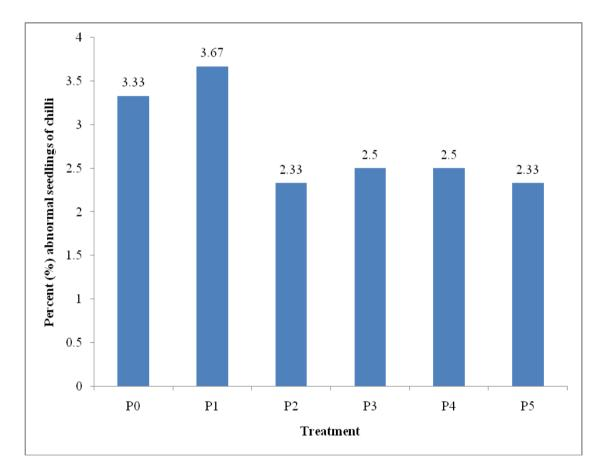


Figure 6. Effect of priming with GA_3 and H_2O_2 on % abnormal seedling of chilli

 P_0 = Control (no priming), P_1 = Priming with plain water (H₂O)/Hydro priming, P_2 = Priming with 0.5% aqueous solution of H₂O₂ P_3 = Priming with 1% aqueous solution of H₂O₂, P_4 = Priming with 50 ppm GA₃ and P_5 = Priming with 100 ppm GA₃

4.3.3 Shoot length (cm)

Significant variation was remarked on shoot length of chilli as influenced by different seed priming treatments (Table 3 and Appendix VI). Results revealed that the highest shoot length (7.85 and 17.88 cm at 12 and 24 DAS, respectively) was found from the priming treatment, P_5 (Priming with 100 ppm GA₃) which was statistically identical with P_3 (Priming with 1% aqueous solution of H_2O_2) at 24 DAS whereas the lowest shoot length (5.14 and 8.36 cm at 12 and 24 DAS, respectively) was found from the priming treatment, P_0 (control; No priming).

				Effe	ct of prin	ning on seed	iling quality	y of chilli			
	Shoot le	Shoot length (cm)		Root length (cm)		% shoot dry weight		y weight	Root shoot	Relative growth	Vigor
Treatment	12 DAS	24 DAS	12 DAS	24 DAS	12 DAS	24 DAS	12 DAS	24 DAS	ratio at 24 DAS	rate (RGR) at 12-24 DAS	index at 24 DAS
P ₀	5.14 f	8.36 d	4.86 f	7.36 e	2.60	26.32 d	0.58	3.53 d	0.13	0.26	723.12 f
P ₁	5.72 e	11.67 c	5.41 e	9.12 d	2.80	33.50 c	0.67	8.74 c	0.26	0.28	1178.17 e
P ₂	6.37 d	14.36 b	6.13 d	12.15 c	3.13	34.60 b	0.85	12.44 b	0.36	0.29	1643.62 d
P ₃	7.44 b	17.48 a	7.10 b	14.10 ab	3.52	36.40 b	0.92	18.72 a	0.51	0.29	2505.24 b
P ₄	6.95 c	14.56b	6.52 c	12.18 c	3.46	35.72 b	0.86	13.8 b	0.39	0.29	1889.72 с
P ₅	7.85 a	17.88 a	7.36 a	15.32 a	3.80	40.5 a	0.98	19.48 a	0.48	0.30	2921.60 a
LSD _{0.05}	0.207	1.418	0.186	1.103	NS	1.736	NS	1.56	NS	NS	16.54
CV(%)	3.85	6.52	4.12	4.062	2.44	8.571	4.266	8.271	4.25	3.64	10.26

Table 3. Influence of seed priming on seed quality parameters in chilli

 P_0 = Control (no priming), P_1 = Priming with plain water (H₂O)/Hydro priming, P_2 = Priming with 0.5% aqueous solution of H₂O₂ P_3 = Priming with 1% aqueous solution of H₂O₂, P_4 = Priming with 50 ppm GA₃ and P_5 = Priming with 100 ppm GA₃

4.3.4 Root length (cm)

Significant influence was recorded on root length of chilli as influenced by different seed priming treatments (Table 3 and Appendix VI). It was observed that the highest root length (7.36 and 15.32 cmat 12 and 24 DAS, respectively) was found from the priming treatment, P_5 (Priming with 100 ppm GA₃) which was statistically similar with P_3 (Priming with 1% aqueous solution of H_2O_2) whereas the lowest root length (4.86 and 7.36 cm at 12 and 24 DAS, respectively) was found from the priming treatment, P_0 (control; No priming).

4.3.5 Shoot dry weight (%)

Significant variation was observed on % shoot dry weight of chilli at different growth stages except 12 DAS as influenced by different seed priming treatments (Table 3 and Appendix VI). However, it was observed that the highest % shoot dry weight (3.80 and 40.50% at 12 and 24 DAS, respectively) was found from the priming treatment, P_5 (Priming with 100 ppm GA₃) which was significantly different from other treatments whereas the lowest % shoot dry weight (2.60 and 26.32% at 12 and 24 DAS, respectively) was found from the priming treatment, P₀ (control; No priming).

4.3.6 Root dry weight (%)

Significant variation was observed on % root dry weight of chilli at different growth stages except 12 DAS as influenced by different seed priming treatments (Table 3 and Appendix VI). However, it was observed that the highest % root dry weight (0.98 and 19.48% at 12 and 24 DAS, respectively) was found from the priming treatment, P_5 (Priming with 100 ppm GA₃) which was statistically identical with P_3 (Priming with 1% aqueous solution of H_2O_2) whereas the lowest % root dry weight (0.58 and 3.53% at 12 and 24 DAS, respectively) was found from the priming treatment, P_0 (control; No priming).

4.3.7 Root shoot ration (dry weight basis)

Non-significant variation was observed on root shoot ratio of chilli at 24 DAS as influenced by different seed priming treatments (Table 3 and Appendix VI). However, it was observed that the highest root shoot ratio (0.51) was found from the priming treatment, P_3 (Priming with 1% aqueous solution of H_2O_2) whereas the lowest root shoot ratio (0.13) was found from the priming treatment, P_0 (control; No priming).

4.3.8 Relative growth rate (RGR)

Non-significant variation was observed on RGR of chilli as influenced by different seed priming treatments (Table 3 and Appendix VI). However, it was observed that the highest RGR (0.30) was found from the priming treatment, P_5 (Priming with 100 ppm GA₃) whereas the lowest RGR (0.26) was found from the priming treatment, P_0 (control; No priming).

4.3.9 Seedling vigor index

Significant variation was found on vigor index of chilli seeds at 24 DAS as influenced by different seed priming treatments (Table 3 and Appendix VI). It was observed that the highest vigor index (2921.60) was found from the priming treatment, P_5 (Priming with 100 ppm GA₃) followed by P_3 (Priming with 1% aqueous solution of H_2O_2) where the lowest vigor index (723.12) was found from the priming treatment, P_0 (control; No priming).

CHAPTER V

SUMMARY AND CONCLUSION

This experiment was conducted at Net House of Horticulture Farm of Sher-e-Bangla Agricultural University (SAU), Sher-e-Bangla Nagar, Dhaka-1207 during the period from 1st November to 30 thNovember 2018 to study the quality improvement of some vegetable seedlings through seed priming with H_2O_2 and GA₃. The seed priming treatment were applied in tomato, brinjal and chilli seeds.Six priming treatments were applied under the present study *viz*. $P_0 = Control$ (no priming), $P_1 = Priming$ with plain water (H_2O)/Hydro priming, $P_2 = Priming$ with 0.5% aqueous solution of H_2O_2 $P_3 = Priming$ with 1% aqueous solution of H_2O_2 , $P_4 = Priming$ with 50 ppm GA₃, $P_5 = Priming$ with 100 ppm GA₃. Data were collected on seed germination and growth parameters for each crop. The experiment was laid out in Completely Randomized Design (CRD) with three replications. Collected data were analyzed using a computer software MSTAT-C. The significance of difference among the treatments means was estimated by the least significant difference (LSD) at 5% level of probability.

In terms of Part-1 (seed priming performance on tomato), results showed that the highest percent seed germination (96.00%) was found from the priming treatment, P_4 (Priming with 50 ppm GA₃) whereas the lowest percent seed germination (73.33% a) was found from control treatment, P_0 (no priming). In case of abnormal seedling, the maximum abnormal seedling (2%) was found from control treatment P_0 (no priming) while minimum abnormal seedling (1%) was recorded from P_4 (Priming with 50 ppm GA₃). Again, the highest shoot length (8.72 and 19.60 cm at 12 and 24 DAS, respectively), root length (8.33 and 15.48 cm at 12 and 24 DAS, respectively), % shoot dry weight (4.50 and 36.64% at 12 and 24 DAS, respectively), % root dry weight (0.79 and 13.78% at 12 and 24 DAS, respectively), root shoot ratio (0.38), RGR (0.30) and vigor index (3367.68) were found from the priming treatment, P_4 (Priming with 50 ppm GA₃) whereas the lowest shoot length (5.88 and 14.21 cm at 12 and 24 DAS, respectively), root length (6.44 and 9.89 cm at 12 and 24 DAS, respectively), % shoot dry weight (3.30 and 25.40% at 12 and 24 DAS, respectively), % root dry weight (0.51 and 3.53% at 12 and 24 DAS, respectively), root shoot ratio (0.14), RGR (0.26) and vigor index (1237.05) were found from control treatment, P_0 (no priming).

Regarding Part-2 (seed priming performance on brinjal), results revealed that the highest percent seed germination (97.33%) was found from the priming treatment, P_5 (Priming with 100 ppm GA₃) but control treatment P_0 (no priming) showed lowest percent seed germination (71.33%). In case of abnormal seedlings, the maximum (2.67%) was found from control treatment P_0 (no priming) while the minimum abnormal seedling (1.50%) was recorded from P_5 (Priming with 100 ppm GA₃) and P_3 (Priming with 1% aqueous solution of H_2O_2) treatment. Similarly, the highest shoot length (8.33 and 18.92) at 12 and 24 DAS, respectively cm), root length (7.83 and 16.23 cm at 12 and 24 DAS, respectively), % shoot dry weight (4.10 and 42.76% at 12 and 24 DAS, respectively), % root dry weight (1.14 and 22.48% at 12 and 24 DAS, respectively), RGR (0.30) and vigor index (3421.15) were found from the priming treatment, P₅ (Priming with 100 ppm GA₃) but highest root shoot ratio at 24 DAS (0.58) was found from the priming treatment, P_3 (Priming with 1%) aqueous solution of H_2O_2). Likewise, the lowest shoot length (4.80 and 9.44 cm at 12 and 24 DAS, respectively), root length (4.32 and 8.42 cm at 12 and 24 DAS, respectively), % shoot dry weight (2.50 and 27.45% at 12 and 24 DAS, respectively), % root dry weight (0.67 and 6.53% at 12 and 24 DAS, respectively), root shoot ratio (0.24), RGR (0.27) and vigor index (666.71) were found from the control treatment, P_0 (no priming).

Considering Part-3 (seed priming performance on chilli), the highest percent seed germination (88.00%) was found from the priming treatment, P_5 (Priming with 100 ppm GA₃) whereas the lowest percent seed germination (70.00%) was

found from the control treatment, P_0 (no priming). Regarding abnormal seedlings, the maximum abnormal seedling (3.33%) was found from control treatment P_0 (no priming) while minimum abnormal seedling (2.33%) was recorded from P₅ (Priming with 100 ppm GA₃) treatment. Again, the highest shoot length (7.85and 17.88 cm at 12 and 24 DAS, respectively), root length (7.36 and 15.32 cmat 12 and 24 DAS, respectively), % shoot dry weight 3.80 and 40.50% at 12 and 24 DAS, respectively), % root dry weight (0.98 and 19.48% at 12 and 24 DAS, respectively), RGR (0.30) and vigor index (2921.60) were found from the priming treatment, P_5 (Priming with 100 ppm GA_3) but the highest root shoot ratio (0.51) was found from the priming treatment, P_3 (Priming with 1% aqueous solution of H_2O_2). Similarly, the shoot length (5.14 and 8.36 cm at 12 and 24 DAS, respectively), root length (4.86 and 7.36 cm at 12 and 24 DAS, respectively), % shoot dry weight (2.60 and 26.32% at 12 and 24 DAS, respectively), % root dry weight (0.58 and 3.53% at 12 and 24 DAS, respectively), root shoot ratio (0.13), RGR (0.26) and vigor index (723.12) were found from the control treatment, P_0 (no priming).

From the above findings it can be concluded that seed priming is an important term for proper seedling establishment. It was found that the priming treatment P_3 (Priming with 1% aqueous solution of H_2O_2), P_4 (Priming with 50 ppm GA₃) and P_5 (Priming with 100 ppm GA₃) showed better performance for seed germination and on other growth parameters but among the parameters, P_4 (Priming with 50 ppm GA₃) showed best performance in tomato and P_5 (Priming with 100 ppm GA₃) showed best performance in tomato and P_5 (Priming with 100 ppm GA₃) showed best performance in brinjal and chilli. So, P_4 (Priming with 50 ppm GA₃) and P_5 (Priming with 100 ppm GA₃) can be considered as the best priming treatment under the present study.

REFERENCES

- Abbasdokhta, H., Edalatpisheh, M. R. (2013). The Effect of Priming and Salinity on Physiological and Chemical Characteristics of Wheat (*Triticum aestivum L.*). DESERT, 17: 183-192. http://jdesert.ut.ac.ir
- Abdoli, M. (2014). Effect of seed priming on seed dormancy, vigor and seedling characteristics of fennel (*Foeniculum vulgare L.*) Acta Adv. in Agri. Sci. 2(8): 18-24.
- Afzal, I., Butt, A., Rehman, H.U., Basra, S.M.A., Afzal, A. (2012). Alleviation of salt stress infine aromatic rice by seed priming. *Aust. J. Crop Sci.* 6(10): 1401-1407
- Ajirloo, A.R., Shaban, M. and Moghanloo, G.D. (2013). Effect of priming methods on emergence and seedling growth of maize (Zea *maysL.*) *Intl.*J. Farm Alli. Sci. 2(18): 658-661.
- Ali, H., Iqbal, N., Shahzad, A. N., Sarwar, N., Ahmad, S.and Mehmood, A. (2013). Seed priming improves irrigation water use efficiency, yield, and yield components of late-sown wheat under limited water conditions. *Turkish J. Agri. Forestry.* **37**(5):534-544.
- Amjad, M., Ziaf1, K., Iqbal, Q., Ahmad, I., Riaz, M. A. and Saqib, Z. A. (2007). Effect of seed priming on seed vigour and salt tolerance in Hot Pepper. *Pak. J. Agri. Sci.*, **44**(3):408-416.
- Amoghein, M. B., Amoghein, R. S., Tobeh, A.and Jamaati-e-Somarin, S. (2013). The effect of osmopriming and hydropriming on the different index of germination & early growth of wheat under salty stress. Intl. Res. J. App. Basic Sci. 4(7): 1924-1931.

- Arif, M., Jan, M. T., Khan, N. U., Khan, A., Khan, M. J. and Munir, I. (2010).
 Effect of seed priming on growth parameters of Soybean. *Pak. J. Bot.*42(4): 2803-2812.
- Asada, K. (1996). Radical production and scavenging in chloroplasts. In: Baker N.R., editor. Vol. 16. Kluwer Academic Publishers; Dordrecht: 1996. pp. 123–150. (Photosynthesis and Environment). [Google Scholar]
- Aymen, E. M., Meriem, B. F., Kaouther, Z., Cheri, H. (2014). Influence of NaCl Seed Priming on Growth and Some Biochemical Attributes of Safflower Grown under Saline Conditions. *Res. Crop Ecophysiol.* 9/1(1): 13-20.
- Azadi, M. S., Younesi, E. and Tabatabaei, S. A. (2013). Seed germination, seedling growth and enzyme activity of wheat seed primed under drought and different temperature conditions. *J.Stress Physiol. Biochem.* 9(4): 310318.
- Behera, S. (2016). A study on the effect of hormonal priming (GA3) on seed quality parameters of solanaceous vegetables. *Int. J. Agric. Sci. Res.* (*IJASR*). 6(3): 337-348.
- Dastanpoor, N., Fahimi, H., Shariati, M., Davazdahemami, S. and Hashemi, S.
 M. M. (2013). Effects of hydropriming on seed germination and seedling growth in sage (*Salvia officinalisL.*). *African J. Biotechnol.* 12(11): 12231228. (http://www.academicjournals.org/AJB).
- Debbarma, A., Devi, J., Barua, M. and Sarma, D. (2018). Germination performance of chilli (Capsicum annuum L.) and coriander (Coriandrum sativum L.) as affected by seed priming treatments. J. Pharma. Phytochem. 7(1): 2648-2652.
- Dey, A., Sarkar, M.A.R., Paul, S.K. and Roy, P.K. (2013). Effect of hydropriming on field establishment of seedlings obtained from primed

seeds of Boro rice cv.BRRIdhan 29. *Intl. J. Appl. Sci. Biotechnol.* **1**(4): 220-223.

- Edris, K. M., Islam, A. T. M. T., Chowdhury, M. S. and Haque, A. K. M. M. (1979). Detailed Soil Survey of Bangladesh, Dept. Soil Survey, Govt. People's Republic of Bangladesh. 118 p.
- Elouaer, M. A., Hannachi, C. (2012). Seed priming to improve germination and seedling growth of safflower (*Carthamustinctorius*) under salt stress. *Eur Asian J. BioSci.* **6**: 76-84.
- Farahbakhsha, H. and Saiid, M.S. (2009). Effects of seed priming NaCl on germination traits of maize under different saline conditions. *Plant Ecophysiol.* 3: 119-122.
- Farooq, MBasra, ., S.M.A., Saleem, B.A., Nafees, M. and Christi, S.A. (2005). Enhancement of tomato seed germination and seedling vigor by osmopriming. *Pakistan J. Agri. Sci.* 42: 34.
- Ghana, S.G., William, F. and Schillinger. (2003).Seed priming winter wheat for germination, emergence and yield. *Crop Sci.*, **43**: 2135-2141.
- Ghassemi-Golezani, K., Chadordooz-Jeddi, A., Nasrullahzadeh, S. and Mohammad, M. (2010). Influence of hydro-priming duration on field performance of pinto bean (*Phaseolus vulgaris* L.) cultivars. *African J. Agric. Res.* 5(9): 893-897.
- Giri, G.S. and Schillinger, W.F. (2003). Seed priming winter wheat for germination, emergence and yield. *Crop Sci.* **43**: 2135-2141.
- Gomez, K. A. and Gomez, A. A. (1984). Statistical Procedure for Agricultural Research (2nd edn.). *Int. Rice Res. Inst. A Willey Int. Sci.* pp. 680.
- Hejazi, Z., Sadat, M.I., Raghib, M.G., Zerak, A.H. and Fitrat, K. (2018). Effect of different concentrations of GA₃, H₂O₂ and bleach solutions on seed

germination of guava (*Psidium guajava* L.). Int. J. Chem. Stud. 6(5): 2679-2681

- Hoseini, M., Khoei, F. K., and Mirshekari, B. (2013). Seed Priming Techniques Improve Germination and Yield in Two Landraces of Lemon-Balm in Laboratory Experiment and Field Study. *Intl. J. Indigenous Medicinal Plants*, 29(1): 1144-1150.
- Kamra, V., Kaur, B., Singh, S. and Gandhi, N. (2017). Effect of Seed Priming with GA₃ and KNO₃ on Nursery Raising of Ridge Gourd (*Luffa acutangula*) and Summer Squash (*Cucurbita pepo*). Int. J. ADV. Res. Sci. Eng. 6(8): 820-826.
- Kaur, S., Cupta, A.K. and Kaur, N. (2002). Effect of osmo and hydropriming of chickpea seeds on the performance of crop in the field. International Chickpea and Pigeonpea. Newsletter 9: 15-17.
- Kisetu, E. and Nagwale, T. (2013). Effects of seed-priming technique to the performance of okra variety clemson spineless grown in chromic acrisols of Tanzania. *WebPub J. Agric. Res.* **1**(5): 61-69.
- Lee S.S. and Kim, J.H. (2000). Total sugars, α-amylase activity and germination after priming of normal and aged rice seeds. *Korean J.Crop Sci*, **45**: 108-111.
- Lemrasky, M.G. and Hosseini, S.Z. (2012). Effect of seed priming on the germination behavior of wheat. *Intl. J. Agri. Crop Sci.* **4**(9): 564-567.
- Meena, R.P., Sendhil. R., TripathiS, C., Subhash-Chander, S., Chhokar. R. S. and Sharma. R. K. (2013). Hydro priming of seed improves the water use efficiency,grain yield and net economic return of wheat under different moisture regimes. SAARC J. Agri., 11(2): 149-159.

- Mehta, D. K., Kanwar, H. S., Thakur, A. K., Thakur, S. and Thakur, K. S. (2014). Standardization of Seed Hydro-priming Duration in Bitter Gourd, *Momordica Charantia* L .*Intl. J. Bio-resource Stress Mng.*, 5(1): 98-101.
- Mirshekari, B. (2012). Seed priming with iron and boron enhances germination and yield of dill (*Anethum graveolens*). *Turk. J. Agric.* **36**:27-33.
- Moghanibashi, M., Karimmojeni, H., Nikneshan, P. and Behrozi, D. (2012). Effect of hydropriming on seed germination indices of sunflower (*Helianthus annuusL.*) under salt and drought conditions. *Plant Knowledge J.* 1(1): 1015.
- Murungu, E.S., Chiduza, C., Nyamugafata, P., Clark, L.J. and Whalley, W.R. (2004). Effect of on farm seed prim-ing on emergence, growth and yield of cotton and Maize in a semi-arid area of Zimbabwe. *Expt. Agric.*, **40**(1): 23-36.
- Noor-un-nisamemon, Moulabuxgandahi, VajantimalaPahoja and Nasimshar. (2013). Response of seed priming with boron on germination and seedling sprouts of broccoli. *Int. J. Agric. Sci.*, **3**(2): 183-194.
- Ogbuehi, H. C., Madukwe, D.K and Ashilonu, P. (2013). Assessment of hydro priming of seeds on performance of morphological indices of Bambara *Groundnut (Vigna subterrenealinn.)landrace. Global. J. Biol., Agric. Health Sci.* 2(2): 17-22.
- Pandey, P., Bhanuprakash, K. and Umesh. (2017). Effect of Seed Priming on Seed Germination and Vigour in Fresh and Aged Seeds of Cucumber. *Int. Journal Env. Agric. Biotechnol. (IJEAB).* 2(4): 2261-2264.
- Pedranzani H, Racagni G, Alemano S, Miersch O, Ramirez I, Pena-Cortes H, Taleisnik E, Machad-domenech E, Abdala G. (2003). Salt tolerant

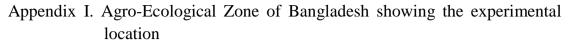
tomato plants show increased levels of jasmonic acid. *Plant Growth Regul.* **41**(2): 149-158.

- Powell, A.A., Yule, L.J., Jing, H.C., Groots, S.P.C., Raoul, J. B. (2000). The influence of aerated hydration seed treatment on seed longevity as assessed by the viability equation. J. Exp. Bot. 51: 2031-2043.
- Rastin, S., Hamid-Madani, H. and Shoaei, S. (2013). Effect of seed priming on red bean (*Phaseoluscalcaratus*) growth and yield. *Ann. Biol. Res.* 4(2):292-296.
- Sairam, R.K., Rao, K.V. and Srivastava, G.C. (2002). Differential response of wheat genotypes to long term salinity stress in relation to oxidative stress, antioxidant activity and osmolyte concentration. *Plant Sci.* 163:1037–1046. [Google Scholar]
- Saleem, M. S., Sajid, Ahmed, M. Z., Ahmed, S., Ahmed, N. and Islam, M. S. (2013). Effect of Seed Soaking On Seed Germination and Growth of Bitter Gourd Cultivars. *IOSR J. Agric. Vet. Sci.*, 6(6): 07-11.
- Sarkar, R. K. (2012). Seed Priming Improves Agronomic Trait Performance under Flooded and Non-flooded Conditions in Rice with SUB1 QTL. *Rice Sci.* 19(4): 286-294.
- Sharifi, R. S., Khavazi, K. and Gholipouri, A. (2011). Effect of seed priming with plant growth promoting Rhizobacteria (PGPR) on dry matter accumulation and yield of maize (*Zea mays L.*) hybrids. *Intl. Res. J. Biochem. Bioinformat.* 3:76-83.
- Sharma, A.D., Rathore, S.V.S., Srinivasan, K. and Tayagi, R. (2013). Comparison of various seed priming method for seed germination, seedling vigour and fruit yield in okra [*Abelmoschus esculentus* (L.) Moench]. *Scientia Hort.*, **165**: 75-81.

- Shirinzadeh, A., Soleimanzadeh, H. and Shirinzadeh, Z. (2013). Effect of seed priming with plant growth promoting rhizobacteria (PGPR) on agronomic traits and yield of barley cultivars. *World Appl. Sci. J.*, **21**(5): 727-731.
- Sikhondze, D. K. and Ossom, E. M. (2011). Impact of priming okra (Abelmoschus esculentus L.) seeds on seedling performance in Swaziland. Adv. Env. Biol. 5: 1221-1228.
- Soubhagya-Behera, (2016). A study on the effect of hormonal priming (ga3) on seed quality parameters of solanaceous vegetables. *Int. J. Agric. Sci. Res.* 6(3): 337-348.
- Tajbakhsh, M., Brown, P.H., Gracie, A.J., Spurr, C.J. and Donovan, N. (2004).
 Mitigation of stunted root abnormality in onion (*Allium cepa L.*) using seed priming treatments. *Seed Sci. Technol.*, **32**(3): 686-692.
- Tilahun, T. F., Nigussie, D. R., Bayu, W. and Gebeyehu, S. (2013). Effect of hydropriming and pre-germinating rice seed on the yield and terminal moisture stress mitigation of rain-fed lowland rice. *Agric. Fores. Fisher.*, 2(2): 89-97. (http://www.sciencepublishinggroup.com/j7aff)
- Tzortzakis, N.G. (2009). Effect of pre-sowing treatment on seed germination and seedling vigour in endive and chicory. *Hort. Sci. (Prague)*, **36**(3): 117-125.
- Venkatasubramanian, A. and Umarani, R. (2010). Storability of primed seeds of tomato (*Lycopersicon esculentum*), eggplant (*Solanum melongena*) and chilli (*Capsicum annuum*). *Madras Agric. J.*, **97**: 117-124.
- Yari, L., Khazaei, F., Sadeghi, H. and Sheidaei, S. (2011). Effect of seed priming on grain yield and yield components of Bread Wheat (*Triticum aestivum*). ARPN J. Agric. Biolo. Sci. 6(6): 1-5.

- Yogananda, G., Demir, I. and Mavi, K. (2004). The effect of GA₃ priming on seedling emergence of differentially matured bell pepper seeds. *Sci. Hort.* 102:467-473.
- Yousaf J. Y., Shafi, M. and Bakht, J. (2011). Effect of seed priming on growth and biochemical traits of wheat under saline conditions. *African J. Biotechnol.* 10(75): 17127-17133.

APPENDICES



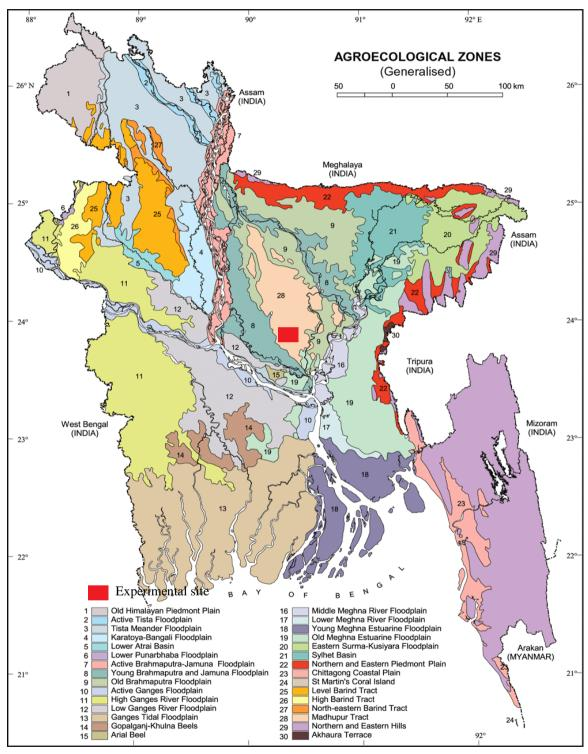


Fig. 7. Experimental site

Year	Month	Air te	emperature	(°C)	Relative	Rainfall
I Cai	wonth	Max	Min	Mean	humidity (%)	(mm)
2018	November	28.60	8.52	18.56	56.75	14.40
2018	December	25.50	6.70	16.10	54.80	0.0

Appendix II. Monthly records of air temperature, relative humidity and rainfall during the period from November 2018 to December 2018.

Source: Bangladesh Meteorological Department (Climate division), Agargaon, Dhaka-1212.

Appendix III. Characteristics of experimental soil analyzed at Soil Resources Development Institute (SRDI), Farmgate, Dhaka.

A. Morphological characteristics of the experimental field

Morphological features	Characteristics
Location	Agronomy Farm, SAU, Dhaka
AEZ	Modhupur Tract (28)
General Soil Type	Shallow red brown terrace soil
Land type	High land
Soil series	Tejgaon
Topography	Fairly leveled
Flood level	Above flood level
Drainage	Well drained
Cropping pattern	Not Applicable

Source: Soil Resource Development Institute (SRDI)

B. Physical and chemical properties of the initial soil

Characteristics	Value
Partical size analysis % Sand	27
% Silt	43
% Clay	30
Textural class	Silty Clay Loam (ISSS)
pH	5.6
Organic carbon (%)	0.45
Organic matter (%)	0.78
Total N (%)	0.03
Available P (ppm)	20
Exchangeable K (me/100 g soil)	0.1
Available S (ppm)	45

Source: Soil Resource Development Institute (SRDI)

Appendix IV. Germination percentage of tomato see	eds as influenced by different priming treatments

Sources		Ge	ermination percenta		
	DF	4 DAS	8 DAS	12 DAS	Abnormal seedlings observed at 12
					days after seed priming
Replication	2	2.143	2.014	4.288	0.000
Factor A	5	64.228*	83.62*	89.62*	NS
Error	10	3.58	4.293	3.144	0.001

Appendix V. Influence of seed priming on seedling quality parameters in tomato

			Priming effect on seed quality of tomato											
		Shoot length (cm)		Root length (cm)		% shoot dry weight		% root dry weight		Root shoot	Relative growth	Vigor		
Sources	DF	12 DAS	24 DAS	12 DAS	24 DAS	12 DAS	24 DAS	12 DAS	24 DAS	ratio at 24 DAS	rate (RGR)	Vigor index at 24 DAS		
Replication	2	1.244	1.36	0.422	1.052	0.022	0.588	0.042	0.117	0.001	0.001	124.66		
Factor A	5	26.52*	112.3*	44.76*	63.24	NS	32.46 *	NS	26.28*	NS	NS	21425.2*		
Error	10	1.312	1.56	1.036	0.563	0.012	1.241	0.003	0.342	0.001	0.003	26.533		

Sources		Ge	rmination percenta		
	DF	4 DAS	8 DAS	12 DAS	Abnormal seedlings observed at
					12 days after seed priming
Replication	2	1.852	2.322	3.338	0.000
Factor A	5	53.24**	92.62*	98.61*	NS
Error	10	3.144	4.863	3.571	0.001

Appendix VI. Germination percentage of brinjal seeds as influenced by different priming treatments

NS = Non-significant * = Significant at 5% level ** = Significant at 1% level

Appendix VII. Influence of seed priming on seedling quality parameters in brinjal

					Prin	ning effec	t on seed o	quality of	brinjal			
		Shoot length (cm)		Root length (cm)		% shoot dry weight		% root dry weight		Root	Relative growth	Vigor
Sources	DF	12 DAS	24 DAS	12 DAS	24 DAS	12 DAS	24 DAS	12 DAS	24 DAS	shoot ratio at 24 DAS	rate (RGR) at 12-24 DAS	Vigor index at 24 DAS
Replication	2	1.036	1.214	0.366	1.100	0.014	0.211	0.012	0.104	0.001	0.001	108.22
Factor A	5	25.47**	98.13*	58.71*	72.48	NS	18.5 *	NS	236.25*	NS	NS	2248.7*
Error	10	1.072	1.316	1.104	0.466	0.023	1.033	0.004	0.144	0.003	0.006	24.377

NS = Non-significant * = Significant at 5% level

** = Significant at 1% level

Sources	DF	G	ermination percentag		
		4 DAS	8 DAS	12 DAS	Abnormal seedlings observed at
					12 days after seed priming
Replication	2	1.087	2.568	4.884	0.000
Factor A	5	68.47*	102.55**	110.42*	NS
Error	10	2.914	2.293	3.529	0.001

Appendix VIII. Germination percentage of chilli seeds as influenced by different priming treatments

NS = Non-significant * = Significant at 5% level ** = Significant at 1% level

Appendix IX. Influence of seed priming on seedling quality parameters in chilli

Sources	DF	Priming effect on seed quality of chilli										
		Shoot length (cm)		Root length (cm)		% shoot dry weight		% root dry weight		Root shoot	Relative growth	Vigor
		12 DAS	24 DAS	12 DAS	24 DAS	12 DAS	24 DAS	12 DAS	24 DAS	ratio at 24 DAS	rate (RGR) at 12-24 DAS	index at 24 DAS
Replication	2	1.133	1.511	0.362	1.402	0.035	0.326	0.036	0.106	0.001	0.001	124.66
Factor A	5	29.64*	122.5*	58.76*	74.24*	NS	43.4 *	NS	26.27*	NS	NS	21425.2*
Error	10	1.214	1.314	1.147	0.463	0.013	1.158	0.002	0.383	0.002	0.002	28.72

NS = Non-significant * = Significant at 5% level

** = Significant at 1% level