# EFFECT OF GIBBERELLIC ACID ON MORPHOLOGY, VEGETATIVE GROWTH AND SEED YIELD OF FENUGREEK (Trigonella foenum-graecum L.)

## **MD. SHAHIN ALAM**

## **REGISTRATION NO. 12-04883**



# DEPARTMENT OF AGRICULTURAL BOTANY SHER-E-BANGLA AGRICULTURAL UNIVERSITY DHAKA -1207

**JUNE, 2018** 

# EFFECT OF GIBBERELLIC ACID ON MORPHOLOGY, VEGETATIVE GROWTH AND SEED YIELD OF FENUGREEK

(Trigonella foenum-graecum L.)

### BY

## **MD. SHAHIN ALAM**

### **REGISTRATION NO.: 12-04883**

A Thesis

Submitted to the Department of Agricultural Botany Sher-e-Bangla Agricultural University, Dhaka In partial fulfillment of the requirements for the degree of

### **MASTER OF SCIENCE (MS)**

IN

## AGRICULTURAL BOTANY

## **SEMESTER: JANUARY- JUNE, 2018**

Approved by:

Prof. Asim Kumar Bhadra Department of Agricultural Botany SAU, Dhaka Supervisor Dr. Mohd. Moniruzzaman Principal Scientific Officer Bangladesh Agricultural Research Institute (BARI), Gazipur Co-Supervisor

Dr. Kamrun Nahar Associate Professor Chairman Examination Committee

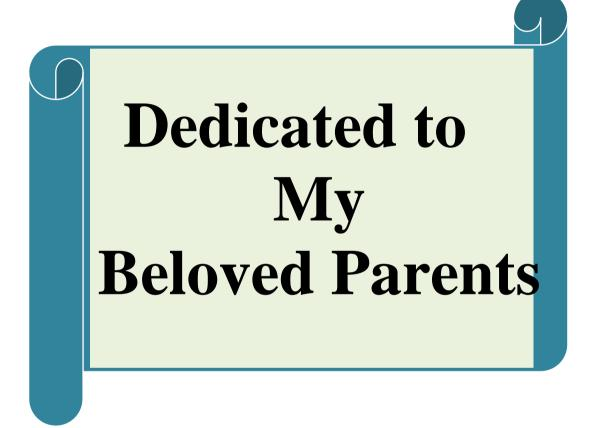


# CERTIFICATE

This is to certify that the thesis entitled "EFFECT OF GIBBERELLIC ACID ON MORPHOLOGY, VEGETATIVE GROWTH AND SEED YIELD OF FENUGREEK (*Trigonella foenum-graecum* L.)" submitted to the Department of Agricultural Botany, Faculty of Agriculture, Sher-e-Bangla Agricultural University, Dhaka, in partial fulfillment of the requirements for the degree of MASTERS OF SCIENCE (M.S.) in AGRICULTURAL BOTANY, embodies the result of a piece of bonafide research work carried out by MD. SHAHIN ALAM, Registration No. 12-04883 under my supervision and guidance. No part of the thesis has been submitted for any other degree or diploma.

I further certify that any help or source of information, received during the course of this investigation has been duly acknowledged.

June, 2018 Dhaka, Bangladesh (Prof. Asim Kumar Bhadra) Professor Department of Agricultural Botany SAU, Dhaka



#### ACKNOWLEDGEMENTS

The author seems it a much privilege to express his enormous sense of gratitude to the almighty Allah for there ever ending blessings for the successful completion of the research work.

The author wishes to express his gratitude and best regards to his respected Supervisor, Asim Kumar Bhadra, Professor, Department of Agricultural Botany, Sher-e-Bangla Agricultural University, Dhaka, for his continuous direction, constructive criticism, encouragement and valuable suggestions in carrying out the research work and preparation of this thesis.

The author wishes to express his earnest respect, sincere appreciation and enormous indebtedness to his reverend Co-supervisor, **Dr. Mohd. Moniruzzaman**, Principal Scientific Officer, Bangladesh Agricultural Research Institute (BARI), Gazipur, Dhaka, for his scholastic supervision, helpful commentary and unvarying inspiration throughout the research work and preparation of the thesis.

The author feels to express his heartfelt thanks to the honorable Chairman, **Dr. Kamrun Nahar**, Department of Agricultural Botany along with all other teachers and staff members of the Department of Agricultural Botany, Sher-e-Bangla Agricultural University, Dhaka, for their co-operation during the period of the study.

The author feels proud to express his deepest and endless gratitude to all of his course mates and friends to cooperate and help him during taking data from the field and preparation of the thesis. The author wishes to extend his special thanks to his lab mates, class mates and friends for their keen help as well as heartiest co-operation and encouragement.

The author expresses his heartfelt thanks to his beloved parents, Elder Sister and Brother and all other family members for their prayers, encouragement, constant inspiration and moral support for his higher study. May Almighty bless and protect them all.

The Author

# EFFECT OF GIBBERELLIC ACID ON MORPHOLOGY, VEGETATIVE GROWTH AND SEED YIELD OF FENUGREEK

(Trigonella foenum-graecum L.)

#### ABSTRACT

The study was carried out at Sher-e-Bangla Agricultural University (SAU) farm, Dhaka, Bangladesh during the rabi season from November 2017 to March 2018 to investigate the effect of gibberellic acid on morphology, vegetative growth and seed yield of fenugreek (Trigonella foenum-graecum L.). The treatment consisted of seven levels of  $GA_3$  including control viz.  $T_1 = 0$ ppm GA<sub>3</sub> (Tap water spray),  $T_2 = 25$  ppm GA<sub>3</sub>,  $T_3 = 50$  ppm GA<sub>3</sub>,  $T_4 = 75$  ppm GA<sub>3</sub>,  $T_5 = 100$  ppm GA<sub>3</sub>,  $T_6 = 125$  ppm GA<sub>3</sub> and  $T_7 = 150$  ppm GA<sub>3</sub>. The experiment was laid out in a randomized completely block design (RCBD) with three replications. Data were collected on different growth, morphological, yield and yield contributing characters of fenugreek. Results revealed that the treatment  $T_4$  (75 ppm GA<sub>3</sub>) gave the maximum plant height (84.48 cm) and number of leaves plant<sup>-1</sup> (132.4) at harvest, and the highest chlorophyll content (57.99 and 59.58 at 60 and 75 DAS, respectively) and highest absorbance reading by spectrophotometer at 645 nm (0.197 and 0.184 at 60 and 75 DAS, respectively) and at 663 nm (0.235 and 0.222 at 60 and 75 DAS, respectively). This treatment also showed highest total chlorophyll content at 45 and 60 DAS (1.488 and 1.067  $\mu$ g g<sup>-1</sup>, respectively). The highest productivity (13.32 kg/ha/days), number of primary branches plant<sup>-1</sup> (6.73), number of pods plant<sup>-1</sup> (54.20), number of seeds  $pod^{-1}$  (14.87), number of seeds plant<sup>-1</sup> (805.90), seed weight plant<sup>-1</sup> (5.11 g), 1000 seed weight (10.47 g), pod length (7.46 cm), seed yield ha<sup>-1</sup> (1582.00 kg), stover yield ha<sup>-1</sup> (3230.00 kg), biological yield ha<sup>-1</sup> (4878.00 kg) and harvest index (32.42%) were also found from the treatment,  $T_4$  (75 ppm GA<sub>3</sub>) compared to control.

# LIST OF CONTENTS

Chapter	Title		Page No.
	ACKN	NOWLEDGEMENTS	Ι
	ABST	RACT	Ii
	LIST	OF CONTENTS	iii
	LIST	OF TABLES	V
	LIST	OF FIGURES	Vi
	LIST	OF APPENDICES	Viii
	ABBR	REVIATIONS AND ACRONYMS	Ix
Ι	INTRODUCTION		1-3
П	REVIEW OF LITERATURE		4-18
III	MATERIALS AND METHODS		19-29
	3.1	Experimental location	19
	3.2	Soil	19
	3.3	Climate	19
	3.4	Test crop and variety	20
	3.5	Experimental details	20
	3.6	Preparation of the field	21
	3.7	Fertilizers and manure application	21
	3.8	Sowing of seeds	21
	3.9	Intercultural operations	22
	3.10	Harvesting	22
	3.11	Data collection and recording	22
	3.12	Procedure of recording data	23
	3.13	Statistical analysis	29
IV	RESULTS AND DISCUSSION		30-42
		4.1 Growth and morphological parameters	30
		4.1.1 Plant height (cm)	30
		4.1.2 Number of leaves plant <sup>-1</sup>	31
		4.1.3 SPAD value	32

# LIST OF CONTENTS (Cont'd)

Chapter		Page No.	
IV	RESULTS AND DISCUSSION		
	4.2	Yield contributing parameters	35
	4.2.1	Days to 1 <sup>st</sup> flowering	35
	4.2.2	Days to 50% flowering	35
	4.2.3	Days to reproductive stage	35
	4.2.4	Days to pod development period	36
	4.2.5	Productivity (kg/ha/days)	36
	4.2.6	Days to maturity	37
	4.2.7	Number of primary branches plant <sup>-1</sup>	37
	4.2.8	Number of pods plant <sup>-1</sup>	38
	4.2.9	Number of seeds pod <sup>-1</sup>	38
	4.2.10	Number of seeds plant <sup>-1</sup>	39
	4.2.11	Seed weight plant <sup>-1</sup> (g)	39
	4.2.12	Weight of 1000 seeds (g)	39
	4.2.13	Pod length (cm)	40
	4.3	Yield parameters	40
	4.3.1	Seed yield ha <sup>-1</sup> (kg)	40
	4.3.2	Stover yield ha <sup>-1</sup> (kg)	41
	4.3.3	Biological yield ha <sup>-1</sup> (kg)	41
	4.3.4	Harvest index (%)	42
V	SUMM	ERY AND CONCLUSION	43-45
	REFER	RENCES	46-56
	APPEN	NDICES	57-61

Table No.	Title	
1.	Chlorophyll content and absorbance reading of fenugreek affected by different levels of GA <sub>3</sub>	33
2.	Effect of GA <sub>3</sub> application on chlorophyll content of Fenugreek	34
3.	Yield contributing parameters of fenugreek affected by different levels of GA <sub>3</sub> application	36
4.	Yield contributing parameters of fenugreek affected by different levels of GA <sub>3</sub>	37
5.	Yield contributing parameters of fenugreek affected by different levels of GA <sub>3</sub>	40
6.	Yield parameters of fenugreek affected by different levels of GA <sub>3</sub>	42

# LIST OF TABLES

# LIST OF FIGURES

Figure No.		Page No.
1.	Plant height of fenugreek affected by different GA3levels	31
2.	Number of leaves plant <sup>-1</sup>	32
3.	Experimental site	57
4.	Layout of the experimental plot	59

# LIST OF APPENDICES

Appendix No.	Title	
I.	Agro-Ecological Zone of Bangladesh showing the experimental location	57
II.	Monthly records of air temperature, relative humidity and rainfall during the period from January 2018 to December 2018.	
III.	Characteristics of experimental soil analyzed at Soil Resources Development Institute (SRDI), Farmgate, Dhaka.	58
IV.	Layout of the experiment field	59
V	Mean square of plant height (cm)	60
VI	Mean square of number of leaves plant <sup>-1</sup>	60
VII	Mean square of no. of primary branches plant <sup>-1</sup> at harvest	60
VIII	Mean square of chlorophyll content and absorbance reading of fenugreek affected by different levels of GA <sub>3</sub> application	60
IX	Mean square of yield contributing parameters of fenugreek affected by different levels of GA <sub>3</sub> application	61
Х	Mean square of yield contributing parameters of fenugreek affected by different levels of GA <sub>3</sub> application	61
XI	Mean square of yield parameters of fenugreek affected by different levels of GA <sub>3</sub>	61

## ABBREVIATIONS AND ACRONYMS

AEZ	=	Agro-Ecological Zone
BBS	=	Bangladesh Bureau of Statistics
BCSIR		
cm	=	0
CV %	=	
DAS	=	Days After Sowing
DMRT	=	
et al.,	=	
e.g.	=	exempli gratia (L), for example
etc.	=	Etcetera
FAO	=	Food and Agricultural Organization
g	=	Gram (s)
i.e.	=	id est (L), that is
Kg	=	Kilogram (s)
LSD	=	Least Significant Difference
$m^2$	=	Meter squares
ml	=	MilliLitre
M.S.	=	Master of Science
No.	=	Number
SAU	=	Sher-e-Bangla Agricultural University
var.	=	Variety
°C	=	Degree Celceous
%	=	Percentage
NaOH	=	Sodium hydroxide
GM	=	Geometric mean
mg	=	Miligram
Р	=	Phosphorus
Κ	=	Potassium
Ca	=	Calcium
L	=	Litre
μg	=	Microgram
	=	United States of America
WHO	=	World Health Organization

#### **CHAPTER I**

#### **INTRODUCTION**

Fenugreek (*Trigonella foenum-graecum* L.) locally known as 'Methi' belonging to the family Leguminosae and sub family Papilionaceae. This crop is native to an area extending from Iran to northern India and widely cultivated in China, India, Egypt, Ethiopia, Morocco, Ukraine, Greece, Turkey, etc. with 80 species (Danesh-Talab *et al.*, 2014).

Fenugreek leaves and seeds are consumed in different countries around the world for different purposes such as medicinal uses, making food, roasted grain as coffee-substitute, controlling insects in grain storages, and perfume industries (Mehrafarin *et al.*, 2011). It is also a commercially important annual spice crop grown almost in every part of the country. It is used as condiment, leafy vegetable, seed, green fodder and green manure crop. It is rich in proteins, iron, calcium, vitamin A, B<sub>2</sub> and C. Seeds have strong aroma and are bitter in taste. It reduces blood cholesterol and blood sugar levels. It adds flavor and also act as a nutritive food. The value added products of fenugreek such as fenugreek powder and oleoresins are exported (Krishnaveni *et al.*, 2014). This plant is used in therapy atherosclerosis (Nandini *et al.*, 2007), rheumatism (Vyas-Amit *et al.*, 2007), appetizer (Max, 2007) and contain antioxidant activity (Birjees Bukhar *et al.*, 2008).

In spite of great utility and importance as spice, leafy vegetable, medicinal and cosmetic value, a little attention has been paid to evolve suitable package of practices for profitable cultivation of fenugreek. The production of fenugreek as vegetable and/or seed purpose can be increased remarkable using phytohormone like Gibberellins (GAs).

A phytohormone is an organic substance synthesized in defined organs of the plant that can be translocated to other sites, where it triggers specific biochemical, physiological, and morphological responses. Research findings showed that growth regulators also play an important role in increasing the growth and productivity of many crops. The role of plant growth regulators in enhancing the production and quality of crops has long been recognized and now this low cost technology has emerged as a boon for enhancing the production at an unprecedented rate. Plant hormones play important role as the small quantities, regulate the various physiological processes and balance the source and sink thereby increase the productivity (Meena *et al*, 2014).

Gibberellins (GAs) are a large group of important diterpenoid acids among commercial phytohormones (Martin *et al.* 2000). Gibberellins are tetracyclic diterpenoid acids those are involved in a number of developmental and physiological processes in plants (Crozier *et al.* 2000). These processes include seed germination, seedling emergence, stem and leaf growth, floral induction and flower and fruit growth (King and Evans, 2003; Sponsel, 2003). Gibberellins are also implicated in promotion of root growth, root hair abundance, and inhibition of floral bud differentiation in woody angiosperms, regulation of vegetative and reproductive bud dormancy and delay of senescence in many organs of a range of plant species (Reinoso *et al.*, 2002).

Gibberellins (GA<sub>3</sub>) is a type of plant growth substances, which is stimulating cell division and cell elongation and other regulatory function, it has been used as standard in bioassay systems (Arteca, 1996). Gibberellic acid (GA<sub>3</sub>) is a phytohormone that is needed in small quantities at low concentration to accelerate plant growth and development. So, favorable condition may be induced by applying growth regulator exogenously in proper concentration at a proper time in a specific crop by GA<sub>3</sub>. Gibberellic acid is such a plant growth regulator, which can manipulate a variety of growth and development phenomena in various crops. GA<sub>3</sub> enhances growth activities to plant, stimulates stem elongation (Deotale *et al.*, 1998; Abd, 1997; Lee, 1990), and increases dry weight and yield (Deotale *et al.*, 1998; Abd, 1997; Lee, 1990).

*al.*, 1998 and Maske *et al.*, 1998). Gibberellins (GA<sub>3</sub>) have been used in increasing stalk length and vegetative growth, flower initiation, increasing fruit size, hastening maturity and improving fruit quality in many crops. Gibberellins play an important role in enhancing the growth and flowering in fenugreek (Pariari *et al.*, 2007). GA<sub>3</sub> play an important role in enhancing the growth regulator treatments – gibberellins (Badge *et al.*, 1993). Exogenous growth regulator treatments – gibberellins (usually gibberellic acid; GA<sub>3</sub>) have been shown to break dormancy in many seed species (Karam and Al-Salem, 2001).

Considering the numerous effects of gibberellins, it seems logical that it can be used in commercial applications for fenugreek production. Keeping the above facts in mind the present experiment entitled 'Effect of gibberellic acid on morphology, vegetative growth and seed yield of fenugreek (*Trigonella foenum-graecum* L.)' was carried out with the following objectives:

- 1. To investigate the influence of GA<sub>3</sub> on the growth and morphology of fenugreek
- 2. To find out the suitable dose of  $GA_3$  for higher seed yield of fenugreek

#### **CHAPTER II**

#### **REVIEW OF LITERATURE**

The present study was, therefore, conducted with suggested concentrations of  $GA_3$  as foliar spray to determine the effective concentrations promoting growth, yield and quality in commercial cultivation of fenugreek. The relevant available literature on fenugreek and other crops on various aspect related to present investigation has been reviewed below.

#### 2.1 Effect of GA<sub>3</sub>

Kumar *et al.* (2018) conducted an experiment to study the effect of gibberellic acid on growth and seed yield of coriander (*Coriandr umSativum* L.) cv. Hisar Sugandh and Hisar Bhoomit. In the present experiment, gibberellic acid concentration 50 ppm was used at three different stages of crop growth (seed soaking, spray at leaf stage and spray at 50% flowering). Gibberellic acid was sprayed in eight treatment combinations of three stages. Gibberellic acid improved the growth, yield of coriander seeds. Seed soaking + spray at leaf stage + spray at 50% flowering stage was the right combination for gibberellic acid application to improve the growth and yield of coriander. In case of spray at two stage, (seed soaking + spray at leaf stage) was the right combination to improve the biological yield, whereas, (spray at leaf stage + spray at 50% flowering) was the right combination to improve the seed yield. With the combination of Seed soaking + Spray at leaf stage + Spray at 50% flowering, the variety Hisar Sugandh found better for seed yield.

Faysal *et al.* (2017) carried out a study using pots (capacity, 4kg soil/pot) in the glasshouse and different concentrations of gibberellic acid (0, 25, 50 and 100) ppm and different levels of superphosphate (0.25, 0.50 and 100) gm/kg: soil/Pot. The results could be summarized that the treatments by gebberllic acid (GA<sub>3</sub>) alone showed significant increase in absolute growth, biomass, chlorophyll content, protein percentage and medical compounds. The interaction between GA<sub>3</sub> and

phosphate fertilizer showing the best results in all growth characters for all plants in this experiment, specially the treatment with 50 ppm of  $GA_3$  with 0.50 gm/pot and 1.0 gm/pot of superphosphate fertilizer gave the highest values of studied compared with control treatment.

Akand *et al.* (2015) conducted an experiment on tomato crop at Sher-e- Bangla Agricultural University, Dhaka, Bangladesh. The experiment consisted three concentration of  $GA_3$  i.e. 75ppm, 100ppm and 125 ppm. Among the concentration of  $GA_3$  they found highest yield (92.99 t/ha) with  $GA_3$  @ 125 ppm where as the G0 (no  $GA_3$ ) gave lowest yield (60.46 t/ha).

Vandana *et al.* (2014) conducted an experiment on Sweet Pepper cultivar "Indra" under green house confined that maximum height (30.15 cm) with GA<sub>3</sub> @ 50 ppm and maximum number of branches (5.52) with etheral @ 100 ppm. Maximum yield/plant (1.84kg) and yield/ha (244.65 q/ha) recorded with GA<sub>3</sub> @ 50 ppm.

Netam *et al.* (2014) observed the effect of PGR in Brinjal var. Brinjal-3112 at SHIATS, UP. They observed highest number of leaves, plant height, fresh and dry weight of fruit with  $GA_3 @ 50$  ppm. Highest TSS, nitrate reductase activity was recorded by treatment combination of  $GA_3 @ 10$  ppm, NAA @ 20 ppm. They concluded that the combined application of 1 ppm respectively had significantly on plant growth, flowering, quality and potential.

Moniruzzaman *et al.* (2014) conducted an experiment on brinjal having six PGR *Viz.*, GA<sub>3</sub> 30, 40, 50 ppm and NAA @ 20, 40, 60 ppm respectively and two varieties *Viz.*, "BARI Begun-5" and "BARI Begun-10 during rabi season for determine suitable dose of PGR for brinjal production. The variety "BARI Begun-5" was earlier to 100% flowering which took 44 days after transplanting which out yielded BARI Bgun-10. NAA @ 40 ppm coupled with BARI Begun-5 gave the highest fruit yield 49.73 t/ha.

Kumar *et al.* (2014) conducted an experiment on tomato crop at SHIATS, Allahabad, UP. The experiment consisted of one tomato variety "Golden" and five levels of  $GA_3 i.e.$  (10, 20, 30, 40 and 50 ppm). The highest plant height (38.17 cm) at 20 DAT, number of leaves (39.51) and fresh fruit weight was found 1.10 kg. Highest yield were estimated for  $GA_3$  @ 50 ppm followed by  $GA_3$  @ 40 ppm.

Krishnaveni *et al.* (2014) carried out an experiment to find out the effect of pinching and plant growth regulators on growth and flowering of fenugreek cv. APHU Methi-1. The treatments consisted of pinching *viz.*, no pinching (P<sub>0</sub>), single pinching at 25 DAS (P<sub>1</sub>), single pinching at 45 DAS (P<sub>2</sub>), double pinching at 25 and 45 DAS (P<sub>3</sub>) and plant growth regulators *viz.*, control (water spray) (G<sub>0</sub>), 50 ppm GA<sub>3</sub> (G<sub>1</sub>), 75 ppm GA<sub>3</sub> (G<sub>2</sub>), 50 ppm NAA (G<sub>3</sub>) and 75 ppm NAA (G<sub>4</sub>). Among the growth regulators, foliar spraying of GA<sub>3</sub> 50 ppm (G<sub>1</sub>) thrice (25, 45 and 65 DAS) resulted in best performance of the parameters like plant height, number of branches, fresh weight, dry weight and number of flowersper plant. Early flower initiation was observed with application of GA<sub>3</sub> 75 ppm (G<sub>2</sub>). Among the interactions between pinching and plant growth regulators, the treatment combination of no pinching with application of GA<sub>3</sub> 50 ppm (P<sub>0</sub>G<sub>1</sub>) resulted in maximum plant height. Maximum number of branches and number of flowers were recorded with single pinching at 25 DAS and application of GA<sub>3</sub> 50 ppm (P<sub>1</sub>G<sub>1</sub>).

Kazemi *et al.* (2014) investigated the effect of 2 levels of  $GA_3$  (10<sup>-4</sup> and 10<sup>-8</sup> mm) and 2 levels of potassium nitrate (6 and 8 mm) spray on growth, leaf NPK - content, University, karaj, Iran. With regard to fruit quality, the application of  $GA_3$  at 10<sup>-8</sup> mm and potassium nitate at 8mm increased fruit lycopene content and TSS. They concluded that  $GA_3$  was suitable for increasing vegetative growth and reproductive characteristics of tomato.

Danesh-Talab et al. (2014) carried out an experiment for evaluation of growth, morpho-physiological properties in phytochemical and fenugreek (Trigonellafoenum- graecum L.) under application of plant growth regulators (PGRs). The experiment consist of 13 treatments; giberrellic acid (GA<sub>3</sub>) and naphthalene acetic acid (NAA) each at 25 and 50 ppm by either a pre-plant soaking, a spraying at 20 days after planting, and a combination of pre-plant soaking plus a spraying at 20 days after planting along with control (distilled water application). Application of PGRs (GA<sub>3</sub> and NAA 50 ppm) through combination of pre-plant soaking plus a spraying significantly increased shoot dry weight, 1000-seeds weight, number of seeds per pod, content of seed trigonelline, leaf area per plant (p.0.01), and also, plant height, stem diameter, number of pods per plant, content of seed mucilage, and root, stem, leaf and pod dry weight (p.0.05). Of course, application of PGRs had no significant effect on the amount of SPAD value and number of leaves per plant.

Arora *et al.* (2014) found in pant C-1 variety of chilli at GBPAU, Pantnagar, NAA @ 45 ppm superior to all other treatments in respect of plant growth and flowering characters, while, among methods of application, seedling root dip for 30 minutes alone with double spray at flower bud initiation stage and 20 days later to it NAA @ 45 ppm promoted fruit set and influencing the percentage (68.60%) of short styled flowers in chilli cv. Pant C-1.

Tuan and Chung–Ruey (2013) observed the effects of gibberellic acid and 2,4dichlorophenoxy acetic acid((2,4-D) on flower number, fruit growth and fruit quality of wax apple. GA<sub>3</sub> and 2,4-D were applied at small bud and petal fall stage. Results indicated that spraying with 10 ppm GA<sub>3</sub> had the best results in number of flower. GA<sub>3</sub> spray at 30 ppm gave the faster rate of fruit growth than the other treatments. Fruit set, fruit size as well as fruit weight markedly improved by spraying 30 ppm GA<sub>3</sub>, followed by 10 ppm GA<sub>3</sub> compared to untreated control. Spray of GA<sub>3</sub> at 30 ppm was the most effective and increased total soluble solids, reduced titratableacidity and fruit drop. On the other hand, it was noticed that 10 ppm 2,4-D application also enhanced the fruit growth rate, improved physiological and biochemical characters of fruit compared to untreated control. It was concluded that both GA<sub>3</sub> and 2,4-D spray have positive effects on fruit development, reduced fruit drop, fruit crack and improved fruit quality of wax apple under field conditions.

Shahid *et al.* (2013) observed that performance of okra plants treated with individual PGR was better than the untreated plants. The number of leaves and plant highest was higher in plants when sprayed with GA<sub>3</sub> and NAA @ 200 and 100 ppm, respectively. Their results were signify the role of GA<sub>3</sub> and NAA in okra pod production for fresh consumption as well as for seed yield.

Jagtap et al. (2013) carried out the present study, to observe the influence of Vermiwash (20%)acid (50)and Gibberellic fenugreek ppm) on (Trigonellafoenum-graecum L.) var. early bunching during seed germination by using Petri-plate method. Distilled water was considered as control. GA treatment remarkably enhanced shoot length while vermiwash treatment showed upper hand in root length. Vermiwash and GA treatments significantly increased amount of total carbohydrates, soluble proteins and activities of enzymes like amylase, catalase and protease. The study revealed that vermiwash and GA exhibit superiority in germination and growth process and significantly improve phytochemical values.

Ayyub *et al.* (2013) found that exogenous application of  $GA_3$  hastens the vegetative and reproductive growth of growth. The foliar application of  $GA_3$  (100 mg kg<sup>-1</sup>) was performed after 3 weeks from sowing while next there applications with regular interval of one weak. It was found that application at different growth stages of okra predominantly boosted the stem elongation, number of leaves, number of pods per plant, seeds per pod, seed weight and seed yield.

Reddy and Prasad (2012) studied the effects of plant growth regulators on fruit characters and yield in pomegranate cv. Ganesh. Nine treatments with three growth regulators, viz., NAA at 20, 30 and 40 ppm; 2,4-D at 20, 30 and 40 ppm, GA<sub>3</sub> at 25, 50 and 75 ppm and control (water spray) were sprayed three times starting at full bloom and, subsequently, at 45 and 90 days after fruit set. Results revealed that application of 2 4-D at 40 ppm gave significantly high fruit size in length, breadth and volume and higher fruit weight (262.23g), higher aril percent, maximum number of fruits (64.00) which resulted in highest fruit yield of 16.78 kg/plant, as against 7.41 kg in the control.

Kumar *et al.* (2012) reported that the influence of GA<sub>3</sub>, CCC and triacontanol on picking time and yield of strawberry cv. Sweet Charlie, revealed that plants treated with GA<sub>3</sub> 75 ppm showed the highest fruit yield in  $4^{\text{th}}$  picking (59.48 gram per plant ) was recorded.

Jamal *et al.* (2012) reported that the application of GA<sub>3</sub> at 50, 75 and 100 ppm on strawberry, maximum number of flowers (28.7), number of fruits (25.9/ plant), fruit weight (13.2g) and yield (336.6 gram per plant ) was obtained with 75 ppm GA<sub>3</sub> application, whereas the minimum was recorded in control.

Desai *et al.* (2012) conducted an experiment on tomato variety GT-3 (Gujarat tomato-3) at JAU, Junagarh, India. They found maximum fruit length (7.57 cm), girth (6.47 cm) and pulp seed ratio (12.93) with GA<sub>3</sub> @ 75 ppm, whereas fruit weight (57 g), yield plant<sup>-1</sup> (2.47 kg) and yield ha<sup>-1</sup> (913.258 q/ha) found with NAA @ 75 ppm.

Syamal *et al.* (2010) reported that application of GA<sub>3</sub> at 100 and 150 ppm at 4 - leaf stage increased physical characters in terms of length, diameter and weight in papaya fruit.

Ouzounidou *et al.* (2010) investigated pre and post-harvest physiology and quality response of green pepper standard P. 13/0211003 - Agris on exogenous GA<sub>3</sub> (100

mm), Cycocel (100 mg/l) and Ethaphon (100 mg/l) applied as foliar sprays at TEIT, sindos, Greece. GA<sub>3</sub> @ 100 mm was effective in promoting flowering and better for vegetative charateristics. The Brix content and the 'maturity index' were depressed after prohexadione - calcium, Cycocel and Ethephon application.

Idrees *et al.* (2010) applied two well known growth regulators, Triacontonol (TRIA) and GA<sub>3</sub> on coriander at AMU, Aligarh, India. Among the treatments, a combined foliar spray of  $10^{-6}$  T +  $10^{-6}$  G on coriander plant was highly effective for productivity with increased essential oil content and it promotes the physiological and biochemical parameters like total chlorophyll, carotenoid, leaf nitrogen, leaf phosphorus content, nitrate reductage activity, including essential oil content ant yield characteristics.

Gelmesa *et al.* (2010) conducted an experiment at Mekassa Agricultural Research Center, Ethiopia on tomato. The experiment consisted of two tomato varieties one for processing (Roma VF) and one for fresh market (Fetan), three levels of 2,4-D (0, 5, 10 mg  $1^{-1}$ ) and 4 levels of GA<sub>3</sub> (0, 10, 15 and 20 mg  $1^{-1}$ ) were applied. They found increase in fruit length from 5.44 to 6.72 cm at 10 mg  $1^{-1}$  2,4-D combined with 10 mg  $1^{-1}$  GA<sub>3</sub>. The marketable fruit yield of "Rome-VF was obtained 69.50 t ha<sup>-1</sup> with 10 mg  $1^{-1}$  GA<sub>3</sub> followed by 67.92 t ha<sup>-1</sup> with 15 mg  $1^{-1}$  GA<sub>3</sub>. For *cv*. "Fetan", marketable yield obtained 74.39 t ha<sup>-1</sup> yield with 10+15 mg  $1^{-1}$  GA<sub>3</sub> followed by 74.20 t ha<sup>-1</sup> yield with 5 mg  $1^{-1}$  2,4-D. the results indicated that PGRs are improve fruit yield.

Roussos *et al.* (2009) treated strawberry cv. Camarosa with different plants growth stimulators and reported that application of  $GA_3$  + auxin significantly increased marketable yield.

Perez *et al.* (2009) reported that the exogenous application of  $GA_3$  at 20 ppm resulted maximum number of inflorescences and flowers in strawberry cv. Chandler.

Canli and Orhan (2009) observed the effects of preharvestbenzyladenine (BA) and BA plus gibberellins application on fruit quality of "Alayank" apricot. BA (50, 100 and 150 ppm) and BA plus gibberellic acid (12.5, 25 and 50 ppm) were applied at the beginning of pit hardening stage. When fruit reached their maturity, sample were harvested and evaluated in term of: weight, size, firmness, soluble solids content, acidity and pH. Fruit treated with BA were heavier and larger than fruit not treated, and there were significantly difference in fruit size with in the BA treated fruit. The heaviest and largest fruit were obtained from 100 to 150 ppm BA concentration. BA plus gibberellins treatment did not affect fruit size. Application of 100 ppm BA and 25 ppm BA plus gibberellins increase fruit firmness. At harvest, SSC, pH and acidity were unaffected by the application. The result obtained from the study showed the practical benefit of a single application of BA at the end of pit hardening for improving apricot quality. Fruit treated with the optimum dose of BA (100 ppm) were larger and firmer than the untreated fruit.

Sharma and Singh (2008) studied the effect of growth regulators GA<sub>3</sub> 10 and 20 ppm, BA 5 and 10 ppm, promalin 250 and 500 ppm, 10 ppm, GA<sub>3</sub> + 5 ppm BA, 20 ppm GA<sub>3</sub> + 500 ppm promalin, 10 ppm GA<sub>3</sub> + 250 ppm promalin, 20 ppm GA<sub>3</sub> + 500 ppm promalin and control (no spray) were applied either once at full bloom or twice at full bloom and petal fall stage on Baggugosha pear trees. They observed that combined treatment of 20 ppm, GA<sub>3</sub> + 10 ppm GA<sub>3</sub> + 5 ppm BA and 10 ppm GA<sub>3</sub> + 250 ppm promalin when applied as single spray at full bloom increased fruit set, fruit retention, yield efficiency and fruit quality. All the treatments of growth regulators significantly increased the fruit set as compared to control, however, the highest increase was achieved with the application of 20 ppm GA<sub>3</sub> + 10 ppm BA (21.3%), followed by the treatments of 10 ppm GA<sub>3</sub> + 250 ppm Promalin (20.8%) and 10 ppm BA (20.7%) in decreasing order. Repeat application of growth regulators at petal fall stage however, did not exerted as additional.

Patil *et al.* (2008) concluded that seed treatment with  $GA_3$  and MH in okra cultivars "ParbhaniKranti" at PDKV Akola in their experiment. Seeds were soaked for 24 hours and sown directly in field at 45×30 cm spacing. Germination and vegetative characters with  $GA_3$  @ 50 ppm concentration exhibit statistically maximum value amongst all other treatments followed by 80 ppm MH.

Akter *et al.* (2007) conducted an experiment in pot house at the Bangladesh Institute of Nuclear Agriculture (BINA), Mymensingh during to evaluate the effects of Gibberellic Acid (GA<sub>3</sub>) on growth, and yield of mustard var. Binasarisha-3. Four concentrations *viz.*, 0, 25, 50 and 75 ppm of GA<sub>3</sub> were sprayed on canopy at 30 days after sowing. The results showed that different levels of GA<sub>3</sub> significantly influenced the plant height, number of fertile siliqua/plant, number of seeds/siliqua, number of flowers/plant, setting of siliqua/plant (%), and harvest index. Results revealed that GA<sub>3</sub> at 50 ppm significantly increased plant height, number of flowers/plant, setting of siliqua/plant (%), dry matter yield, number of seeds/siliqua, and harvest index, while the number of flowers/plant was significantly increased with the application of 75 ppm GA<sub>3</sub>. The highest seed yield/plant was recorded from the application of 50 ppm GA<sub>3</sub> at optimum harvest date. The seed yield/plant was positively correlated with plant height, number of seeds/siliqua, number of seeds/siliqua, number of fertile siliqua/plant.

Akter *et al.* (2007) conducted an experiment in net house in Mustard at Bangladesh Institute of Nuclear Agriculture (BINA) and evaluate the effects of  $GA_3$  on growth and yield mustard variety Binasarisha-3. They observed the highest seed yield/plot with application of  $GA_3$  @ 50 ppm. While the number of flowers plant<sup>-1</sup> was significantly increased with the application of 75 ppm  $GA_3$ .

Webster *et al.*, (2006) reported that the yield of sweet cherry could be improved by foliar sprays of gibberellic acid (GA<sub>3</sub>) or aminoethoxy vinyl glycine (AVG) applied post blossoming stage.

Tripathi and Shukla (2006) evaluated the effect of NAA, GA<sub>3</sub>, CCC and BA on growth, yield and quality of strawberry cv. Chandler. Growth regulators were sprayed at different concentration on the plant before flower bud initiation stage. Plants treated with GA<sub>3</sub> at 100 ppm concentration produced maximum length (3.09) and weight of berries (8.28 g).

Singh and Singh (2006) applied the growth regulators like GA<sub>3</sub> at 50 ppm and 100 ppm, NAA at 50 and 100 ppm and Benzyladenin (BA) at 50 and 100 ppm on strawberry cv. Sweet Charlie. Plant treated with GA<sub>3</sub> at 100 ppm showed the earliest flowering (116.50 days), produced the maximum number of flower per trusses, fruit set, better yield and yield attributes characters.

Lenahan *et al.*, (2006) reported that two applications of  $GA_3$  at 50 ppm, and 100 mg/l increased the soluble solids by 12 % firmness by 15 - 20 % and weight by 7 % to 14 % in sweet cherry cv.Bing.

EL-Keltawi *et al.* (2000) assessed different methods of GA application and found that two supplemental sprays in addition to the initial fruit soaking increased vegetative growth and yield of cumin compared to soaking alone and control.

Verma *et al.*, (2005) reported that a significant increase in the yield was obtained with the application of 200 g N / tree in winter along with 100 mg GA<sub>3</sub>/L in autumn in plum cv. Titron.

Panwar *et al.*, (2005) observed that pre-harvest application of  $GA_3$  at 75 ppm is very effective to increased yield in pomegranate cv. Mridula.

Natesh *et al.* (2005) conducted an experiment on chilli variety "Byagikaddi" at University of Agriculture Sciences, Dharwad and confined that application of growth regulators at flowering stage increased the growth and seed yied of chilli. Among them, GA<sub>3</sub> @ 100 ppm spray at flowering stage recorded higher fruit and seed yield followed by GA<sub>3</sub> @ 50 ppm and NAA @ 20 ppm, indicating their utility in enhancing seed production of chilli.

Sharma and Ananda, (2004) reported that application of  $GA_3$  at 10 ppm and NAA at 5 ppm gave the best quality fruits in terms of firmness, total soluble solids and total sugar in apple cv. Starking Delicious.

Rahman *et al.* (2004) conducted an experiment was conducted to study the effect of plant growth regulators and their time of spray on morphology, yield and yield contributing characters of soybean. Sprayed three times ( $T_1$  = spray at 15 DAS,  $T_2$ = spray at 30 DAS and  $T_3$  = spray at 45 DAS) with two concentrations (100 and 200 ppm) of gibberellic acid (GA<sub>3</sub>) and maleic hydrazide (MH).  $T_2$  followed by  $T_3$ produced the tallest plant with the highest number of branches, leaves, flowers, pods per plant, number of seeds per pod, seed yield per plant, 100-seed weight and seed yield (t ha<sup>-1</sup>).  $T_1$  produced the least of them. GA<sub>3</sub> was more effective than MH. GA<sub>3</sub> at 100 ppm followed by GA<sub>3</sub> at 200 ppm produced the highest number of branches, leaves, flowers, pods per plant, number of seeds per pod, seed yield per plant, 100-seed weight and seed yield (t ha<sup>-1</sup>) while 200 ppm MH was least effective to produce them. The present study clearly shows that almost all the plants treated with growth regulators performed better than control. However, interaction effect indicated that 100 ppm GA<sub>3</sub> treated plants sprayed at 30 DAS ( $T_2C_3$ ) showed the best performance.

Gadal *et al.* (2003) studied the correlation between capsanthin content and other traits of *Capsicum annum* was studied in 36 genotypes grown in Bangalore, Karnataka, India during the *kharif* season of 2000. They found phenotypic and genotypic levels, Ascorbic acid content (red chilli) had a positive correlation with capsanthin content. The positive association of plant spread, number of fruits per

plant, fruit length, fruit yield and ascorbic acid content (green chilli) with capsanthin content was mainly due to indirect effects through ascorbic acid (red). Fruit rot was negatively correlated with capsanthin content due to its indirect effect through ascorbic acid (red). Seed weight showed direct and indirect positive correlation with capsanthin content.

Verma (2002) conducted and experiment and observed that 50 ppm GA<sub>3</sub> through soaking+spraying resulted in increased plant growth and yield parameters of coriander.

Singh *et al.* (2002) reported in onion crop that the growth regulators at 10 and 50 ppm significantly enhanced growth and yield. The higher concentration (100 ppm) resulted in the substantial reduction in all parameters. The plants treated with  $GA_3$  @10 ppm recorded the greatest plant height (44.40 cm), number of leaves per plant, bulb diameters (4.36 cm) and bulb yield (120.69 q/ha).

Qayum *et al.*, (2002) reported that preharvest application of  $GA_3$  at 30 ppm improved fruit length, diameter, shape, weight, red colouration, TSS, acidity and TSS / acid ratio in apple cv. Red Delicious.

Paroussi *et al.* (2002) studied the effect of gibberellic acid (GA<sub>3</sub>) on the flowering characteristics and yield of three strawberry cultivars, Camarosa, Laguna and Seascape, and they obtained that GA<sub>3</sub> at 50 ppm resulted in early inflorescence, accelerated flowering, earlier fruit setting and maturation in Seascape.

Ozguven and Yilmaz (2002) studied that the application of  $GA_3$  at 5, 10 and 20 ppm in strawberry cv. Camarosa resulted in early flowering with increasing  $GA_3$  doses and the highest yield was obtained using 5 and 10 ppm of  $GA_3$ .

Bhosle *et al.* (2002) found in tomato that the number of flowers per cluster, fruit weight and marketable yield increased with increasing rates of the plant growth regulators. Treatment with  $GA_3 @ 30$  ppm resulted in the tallest plants, whereas

treatment with 25 ppm 4-CPA and 45 ppm GA<sub>3</sub> resulted in the highest number of primary branches of tomato cultivars Dhanashree (4.16) and Rajashree (5.38), respectively. The highest marketable yield of Dhanashree and Rajashree resulted from treatment with 4-CPA @ 75 ppm.

Balraj *et al.* (2002) found in chilli that  $GA_3 @ 20$  ppm was the best treatment for improving plant height and number of branches, while NAA @ 20 ppm was best for improving yield. Application of plant growth regulators at both 35 and 50 DAT was the most efficient for improving the growth and yield of the plants. Yield was highest when NAA @ 20 ppm was applied at 35 and 50 DAT.

Willemsen (2000) observed that Gibberellic acid (Pro-Gibb 4%L) applied 3 weeks before harvest delayed maturity from 3 to 7 days in cherries and gave larger fruit.

Shankaranarayana *et al.* (2000) reported in a field experiment during *kharif* 1994/95, 1995/96 and 1996/97 at Chintamani, Karnataka, India, groundnuts *cv.* K-134 were intercropped with Pigeon peas [*Cajanuscajan*] *cv.* TTB-7, sunflowers *cv.* KBSH-1, soyabeans cv. KHSB-2 or chilli[*Capsicum annum*] *cv.*PusaJwala. Groundnut yield was highest when sole cropped. Groundnut equivalent yield, land equivalent ratio, income equivalent ratio and returns in the intercrops were greatest with groundnuts + pigeon peas and groundnuts + chillies.

Kumar and Ray (2000) found that foliar application of  $GA_3$  (50 and 100 ppm), IBA (5 and 10ppm) and NAA (100 and 200 ppm) significantly increased curd circumference and curd yield but  $GA_3$  at both levels produced maximum and significantly higher plant height, curd circumference and curd yield in cauliflower.

Geetha *et al.* (2000) carried out an experiment and obtained highest seed weight per plant, seed weight per hectare and test weight in China aster after foliar application of 200 ppm GA<sub>3</sub>.

Bassel *et al.*, (2000) reported that when  $GA_3$  applied at the concentration of 100 ppm, at petal fall stage, significantly increased the fruit yield in 'LeConte' pear.

EL-Keltawi (2000) assessed different methods of GA application and found that two supplemental sprays in addition to the initial fruit soaking increased vegetative growth and yield of cumin compared to soaking alone and control.

Arora *et al.* (2000) conducted a laboratory study to evaluate the effect of GA<sub>3</sub> treatment on the shelf-life of chilli*cv*.PusaJwala. Chilli fruits were treated with 0, 50, 100, and 200 ppm GA<sub>3</sub> for 10 minutes and air-dried before packing. Data on physiological loss in weight (PLW), fruit decay loss, total chlorophyll and vitamin C content were recorded at 5-day-intervals until day 25. PLW increased with increasing period of storage in all treatments, with GA<sub>3</sub> at 200 ppm exhibiting the lowest PLW (20.8% on the 25th day of storage, compared with 33.4% in the control). Decay loss increased with increasing period of storage in all treatments. No decay loss was observed on the 5th day of storage, but the highest decay loss on the 25th day of storage was observed in the control (12.7%) compared with GA<sub>3</sub>-treated fruits. Total chlorophyll content on the 25<sup>th</sup> day of storage in all treatments; the highest chlorophyll content on the 25<sup>th</sup> day of storage (1.6 mg/100g) was recorded with GA<sub>3</sub> at 200 ppm. Ascorbic acid content increased with increasing period of storage, the highest (165 mg/100g) being observed with GA<sub>3</sub> at 100 and 200 ppm on the 25<sup>th</sup> day of storage.

Singh *et al.* (1999) reported from an experiment that increase in number of fruits per plant and seed yield of okra [*Abelmoschusesculentus* (L.) Moench] with foliar application of GA<sub>3</sub> (20, 30 and 40ppm).

Bhople *et al.*, (1999) conducted an experiment and found that foliar application of triacontanol (2.5, 5.0, 7.5 and 10.0 ppm), NAA (25, 50 and 75 ppm) and GA<sub>3</sub> (25, 50, 75 ppm) significantly increased the yield attributes and seed production of onion but the highest values were obtained with 75 ppm GA<sub>3</sub>.

Belakbir *et al.* (1998) test the effectiveness of different bioregulators in enhancing bell pepper yield and quality at SCRI, Scotland. The commercial bio regulators CCC, NAA, GA<sub>3</sub> and biozyme were sprayed at flower initiation followed by two additional applications at 30 day intervals. Treatment with NAA produced highly marketable fruits. GA<sub>3</sub> increase Ascordic acid and Citric acid concentration and Biozyme increased TSS, carotenoid, lycopene, sucrose, fructose concentration.

Singh and Sharma (1996) conducted a field experiment and obtained the highest yield attributes and yield of cowpea cv. ArkaGarima with foliar application of 40 ppm GA<sub>3</sub>.

Khan (1996) conducted an experiment and found that in case of mustard cv. T-59 application of 50 pM GA<sub>3</sub> enhanced plant height, test weight, number of pods and seed yield.

Paspatis (1995) carried out an experiment and reported that there was significant increase in yield attributes and yield of celery by the application of GA<sub>3</sub> combined with nitrogenous fertilizer.

#### **CHAPTER III**

#### MATERIALS AND METHODS

The experiment was conducted at theSher-e-Bangla Agricultural University farm, Dhaka, Bangladesh during the period from November 2017 to March 2018 to study the effect of gibberellic acid (GA<sub>3</sub>) on morphology, vegetative growth and seed yield of fenugreek (*Trigonellafoenum-graecum* L.). The details of the materials and methods have been presented below:

#### **3.1 Experimental location**

The present piece of research work was conducted in the experimental field of Sher-e-Bangla Agricultural University, Sher-e-Bangla Nagar, Dhaka. The location of the site is90°33′ E longitude and 23°77′ N latitude with an elevation of 8.2 m from sea level. Location of the experimental site presented in Appendix I.

#### 3.2 Soil

The soil of the experimental area belongs to the Modhupur Tract (UNDP, 1988) under AEZ No. 28 and was dark grey terrace soil. The selected plot was medium high land and the soil series was Tejgaon (FAO, 1988). The characteristics of the soil under the experimental plot were analyzed in the Soil Testing Laboratory, SRDI, Khamarbari, Dhaka. The details of morphological and chemical properties of initial soil of the experiment plot were presented in Appendix II.

#### 3.3 Climate

The climate of experimental site was subtropical, characterized by three distinct seasons, the winter from November to February and the pre-monsoon period or hot season from March to April and the monsoon period from May to October (Edris*et al.*, 1979). Details on the meteorological data of air temperature, relative humidity, rainfall and sunshine hour during the period of the experiment was

collected from the Weather Station of Bangladesh, Sher-e-Bangla Nagar, presented in Appendix III.

#### 3.4 Test crop and variety

High yielding variety of fenugreek (cv. BARI Methi 1) developed by the Bangladesh Agricultural Research Institute (BARI), Joydebpur, Gazipur was used as experimental material. The seed was collected from Regional Spices Research Centre, BARI, Joydebpur, Gazipur.

#### 3.5 Experimental details

#### 3.5.1 Treatments

The experiment comprised of 7 GA<sub>3</sub> concentrationsas follows:

- 1.  $T_1 = 0$  ppm GA<sub>3</sub> (Tap water spray)
- 2.  $T_2 = 25 \text{ ppm GA}_3$
- 3.  $T_3 = 50 \text{ ppm GA}_3$
- 4.  $T_4 = 75 \text{ ppm GA}_3$
- 5.  $T_5 = 100 \text{ ppm GA}_3$
- 6.  $T_6 = 125 \text{ ppm GA}_3$
- **7.**  $T_7 = 150 \text{ ppm GA}_3$

#### **3.5.2 Experimental design and layout**

The experiment was laid out in Randomized Complete Block Design (RCBD) with three replications. The layout of the experiment was prepared for distributing the concentration of growth regulators including control. The seven (7) treatments of the experiment were assigned at random into 21 plots. The size of each unit plot was 3 m × 1 m (= 3 m<sup>2</sup>). The distance between blocks and plots were 0.5 m and 0.5 m respectively. The layout of the experiment field is presented in Appendix IV.

#### 3.6 Preparation of the field

The plot selected for the experiment was opened in the last week of November, 2017 with a power tiller, and was exposed to the sun for a few days, after, which the land was harrowed, ploughed and cross-ploughed several times followed by laddering to obtain a good tilth. Weeds and stubble were removed and finally obtained a desirable tilth of soil for sowing. The land operation was completed on 1<sup>st</sup>December 2017. The individual plots were made by making ridges (20 cm high) around each plot to restrict lateral runoff of irrigation water.

#### 3.7 Fertilizers and manure application

Manures and fertilizers were applied at the following doses,KrishiProjukti Hat Boi, 2016

Manure and fertilizer	Doses ha <sup>-1</sup>
Cowdung	10 t
Urea	175 kg
TSP	175 kg
MoP	135 kg

One third (1/3) of whole amount of Urea and full amount of cowdung, TSP andMoP were applied at the time of final land preparation. The remaining urea was top dressed in two equal installments- at 25 days after sowing (DAS) and 50 DAS respectively.

#### **3.8Sowing of seeds**

Fenugreek seeds were soaked in water for 6 hours to enhance germination. Seeds were also treated with Bavistin at the rate of 2 g per kg of seeds before sowing. The seeds were sown in rows made as per treatment continuously by hand @ 15 kg/ha (Anon., 2010). To allow uniform sowing in rows seeds were mixed with some loose soil (about four to five times of weight of seeds). The seeds were covered with good pulverized soil just after sowing and gently pressed by hands.

The sowing was done on November 25, 2014 with slight watering just to supply sufficient moisture needed for quick germination. Seedlings of the plots were thinned later to maintain 10 cm intra spacing (plant to plant distance) 25 days after sowing (DAS).

#### 3.9Spray of GA<sub>3</sub>

GA<sub>3</sub>at different concentrationsas per treatment were sprayed to the crops at 25, 45 and 60 days after sowing (DAS).

#### 3.10 Intercultural operations

The desired population density was maintained by thinning plants 20 DAS. Irrigation, mulching, weeding and plant protection measures etc. were performed for better crop establishment and proper plant growth.

#### 3.10.1 Weeding

The field was kept free by hand weeding. First weeding was done after 2 days after sowing (DAS). Plant thinning was also done at the time of weeding. Second and third weeding was done after 35 and 50 DAS, respectively.

### 3.10.2 Irrigation

For good germination water was given to the plots every two days by water can with fine mashed nozzle till germination. Then three irrigations were given at 30, 60 and 90 days after sowing.

#### 3.11 Harvesting

Seeds were harvested on 8 March 2018 when pod colour changed into yellowish brown in colour (Anon., 2010). To avoid shattering of pods, harvesting of seed plant was cut to the base by sickles in the early morning. Then the stalks with seeds were dried in the sun. Seeds (grains) were separated by beating with sticks and cleaned by winnowing and dried properly (10% moisture of seed).

### 3.12 Data collection and recording

Five plants were selected randomly from each unit plot for recording data on crop parameters and the yield of grain and straw were taken plot wise. The following parameters were recorded during the study:

- 1. Number of plants m<sup>-2</sup>
- 2. Plant height (cm)
- 3. Number of leaves plant<sup>-1</sup>
- 4. SPAD value by SPAD meter
- 5. SPAD value by Spectophotometer
- 6. Days to first flowering
- 7. Days to 50% flowering
- 8. Days to reproductive days
- 9. Days to pod development
- 10. Productivity (kg/ha/days)
- 11. Days to maturity
- 12. Number of primary branches plant<sup>-1</sup>
- 13. Number of pods plant<sup>-1</sup>
- 14. Number of seeds pod<sup>-1</sup>
- 15. Number of seeds plant<sup>-1</sup>
- 16. Seed weight plant<sup>-1</sup> (g)
- 17. 1000 seed weight (g)
- 18. Pod length (cm)
- 19. Seed yield (kgha<sup>-1</sup>)
- 20. Straw yield (kg ha<sup>-1</sup>)
- 21. Biological yield (kgha<sup>-1</sup>)
- 22. Harvest index (%)

#### **3.13 Procedure of recording data**

#### 3.13.1 Number of plants m<sup>-2</sup>

Number of plants m<sup>-2</sup> was counted during data collection of fenugreek plant.

#### 3.13.2Plant height (cm)

The height of plant was recorded in centimeter (cm) at different days after sowing of crop duration. Data were recorded as the average of 5 plants selected at random from the inner rows of each plot. The height was measured from the ground level to the tip of the leaves. Data was taken at 30, 45, 60, 75, 90, 105 days after sowing (DAT) and at harvest.

#### 3.13.3 Number of leaves plant<sup>-1</sup>

Number of leaves plant-1 was counted five times at 15 days interval such as 35, 50, 65 and 80 DAS of fenugreek plants. Mean values of data were calculated and recorded.

#### 3.13.4 SPAD value by SPAD meter

SPAD value was measured at 50 days after sowing (DAS) with the help of SPAD-502 meter. The SPAD-502 meter is a hand-held device that is widely used for the rapid, accurate and non-destructive measurement of leaf chlorophyll concentrations. It has been employed extensively in both research and agricultural applications, with a range of different plant species. However, its utility has not been fully exploited in relation to the most intensively studied model organism for plant science research, Arabidopsis thaliana. Measurements with the SPAD-502 meter produce relative SPAD meter values that are proportional to the amount of chlorophyll present in the leaf. In order to convert these values into absolute units of chlorophyll concentration, calibration curves must be derived and utilized. Calibration equations for Arabidopsis that can be used to convert SPAD values into total chlorophyll per unit leaf area (nmol/cm(2);  $R(^2) = 0.9960$ ) or per unit fresh weight of leaf tissue (nmol/mg;  $R(^2) = 0.9809$ ) (Linget al., 2011)..

# 3.13.5 SPAD value by SPAD meter and Absorbance reading by Spectophotometer

Absorbance reading was measured at 50 days after sowing (DAS) with the help of Spectophotometer (Online, 2004). A spectrophotometer will direct light of a specific wavelength (from 650  $\eta$ m to 400  $\eta$ m) on the solution. This light is the incident light. The light that passes through the solution is the transmitted light.

The absorbance (A) of the solution is the log of the ratio of these two measures:

A (Absorbance or Optical Density) = log10 (Intensity of incident light / Intensity of transmitted light)

The spectrophotometer will calculate and display the absorbance. The absorbance, concentration of the solution follows from the Beer-Lambert equation:

 $\mathbf{A} = \mathbf{E} \times \mathbf{C} \times \mathbf{L}$ 

Where,

E (Molar Absorption) = absorbance of a 1 M solution of the substance measured through a 1-cm light path. This is a constant for the substance at a given wavelength.

C = concentration, in moles/liter.

Therefore, since L equals 1, C = A / E.

# **3.13.6 Chlorophyll Content Determination**

After took of absorbance reading was measured at 50 days and 65 days after sowing (DAS) with the help of Spectrophotometer (Online, 2004). A spectrophotometer will direct light of a specific wavelength (from 645  $\eta$ m and 663  $\eta$ m) on the solution.

The following calculations will be made to ascertain sample chlorophyll concentrations. Concentrations will be expressed on an area basis.

Chlorophyll a [milligrams/milliliter (mg mL<sup>-1</sup>)] = 12.7 A663 - 2.69 A645

Chlorophyll b (mg/mL) = 22.9 A645 - 4.68 A663; where: A645 = absorbance at a wavelength of 645 nm; A663 = absorbance at a wavelength of 663 nm.

Total Chlorophyll (mg/mL) = Chlorophyll a + Chlorophyll b.

Total Chlorophyll (mg) in original tissue sample = Total Chlorophyll (mg mL<sup>-1</sup>)  $\times$  final volume (mL).

Total Chlorophyll a (mg) in original tissue sample = Chlorophyll a (mg mL<sup>-1</sup>)  $\times$  final volume (mL).

Total Chlorophyll b (mg) in original tissue sample = Chlorophyll b (mg mL<sup>-1</sup>)  $\times$  final volume (mL).

To express on the basis of area, divide the amount of chlorophyll by the area  $(mm^2)$  in the tissue sample analyzed.

Area of a circle =  $\pi$  (radius<sup>2</sup>) = 3.1416(r<sup>2</sup>)

## **3.13.7 Days to first flowering**

Days to first (1<sup>st</sup>) flowering was recorded from the date of sowing to when 1<sup>st</sup> flower is appeared in the plant.

#### 3.13.8 Days to 50% flowering

In each plot 10 plants were tagged and dates of first flowering from each tagged ten plants were counted gradually. When five plants flowered, five dates of flowering were taken, added and the added values were divided by five. This parameter was treated as days to 50% flowering.

# **3.13.9 Duration to reproductive stage**

Days to first (1<sup>st</sup>) reproductive was recorded from the date of sowing to when 1<sup>st</sup> reproductive stage is appeared in the plant.

# 3.13.10 Duration to pod development period

Days to first (1<sup>st</sup>) pod was recorded from the date of sowing to when 1<sup>st</sup> pod is appeared in the plant.

# 3.13.11 Productivity (kg/ha/days)

Productivity of plants was measured from each plot and expressed as kg/ha/days

# **3.13.12 Days to maturity**

Days to 1<sup>st</sup> maturity was calculated from the date of sowing upto the attainment of 1<sup>st</sup> pod maturity stage.

# 3.13.13 Number of primary branches plant<sup>-1</sup>

Number of branches was counted from randomly selected ten plants from each plot and mean values were calculated and recorded.

# 3.13.14 Number of pods plant<sup>-1</sup>

Pods of 5 randomly selected plants of each replication were counted and then the average number of fruits for each plant was determined. It was done continued up to final harvesting.

# 3.13.15 Number of seeds pod<sup>-1</sup>

Ten pods of each of randomly selected 5 plants were considered and then seeds per pod were counted from all the pods and the average data were taken as number of seeds pod<sup>-1</sup>.

# 3.13.16 Number of seeds plant<sup>-1</sup>

Seeds of randomly selected 5 plants from each plot were considered and then seeds were counted from all plants and the average data were taken as number of seeds plant<sup>-1</sup>.

# 3.13.17 Weight of seeds plant<sup>-1</sup> (g)

Seed weight plant<sup>-1</sup>(g) was measured by Electric Balance in gram (g). Seeds from 5 selected plants from each unit plot were collected and divided by 5 to calculate weight of seeds per plant.

# 3.13.18 Weight of 1000 seeds (g)

1000 seed weight was measured by Electric Balance in gram (g). 1000 seed from each treatment were counted and then weighed.

# 3.13.19 Pod length (cm)

Pod length was calculated from randomly selected 20 pods from each plot and average value was taken. It was measured with a meter scale from base to top of the pod and was expressed in centimeter (cm).

# **3.13.20** Seed yield (kg ha<sup>-1</sup>)

After maturity seeds of all plants except 10 selected plants were harvested and cleaned. Then seed was measured with electric balance in gram. Then this weight was added to seed weight of 10 selected plants to obtain seed yield plot<sup>-1</sup>.Seed yield plot<sup>-1</sup> (g) was converted to per hectare yield (kg ha<sup>-1</sup>).

# 3.13.21 Straw yield (kg ha<sup>-1</sup>)

After seed collection all plant of each unit plot were dried in the sun. Then total plants of each unit plot were weighed to get weight of straw plot<sup>-1</sup>. Straw yield plot<sup>-1</sup> (g) was converted to per hectare straw yield (kg ha<sup>-1</sup>).

# **3.13.22Biological yield** (kg ha<sup>-1</sup>)

Biological yield was calculated by the following formula

Biological yield (kg ha<sup>-1</sup>) = Grain yield (kg ha<sup>-1</sup>) + Straw yield (kg ha<sup>-1</sup>)

## **3.13.23** Harvest index (%)

Harvest index was calculated by the following formula

Grain yield (kg ha<sup>-1</sup>) Harvest index (%) =  $\cdots \times 100$ Biological yield (kg ha<sup>-1</sup>)

# 3.14 Statistical analysis

The data in respect of growth and yield components were statistically analyzed to find out the significance of the experimental results. The means of all the treatments were calculated and the analysis of variance for each of the characters under study was performed by F test. The difference among the treatment means was evaluated by DMRT test (Gomez and Gomez, 1984) at 5% level of probability.

#### **CHAPTER IV**

## **RESULTS AND DISCUSSION**

The result obtained with different levels of  $GA_3$  was presented and discussed in this chapter. Data on morphological parameters, yield contributing characters and seed yield of fenugreek were in both Tables and Figures have been shown under the following headings.

#### 4.1 Growth and morphological parameters

## 4.1.1 Plant height (cm)

Significant variation was observed on plant height at different growth stages affected by different levels of GA<sub>3</sub> (Fig.1). Results showed that the highest plant height (23.27, 59.10, 73.80, 77.10, 79.31 and 82.48 cm at 45, 60, 75, 90, 10 DAS and at harvest, respectively)was found from the treatment,  $T_4$  (75 ppm GA<sub>3</sub>) which was significantly different from all other treatments followed by  $T_3$  (50 ppm GA<sub>3</sub>). The lowest plant height (19.33, 46.13, 64.07, 67.50, 69.44 and 72.21 cm at 45, 60, 75, 90, 10 DAS and at harvest, respectively)was found from the control treatment,  $T_1$  (0 ppm GA<sub>3</sub>; tap water spray) which was significantly different from all other treatments followed by  $T_7$  (150 ppm GA<sub>3</sub>). This result indicated that plant height was increased with the increasing of GA<sub>3</sub>levels to at a certain levels. This might be due to cause of higher levels of GA<sub>3</sub>might be toxic to plants and resulted lower plant height. Similar result was also observed by Vandana*et al.* (2014) and Netamand Sharma(2014) and they found that GA<sub>3</sub> increased plant height to a certain level which supported the present study.

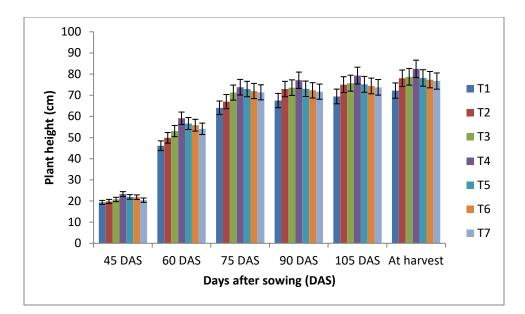


Fig.1. Plant height of fenugreek affected by different GA<sub>3</sub>levels

 $T_1 = 0$  ppm GA<sub>3</sub> (Tap water spray),  $T_2 = 25$  ppm GA<sub>3</sub>,  $T_3 = 50$  ppm GA<sub>3</sub>,  $T_4 = 75$  ppm GA<sub>3</sub>,  $T_5 = 100$  ppm GA<sub>3</sub>,  $T_6 = 125$  ppm GA<sub>3</sub>,  $T_7 = 150$  ppm GA<sub>3</sub>

# 4.1.2 Number of leaves plant<sup>-1</sup>

Significant variation was observed on number of leaves plant<sup>-1</sup> at different growth stages influenced by different levels of GA<sub>3</sub>(Fig.2). Results revealed that the highest number of leaves plant<sup>-1</sup> (33.00, 82.33, 103.90, 120.80, 128.60 and 132.40 at 45, 60, 75, 90, 10 DAS and at harvest, respectively)was found from the treatment,  $T_4$  (75 ppm GA<sub>3</sub>) which was significantly different from all other treatments followed by the treatment  $T_5$  (100 ppm GA<sub>3</sub>). Again, the lowestnumber of leaves plant<sup>-1</sup> (24.47, 75.27, 75.60, 77.87, 82.92 and 87.05 at 45, 60, 75, 90, 10 DAS and at harvest, respectively)was found from the control treatment,  $T_1$  (0 ppm GA<sub>3</sub>; tap water spray) followed by  $T_2$  (25 ppm GA<sub>3</sub>). This result indicated that an increasing trend was found with the increasing of GA<sub>3</sub> levels to at a certain level (75 ppm GA<sub>3</sub>). The result obtained from the present study was similar with the

findings Kumar *et al.* (2014) and Danesh-Talab*et al.* (2014).Kumar *et al.* (2014) found highest leaf number in tomato with 50 ppm GA<sub>3</sub>.

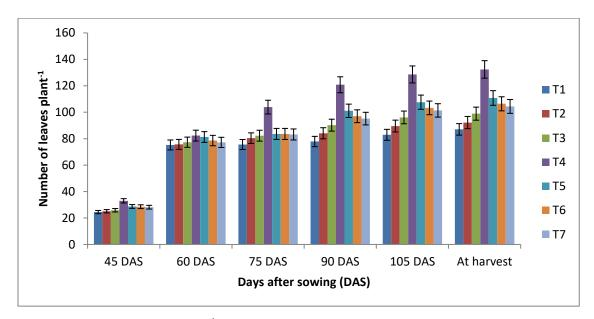


Fig.2. Number of leaves plant<sup>-1</sup>at different levels of GA<sub>3</sub>

 $T_1 = 0$  ppm GA<sub>3</sub> (Tap water spray),  $T_2 = 25$  ppm GA<sub>3</sub>,  $T_3 = 50$  ppm GA<sub>3</sub>,  $T_4 = 75$  ppm GA<sub>3</sub>,  $T_5 = 100$  ppm GA<sub>3</sub>,  $T_6 = 125$  ppm GA<sub>3</sub>,  $T_7 = 150$  ppm GA<sub>3</sub>

#### 4.1.3 SPAD value

#### 4.1.3.1 SPAD valueby SPAD meter

Significant variation was observed on spade values by SPAD meter at different growth stages influenced by different levels of GA<sub>3</sub> (Table 1). Results revealed that the highest spade valuesby SPAD meter (57.99 and 59.58 at 60 and 75 DAS, respectively)was found from the treatment,  $T_4$  (75 ppm GA<sub>3</sub>) where the lowest spad valueby SPAD meter (50.42 and 52.74 at 60 and 75 DAS, respectively)was found from the control treatment,  $T_1$  (0 ppm GA<sub>3</sub>; tap water spray). The value obtained from all other treatments was significantly different from  $T_4$  (75 ppm GA<sub>3</sub>) and  $T_1$  (0 ppm GA<sub>3</sub>; tap water spray). Similar result was also observed by Danesh-Talab*et al.* (2014) which supported the present study.

#### 4.1.3.2 Absorbance reading by spectrophotometer

Significant influence was found on absorbance reading by spectrophotometer affected by different levels of GA<sub>3</sub> (Table 1). Results showed that the highest by spectrophotometer at 645 nm (0.197 and 0.184 at 60 and 75 DAS, respectively)was found from the treatment, T<sub>4</sub> (75 ppm GA<sub>3</sub>) and the highest absorbance reading by spectrophotometer at 663 nm (0.253 and 0.222 at 60 and 75 DAS, respectively)was also found from the treatment, T<sub>4</sub> (75 ppm GA<sub>3</sub>). Similarly, the lowest absorbance reading by spectrophotometer at 645 nm (0.103 and 0.108 at 60 and 75 DAS, respectively)was found from the treatment, T<sub>1</sub> (0 ppm GA<sub>3</sub>; tap water spray) where the lowest absorbance reading by spectrophotometer at 663 nm (0.122 and 0.138 at 60 and 75 DAS, respectively)was also found from the treatment, T<sub>1</sub> (0 ppm GA<sub>3</sub>; tap water spray) where the lowest absorbance reading by spectrophotometer at 663 nm (0.122 and 0.138 at 60 and 75 DAS, respectively)was also found from the treatment, T<sub>1</sub> (0 ppm GA<sub>3</sub>; tap water spray).

	SPAD value							
Treatment	SPAD Vale by SPAD meter		Absorbance readingby spectrophotometer at 645 ηm		Absorbance readingby spectrophotometer at 663 ηm			
	60 DAS	75 DAS	60 DAS	75 DAS	60 DAS	75 DAS		
$T_1$	50.42 d	52.74 d	0.103 d	0.108 c	0.122 c	0.138 d		
$T_2$	54.09 b	54.46 bc	0.113 cd	0.123 c	0.225 a	0.145 cd		
T <sub>3</sub>	53.30 bc	55.35 b	0.135 b	0.146 b	0.229 a	0.147 cd		
$T_4$	57.99 a	59.58 a	0.197 a	0.184 a	0.235 a	0.222 a		
T <sub>5</sub>	54.77 b	55.33 b	0.187 a	0.176 a	0.226 a	0.190 b		
T <sub>6</sub>	53.85 b	54.97 b	0.127 bc	0.125 c	0.169 b	0.157 c		
T <sub>7</sub>	51.85 cd	53.75 cd	0.105 d	0.115 c	0.123 c	0.161 c		
CV (%)	8.29	9.34	3.42	6.68	4.72	3.88		

Table 1. SPAD Values and absorbance reading of fenugreek affected by different levels of GA<sub>3</sub>application

Means showing different letters are significantly different at 5% level of probability by DMRT

 $T_1 = 0$  ppm GA<sub>3</sub> (Tap water spray),  $T_2 = 25$  ppm GA<sub>3</sub>,  $T_3 = 50$  ppm GA<sub>3</sub>,  $T_4 = 75$  ppm GA<sub>3</sub>,  $T_5 = 100$  ppm GA<sub>3</sub>,  $T_6 = 125$  ppm GA<sub>3</sub>,  $T_7 = 150$  ppm GA<sub>3</sub>

This result indicated that GA<sub>3</sub>showed significant influence on absorbance reading but it was increased up to a certain limit and after that it was decreased with increasing GA<sub>3</sub> application. Danesh-Talab *et al.* (2014) also found similar result with the present study.

## 4.1.3.3 Chlorophyll Content

Significant variation was observed on chlorophyll content of fenugreek leaf at 45 days after sowing affected by different levels of GA<sub>3</sub> application (Table 2). It was observed that at 45 DAS the highest total chlorophyll content (1.488  $\mu$ g g<sup>-1</sup>) was obtained from T<sub>4</sub> (75 ppm GA<sub>3</sub>) treatment which was statistically identical with T<sub>6</sub> (125 ppm GA<sub>3</sub>) treatment. Here, it can be noted that total chlorophyll content is a sum of total of 'chlorophyll a' and 'chlorophyll b'. At 45 DAS, the highest 'chlorophyll a' content (0.856  $\mu$ g g<sup>-1</sup>) and 'chlorophyll b' (0.698  $\mu$ g g<sup>-1</sup>) content was achieved from T<sub>4</sub> (75 ppm GA<sub>3</sub>) treatment. Likewise, at 45 DAS, the lowest chlorophyll content of chlorophyll a, chlorophyll b and total chlorophyll content (0.403 and 0.329 and 0.734  $\mu$ g g<sup>-1</sup>, respectively) were found from T<sub>1</sub> (0 ppm GA<sub>3</sub>; tap water spray) treatment.

Treatments	Chlorophyll (Chl) content (µg g <sup>-1</sup> )					
		45 DAS			60 DAS	
	Chl-a	Chl-b	Total	Chl-a	Chl-b	Total
$T_1$	0.403 d	0.329 c	0.734 d	0.294 c	0.420 c	0.781 c
T <sub>2</sub>	0.799 ab	0.611 ab	1.453 a	0.471 a	0.590 ab	0.949 ab
T3	0.624 c	0.411 c	1.005 c	0.350 bc	0.558 ab	0.895 bc
<b>T</b> 4	0.856 a	0.698 a	1.488 a	0.480 a	0.617 a	1.067 a
T <sub>5</sub>	0.746 b	0.576 b	1.302 b	0.387 abc	0.568 ab	0.903 bc
T <sub>6</sub>	0.780 ab	0.601 ab	1.368 ab	0.433 ab	0.573 ab	0.937 ab
<b>T</b> 7	0.585 c	0.392 c	0.975 c	0.343 bc	0.507 bc	0.848 bc
LSD <sub>0.05</sub>	0.097	0.093	0.138	0.095	0.094	0.137
CV (%)	2.342	2.711	3.526	1.589	3.274	3586

Table 2. Effect of GA<sub>3</sub>application on chlorophyll content of Fenugreek

Means showing different letters are significantly different at 5% level of probability by DMRT

 $T_1 = 0$  ppm GA<sub>3</sub> (Tap water spray),  $T_2 = 25$  ppm GA<sub>3</sub>,  $T_3 = 50$  ppm GA<sub>3</sub>,  $T_4 = 75$  ppm GA<sub>3</sub>,  $T_5 = 100$  ppm GA<sub>3</sub>,  $T_6 = 125$  ppm GA<sub>3</sub>,  $T_7 = 150$  ppm GA<sub>3</sub>

At 60 DAS, Significant variation was observed on chlorophyll content of fenugreek leaf affected by different levels of GA<sub>3</sub> application (Table 2). At 60 DAS, the highest 'chlorophyll a' and 'chlorophyll b' content and total chlorophyll content (0.480, 0.617 and 1.067  $\mu$ g g<sup>-1</sup>, respectively) were achieved from T<sub>4</sub> (75 ppm GA<sub>3</sub>) treatment which was statistically similar with T<sub>2</sub> (25 ppm GA<sub>3</sub>) and T<sub>6</sub> (125 ppm GA<sub>3</sub>) treatments. The lowest chlorophyll content of chlorophyll a, chlorophyll b and total chlorophyll content (0.294 and 0.420 and 0.781  $\mu$ g g<sup>-1</sup>, respectively) at 60 DAS were found from T<sub>1</sub> (0 ppm GA<sub>3</sub>; tap water spray) treatment which was significantly similar with T<sub>7</sub> (150 ppm GA<sub>3</sub>) treatment.

# 4.2 Yield contributing parameters

# **4.2.1 Days to 1<sup>st</sup> flowering**

Significant variation was not observed on days to  $1^{st}$  flowering affected by different levels of GA<sub>3</sub> (Table 3). However, the highest days to  $1^{st}$ flowering (37.99)was found from the treatment, T<sub>2</sub> (25 ppm GA<sub>3</sub>) and the lowest days to  $1^{st}$ flowering(37.58)was found from the control treatment, T<sub>1</sub> (0 ppm GA<sub>3</sub>; tap water spray).

## 4.2.2 Days to 50% flowering

Days to 50% flowering was not significant with the application of different levels of GA<sub>3</sub> (Table 3). However, the highest days to 50% flowering(44.99)was found from the treatment,  $T_2$  (25 ppm GA<sub>3</sub>) and the lowest days to 50% flowering(44.58)was found from the control treatment,  $T_1$  (0 ppm GA<sub>3</sub>; tap water spray).

# **4.2.3 Duration to reproductive stage**

Days to reproductive stage was not significantly influence by different levels of GA<sub>3</sub> (Table 3). However, the highest days to reproductive stage (16.00)was found

from the treatment,  $T_7$  (150 ppm GA<sub>3</sub>) and the lowest days to reproductive stage (15.42)was found from the treatment,  $T_5$  (100 ppm GA<sub>3</sub>).

# **4.2.4 Duration to pod development period**

Significant variation was not found on days to pod development period influenced by different levels of  $GA_3$  (Table 3). However, the highest days to pod development period (23.63)was found from the treatment,  $T_7$  (150 ppm  $GA_3$ ) and the lowest days to pod development period (22.76)was found from the treatment,  $T_5$  (100 ppm  $GA_3$ ).

## 4.2.5 Productivity (kg/ha/days)

Significant influence was achieved on productivity fenugreek affected by different levels of GA<sub>3</sub> (Table 3). It was found that the highest productivity (13.32 kg/ha/days)was found from the treatment,  $T_4$  (75 ppm GA<sub>3</sub>) which was significantly different from all other treatments followed by  $T_5$  (100 ppm GA<sub>3</sub>).

Table 3. Yield contributing parameters of fenugreek affected by different levels of GA<sub>3</sub>application

treatment	Yield contributing parameters						
	Days to 1 <sup>st</sup> flowering	Days to 50%	Days to reproductive	Days to pod development	Days to maturity		
		flowering	stage	period			
<b>T</b> <sub>1</sub>	37.58	44.58	15.82	23.37	119.1		
$T_2$	37.99	44.99	15.53	22.93	119.0		
<b>T</b> <sub>3</sub>	37.96	44.96	15.79	23.32	119.2		
$T_4$	37.90	44.90	15.70	23.18	118.8		
T <sub>5</sub>	37.78	44.78	15.42	22.76	119.1		
T <sub>6</sub>	37.80	44.80	15.66	23.13	118.9		
<b>T</b> <sub>7</sub>	37.95	44.95	16.00	23.63	119.9		
CV (%)	7.79	8.04	6.37	5.24	6.71		

Means showing without letters are not significantly different at 5% level of probability by DMRT

 $T_1 = 0$  ppm GA<sub>3</sub> (Tap water spray),  $T_2 = 25$  ppm GA<sub>3</sub>,  $T_3 = 50$  ppm GA<sub>3</sub>,  $T_4 = 75$  ppm GA<sub>3</sub>,  $T_5 = 100$  ppm GA<sub>3</sub>,  $T_6 = 125$  ppm GA<sub>3</sub>,  $T_7 = 150$  ppm GA<sub>3</sub>

The lowest productivity (5.28 kg/ha/days)was found from the control treatment,  $T_1$  (0 ppm GA<sub>3</sub>; tap water spray) which was also significantly different from all other treatments. The result obtained from the present study was similar with the findings of Idrees*et al.* (2010).

# **4.2.6 Days to maturity**

Non-significant variation was found on days to maturity affected by different levels of GA<sub>3</sub> (Table 3). However, results indicated that the highest days to maturity (119.9) was found from the treatment,  $T_7$  (150 ppm GA<sub>3</sub>) whereas the lowest days to maturity (118.8) was found from the control treatment,  $T_4$  (75 ppm GA<sub>3</sub>).

# 4.2.7 Number of primary branches plant<sup>-1</sup>

Number of primary branches plant<sup>-1</sup> at harvest was significantly varied due to different levels of GA<sub>3</sub> (Table 4). Results revealed that the highest number of primary branches plant<sup>-1</sup>(6.73)was found from the treatment,  $T_4$  (75 ppm GA<sub>3</sub>) which was statistically identical with the treatment  $T_5$  (100 ppm GA<sub>3</sub>).

Treatments	No. of primary branches plant <sup>-1</sup> at harvest
T1	3.70 d
T <sub>2</sub>	3.82 cd
T <sub>3</sub>	4.20 c
T4	6.73 a
T <sub>5</sub>	6.53 a
T <sub>6</sub>	5.50 b
T7	5.19 b
CV (%)	6.24

Table 4. No. of primary branches plant<sup>-1</sup> at harvest as affected by different levels of GA<sub>3</sub> application

Means showing different letters are significantly different at 5% level of probability by DMRT  $T_1 = 0$  ppm GA<sub>3</sub> (Tap water spray),  $T_2 = 25$  ppm GA<sub>3</sub>,  $T_3 = 50$  ppm GA<sub>3</sub>,  $T_4 = 75$  ppm GA<sub>3</sub>,  $T_5 = 100$  ppm GA<sub>3</sub>,  $T_6 = 125$  ppm GA<sub>3</sub>,  $T_7 = 150$  ppm GA<sub>3</sub>

The lowest number of primary branches  $plant^{-1}(3.70)$  was found from the control treatment, T<sub>1</sub> (0 ppm GA<sub>3</sub>; tap water spray) which was statistically similar with T<sub>2</sub> (25 ppm GA<sub>3</sub>). This result indicated that GA<sub>3</sub> gave higher primary branches  $plant^{-1}$  and it increased with increasing of GA<sub>3</sub> rate but it to certain limit and after that it was decreased with increasing of GA<sub>3</sub>. This was might be due to cause of toxicity of plants due to extra doses of GA<sub>3</sub>.Rahman *et al.* (2004) and Bhosle*et al.* (2002) also found similar results with the present study.

# 4.2.8 Number of pods plant<sup>-1</sup>

Number of pods plant<sup>-1</sup> was significantly influence by different levels of GA<sub>3</sub> (Table 5). It was observed that the highest number of pods plant<sup>-1</sup> (54.20)was found from the treatment,  $T_4$  (75 ppm GA<sub>3</sub>) which was significantly different from all other treatments followed by  $T_5$  (100 ppm GA<sub>3</sub>). The lowest number of pods plant<sup>-1</sup> (28.73) was found from the control treatment,  $T_1$  (0 ppm GA<sub>3</sub>; tap water spray) which was also significantly different from all other treatments followed by  $T_2$  (25 ppm GA<sub>3</sub>),  $T_3$  (50 ppm GA<sub>3</sub>) and  $T_7$  (150 ppm GA<sub>3</sub>). This result revealed that GA<sub>3</sub> has ability to produce higher number of pods plant<sup>-1</sup> under a limited dose. Similar result was also observed by Danesh-Talab*et al.* (2014) and Rahman *et al.* (2004) which supported the present study.

# 4.2.9 Number of seeds pod<sup>-1</sup>

Number of seeds pod<sup>-1</sup> was significantly varied due to the application of different levels of GA<sub>3</sub> (Table 5). The highest number of seeds pod<sup>-1</sup> (14.87)was found from the treatment, T<sub>4</sub> (75 ppm GA<sub>3</sub>) which was statistically identical with T<sub>5</sub> (100 ppm GA<sub>3</sub>) and statistically similar with T<sub>6</sub> (125 ppm GA<sub>3</sub>) and statistically similar with T<sub>6</sub> (125 ppm GA<sub>3</sub>). The lowest number of seeds pod<sup>-1</sup> (12.47)was found from the control treatment, T<sub>1</sub> (0 ppm GA<sub>3</sub>; tap water spray) which was significantly different from all other treatments followed by T<sub>7</sub> (150 ppm GA<sub>3</sub>). Similar result

was also observed by Danesh-Talabet al. (2014) and Ayyubet al. (2013) which supported the present study.

# 4.2.10 Number of seeds plant<sup>-1</sup>

Significant influence was noted on number of seeds plant<sup>-1</sup> affected by different levels of GA<sub>3</sub> (Table 5). Results indicated that the highest number of seeds plant<sup>-1</sup> (805.90)was found from the treatment, T<sub>4</sub> (75 ppm GA<sub>3</sub>)which was significantly different from all other treatments followed by T<sub>5</sub> (100 ppm GA<sub>3</sub>). The lowest number of seeds plant<sup>-1</sup> (358.70)was found from the control treatment, T<sub>1</sub> (0 ppm GA<sub>3</sub>; tap water spray)followed by T<sub>7</sub> (150 ppm GA<sub>3</sub>). The result obtained from the present study was similar with the findings of Danesh-Talab*et al.* (2014).

# 4.2.11 Seed weight plant<sup>-1</sup> (g)

Significant influence was noted on seed weight plant<sup>-1</sup> affected by different levels of GA<sub>3</sub> (Table 5). Results showed that the highest seed weight plant<sup>-1</sup> (5.11 g)was found from the treatment, T<sub>4</sub> (75 ppm GA<sub>3</sub>) which was immediate higher then T<sub>5</sub> (100 ppm GA<sub>3</sub>) where the lowest seed weight plant<sup>-1</sup> (2.01 g)was found from the control treatment, T<sub>1</sub> (0 ppm GA<sub>3</sub>; tap water spray) followed by T<sub>7</sub> (150 ppm GA<sub>3</sub>) and T<sub>2</sub> (25 ppm GA<sub>3</sub>).Ayyub*et al.* (2013) and Rahman *et al.* (2004) also found similar result

## 4.2.12 Weight of 1000 seeds (g)

Weight of 1000 seeds was significantly varied due to different levels of GA<sub>3</sub> application (Table 5). It was noted that the The highest 1000 seed weight (10.47 g)was found from the treatment,  $T_4$  (75 ppm GA<sub>3</sub>) which was statistically similar with the treatment,  $T_5$  (100 ppm GA<sub>3</sub>). The lowest 1000 seed weight (9.29 g)was found from the control treatment,  $T_1$  (0 ppm GA<sub>3</sub>; tap water spray) which was statistically identical with  $T_2$  (25 ppm GA<sub>3</sub>). Similar result was also observed by Danesh-Talab*et al.* (2014).

#### 4.2.13 Pod length (cm)

Pod length was significantly varied due to the application of different levels of GA<sub>3</sub> (Table 5). Results indicated that the highest pod length (7.46)was found from the treatment, T<sub>4</sub> (75 ppm GA<sub>3</sub>) which was significantly different from all other treatments but nearest to the treatment T<sub>6</sub> (125 ppm GA<sub>3</sub>) and T<sub>7</sub> (150 ppm GA<sub>3</sub>). The lowest pod length (6.52)was found from the control treatment, T<sub>1</sub> (0 ppm GA<sub>3</sub>; tap water spray) which was statistically similar with T<sub>2</sub> (25 ppm GA<sub>3</sub>), T<sub>3</sub> (50 ppm GA<sub>3</sub>) and T<sub>5</sub> (100 ppm GA<sub>3</sub>).

Table 5. Yield contributing parameters of fenugreek affected by different levels of GA<sub>3</sub>application

	Yield contributing parameters							
Treatment	No. of	No. of	No. of	Seed	1000 seed	Pod		
	pods	seeds pod <sup>-</sup>	seeds	weight		length		
	plant <sup>-1</sup>	1	plant <sup>-1</sup>	plant <sup>-1</sup> (g)	weight (g)	(cm)		
$T_1$	28.73 e	12.47 d	358.70 f	2.01 f	9.29 c	6.52 c		
T <sub>2</sub>	37.00 d	13.87 bc	513.10 d	2.97 de	9.57 c	6.73 bc		
T3	37.07 d	14.00 bc	519.10 d	3.16 d	10.00 b	6.76 bc		
<b>T</b> 4	54.20 a	14.87 a	805.90 a	5.11 a	10.47 a	7.46 a		
T <sub>5</sub>	49.33 b	14.73 a	727.70 b	4.50 b	10.20 ab	6.79 bc		
T <sub>6</sub>	42.00 c	14.33 ab	602.10 c	3.66 c	10.03 b	6.85 b		
<b>T</b> <sub>7</sub>	35.00 d	13.47 c	471.30 e	2.87 e	10.03 b	6.92 b		
CV (%)	7.93	6.37	10.28	5.87	6.14	5.83		

Means showing different letters are significantly different at 5% level of probability by DMRT

 $T_1 = 0$  ppm GA<sub>3</sub> (Tap water spray),  $T_2 = 25$  ppm GA<sub>3</sub>,  $T_3 = 50$  ppm GA<sub>3</sub>,  $T_4 = 75$  ppm GA<sub>3</sub>,  $T_5 = 100$  ppm GA<sub>3</sub>,  $T_6 = 125$  ppm GA<sub>3</sub>,  $T_7 = 150$  ppm GA<sub>3</sub>

## **4.3 Yield parameters**

# 4.3.1 Seed yield ha<sup>-1</sup> (kg)

The recorded data on seed yield ha<sup>-1</sup>was significant affected by the application of different levels of GA<sub>3</sub> (Table 6). Results revealed that the highestseed yield ha<sup>-1</sup>(1582.00 kg)was found from the treatment, T<sub>4</sub> (75 ppm GA<sub>3</sub>) where the  $2^{nd}$ 

highest seed yield ha<sup>-1</sup>(1411 kg) was found from the treatment T<sub>5</sub> (100 ppm GA<sub>3</sub>). The lowest seed yield ha<sup>-1</sup>(628.30 kg)was found from the control treatment, T<sub>1</sub> (0 ppm GA<sub>3</sub>; tap water spray) which was immediate lower than the treatment T<sub>7</sub> (150 ppm GA<sub>3</sub>). This result indicated that seed yield of fenugreek was increased by GA<sub>3</sub> application to a certain level and after that yield is decreased with increasing GA<sub>3</sub>. This might be due to cause of higher yield contributing parameters were obtained with the same GA<sub>3</sub> dose. The result obtained from the present study was similar with the findings of Idrees*et al.* (2010), Danesh-Talab*et al.* (2014), Ayyub*et al.* (2013) and Bhosle*et al.* (2002) who found higher yield with GA<sub>3</sub> at a definite rate.

# 4.3.2 Stover yield ha<sup>-1</sup> (kg)

Considerable influence was observed on stover yield ha<sup>-1</sup>persuaded by different levels of GA<sub>3</sub> application (Table 6). Results indicated that the highest stover yield ha<sup>-1</sup>(3230.00 kg)was found from the treatment, T<sub>4</sub> (75 ppm GA<sub>3</sub>) followed by T<sub>5</sub> (100 ppm GA<sub>3</sub>). The lowest stover yield ha<sup>-1</sup>(2383.00 kg)was found from the control treatment, T<sub>1</sub> (0 ppm GA<sub>3</sub>; tap water spray) which was significantly different from all other treatments followed by T<sub>7</sub> (150 ppm GA<sub>3</sub>). It can be stated that the result obtained from the present study showed significant influence on stover yield which might be due to cause of growth promoting characters. GA<sub>3</sub> also helps to cell elongation which might be another cause of higher stover yield. Higher doses of GA<sub>3</sub> gave lower stover yield which might be toxic to plants.

# 4.3.3 Biological yield ha<sup>-1</sup> (kg)

Remarkable variation was identified on biological yield ha<sup>-1</sup>due to the effect of different levels of GA<sub>3</sub> (Table 6). Results signified that the highest biological yield ha<sup>-1</sup>(4878.00 kg)was found from the treatment, T<sub>4</sub> (75 ppm GA<sub>3</sub>) which was significantly different from all other treatments followed by T<sub>5</sub> (100 ppm GA<sub>3</sub>). The lowest biological yield ha<sup>-1</sup>(2944.00 kg)was found from the control treatment, T<sub>1</sub> (0 ppm GA<sub>3</sub>; tap water spray) which was also significantly different from all

other treatments followed by  $T_7$  (150 ppm GA<sub>3</sub>).Biological yield depends on seed and stover yield, hence higher biological yield increased significantly with the increasing of seed yield and stover yield.

## 4.3.4 Harvest index (%)

Considerable variation was found on harvest index affected by different levels of GA<sub>3</sub> (Table 6). Results showed that the highest harvest index (32.42%)was found from the treatment,  $T_4$  (75 ppm GA<sub>3</sub>) which was statistically identical with the treatment,  $T_5$  (100 ppm GA<sub>3</sub>). The lowest harvest index (21.34%)was found from the control treatment,  $T_1$  (0 ppm GA<sub>3</sub>; tap water spray) followed by  $T_3$  (50 ppm GA<sub>3</sub>) and  $T_7$  (150 ppm GA<sub>3</sub>).Generally, harvest index depends on seed yield and stover yield and harvest index is increased with increasing seed yield. Similar result was also observed by Akter*et al.* (2007) which supported the present study.

treatment	Yield parameters						
	Seed yield ha <sup>-</sup>	Stover yield	Biological	Harvest index			
	<sup>1</sup> (kg)	ha <sup>-1</sup> (kg)	yield ha <sup>-1</sup> (kg)	(%)			
$T_1$	628.30 g	2383.00 g	2944.00 g	21.34 d			
<b>T</b> <sub>2</sub>	923.70 e	2669.00 e	3593.00 e	25.73 bc			
T <sub>3</sub>	975.90 d	2962.00 c	3937.00 d	24.77 c			
<b>T</b> <sub>4</sub>	1582.00 a	3230.00 a	4878.00 a	32.42 a			
T <sub>5</sub>	1411.00 b	3074.00 b	4485.00 b	31.41 a			
T <sub>6</sub>	1143.00 c	2886.00 d	4028.00 c	28.36 b			
<b>T</b> <sub>7</sub>	892.80 f	2647.00 f	3540.00 f	25.21 c			
CV (%)	11.26	11.32	10.78	8.39			

Table 6.	Yield n	arameters	of fenugr	eek affect	ed by	different	levels of	f GA3

Means showing without letters are not significantly different at 5% level of probability by DMRT

 $T_1 = 0$  ppm GA<sub>3</sub> (Tap water spray),  $T_2 = 25$  ppm GA<sub>3</sub>,  $T_3 = 50$  ppm GA<sub>3</sub>,  $T_4 = 75$  ppm GA<sub>3</sub>,  $T_5 = 100$  ppm GA<sub>3</sub>,  $T_6 = 125$  ppm GA<sub>3</sub>,  $T_7 = 150$  ppm GA<sub>3</sub>

#### **CHAPTER V**

#### SUMMARY AND CONCLUSION

The study was conducted at Sher-e-Bangla Agricultural University (SAU) farm, Dhaka, Bangladesh during the rabi season from November 2017 to March 2018 to find out the effect of Gibberellic acid on morphology, vegetative growth and seed yield of fenugreek (*Trigonellafoenum-graecum* L.). The treatment consisted of seven levels of GA<sub>3</sub> including control *viz*.  $T_1 = 0$  ppm GA<sub>3</sub> (Tap water spray),  $T_2 =$ 25 ppm GA<sub>3</sub>, $T_3 = 50$  ppm GA<sub>3</sub>, $T_4 = 75$  ppm GA<sub>3</sub>, $T_5 = 100$  ppm GA<sub>3</sub>,  $T_6 = 125$ ppm GA<sub>3</sub> and  $T_7 = 150$  ppm GA<sub>3</sub>. The experiment was laid out in a randomized completely bock design (RCBD) with three replications. Data were collected on different growth, morphological, yield contributing characters and yield characters of fenugreek. Collected data were statistically analyzed to compare the mean effects.

It was found that several parameters under the present study days to 1<sup>st</sup> flowering, days to 50% flowering, days to reproductive stage, days to pod development period and days to maturity were not significantly influenced by GA<sub>3</sub> treatments but rest of the studied parameters were significantly influenced by GA<sub>3</sub> treatments.

Considering growth and morphological parameters, results revealed that the highest plant height (23.27, 59.10, 73.80, 77.10, 79.31 and 82.48 cm at 45, 60, 75, 90, 10 DAS and at harvest, respectively) and number of leaves plant<sup>-1</sup> (33.00, 82.33, 103.90, 120.80, 128.60 and 132.40 at 45, 60, 75, 90, 10 DAS and at harvest, respectively)were found from the treatment, T<sub>4</sub> (75 ppm GA<sub>3</sub>). The lowest plant height (19.33, 46.13, 64.07, 67.50, 69.44 and 72.21 cm at 45, 60, 75, 90, 10 DAS and at harvest, respectively)and number of leaves plant<sup>-1</sup> (24.47, 75.27, 75.60, 77.87, 82.92 and 87.05 at 45, 60, 75, 90, 10 DAS and at harvest, respectively)were found from the control treatment, T<sub>1</sub> (0 ppm GA<sub>3</sub>; tap water spray). The highest number of primary branches plant<sup>-1</sup> at harvest (6.73) was found from T<sub>4</sub>(75 ppm

GA<sub>3</sub>) treatment and the lowest number of primary branches plant<sup>-1</sup> (3.70)  $T_1$  (0 ppm GA<sub>3</sub>; tap water spray)..

The highest SPAD valuesby SPAD meter (57.99 and 59.58 at 60 and 75 DAS, respectively)was found from the treatment, T<sub>4</sub> (75 ppm GA<sub>3</sub>). The highest absorbance readingby spectrophotometer at 645 nm (0.197 and 0.184 at 60 and 75 DAS, respectively) and at 663 nm (0.253 and 0.222 at 60 and 75 DAS, respectively)were also found from the treatment, T<sub>4</sub> (75 ppm GA<sub>3</sub>). The lowest SPAD valuesby SPAD meter (50.42 and 52.74 at 60 and 75 DAS, respectively) was found from the control treatment,  $T_1$  (0 ppm GA<sub>3</sub>; tap water spray). The lowestabsorbance readingby spectrophotometer at 645 nm (0.103 and 0.108 at 60 and 75 DAS, respectively)andat 663 nm (0.122 and 0.138 at 60 and 75 DAS, respectively) were also found from the treatment,  $T_1$  (0 ppm GA<sub>3</sub>; tap water spray). Again, at 45 DAS, the highest 'chlorophyll a, chlorophyll b' and total (0.856, 0.69  $\mu$ g g<sup>-1</sup> and 1.488  $\mu$ g g<sup>-1</sup>, respectively) was obtained from T<sub>4</sub> (75 ppm GA<sub>3</sub>) whereas the lowest (0.403 and 0.329 and 0.734  $\mu$ g g<sup>-1</sup>, respectively) were found from  $T_1$  (0 ppm GA<sub>3</sub>; tap water spray) treatment. At 60 DAS, the highest 'chlorophyll a' and 'chlorophyll b' content and total chlorophyll content (0.480, 0.617 and 1.067  $\mu$ g g<sup>-1</sup>, respectively) were achieved from T<sub>4</sub> (75 ppm GA<sub>3</sub>) treatment whereas the lowest chlorophyll content of chlorophyll a, chlorophyll b and total chlorophyll content (0.294 and 0.420 and 0.781  $\mu$ g g<sup>-1</sup>, respectively) at 60 DAS were found from  $T_1$  (0 ppm GA<sub>3</sub>; tap water spray) treatment

Considering yield contributing parameters and yield parameters, the highest productivity (13.32 kg/ha/days), number of pods plant<sup>-1</sup> (54.20), number of seeds pod<sup>-1</sup> (14.87), number of seeds plant<sup>-1</sup> (805.90), seed weight plant<sup>-1</sup> (5.11 g), 1000 seed weight (10.47 g), pod length (7.46 cm), seed yield ha<sup>-1</sup> (1582.00 kg), stover yield ha<sup>-1</sup> (3230.00 kg), biological yield ha<sup>-1</sup> (4878.00 kg) and harvest index (32.42%) were also found from the treatment, T<sub>4</sub> (75 ppm GA<sub>3</sub>).The lowest productivity (5.28), number of pods plant<sup>-1</sup> (28.73), number of seeds pod<sup>-1</sup> (12.47),

number of seeds plant<sup>-1</sup> (358.70), seed weight plant<sup>-1</sup> (2.01 g), 1000 seed weight (9.29 g), pod length (6.52), seed yield ha<sup>-1</sup> (628.30 kg), stover yield ha<sup>-1</sup> (2383.00 kg), biological yield ha<sup>-1</sup> (2944.00 kg) and harvest index (21.34%)were found from the control treatment,  $T_1$  (0 ppm GA<sub>3</sub>; tap water spray).

From the above findings, it can be concluded that the  $T_4$  (75 ppm GA<sub>3</sub>) showed best performance regarding maximum growth, morphological and yield contributing parameters and yield of fenugreek. So, this treatment,  $T_4$  (75 ppm GA<sub>3</sub>) can be considered as the best among the entire treatments.

## Recommendations

- 1. Spray of 75 ppm GA3 three times at 25, 45 and 60 days after sowing might be recommended for higher yield of fenugreek.
- 2. Similar study with some other concentration of GA<sub>3</sub> application on fenugreek may be conducted in other part of Bangladesh to reach the final recommendation.

#### REFERENCES

- Abd, E.I. (1997). Effect of phosphorus, boron, GA<sub>3</sub> and their interactions on growth, flowering, pod setting, abscission and both green pod and seed yields of broad been (*Viciafaba* L.) plant. *Alexandria J. Agrc. Res.*, **42** (3): 311-332.
- Akand, M.H., Mazed, H.E.M., Pulok, A.I., Chowdhury, S.N. and Moonmoom, J.F. (2015).Growth and yield of tomato (*Lycopersiconesculentum* Mill.) as influenced by different *Appl. Res.*1(3):71-74.
- Akter, A., Ali, E., Islam, M.M.Z., Karim, R. and Razzaque, A.H.M. (2007). Effect of GA<sub>3</sub> on Growth and Yield of Mustard. *Int. J. Sustain. Crop Prod.* 2(2):16-20.
- Anonymous. (2010)F. MashalaUtpadanProjuktiMannual (In Bengali). Spices Research Centre, Bangladesh Agricultural Research Institute, Shibgonj, Bogra. pp. 58-60.
- Arora, I., Singh, J.P. and Singh, R.K. (2014). Effect of concentration and methods of application of 2,4-D and NAA on plant growth, flowering, yield and quality in summer season chilli(*Capsicum annum* L.) cv. PantC-1. *Adv. Res. J. Crop Improv.*5(2):176-180.
- Arora, S.K., Brar, J.S., Kumar, J., Batra, B.R. and Mangal, J.L. (2000). Effect of gibberellic acid (GA3) treatment on the shelf-life of chilli(*Capsicum annuum* L.) cv. PusaJwala. *Haryana Agricultural University J. Res.***30**(1/2):37-39.
- Arteca, R.N. (1996) Seed Germination and Seedling Growth, in; Plant growth substances: principles and applications ed, Arteca RN, Springer: 104-126.
- Ayyub, C.M., Mohan, A., Pervez, M.A., Ashraf, M.I., Afzal, M., Ahmad, S., Jahangir, M.M., Anwar, N. and Shaheen, M.R. (2013). Foliar feeding with

GAs; A stategy for enhanced growth and yield of okra (*Abelmoschusesculantus* L. Moench). *African J. Agric. Res.*8(25):3299-3302.

- Bagde, T.R., Ladole, S.S. and Matte, A.Q. (1993). Effect of different of growth regulators on growth, yield and seed production of (*Trigonellafoenum-graecum* L.). J. Soil and Crops. 3(2):118-120.
- Balraj, R., Kurdikeri, M.B. and Revanappa.(2002). Effect of growth regulators on growth and yield of chilli(*Capsicum annum* L.) at different pickings. *Indian J. Hort.*59(1):84-88.
- Bassal, M. A. (2000). Effect of GA<sub>3</sub> spray on vegetative growth and fruiting of LeConte pear trees. Ann. Agric. Sci.Moshtohor. 38(1): 495-508.
- Belakbir, A., Ruiz, J.M. and Romero, L. (1998). Yield and fruit quality of Pepper (*Capsicum annum* L.) in response to bioregulators. *Hort. Science*. 33(1):85-87.
- Bhople, S.R.; Dod, V.N.; Bharad, S.G.; Gholap, S.V. and Jadhao, B.J. (1999). Seed production of onion as influenced by the application of growth regulators. J. Soils and Crops.9(1):78-79.
- Bhosle, A.B., Khrbhade, S.B., Sanap, P.B., and Gorad, M.K. (2002). Effect of growth hormones on growth and yield of summer tomato (*Lycopersiconesculentum* Mill). Orissa J. Hort.**30**(2):63-65.
- Birjees, Bukhari, S., Bhanger, M. L. and Memon, S. H. (2008). Antioxidative activity of extracts from fenugreek seeds (*Trigonellafoenum-graecum* L). *Pak. J. Ann. Environ. Chem.* 9: 78-83.
- Canli, F. A. and Orhan,H.(2009). Effects of pre-harvest gibberellic acid applications on fruit quality of '0900 Ziraat' sweet cherry. *Hort. Technol*.**19**:127-129.

- Crozier, A., Kamiya, Y., Bishop, G., Yokota, T. (2000) Biosynthesis of hormones and elicitor molecules. In: Buchanan BB, Gruissem W, Jones RL (eds) Biochemistry and molecular biology of plants. American Society of Plant Physiology, Rockville, pp 850–929
- Danesh-Talab, S., Mehrafarin, A., Labbafi, M., Qavami, N., Qaderi, A. and NaghdiBadi, H. (2014). Responses of fenugreek (*Trigonellafoenum-graecum* L.) to exogenous application of plant growth regulators (PGRs). *Trakia J. Sci.* 2: 142-148.
- Darvishan, M., Moghadam, H.R.T. and Zahedi, H. (2013). The effects of foliar application of ascorbic acid (vit-C) on physiological and biochemical changes of corn (*Zea mays* L.) under irrigation with holding in different growth stages. Mydica electronic publication. **58**:195-200.
- Deotale, R. D., Mask, V.G., Sorte, N. V., Chimurkar, B. S. and Yerne A. Z. (1998). Effect of GA3 and IAA on morpho-physiological parameters of soybean. J. Soils and Crops.8(1):91-94. (Cited from Field Crop Abst. 1998. 51 (11):1114.
- Desai, S.S., Chovatia, R.S. and Singh, V. (2012). Effect of different plant growth regulators and micronutrients on fruit charaters and yield of tomato cv. Gujrat Tomato-3 (GT-3). *The Asian J. Hort*.7(2):546-549.
- Edris, K.M., Islam, A.T.M.T., Chowdhury, M.S. and Haque, A.K.M.M. (1979). Detailed Soil Survey of Bangladesh, Dept. Soil Survey, Govt. People's Republic of Bangladesh. 118 p.
- EL-Keltawi, N.E.,Barham, I.H., EL-Naggar, A.I. and Rekaby, A.F. (2000). Investigations on the response of cumin plants to certain horticultural agrochemicals. I. Influence of gibberellic acid (GA<sub>3</sub>) on foliage growth fruit yield, essential oil and chemicalcompositions. *Egyptian J. Hort*.**27**(4):439-458.

- FAO. (1988). Production Year Book. Food and Agricultural Organizations of the United Nations Rome, Italy. 42: 190-193.
- Faysal, M.Z., Al-Jaleel Khalil, M.A., Hamadi, S.S., Fzaa, M.A. (2017). Effect of Gibberellic Acid and Superphosphate Fertilizer on Medical Compounds and Growth Characters of Fenugreek Plant (*Trigonellafoenumgraecum* L.) Local Variaty. *World J. Exp. Biosci.* 5: 34 – 38.
- Gadal, M.C., Manjunath, A., Nehru, S.D. and Rudresh, N.S. (2003). Studies on association of fruit colour with other traits in chilli(*Capsicum annuum* L.). *Indian J. Genetics and Plant Breeding*. 63(2):183-184.
- Geetha, K.; Sadewarte, K.T.; Mahorkar, V.K.; Joshi, P.S. and Deo, D.D. (2000). A note on the effect of foliar application of plant growth regulators on seed yield in China aster. *Orrisa J. Horti*.**28**(2):113-114.
- Gelmesa, D., Abebie, B. and Desalegn, L.(2010).Effects of gibberellic acid and 2,4-dichlorophenoxyacetic acidsprayon fruit yield and quality of tomato(*lycopersiconesculentum* Mill.). J. *Plant Breeding and Crop Sci.* 2(10):316-324.
- Gomez, K.A. and Gomez, A.A. (1984). Statistical procedures for agricultural research. 2<sup>nd</sup>edn. John Wiley and Sons. New York. 680p.
- Gupta, V., Pratap, V. and Bhadauria, S. and Aarwal, R. L. (2011). Effect of nitrogen and split dosees of potassium on quality aspects of Brassica spp. *African J. Agri. Res.*6(2).pp. 285-288.
- Gupta, D.K., Yadav, S.S. and Gour, K.(2009). Response of fenugreek (*Trigonellafoenum*-graecum) to varying levels of sulphur and bioregulators. Published by S.K.N. College of Agriculture in National Seminar on "Spices and Aromatic Plants in 21st Century India", pp. 67.
- Idrees, M., khan, M.A., Aftab, T. and Naeem, M. (2010). Synergistic effects of Gibberellic acid and Triacontanol on growth, physiology, enzyme activities

and essential oil content of *Corianderumsativum* L. The Asian and Australasian J.f Plant Sci. Biotech.**4**(1):24-29.

- Jagtap, D. K., Gaikwad, R.B., Thakare, U.G. and Jakhi, P.S. (2013). Effect of vermiwash and gibberellic acid on seed germination in fenugreek (*Trigonellafoenum-graecum* L.). *Int. J. Biotech. Biosci.*3(4): 230-234.
- Jamal, U. A. F. M., Hossan, M. J., Islam, M. S. and Mehraj, H. (2012). Strawberry growth and yield responses to GA<sub>3</sub> concentrations. *J. Exp. Bio Sci.*3(2): 51-56.
- Karam, N.S, and AL-Salem, M.(2001). Breaking dormancy in Arbutus and rachnaL. seeds by stratification and gibberellic acid. *Seed Sci. Technol.* 29:51–56.
- Kazemi, M. (2014). Effect of Gibberellic Acid and potassium Nitrate spray on vegetative growth and reproductive characteristics of tomato. J. Biol.Env. Sci.8(22):1-9.
- Khan, N.A. (1996). Effect of gibberellic acid on carbonic anhydrase photosynthesis, growth and yield of mustard. *BiologiaPlantarum*.**38**(1):145-147.
- King, R.W., Evans, L.T. (2003). Gibberellins and flowering of grasses and cereals: prising open the lid of the "Florigen" black box. Ann. Rev.*Plant Physiol. Plant Mol. Biol.*54:307–328
- KrishiProjukti Hat Boi (2016). Bangladesh Agricultural Research Institute (BARI). Published in 2017.
- Krishnaveni, V., Padmalatha, T., Vijaya Padma, S.S. and Prasad, A.L.N. (2014). Effect of pinching and plant growth regulators on growth and flowering in fenugreek (*TrigonellafoenumgraecumL.*). *Plant Archives.* **14**(2): 901-907.

- Kumar, A., Biswas, T.K., Singh, N. and Lal, E.P. (2014). Effect of gibberellic acid on growth, quality and yield of tomato (*Lycopersiconesculentum* Mill.). *IOSRR J. Agric. Veterinary Sci.*7(7):28-30.
- Kumar, R., bakshi, P., Srivastava, J. N. and Sravanan, S. (2012). Influence of plant growth regulaotrs on growth, yield and quality of apple cv. Starking Delicious. *Indian J. Hort.***60**(2): 143-146.
- Kumar, S. Malik, T.P. and Tehlan, S.K. (2018). Effect of Gibberellic Acid on Growth and Seed Yield of Coriander (Coriandrumsativum L.). Int. J. Curr. Microbiol. App. Sci.7(9): 2558-2566.
- Kumar, Vijay and Ray, N. (2000). Effect of plant growth regulators on cauliflower cv. Pant Subhra. *The Orissa J.Hort.* **28**(1):65-67.
- Lee, H.S. (1990). Effect of pre-sowing seed treatments with GA3 and IAA on flowering and yield components in groundnuts. *Korean J. Crop Sci.* 35(1): 1-9.
- Lenahan, O. M., Whiting, M. D. and Elfving, D. C. (2006). Gibberelic acid inhibits floral bud induction and improves 'Bing' sweet cherry fruit quality. *Hort. Sci.***41**(3): 654-659.
- Ling, Q., Huang, W. and Jarvis, P. (2011). Use of a SPAD-502 meter to measure leaf chlorophyll concentration in Arabidopsis thaliana. Photosynth Res. 108(1):89.
- Martin, R.F., Domenech, C., Olmedo, E.C. (2000) Ent-Kaurene and squalene synthesis in F. fujikuroi cell-free extracts. Phytochemistry, **54**: 723-728
- Maske, V. G., Deotale, R.D. Sorte, N. B., Gorammagar, H. B. and Chore, C. N. (1998). Influence of GA3 and NAA on growth and yield contributing parameters of soybean. J. Soils Crops, 8(1): 20-21.

- Max, B. (1992). This and That: The essential pharmacology of herbs and spices Trends. *Pharma. Sci.* **13**: 15–20.
- Meena, S.S., Mehta, R.S., Bairwa, M. and Meena, R.D. (2014). Productivity and profitability of fenugreek (*Trigonellafoenum-graecum* L.) as influenced by bio-fertilizers and plant growth regulators. *Legume Res.*, 37(6): 646-650.
- Mehrafarin, A., Naghdi-Badi, H. Noormohammadi, G. Zand, E. Rezazadeh, S. H., and Qaderi, A. (2011). Effects of environmental factors and methanol on germination and emergence of Persian fenugreek (Trigonellafoenumgraecum L.). *African J. Agril. Res.* 6(19): 4631-4641.
- Moniruzzaman, M., Khatoon, R., Hossain, M.F.B., Jamil, M.K. and Issssslam, M.N. (2014).Effect of GA3 and NAA on the effects of various plant growth regulators on growth, quality and physiology of Capsicum annum L. The Asian and Australasian J. plant Sci. Biotech. 4(1):24-29.
- Nandini, V., Devaraj, S. N. and Devaraj, H. (2007). A fibre cocktail of fenugreek, guar gumand wheat bran reduces oxidative modification of LDL induced by an atherogenic diet in rats. *Mole.Cell Bio.* **294**: 145–153.
- Natesh, N., vyakaranhal, B.S., Gouda, M.S. and Deshpande, V.K. (2005). Influence of growth regulators on growth, seed yield and quality of chilli cv. ByadgiKaddi. *Karnataka J. Agric. Sci.***18**(1):36-38.
- Netam, J.L. and Sharma, R. (2014).Effecacy of plant growth regulators on growth characters and yield attributes in brinjal(*Solanum annum* L.) cv. Brinjal. IOSR J. Agric. and Veterinary Sci.7(7):27-30.
- Online (2004). <u>http://www.columbia.edu/itc/barnard/biology/biobc2004/edit/experiments</u> /Experiment1-Spec.pdf
- Ouzounidou, G., Ilias, I., Giannakouula, N. and Papadopoulou, P. (2010). Comparative study on the effects of various plant growth regulators on

growth, quality and physiology of *Capsicum annum* L. *Pak. L. Bot.* **42**(2):805-814.

- Ozguven, A., Yilnaz, C., Hietaranta, T., Linna, M., Palonen, P. and Parikka, P.(2002). The effect of gibberellic acid treatment on the yield and fruit quality of strawberry cv. Camarosa. *Acta Hort*.**567**: 260 -277.
- Panwar, P. S., Jagtap, D. D., Garad, B. V. and Shirsath, H. K. (2005). Effect of plant growth regulators on maturity, yield and fruit weight of pomrgranate cv. Mridula. *Adv. Plant Sci.*18 (1): 167-170.
- Pariari, A., M. N. Imam, R. Das, S. M. Choudhary and R. Chatterjee (2007). Growth and yield of fenugreek (*Trigonellafoenum-graecum* Linn) as influenced by growth regulators. J. Int.Academician., 11(1): 24-27.
- Paroussi, G., Voyiatzis, D. G., Paroussis, E. and Drogoudi, P. D. (2002). Growth, flowering and yield responses to GA3 of strawberry grown under different environmental conditions. *ScientiaHort.*.96: 103-113.
- Paspatis, E.A. (1995). Effect of GA<sub>3</sub>application and nitrogen fertilization on yield and quality of celery. *Annals del'InstitutePhytopathologiqueBenaki*.**17**(2):131-139.
- Patil, C.N., Mahorkar, V.K., Dod, V.N., Peshattiwar, P.D., Kayande, N.V. and Gomase, D.G.(2008). Effect of seed treatment with gibberellin acid and malic hydrazideon growth, seed yield and quality of okra *cv*. ParbhaniKranti. The Asian J. Hort.**3**(1):74-78.
- Perez, de camacaroM, Mogollon, N., Ojeda, M., Gimenez, A. and Colmenenares,
  C. (2009). The effect of CPPU and gibberellic acid on the cluster characteristics of seedless table grape. *Ciencia e Agrotech.*27 (2): 305-311.
- Qayum, R. A., Bhat, A. R. and Mir, M. A. (2002). Effect of growth regulators on physiochemical characteristics and maturity of apple (MalusdomesticaBorkh.) cv.Red Delicious. *Appl. Biol. Res.* 4(1/2): 67-70.

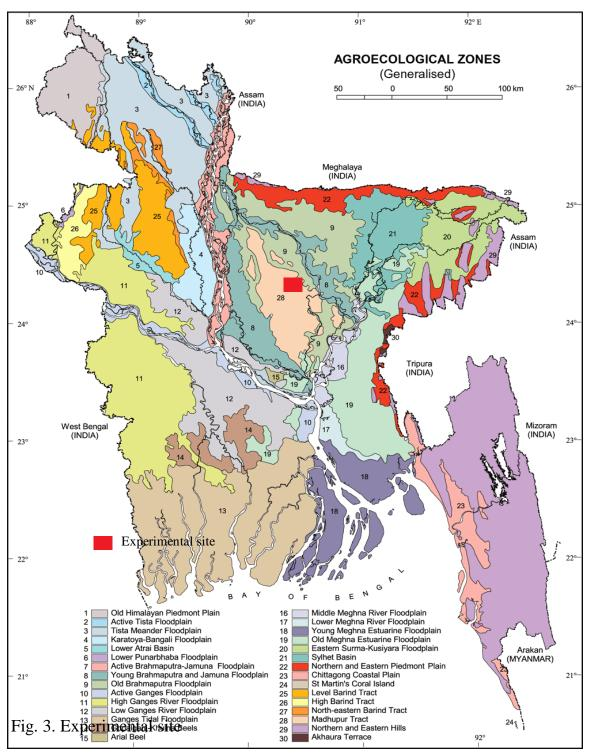
- Racsko, K. and Collins, M. D. (2006). Effect of foliar application of navirol in sweet cherry and European plum. *Acta Hort*.44(12):77-79.
- Rahman, M.S., Islam, N., Tahar, M.A. and Karim, M.A. (2004). Influence of GA<sub>3</sub> and MH and Their Time of Spray on Morphology, Yield Contributing Characters and Yield of Soybean. *Asian J. Plant Sci.* 3(5): 1682-3974.
- Reddy, P. and Prasad, M. (2012). Effect of growth regulators on fruit Characters and yield of pomegranate Cv.Ganesha. *International Journal of Plant, Animal and Environment Sci.*2:91-93.
- Reinoso, H., Dauría, C., Luna, V., Pharis, R., Bottini, R. (2002) Dormancy in peach (Prunuspersica L.) flower buds VI. Effects of gibberellins and an acylcyclohexanedione (*Cimectacarb*) on bud morphogenesis in field experiments with orchard trees and on cuttings. *Can J. Bot.*80:656–663.
- Roussos, P. A., Denaxa, N. K. and Damvakaris, T. (2009). Strawberry fruit quality attributes after application of plants growth stimulating compound. *Scientia Hort*.**119**(2):138-146.
- Shankaranarayana, V., Venkataramana, P., Fathima, P.S., Reddy, V.S.N. and Reddy, M.N.N.(2000). Evaluation of biological efficiency of intercropping systems in groundnut. *Crop Res.Hisar*. **19**(3)385-390.
- Sharma, and Ananda. (2004). Effect of pre-bloom foliar application of plant bioregulators on growth, fruiting, and quality of apple under warmer agroclimatic conditions. *Acta Hort*.**662**: 353-357.
- Sharma, R. R. and Singh, R. (2008). GA<sub>3</sub> influence incidence of fruit malformation, berry yield and fruit quality instrawberry (Fragaria x ananassaDuch.). *ActaHorticulturae*. 842: 737-740.
- Shihid, M.R., Amjad, M., Ziaf, K., Jahangir, M.M., Ahmad, S., Iqbal, Q. and Nawaz, A. (2013).Growth, yield and seed production of okra as influenced by different growth regulators. *Pakistan J. Agric. Sci.***50**(3):387-392.

- Singh, A. and Singh, J.N. (2006). Studies on influence of biofertilizers and bioregulators on flowering, yield and fruit quality of strawberry cv. Sweet Charlie. Ann. Agric.Res..27 (3): 261 -264.
- Singh, D.B and Sharma, T.V.R.S. (1996). Effect of GA3, NAA and 2,4-D on growth andyield of cowpea [vignaunguiculata (L.) Walf.] varietyArkaGarima. Flora and Fauna.2(1):5-6.
- Singh, Poonam, Tewari, N. and Katiyar, P.K. (2002). Pre-treatment with growth regulators and their effect on growth and bulb production of onion (*Allium cepa* L.). Prog. Agric. 2(2):181 -182.
- Singh, R.K.; Singh, G.P. and Singh, V.K. (1999). Effect of plant growth regulators and green fruit picking on seed production of bhindi[Abelmoschusesculentus (L.) Moench.]. J. App. Biol.9(1):31-34.
- Sponsel VM (2003). Gibberellins. In: Henry HL, Norman AW (eds) Encyclopedia of hormones, vol 2. Academic, pp 29–40
- Syamal, M.M., Bordoloi, B. and Pakkiyanathan, K. (2010). Influence of plant growth substances on vegetative growth, flowering, fruiting and fruit quality of papaya. *Indian j. Hort.* **67**(2): 173-176.
- Tripathi, V.K. and Shukla, P.K. (2006). Effect of plant bio-regulators on growth, yield and quality of strawberry cv. Chandler. J. *Asian Hort*.**2**(4): 260-263.
- Tuan, N.M. and Chung–Ruey, Y. (2013). Effect of gibberellic acid and 2,4dichlorophenoxyacetic acid on fruit development and fruit quality of wax apple. World Aca. Sci. Eng. Technolo. 77:280–286.
- UNDP. (1988). Land Resource Apprisal of Bangladesh for Agricultural Development Report 2: Agro-ecological Regions of Bangladesh, FAO, Rome, Italy. p. 577.

- Vandana, P, and Verma, L.R. (2014). Effect of spray treatment of growth substances at different stages on growth and yield of sweet pepper (*Capsicum annum* L.) cv. Indra under green house. *Int. J. Life Sci. Res.* 2(4):235-240.
- Verma, D. K., Kumar, S. and Arora, R.L. (2005). Correlation studies on N and GA<sub>3</sub> with vegetative growth, flowering, fruiting and leaf nutrient status in low chill plum cv. Titron. *ActaHorticulturae*. **696**: 233-236.
- Verma, P. (2002). Studies on effect of different plant growth regulators and their modes of application on growth, yield and quality of coriander (*Coriandrumsativum* L.) cv. Rcr.435. Ph.D. Thesis, RCA, MPUAT, Udaipur.
- Vyas-Amit, S, Patel Nailesh, G. Panchal Aashish, H. Patel Rameshwar, K. and Patel Madhabhai, M. (2010). Anti- arthritic and vascular protective effects of fenugreek. Boswelliaserrata and Acacia catechu alone and in combinations. PharmaSciMoni. Vol. 1, Issue-2.
- Webster, A.D., Spencer, J.E., Dover, C. andAtkinson, C.J. (2006). The Influence of sprays of Gibberellic Acid (GA<sub>3</sub>) and aminoethoxy vinyl glycine (Avg) on fruit abscission, fruit ripening and quality of two sweet cherry cultivars. *Acta Hort*.727:467–472.
- Willemsens. (2000). Effect of Gibberellic Acid on fruit quality and yield of cheery. Scientia Hort.121 (2): 171-175.
- Xue, W., Li, X. Zhang, J. Liu, Y. Wang, Z. H. and Zhang, R. J. (2007). Effect of Trigonellafoenum- graecum (fenugreek) extract on blood glucose, blood lipid and hemorheological properties in streptozotocin-induced diabetic rats. Asian Pak. J. Clin. Nutr. 16 (1):422-426.

# **APPENDICES**

Appendix I. Agro-Ecological Zone of Bangladesh showing the experimental location



Year	Month	Air te	emperature	(°C)	Relative	Rainfall
		Max	Min	Mean	humidity (%)	(mm)
2017	November	28.60	8.52	18.56	56.75	14.40
2017	December	25.50	6.70	16.10	54.80	0.0
2018	January	23.80	11.70	17.75	46.20	0.0
2018	February	22.75	14.26	18.51	37.90	0.0
2018	March	35.20	21.00	28.10	52.44	20.4

Appendix II. Monthly records of air temperature, relative humidity and rainfall during the period from January 2018 to December 2018.

Source: Bangladesh Meteorological Department (Climate division), Agargaon, Dhaka-1212.

Appendix III. Characteristics of experimental soil analyzed at Soil Resources Development Institute (SRDI), Farmgate, Dhaka.

Morphological features	Characteristics
Location	Agronomy Farm, SAU, Dhaka
AEZ	Modhupur Tract (28)
General Soil Type	Shallow red brown terrace soil
Land type	High land
Soil series	Tejgaon
Topography	Fairly leveled
Flood level	Above flood level
Drainage	Well drained
Cropping pattern	Not Applicable

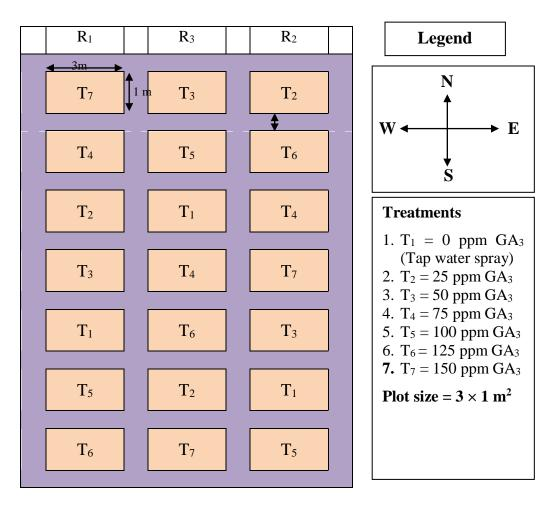
A. Morphological characteristics of the experimental field

Source: Soil Resource Development Institute (SRDI)

## B. Physical and chemical properties of the initial soil

Characteristics	Value
Partical size analysis % Sand	27
%Silt	43
% Clay	30
Textural class	Silty Clay Loam (ISSS)
pH	5.6
Organic carbon (%)	0.45
Organic matter (%)	0.78
Total N (%)	0.03
Available P (ppm)	20
Exchangeable K (me/100 g soil)	0.1
Available S (ppm)	45

Source: Soil Resource Development Institute (SRDI)



Appendix IV. Layout of the experiment field

Fig. 4. Layout of the experimental plot

~	DF	Mean squareof plant height					
Source		45 DAS	60 DAS	75 DAS	90 DAS	105	At
						DAS	harvest
Replication	2	0.282	4.034	8.415	1.233	1.459	1.579
Factor A	6	5.644**	57.34*	36.99*	24.23*	25.63*	27.75*
Error	12	1.475	4.371	1.773	6.067	6.428	6.954

Appendix V. Mean	square of	plant height	(cm)
------------------	-----------	--------------	------

Appendix VI. Mean square of number of leaves plant<sup>-1</sup>

Source	DF	Number of leaves plant <sup>-1</sup>						
	21	45 DAS	60 DAS	75 DAS	90 DAS	105 DAS	At harvest	
Replication	2	5.475	1.063	46.834	1.908	7.011	12.812	
Factor A	6	25.28**	21.69*	240.89*	569.84*	646.60*	654.98*	
Error	12	6.654	2.894	28.052	3.599	4.189	3.187	

\* = Significant at 5% level \*\* = Significant at 1% level

Appendix VII. Mean square of no. of primary branches plant<sup>-1</sup> at harvest

Source	DF	No. of primary branches plant <sup>-1</sup>
Replication	2	0.042
Factor A	6	4.625*
Error	12	0.057

\* = Significant at 5% level \*\* = Significant at 1% level

Appendix VIII. Mean square of chlorophyll content and absorbance reading of fenugreek affected by different levels of GA<sub>3</sub> application

Source	DF	SPAD value							
		content b	ophyll by SPAD eter 75 DAS	Absorbance reading by spectrophotometer at 645 ηm 60 DAS 75 DAS		Absorbance reading by spectrophotometer at 663 nm 60 DAS 75 DAS			
		00 DAS	15 DAS	00 DAS	15 DAS	00 DAS	15 DAS		
Replication	2	12.765	2.450	0.001	0.001	0.001	0.001		
Factor A	6	17.04*	13.96*	0.004**	0.008**	0.003**	0.004**		
Error	12	2.702	7.823	0.001	0.0010	0.000	0.002		

\* = Significant at 5% level \*\* = Significant at 1% level

Appendix IX. Mean square of yield contributing parameters of fenugreek affected by different levels of GA<sub>3</sub> application

		Mean square of yield contributing parameters							
Source	DF	Days to	Days to	Days to	Days to	Productivi	Days to		
		$1^{st}$	50%	reproducti	pod	ty	maturity		
		floweri	flowering	ve stage	developme	(kg/ha/day			
		ng			nt period	s)			
Replication	2	2.042	2.042	0.481	0.646	0.371	0.433		
Factor A	6	NS	NS	NS	NS	22.781*	0.391*		
Error	12	1.958	1.958	0.374	0.814	0.533	0.726		

\* = Significant at 5% level \*\* = Significant at 1% level

Appendix X. Mean square of yield contributing parameters of fenugreek affected by different levels of GA<sub>3</sub> application

Source	DF	Mean square of yield contributing parameters						
		No. of pods plant <sup>-1</sup>	No. of seeds pod <sup>-1</sup>	No. of seeds plant <sup>-1</sup>	Seed weight plant <sup>-1</sup> (g)	1000 seed weight (g)	Pod length (cm)	
Replication	2	1.767	0.236	455.092	0.023	0.207	0.081	
Factor A	6	230.34*	2.022*	70870.9*	3.321*	0.465*	0.254*	
Error	12	5.094	0.387	2156.79	0.065	0.070	0.101	

\* = Significant at 5% level \*\* = Significant at 1% level

Appendix XI. Mean square of yield parameters of fenugreek affected by different levels of GA<sub>3</sub>

Source	DF	Mean square of yield parameters					
		Seed yield	Stover yield	Biological	Harvest		
	DF	$ha^{-1}(kg)$ $ha^{-1}(kg)$ yield $ha^{-1}$		yield ha <sup>-1</sup>	index (%)		
				(kg)			
Replication	2	528.552	73.463	289.95	1.434		
Factor A	б	3196.07*	2768.05*	1226.95*	46.23*		
Error	12	72.233	488.124	74.440	2.738		

\* = Significant at 5% level \*\* = Significant at 1% level