# STUDY ON GROWTH, PHENOPHASE AND YIELD ATTRIBUTES OF MODERN AMAN RICE (Oryza sativa L.) VARIETIES

S. M. AHASHAN HABIB



# DEPARTMENT OF AGRICULTURAL BOTANY SHER-E-BANGLA AGRICULTURAL UNIVERSITY DHAKA- 1207

DECEMBER, 2018

# STUDY ON GROWTH, PHENOPHASE AND YIELD ATTRIBUTES OF MODERN AMAN RICE (Oryza sativa L.) VARIETIES

BY

## S.M. AHASHAN HABIB

**REG. NO. : 16-07578** 

A Thesis

Submitted to the Institute of Agricultural Botany Sher-e-Bangla Agricultural University, Dhaka in partial fulfillment of the requirements for the degree of

**MASTER OF SCIENCE** 

IN

## AGRICULTURAL BOTANY SEMESTER: JANUARY-JUNE, 2017

## **APPROVED BY:**

Prof. Dr. Md. Moinul Haque Department of Agricultural Botany SAU, Dhaka Supervisor Prof. Dr. Nasima Akhter Department of Agricultural Botany SAU, Dhaka Co-Supervisor

**Prof. Dr. Nasima Akhter** Chairman Examination Committee

## ACKNOWLEDGEMENTS

All glory to Almighty "Allah" who bestowed me with knowledge and wisdom. Allah has enabled me to complete the research work and prepare a thesis for the degree of Master of Science (M.S.) in Agricultural Botany.

At the outset, I feel much pleasure to express my gratitude, sincere appreciation and heartfelt indebtedness to my reverend research supervisor, **Dr. Md. Moinul Haque**, Professor, Department of Agricultural Botany, Shere-Bangla Agricultural University, Dhaka, Bangladesh for his scholastic guidance, support, encouragement, valuable suggestions and constructive criticism constant encouragement and supports during the entire tenure of the research work and writing up the thesis are gratefully acknowledged.

I also express my gratefulness to respected co-supervisor, **Dr. Nasima Akhter**, Professor, Department of Agricultural Botany, Sher-e-Bangla Agricultural University, Dhaka, Bangladesh for his constant inspiration, valuable suggestions, cordial help, heartiest co-operation, providing all facilities and supports which were needed to completing the research work.

I would like to express my deepest respect and thanks to all my honorable teachers of the Department of Agricultural Botany, Sher-e-Bangla Agricultural University, Dhaka, Bangladesh for their keen interest, valuable suggestions, instruction and laboratory support to conduct the research.

Thanks are also extended to all staffs of the Department of Agricultural Botany, Sher-e-Bangla Agricultural University, Dhaka, Bangladesh for their kind support and sincere co-operation during my research work.

Finally, I express my deepest sense of gratitude to my beloved parents, brothers, sisters, other family members, relatives, well-wishers and friends for their inspiration, help and encouragement throughout the study.

Dated: June, 2018 Place: SAU, Dhaka The Author

# STUDY ON GROWTH, PHENOPHASE AND YIELD ATTRIBUTES OF MODERN AMAN RICE (Oryza sativa L.) VARIETIES

#### ABSTRACT

A field experiment was conducted at the Experimental Field of Sher-e-Bangla Agricultural University, Dhaka from July to December, 2017 to investigate the comparative morphological, phenological and yield traits of some Aman rice varieties. Ten BRRI released Aman rice varieties viz. BRRI dhan40, BRRI dhan41, BRRI dhan44, BRRI dhan51, BRRI dhan52, BRRI dhan53, BRRI dhan54, BRRI dhan56, BRRI dhan57 and BRRI dhan62 were used as test crops. The experiment was laid out in RCBD design with three replications. Among the studied characters, plant height, number of total tillers hill<sup>-1</sup>, flag leaf length, flag leaf breath, flag leaf area, penultimate leaf length, penultimate leaf area, panicle length, 1000-grain weight, grain yield and biological yields were significantly varied due to varietal difference. BRRI dhan44 produced the highest number oftotal tillers hill<sup>-1</sup> (21.1), flag leaf area (85.33 cm<sup>2</sup>) and penultimate leaf area (93.83 cm<sup>2</sup>), productive tillers hill<sup>-1</sup> (20.0), fertile grains panicle<sup>-1</sup> (124.11) and least number of non- productive tillers hill<sup>-1</sup> (1.5) and sterile grains panicle<sup>-1</sup> (7.39) followed by BRRI dhan54 produced the number of total tillers hill<sup>-1</sup> (17.0), flag leaf area (74.86 cm<sup>2</sup>) and penultimate leaf area  $(88.36 \text{ cm}^2)$ . BRRI dhan44 takes the minimum time for panicle initiation (70) days), booting stage(80 days), panicle emergence (83 days), 50% flowering (91 days), milky stage (100 days) and dough stage (109 days) among all Aman varieties. BRRI dhan62 produced the lowestnumber of total tillers hill<sup>-1</sup> (10.5), flag leaf area  $(37.89 \text{ cm}^2)$  and penultimate leaf area  $(33.47 \text{ cm}^2)$ . The yield contributing attributes viz. 1000-grain weight (36.38 g), The grain yield (6.23 t ha<sup>-1</sup>) and biological yields (15.58 t ha<sup>-1</sup>) were produced by BRRI dhan44which were the highest followed by1000-grain weight (35.00 g). The grain yield (5.27 t ha<sup>-1</sup>) and biological yields (14.23 t ha<sup>-1</sup>) were produced by BRRI dhan54. BRRI dhan62 produced1000-grain weight (24.13 g). The lowest grain yield (3.74 t ha<sup>-1</sup>) and biological yields (11.22 t ha<sup>-1</sup>) were produced by BRRI dhan62.

# LIST OF CONTENTS

CHAPTER	TITLE	PAGE
	Acknowledgements	i
	Abstract	ii
	List of contents	iii
	List of tables	vii
	List of figures	viii
	List of appendices	ix
	List of abbreviation	x
1	Introduction	1-3
2	<b>Review of Literature</b>	4-12
2.1	Effect of variety	4
2.1.1	Effect on growth characters	4
2.1.1.1	Plant height	4
2.1.1.2	Tillering pattern	5
2.1.1.3	Leaf area index	5
2.1.1.4	Totaldry matter production	6
2.1.2	Effect on yield contributing characters	6
2.1.2.1	Effectivetillers hill <sup>-1</sup>	7
2.1.2.1	Panicle length and 1000-grain weight	7
2.1.3	Effect on grain yield and straw yield	8
2.1.4	Effect of spacing	11
2.1.5	Effect of date of harvesting	12
3	Materials and Methods	13-22
3.1	Description of the experimental site	13
3.1.1	Location	13
3.1.2	Soil	13
3.1.3	Climate and weather	13
3.2	Experimental treatments	14

CHAPTER	TITLE	PAGE	
3.3	Test crop	14	
3.4	Fertilization	15	
3.5	Experimental design and layout	15	
3.6	Procedure of the Experiment	15	
3.6.1	Raising of seedlings	15	
3.6.1.1	Seed collection	15	
3.6.1.2	Seed sprouting	15	
3.6.1.3	Preparation of seedling nursery and seed sowing	15	
3.6.2	Preparation of experimental land	15	
3.6.3	Application of fertilizers and manures	16	
3.6.4	The uprooting of seedlings	16	
3.6.5	Planting technique	16	
3.6.5.1	Transplanting	16	
3.6.6	Intercultural operations	16	
3.6.6.1	Gap filling	16	
3.6.6.2	Weeding	17	
3.6.6.3	Irrigation and drainage	17	
3.6.6.4	Bund repairing	17	
3.6.6.5	Plant protection measure	17	
3.6.7	Harvesting and post-harvest process	17	
3.7	Collection of plant sample	17	
3.8	Data recorded	17	
3.9	Data collection	18	
3.10	Phenological data	18	
3.10.1	Panicle initiation	19	
3.10.2	Booting stage	19	
3.10.3	Heading stage	19	
3.10.4	Flowering stage	19	
3.10.5	Milky stage	19	

CHAPTER	TITLE	PAGE	
3.10.6	Dough stage	19	
3.10.7	Maturity stage	19	
3.11	Morphological and yield contributing data	19	
3.11.1	Plant height	19	
3.11.2	Flag leaf length	20	
3.11.3	Flag leaf breadth	20	
3.11.4	Flag leaf area	20	
3.11.5	Penultimate leaf length	20	
3.11.6	Penultimate leaf breadth	20	
3.11.7	Penultimate leaf area	20	
3.11.8	Number of total tillers hill-1	20	
3.11.9	Number of productive tillers hill-1	20	
3.11.10	Number of non-productive tillers hill-1	20	
3.11.11	Panicle length	21	
3.11.12	Number of grains panicle <sup>-1</sup>	21	
3.11.13	Number of fertile grains panicle <sup>-1</sup>	21	
3.11.14	Number of sterile grains panicle <sup>-1</sup>	21	
3.11.15	1000-grains weight	21	
3.11.16	Grain yield	21	
3.11.17	Straw yield	21	
3.11.18	Biological yield	22	
3.11.19	Harvest index	22	
3.12	Statistical analysis	22	
4	<b>Results and Discussion</b>	23-32	
4.1	Plant height	23	
4.2	Tillers hill <sup>-1</sup>	23	
4.3	Penultimate leaf length	24	
4.4	Penultimate leaf breadth	24	
4.5	Penultimate leaf area	24	
4.6	Flag leaf length	25	

CHAPTER	TITLE	PAGE	
4.7	Flag leaf breadth	25	
4.8	Flag leaf area	25	
4.9	Panicle length	26	
4.10	Days of panicle initiation	27	
4.11	Booting stage	27	
4.12	Panicle emergence	27	
4.13	Days to 50% flowering	27	
4.14	Milky stage	28	
4.15	Dough stage	28	
4.16	Maturity	28	
4.17	Yield and yield attributes	29	
4.17.1	Number of productive tillers hill <sup>-1</sup>	29	
4.17.2	Non-productive tillers hill <sup>-1</sup>	29	
4.17.3	Grains panicle <sup>-1</sup>	29	
4.17.4	Fertile grains panicle <sup>-1</sup>	29	
4.17.5	Sterile grains panicle <sup>-1</sup>	30	
4.17.6	1000-grain weight	30	
4.17.7	Grain yield	31	
4.17.8	Straw yield	31	
4.17.9	Biological yield	32	
4.17.10	Harvest index	32	
5	Summary and Conclusion	33-35	
	References	36-42	
	Appendices	43-46	

## LIST OF TABLES

SI. NO.	TITLE	PAGE
1	Characteristics of existing <i>Aman</i> rice varieties used in the present research	14
2	Effect of different varieties on plant height and tillers per hill in <i>Aman</i> rice	24
3	Effect of different varieties on morphological parameters and panicle length of <i>Aman</i> rice	25
4	Effect of different varieties on morphological parameters of of <i>Aman</i> rice	26
5a	Differences among <i>Aman</i> rice varieties in relation to phenological parameters	27
5b	Differences among <i>Aman</i> rice varieties in relation to phenological parameters	28
6	Effect of <i>Aman</i> rice varieties on yield and yield contributing traits of <i>Aman</i> rice	30
7	Yield contributing parameters of <i>Aman</i> rice as influenced by varieties	31

## LIST OF FIGURES

Sl. NO.	TITLE	PAGE
1	Effect of different varieties on biological yield of <i>Aman</i> rice	32
2	Effect of different varieties on harvest index (%) of <i>Aman</i> rice	32

## LIST OF APPENDICES

SL. NO.	TITLE	PAGE
Ι	Experiment was conducted in Sher-e-Bangla Agricultural University, Dhaka (AEZ-28) on the map of Agro-ecological Zones of Bangladesh	43
Π	Physical and chemical properties of experimental soil analyzed at Soil Resources Development Institute (SRDI), Farm gate, Dhaka	44
III	Monthly average air temperature, rainfall and relative humidity of the experimental site during the period from July to November 2017	44
IV	Analysis of variance of the data of penultimate leaf in <i>Aman</i> rice	45
V	Analysis of variance of the data of flag leaf in <i>Aman</i> rice	45
VIa	Analysis of variance of the data of Phenophase in <i>Aman</i> rice	45
VIb	Analysis of variance of the data of Phenophase in <i>Aman</i> rice	45
VII	Analysis of variance of the data on plant height and Number of leaves per hill, Number of tillers hill <sup>-1</sup> , Panicle length, Grains panicle <sup>-1</sup> , of rice as influenced by cultivation system and different variety	46
VIII	Analysis of variance of the data on yield and yield contributing character of rice as influenced by different variety	46

## LIST OF ABBREVIATIONS

- % Percent
- AEZ Agro-Ecological Zone
- BBS Bangladesh Bureau of Statistics
- BRRI Bangladesh Rice Research Institute
  - PI Panicle Initiation
  - PE Panicle Emergence
- Cont'd Continued
  - CV% Percentage of Coefficient of Variance
  - DAF Days after flowering
  - DAT Days after transplanting
    - DF Degree of freedom
  - DM Dry matter
  - et al. and others
  - FAO Food and Agriculture Organization
- FAOSTAT Food and Agriculture Organization Corporate
  - GDP Gross Domestic Product
  - IRRI International Rice Research Institute
    - Kg Kilogram
  - LAI Leaf area index
  - LSD Least significant difference
    - m<sup>2</sup> Square meter
  - Mt/ha Million ton per hectare
    - MV Modern varieties
  - t ha<sup>-1</sup> Ton per hectare
  - UNDP United Nations Development Program
  - USDA United States Department of Agriculture
    - viz. Namely

#### **CHAPTER I**

## **INTRODUCTION**

Bangladesh is an agrarian country with a huge population. The agriculture of our country is governed by intensive rice (*Oryza sativa* L.) cultivation. Rice is the staple food crop in Bangladesh and the cropping pattern of the country is predominately rice-based. Bangladesh is the 4<sup>th</sup> largest country of the world on in respect of rice cultivation (BBS, 2012). The population of Bangladesh is growing by two million every year and may increase by another 30 million over the next 20 years. Thus, Bangladesh will require about 27.26 million tons of rice for the year 2020 (BRRI, 2011). About 77 per cent of cropped area of Bangladesh is used for rice production, with annual production of 33.83 million ton from 11.41 million ha of land which contributes about 19.60 per cent of the country's GDP (BBS, 2013). The total area and production of rice in Bangladesh are about 11.3 million hectares and 35.06 million metric tons, respectively (AIS, 2017).

The increase rate of population and decreasing rate of agricultural land are 1.42 and 1%, respectively (BBS, 2010). Different growth parameters, i.e. leaf area index, dry matter production and its partitioning, tillering etc progressively influenced the yield of rice (Shams, 2002). Higher grain yield of rice are the reflection of la leaf area index (LAI), leaf area duration (LAD), CGR, NAR and RGR (Thakur and Patel, 1998). International Rice Research Institute (IRRI) as well as Bangladesh Rice Research Institute (BRRI) and commercial seed companies are the pioneer of the invention of hybrid rice technology in this world and Bangladesh. The commercial seed companies of India and China has already gained positive experience in the *Boro* season during the last ten years (Sarkar *et al.*, 2016).

Bangladesh has limited land resources and huge population density resulting, horizontal expansion of rice area is impossible. The strategies and actions of Bangladeshi agriculture are guided by the goals of 'self-sufficiency' in food grain production with main focus on rice. Over 95% people depend on rice for their daily diets and it engages over 85% of the total agricultural labor force in Bangladesh. So the only avenue left is to increase production of rice by vertical means i.e. management practices. Variety itself is a genetic factor which contributes a lot in producing yield and yield components of a particular crop. The variety and neighboring growing environments directly influenced the yield components. There were marked differences in yield and ancillary characteristics among rice varieties (Chowdury and Bhuiyan, 1991 and Miah *et al.*, 1989).

The technologies regarding modern rice cultivation should be abundantly conducted to find out and develop sustainable strategies with a view to obtaining higher yield under the prevailing local conditions in *Aman* season.

Rice is grown in the country under diverse ecosystem like irrigated, rain fed and deep water conditions in three distinct overlapping seasons namely Aus, Aman and Boro. Among these three seasons, the monsoon rice, transplanted Aman covers the largest area. Aman rice varieties are generally cultivated in rain fed ecosystem which covers about 48.97% of total rice area and contributes to 38.14% of total rice production in the country (BRRI, 2012). The breeding of high yielding modern Aman varieties is an essential component of the strategy to fulfill the demand in national and international market. Short duration T. Aman-rabi crops-late Boro cropping system is a climate resilient eco-friendly technology that would help increase system productivity by 15-20% and could help towards maintaining food security in the country (Jewel et al., 2016). Short duration T. Aman rice can also create opportunity to facilitate legume pulses and green manuring crops before late *Boro* sowing which can contribute significantly to achieve the twin objectives of increasing productivity and improving the sustainability of the cropping system (Quayum et al., 2012). Some short duration T. Aman rice varieties (viz.

BRRI dhan56,BRRI dhan57) are not only photo insensitive, but also drought resistant (BRRI, 2010).

Farmers are generally replaced the local indigenous low yielding rice varieties by HYV and MV of rice developed by BRRI look forward to obtaining 20% to 30 % more yield unit<sup>-1</sup> land area (Shahjahan, 2007).

In Bangladesh as well as in the world rice research is predominantly conducted to develop modern high yielding varieties. Bangladesh Rice Research Institute (BRRI) reported that in the period 1990-91 to 2016-17, adoption of modern varieties (MV) increased area by 11% in *Boro*, 246% in *Aus*and 135% in *Aman* season rice. Additionally, *Aman* rice accounts for 50% of rice land, but due to the planting of lower yield varieties, its yield increase is the lowest (39%) (USDA, Foreign Agricultural Service, 2018).

The growth duration of local cultivars is about 150-160 days that is more than modern varieties in Bangladesh in *Aman* season. Therefore, it is true thatmodern varieties in Bangladesh in *Aman* season, crop duration can be reduced by 20-40 days. In our country some suitable rice varieties have been refined and released for cultivation in *Aman* season by BRRI. However, some of the newly introduced hybrid rice varieties are BRRI dhan40, BRRI dhan41, BRRI dhan44, BRRI dhan51, BRRI dhan52, BRRI dhan53, BRRI dhan54, BRRI dhan56, BRRI dhan57, BRRI dhan62. So it is prime need to evaluate their comparative performances in *Aman* season. Considering the above facts, the present investigation has been planned to achieve the following objectives.

- i) To study the growth, phenophase and yield of different varieties of BRRI released *Aman* rice.
- ii) To identify the best one among the studied Aman rice varieties.

#### **CHAPTER II**

#### **REVIEW OF LITERATURE**

Growth and yield potentiality affect by some growth and yield characters. In the following, available literature were reviewed on various parameters relevant to growth and yield such as plant height, effective tillers, leaf area index and total dry matter production etc.

#### 2.1 Effect of variety

Variety itself is the genetical factor which contributes a lot for producing yield and yield components. Different researcher reported the effect of rice varieties on yield contributing component and grain yield. Some available information and literature related to the effect of variety on the yield of rice are discussed below.

#### 2.1.1 Effect on growth characters

A field experiment was conducted by Mahamud *et al.*, (2013) at the experimental field of Sher-e-Bangla agricultural university during July to December 2010 to find out the effect of 1, 2, or 3 seedling(s) per hill on growth, dry matter production and yield performance of a modern inbred (BRRI dhan49) and four hybrid (BRRI hybrid dhan2, Heera, Tia and Aloron) transplant *Aman* rice varieties. They reported that rice cultivars significantly varied in growth characters, such as plant height, tillers number, chlorophyll content and dry matter weight of different plant parts, panicle length, filled grain, unfilled grain, filled grain percentage, 1000-grain weight, grain yield and straw yield.

#### 2.1.1.1 Plant height

Om *et al.*,(1998) in an experiment with hybrid rice cultivars ORI 161 and PMS 2A x IR 31802 found taller plants, more productive tillers, in ORI 161 than in PMS 2A x IR 31802.

BINA (1993) evaluated the performance of four rice varieties- IRATOM 24, BR14, BINA13 and BINA19. It was found that varieties differed significantly in respect of plant height.

BRRI (1991) conducted that plant height differed significantly among BR3, BR11, BR14, *Paijam* and *Zagali* varieties in *Boroseason*.

Hossain and Alam (1991) found that the plant height in modern rice varieties in*Boros*eason BR3, BR11, BR14 and pajam were 90.4, 94.5, 81.3 and 100.7 cm respectively.

Miah *et al.*, (1990) conducted an experiment where rice cv. *Nizersail* and mutant lines *Mut. NSI* and Mut. NSS were planted and found that plant height were greater in *Mut. NSI* than *Nizersail*.

Shamsuddin*et al.*, (1988)conducted a field trial with nine different rice varieties and observed that plant height differed significantly among varieties.

Sawant*et al.*,(1986) conducted an experiment with the new rice lines R73-1-1, R-711 and the traditional cv. *Ratna* and reported that the traditional cv. *Ratna* was the shortest.

### 2.1.1.2 Tillering pattern

Devaraju *et al.*, (1998) in a study with two rice hybrids such as *Karnataka Rice Hybrid 1* (KRH1) and Karnataka Rice Hybrid-2(KRI42) using HYV IR20 as the check variety and found that KRH2 out yielded than IR20. In IR20, the tiller number was higher than that of KRH2.

Islam (1995) in an experiment with four rice cultivars *viz*. BR10, BR11, BR22 and BR23 found that the highest number of non-bearing tillers hill<sup>-1</sup> was produced by cultivar BR11 and the lowest number was produced by the cultivar BR10.

Hossain and Alam (1991) also found that the growth characters like total tillers hill<sup>-1</sup> differed significantly among BR3, BR11, Pajam and Jaguli varieties in *Boro* season.

Idris and Matin (1990) stated that number of total tillers hill<sup>-1</sup> was identical among the six varieties studied.

#### 2.1.1.3 Leaf area index

Swain *et al.*, (2006) evaluated in a field experiment the performance of rice hybrids NRH1, NRH3, NRH4, NRH5, PA6111, PA6201, DRRH1, IR64, CR749-20-2 and Lalat conducted in Orissa, India during 1999-2000. Among the hybrids tested, PA 6201 recorded the highest leaf area index.

Roy (1999) reported that in *Nizersail*, leaf area index peaked around panicle initiation stage and in BRRI Dhan 31, although maximum leaf area index was attained at or just before heading stage, the increase of leaf area index from panicle initiation stage to heading stage was only small.

#### **2.1.1.4 Totaldry matter production**

Amin *et al.*,(2006) conducted a field experiment to find out the influence of variable doses of N fertilizer on growth, tillering and yield of three traditional rice varieties (*viz. Jharapajam, Lalmota, Bansfulchikon*) was compared with that of a modern variety (*viz.* KK-4) and reported that traditional varieties accumulated higher amount of vegetative dry matter than the modern variety.

Son *et al.*,(1998) reported that dry matter production of four inbred lines of rice (low-tillering large panicle type), YR15965ACP33, YR17104ACP5, YR16510-B-B-B-9, and YR16512-B-B-B-10, and cv. *Namcheonbyeo* and *Daesanbyeo*, were evaluated at plant densities of 10 to 300 plants m<sup>-2</sup> and reported that dry matter production of low-tillering large panicle type rice was lower than that of *Namcheonbyeo* regardless of plant density.

#### **2.1.2 Effect on yield contributing characters**

Sarkar *et al.*, (2016) conducted a field experiment at the experimental farm, Sher-e-Bangla Agricultural University, Bangladesh during the period from April to November 2013 along with five hybrid varieties (Aloron, BRRI hybrid dhan 2, Shakti 2, Suborna 8 and Tia) and one inbred check variety (BRRI dhan 33) to investigate the comparative performance of five selected hybrid rice varieties in *Aman* Season. They found that the hybrid varieties showed higher yield attributes *viz*. effective tillers hill<sup>-1</sup>, 1000-grain weight, biological yield and harvest index (HI) over the inbred. The highest grain yield was achieved from Tia (7.82 t ha<sup>-1</sup>), which was closely followed by Shakti 2 (7.65 t ha<sup>-1</sup>). These two hybrid varieties produced 24.0% higher yield over the inbred BRRI dhan33. Effective tillers hill<sup>-1</sup> and higher filled grains panicle<sup>-1</sup> mainly contributed to the higher grain yield of hybrid varieties.

### 2.1.2.1 Effective tillers hill<sup>-1</sup>

Devaraju *et al.*, (1998) also reported that the increased yield of KRH2 was mainly attributed due to the higher number of productive tillers plant<sup>-1</sup>.

Chowdhury*et al.*, (1993) reported that the cultivar BR23 showed superior performance over *Pajam* in respect of yield and yield contributing characters i.e. number of productive tillers hill<sup>-1</sup>.

## 2.1.2.2 Panicle length and 1000-grain weight

Wang *et al.*,(2006) studied the effects of plant density and row spacing (equal row spacing and one seedling hill<sup>-1</sup>, equal row spacing and 3 seedlings hill<sup>-1</sup>, wide-narrow row spacing and one seedling hill<sup>-1</sup>, and wide-narrow row spacing and 3 seedlings hill<sup>-1</sup>) on the yield and yield components of hybrids and conventional cultivars of rice. Compared with conventional cultivars, the hybrids had larger panicles, heavier seeds, resulting in an average yield increase of 7.27%.

Guilani *et al.*, (2003) studied on crop yield and yield components of rice cultivars (Anboori, Champa and LD183) in Khuzestan, Iran, during 1997. Grain number panicle<sup>-1</sup> was not significantly different among cultivars. The highest grain number panicle<sup>-1</sup> was obtained with Anboori. Grain fertility percentages were different among cultivars. Among cultivars, LD183 had the highest grain weight.

Ahmed *et al.*, (1997) conducted an experiment to compare the grain yield and yield components of seven modern rice varieties (BR4, BR5, BR10, BR11, BR22, BR23 and BR25) and a local improved variety, Nizersail. The fertilizer dose was 60-60-40 kg ha<sup>-1</sup> of N, P<sub>2</sub>O<sub>5</sub> and K<sub>2</sub>O, respectively for all the varieties and found that percent filled grain was the highest in Nizersail followed by BR25 and the lowest in BR11 and BR23.

BRRI (1994) studied the performance of BR14, BR5, *Pajam*, and *Tulsimala* and reported that *Tulsimala* produced the highest number of filled grains panicle<sup>-1</sup> and BR14 produced the lowest number of filled grains penicle<sup>-1</sup>.

BINA (1993) evaluated the performance of four varieties IRATOM 24, BR14,BINA13 and BINA19. They found that varieties differed significantly on panicle length and sterile spikelet's panicle<sup>-1</sup>. It was also reported that varieties BINA13 and BINA19 each had better morphological characters like more grains panicle<sup>-1</sup> compared to their better parents which contributed to yield improvement in these hybrid lines of rice.

BRRI (1991) also reported that the filled grains penicle<sup>-1</sup> of different modern varieties were 95-100 in BR3, 125 in BR4, 120-130 in BR22 and 110-120 in BR23 when they were cultivated in transplant *Aman* season.

Idris and Matin (1990) also observed that panicle length differed among the six rice varieties and it was longer in IR20 than in indigenous high yielding varieties.

Singh and Gangwer (1989) conducted an experiment with rice cultivars C14-8, CR-1009, IET-5656 and IET-6314 and reported that grain number panicle<sup>-1</sup>, 1000 grain weight were higher for C-14-8 than those of any other three varieties.

Rafey *et al.*, (1989) carried out an experiment with three different rice cultivars and reported that weight of 1000 grains differed among the cultivars studied.

Shamsuddin *et al.*, (1988) also observed that panicle number hill<sup>-1</sup> and 1000grain weight differed significantly among the varieties.

Kamal *et al.*, (1988) evaluated BR3, IR20, and Pajam2 and found that number of grain panicle<sup>-1</sup> were 107.6, 123.0 and 170.9 respectively, for the varieties.

Costa and Hoque (1986) studied during kharif-II season, 1985 at Tangail FSR site, Palima, Bangladesh with five different varieties of T. *Aman* BR4, BR10, BR11, *Nizersail* and *Indrasail*. Significant differences were observed in panicle length and number of unfilled grains panicle<sup>-1</sup> among the tested varieties.

BRRI (1979) reported that weight of 1000 grains of *Haloi*, *Tilocha-Chari*, *Nizersail* and *Latisail* were 26.5, 27.7, 19.6 and 25.0 g respectively.

#### 2.1.3 Effect on grain yield and straw yield

Swain *et al.*, (2006) also reported that the control cultivar IR64, with high translocation efficiency and 1000-grain weight and lowest spikelet sterility recorded a grain yield of 5.6 t ha<sup>-1</sup> that was at par with hybrid PA6201.

Molla (2001) reported that Pro-Agro6201 (hybrid) had a significant higher yield than IET4786 (HYV), due to more mature panicles m<sup>-2</sup>, higher number of filled grains panicle<sup>-1</sup> and greater seed weight.

Patel (2000) studied that the varietal performance of Kranti and IR36. He observed that Kranti produced significantly higher grain and straw yield than IR36. The mean yield increased with Kranti over IR36 was 7.1 and 10.0% for grain and straw, respectively.

Julfiquar *et al.*, (1998) reported that BRRI evaluated 23 hybrids along with three standard checks during B*oro* season 1994-95 as preliminary yield trial at Gazipur and it was reported that five hybrids (IR58025A/IR54056, IR54883, PMS8A/IR46R) out yielded the check varieties (BR14 and BR16) with significant yield difference.

Julfiquar *et al.*, (1998) also reported that thirteen rice hybrids were evaluated in three locations of BADC farm during the *Boro* season of 1995-96. Two hybrids out yielded the check variety of same duration by more than 1 t ha<sup>-1</sup>.

Rajendra *et al.*, (1998) carried out an experiment with hybrid rice cv. Pusa 834 and Pusa HR3 and observed that mean grain yields of Pusa 834 and Pusa HR3 were 3.3t ha<sup>-1</sup> and 5.6 tha<sup>-1</sup>, respectively.

BRRI (1997) reported that three modern upland rice varieties namely, BR 20, BR 21, BR 24 was suitable for high rainfall belts of Bangladesh. Under proper management, the grain yield was 3.5 ton for BR20, 3.0 ton for BR21 and 3.5 ton for BR24 ha<sup>-1</sup>.

Nematzadeh *et al.*, (1997) reported that local high quality rice cultivars Hassan Sarai and Sang-Tarom were crossed with improved high yielding cultivars Amol 3, PND160-2-1 and RNR1446 in all possible combinations and released in 1996 under the name Nemat, it gives an average grain yield of 8 t ha<sup>-1</sup>, twice as much as local cultivars.

BRRI (*Nizersail* produced yields of 4.38, 3.18, 3.12, 3.12 and 2.70t ha<sup>-1</sup>, respectively.

Chowdhury (1995) conducted an experiment to find out varietal performances of BR4, BR10, BR11, BR22, BR23 and BR25 varieties including to local checks Challish and *et al.*,(1995) studied on seven varieties of rice, of which three were native (*Maloti, Nizersail* and *Chandrashail*) and four were improved (BR3, BR11, *Pasam* and *Mala*). Straw and grain yields were recorded and found that both the grain and straw yields were higher in the improved than the native varieties. Liu (1995) conducted a field trial with new indica hybrid rice II-You 92 and found an average yield of 7.5 t ha<sup>-1</sup> which was 10% higher than that of standard hybrid Shanyou 64.

In field experiments at Gazipur in 1989-1990 rice cv. BR11 (weakly photosensitive), BR22, BR23 and Nizersail (strongly photosensitive) were sown at various intervals from July to Sept. and transplanted from Aug. to Oct. Among the cv. BR22 gave the highest grain yield from most of the sowing dates in both years (Ali *et al.*, 1993).

Chowdhury *et al.*, (1993) also reported that the cultivar BR23 showed superior performance over *Pajam* in respect of yield and yield contributing characters i.e., grain yield and straw yield.

Suprithatno and Sutaryo (1992) conducted an experiment with seven IRRI hybrids and 13 Indonesian hybrids using 1R64 and weigh-seputih. They observed that TR64 was highest yielding, significantly out yielding IR64616H, IR64618, IR64610H and IR62829A/IR54 which in turn out yielded way-seputih.

Chandra *et al.*, (1992) reported that hybrid IR58025A out yielded the IR62829A hybrids and the three control varieties Jaya, IR36 and hybrids IR58025A x 9761-191R and IR58025A IR58025Ax 1R35366-62-1-2-2-3R.

Hossain and Alam (1991) also studied farmers production technology in haor area and found that the grain yield of modern varieties of *Boro* rice were 2.12, 2.18, 3.17, 2.27 and 3.05 t ha<sup>-1</sup>, with BR14, BR11, BR9, IR8 and BR3, respectively.

In evaluation of performance of four HYV and local varieties-BR4, BR16, *Rajasail* and *Kajalsail* in *Aman* season, BR4 and BR16 were found to produce more grain yield among four varieties (BRRI, 1985).

BRRI (1979) also reported that Haloi gave the highest yield (2.64 t ha<sup>-1</sup>) which was not different from *Nizersail* (2.64 t ha<sup>-1</sup>) and *Latisail* (2.74 t ha<sup>-1</sup>).

#### 2.1.4 Effect of spacing

Paul and Samad (2013) conducted a field experiment at Agronomy Field Laboratory, Bangladesh Agricultural University during July to December 2011 to evaluate the effect of spacing on the performance of four rice cultivars in *Aman* season. They found that he highest plant height (118.79cm), number of total tillers hill<sup>-1</sup> (16.04), number of effective tillers hill<sup>-1</sup> (13.19), number of grains panicle<sub>-1</sub> (144.48), grain yield (5.04 t ha<sup>-1</sup>), straw yield (6.29 t ha<sup>-1</sup>) and biological yield (11.33 t ha-1) were recorded from BRRI dhan52 while the lowest number of total tillers hill<sup>-1</sup> (13.08), number of effective tillers hill<sup>-1</sup> (9.29), number of grains panicle<sup>-1</sup> (127.46), grain yield (4.22 t ha<sup>-1</sup>), straw yield (5.65 t ha<sup>-1</sup>) and biological yield (9.88 t ha<sup>-1</sup>) were recorded from BRRI dhan41.

An experiment was conducted by Tyeb *et al.*, (2013) at the Agronomy Field Laboratory, Bangladesh Agricultural University, Mymensinghduring July to December 2011 to evaluate the effect of spacing on the performance of four rice cultivars in *Aman* season. They found that the highest plant height (118.79 cm), number of total tillers hill-1 (16.04), number of effective tillers hill<sup>-1</sup> (13.19), number of grains panicle<sup>-1</sup> (144.48), grain yield (5.04 t ha<sup>-1</sup>), straw yield (6.29 t ha<sup>-1</sup>) and biological yield (11.33 t ha<sup>-1</sup>) were recorded from BRRI dhan52; while the lowest number of total tillers hill-1 (127.46), grain yield (4.22 t ha<sup>-1</sup>), straw yield (5.65 t ha<sup>-1</sup>) and biological yield (9.88 t ha<sup>-1</sup>) were recorded from BRRI dhan41.

#### **2.1.5.Effect of date of harvesting**

Jewel *et al.*, (2016) carried out an experiment at the Agronomy Field Laboratory, Bangladesh Agricultural University, Mymensingh, during the period from February to July 2015. Along with BINA dhan 14 and BRRI dhan51 to know the effect of variety and date of harvesting on yield performance of *Boro* rice. They mentioned that the variety BRRI dhan58 was found significantly superior to Binadhan-14, BRRI dhan28 and Hera hybrid2 in respect of effective tillers, grains panicle<sup>-1</sup>, grain yield, biological yield and harvest index. Among three harvesting times, the highest grain yield (4.39 tha<sup>-1</sup>) and straw yield (5.50 t ha<sup>-1</sup>) were obtained when the crop was harvested at 27 days after flowering.

#### **CHAPTER III**

## **MATERIALS AND METHODS**

This chapter describes materials and methods of the experiment steered in the field. The field experiment was conducted at the in the experimental farm, Sher-e-Bangla Agricultural University, Dhaka, Bangladesh during *Aman* season (June to December), to investigate the comparative morphological, phenological and yield traits of some *Aman* rice varieties. The materials used and methods followed in the experiment are presented under the following section.

#### 3.1 Description of the experimental site

#### 3.1.1 Location and site

The experiment was set up at the in the experimental farm, Sher-e-Bangla Agricultural University, Bangladesh during the period, during the Aman season, 2017. The location of the experimental site is 23 074/N latitude and 90035/E longitude and an elevation of 8.2 m from sea level. The land of the experimental site was a medium high land belonging to the Agro-ecological zone (AEZ-28) named Madhupur Tract (Appendix-I).

#### 3.1.2 Soil

The soil of the experimental area belongs to the Madhupur Tract under AEZ No. 28 and was dark grey terrace soil. The selected plot was mediumhigh land and the soil series was Tejgaon. The characteristics of the soil under the experimental plot were analyzed in the Soil Testing Laboratory, SRDI, Khamarbari, Dhaka (Appendix-II).

#### 3.1.3 Climate and weather

The research work was conducted during *Aman* season (June to December) which is also known as Kharif-2 season. The experimental area possesses subtropical climatic condition (Appendix-III).

## **3.2 Experimental treatments**

The study consisted of the single factor with three replications.

Factor-A: Variety

 $V_1$ = BRRI dhan40  $V_2$ = BRRI dhan41  $V_3$ = BRRI dhan44  $V_4$ = BRRI dhan51  $V_5$ = BRRI dhan52  $V_6$ = BRRI dhan53  $V_7$ = BRRI dhan54  $V_8$ = BRRI dhan56  $V_9$ = BRRI dhan57  $V_{10}$ = BRRI dhan62

## 3.3 Test crop

Varieties	Releasing year	Plant height (cm)	Life span (days)	Grain size	Grain yield (t ha <sup>-1</sup> )	Major traits
BRRI 40	2003	115	145	Light thick	4.5	Medium salt tolerant
BRRI 41	2003	115	148	thick	4.0-4.5	Medium salt tolerant
BRRI 44	2005	128	145	thick	6.5	Good response in flood condition
BRRI 51	2010	90	143	thin	4.5-5.0	Flood tolerant
BRRI 52	2010	116		thin	4.5-5.0	Flood tolerant
BRRI 53	2010	106	125	Light thin	5.0	Medium salt tolerant
BRRI 54	2010	115	135	Medium	5.5	Medium salt tolerant
BRRI 56	2011	115	107	thick	4.5-5.0	Drought tolerant
BRRI 57	2011	113	102	thin	4.0-4.5	Medium drought tolerant
BRRI 62	2013	98	100	thin	3.5-4.0	Medium drought tolerant and contains zinc

# Table1. Characteristics of existing Aman rice varieties used in the present research

## **3.4 Fertilization**

Recommended doses of other inorganic fertilizers of Urea, TSP, Mop, and Gypsum were applied at the rate of 150,120, 100 and 110 kg ha<sup>-1</sup>, respectively.

## 3.5 Experimental design and layout

The experiment was laid out in a randomized complete block design where three replications and ten varieties were used. Each of the replication represented a block in the experiment. Each block was divided into ten unit plots that were allocated at random. Therefore, the total number of plots of this experiment was 30. The size of unit plot was  $3.0 \text{ m} \times 2.0 \text{ m}$ . The distance between and were 50 cm and 25 cm, respectively.

## **3.6 Procedure of the Experiment**

## **3.6.1 Raising of seedlings**

## 3.6.1.1 Seed collection

The seeds of ten rice varieties were collected from Bangladesh Rice Research Institute (BRRI), Joydevpur, Gazipur.

## 3.6.1.2 Seed sprouting

Healthy seeds were selected by specific gravity method. Seeds were then immersed in water in a bucket for 24 hours. Then seeds were taken out of water and kept thickly in gunny bags. The seeds started sprouting after 48 hours and were sown after 72 hours of steeping.

## 3.6.1.3 Preparation of seedling nursery and seed sowing

A piece of high land was selected at the experimental farm, Sher-e-Bangla Agricultural University, Bangladesh, for raising seedlings. The land was puddled with country plough, cleaned and leveled with ladder. Then the sprouted seeds were sown in the nursery beds on 25 June, 2016. Weeds were removed and irrigation was provided in the seedling nursery as and when necessary.

## 3.6.2 Preparation of experimental land

The experimental land was first opened with a tractor drawn disc plough. The land was then puddled thoroughly by repeated ploughing and cross ploughing with a country plough and subsequently leveled by laddering. The field layout was made on 13 July, 2017 according to experimental specification immediately after final land preparation. Weeds and stubble were cleared off from individual plots and finally plots were leveled so properly by wooden plank that no water pocket could remain in the puddled field.

### 3.6.3 Application of fertilizers and manures

The land was fertilized as per treatment specifications. Well decomposed cow dung was applied on 16 July, 2016, 10 days before transplanting. Full dose of TSP, MP, gypsum and zinc sulphate were applied one day before transplanting where zinc sulphate was the main treatment. Nitrogen from urea was applied per treatments in three equal splits. The first split of urea was applied as top dressing after 20 days of transplanting. The second split of urea was applied after 35 days of transplanting and the third split of urea was applied after 55 days of transplanting. The nutrient supplied to the crop and their sources along with their rates have been presented in treatments in 3.5 (Experimental treatments).

## 3.6.4 The uprooting of seedlings

The nursery beds were made wet by application of water one day ahead of uprooting the seedlings. Thirty days old seedlings were uprooted carefully without causing any mechanical injury to the root.

## 3.6.5 Planting technique

## 3.6.5.1 Transplanting

Thirty day old seedlings were transplanted on  $25^{\text{th}}$  July, 2017 in the well puddled plot. Three seedlings were transplanted in each hill with a spacing of  $25 \text{ cm} \times 15 \text{ cm}$ .

## **3.6.6 Intercultural operations**

The following intercultural operations were done for ensuring and maintaining normal growth of the crop.

### 3.6.6.1 Gap filling

Seedlings in some hills died off and these were replaced by gap filling after one week of transplanting with seedlings from the same source.

## 3.6.6.2 Weeding

Weed infestation appeared to be a severe problem during the early stage of crop establishment. The plots were kept weed free up to 15, 30 and 50 days after transplanting of the seedling by hand pulling

## 3.6.6.3 Irrigation and drainage

Experimental field was given flood irrigation to maintain a constant level of standing water up to 6-8 cm in early stage to enhance tillering and 10-12 cm at later stage to discourage late tillering. The field was finally drained out before 15 days of harvest to enhance maturity.

## 3.6.6.4 Bund repairing

The bunds around the individual plots were repaired as and when necessary so that water along with nutrient elements did not move between plots.

## 3.6.6.5 Plant protection measure

No remarkable infestation of insect and disease organisms was noticed in the field. So, no plant protection measure was taken.

## **3.6.7 Harvesting and post-harvest process**

The crop was harvested at maturity on 30<sup>th</sup> November, 2016. Five hills were randomly selected for measuring plant height and tiller production and to record data on yield contributing characters. The harvested crops of each plot was separately bundled, properly tagged and then brought to threshing floor. Threshing of grains was done by manually. The grains were cleaned and sun dried to moisture content of 14 %. Straws were also dried properly. After sun dried, grain and straw yields plot<sup>-1</sup> were recorded and converted to t ha<sup>-1</sup>.

## **3.7** Collection of plant sample

Five hills were randomly selected from each plot at maturity to record the yield contributing characters. Grain and straw samples were kept for chemical analysis.

## 3.8 Data recorded

The following parameters were recorded at various stages:

#### A. Growth parameters

- i) Plant height
- ii) Flag leaf length
- iii) Flag leaf breath
- iv) Flag leaf area
- v) Penultimate leaf length
- vi) Penultimate leaf breath
- vii) Penultimate leaf area
- viii) Number of total tillers hill<sup>-1</sup>
- ix) Productive tillers hill<sup>-1</sup>
- x) Non-productive tillers hill<sup>-1</sup>
- xi) Panicle length

## **B.** Phenological parameters

- xii) Days to panicle initiation (PI)
- xiii) Days to booting stage
- xiv) Days to emergence
- xv) Days to milking stage
- xvi) Days to dough stage
- xvii) Days to Maturity

#### **C. Yield parameters**

- xviii) Grains panicle<sup>-1</sup>
- xix) Fertile grains panicle<sup>-1</sup>
- xx) Sterile grains panicle<sup>-1</sup>
- xxi) Weight of 1000 grains
- xxii) Grain yield
- xxiii) Straw yield
- xxiv) Biological yield
- xxv) Harvest index

#### **3.9 Data collection**

#### 3.10 Phenological data

#### 3.10.1 Panicle Initiation (PI) –

Panicle initiation is determined when the panicle premordia initiate the production of a panicle in the uppermost node of the culm. At this point, the panicle is not visible to the naked eye.

## 3.10.2 Booting stage-

This stage is determined as that period characterized by a swelling of the flag leaf sheath which is caused by an increase in the size of the panicle as it grows up the leaf sheath. Full or late boot occurs when the flag leaf has completely extended.

## 3.10.3 Heading stage-

This is the time when the panicle begins to exsert from the boot. Heading may take over 10 to 14 days due to variations within tillers on the same plant and between plants in the field.

### 3.10.4 Anthesis or Flowering stage

The flowering stage begins with the emergence of the first anthers from the 'uppermost spikelets on each panicle.

### 3.10.5 The Milk stage

The endosperm first begins to form as a milky liquid. Rice at the milk stage is very susceptible to attack by sucking insect pests.

## **3.10.6 The Dough Stage**

The milky liquid begins to solidify into a sticky white pas tot Bird pests generally begin to be a serious problem.

### **3.10.7** The Maturity stage

The grain is mature, or ripe, when the endosperm becomes hard and opaque. While the grains ripen, the leaves of the plant begin to turn yellow as nitrogen is transferred from the leaves to the seed. The full maturity stage is reached when more than 90% of the grains in the panicles have ripened.

## 3.11 Morphological and yield contributing data

### 3.11.1 Plant height

Plant height (selected five plants) was measured from the ground level to the tip of the longest panicle. Plants of five hills were measured and averaged for each plot.

## 3.11.2 Flag leaf length

Flag leave length was measured from panicle. Flag leaves of five plants were measured and observed for each plot.

## **3.11.3 Flag leaf breadth**

Flag leave breadth was measured from panicle. Flag leaves of five plants were measured and observed for each plot.

## 3.11.4 Flag leaf area

Flag leave area was measured by multiplying flag leaf length and flag leaf breath.

## 3.11.5 Penultimate leaf length

Penultimate leaf length was measured from below the flag leaf. Penultimate leaf length of five plants were measured and observed for each plot.

## 3.11.6 Penultimate leaf breadth

Penultimate leaf breath was measured from below the flag leaf. Penultimate leaf breath of five plants were measured and observed for each plot.

## 3.11.7 Penultimate leaf area

Penultimate leaf area was measured by multiplying penultimate leaf length and penultimate leaf breath.

## 3.11.8 Number of total tillers hill<sup>-1</sup>

Tillers which had at least one leaf visible were counted. It included both productive and non-bearing tillers. Five hills were taken at random and total numbers of tillers was calculated.

## 3.11.9 Number of productive tillers hill<sup>-1</sup>

Tillers having panicles which had contain at least one grain were considered as productive tillers.

## 3.11.10 Number of non-productive tillers hill<sup>-1</sup>

The tillers which had no panicle were regarded as non-productive tillers.

#### 3.11.11 Panicle length

Panicle length was measured from three plants and panicle length of 3 hills were observed for each plot.

#### 3.11.12 Number of grains panicle<sup>-1</sup>

Presence of any food material in the spikelet was considered as grain and total number of grains present on each panicle was counted.

#### 3.11.13 Number of fertile grains panicle<sup>-1</sup>

Number of fertile grain of each panicle was counted from each panicle.

#### 3.11.14 Number of sterile grains panicle<sup>-1</sup>

Number of sterile grain of each panicle was counted from each panicle

#### 3.11.15 1000-grains weight

One thousand grains were randomly selected from sample of each plot and were adjusted at moisture content 14 % and weighed by an electrical balance separately.

#### 3.11.16 Grain yield

Grains were threshed from the plants, cleaned, dried and then weighed carefully. Dry weight of grains of each plot was converted into grain yield (t ha<sup>-1</sup>).

Final grain weight was adjusted to 14 % moisture content by using the following formula:

Moisture (%) =  $\frac{\text{Fresh weight} - \text{Oven dry weight}}{\text{Fresh weight}} \times 100$ 

#### 3.11.17 Straw yield

After the separation of grain from rice plant, the straw were collected from each plot were dried and weighted carefully. Finally Straw yield was converted into t ha<sup>-1</sup>.

#### 3.11.18 Biological yield

Grain yield and straw yield were altogether regarded as biological yield. Biological yield was calculated with the following formula:

Biological yield (t  $ha^{-1}$ ) = Grain yield (t  $ha^{-1}$ ) + Straw yield (t  $ha^{-1}$ ).

#### **3.11.19** Harvest index (%)

Harvest index was calculated on the basis of adjusted grain and straw yields. Harvest index (%) was calculated with the following formula:

Harvest index (%) =  $\frac{\text{Grain yield}}{\text{Biological yield}} \times 100$ 

#### **3.12 Statistical analysis**

Data were compiled and tabulated in proper form for statistical analysis. The recorded data on various plant characters were statistically analyzed to find out the significance of variation resulting from the experimental treatments. All the collected data were analyzed following the analysis of variance (ANOVA) technique and mean differences were adjudged by LSD Test (Gomez and Gomez, 1984) using a computer operated program namely, MSTAT-C.

#### **CHAPTER IV**

## **RESULTS AND DISCUSSION**

This chapter contains results of the experiment and the follow up discussion. Results obtained from the present study regarding growth, yield and phenological responses of ten elite *Aman* rice varieties have been presented and discussed below:

#### 4.1 Plant height

The plant height at the different stages varied significantly due to rice varieties (Table 2). The tallest plant height (123.00 cm) was obtained from BRRI dhan44 while the smallest plant height (76.25 cm) was obtained in BRRI dhan62 at harvesting stage among all varieties. Similar traits were found in all growth stages. Variation in plant height might be due to the differences of genetic makeup. Sarker *et al.* (2016) observed variation in plant height due to varietal differences. Similar results were reported by Om *et al.* (1998), Shamsuddin *et al.* (1988) and Kabir *et al.* (2004)

#### 4.2 Tillers hill<sup>-1</sup>

From Table 2, it was evident that the number of total tillers hill<sup>-1</sup> was significantly influenced by the rice varieties. The maximum number of tillers hill<sup>-1</sup> (21.1) was obtained from BRRI dhan44 while BRRI dhan62 produced the minimum (10.5) among all varieties at 95 DAT. BRRI dhan51, BRRI dhan52, BRRI dhan53 and BRRI dhan54 produced the medium tillers per hill<sup>-1</sup> in all growth stages. This confirms the report of Sawnat *et al.*, (1986), who reported that variable effect variety on the number of effective tillers hill<sup>-1</sup>. The same result was reported by Schnier *et al.*, (1990). With the decrease of tillers hill<sup>-1</sup>, yield also decease considerably (Hoque, 2004).

In Aman rice							
Varieties	Plant height		t ( <b>cm</b> )	Τα	Total tillers hill <sup>-1</sup>		
	57 DAT	85 DAT	Harvesting	35 DAT	65 DAT	95 DAT	
BRRI dhan40	66.21bc	77.33b	90.45bc	7.1b	10.0b	13.1bc	
BRRI dhan41	72.32abc	83.33ab	94.57bc	7.9b	11.0ab	14.3bc	
BRRI dhan44	86.70a	98.00a	123.00a	12.1a	15.0a	21.1a	
BRRI dhan51	63.00bc	74.50b	82.50bc	10.0ab	12.4ab	16.0abc	
BRRI dhan52	69.74ab	81.00b	96.75b	10.0ab	12.1ab	15.0abc	
BRRI dhan53	71.67abc	83.33ab	90.81bc	9.1ab	12.5ab	16.0abc	
BRRI dhan54	80.67ab	87.76ab	92.56bc	10.0ab	13.0ab	17.0ab	
BRRI dhan56	74.45abc	81.70b	88.21bc	8.2b	10.0b	11.5bc	
BRRI dhan57	71.63abc	78.13b	94.52bc	8.1b	10.0b	13.0bc	
BRRI dhan62	60.00c	72.50c	76.25c	7.5b	9.2b	10.5c	
LSD	17.66*	14.47**	16.55**	3.32**	3.71**	5.95**	
CV (%)	10.53	10.36	7.61	16.28	18.97	17.33	

 Table 2. Effect of different varieties on plant height and total tillers per hill in Aman rice

The values with same letters(s) in a column are not significantly different as per LSD test

## 4.3 Penultimate leaf length

Table showed that penultimate leaf length significantly influenced by the rice genotypes (Table 3). The smallest (34.78 cm) and longest (52.73 cm) penultimate leaf length were reported from BRRI dhan56 and BRRI dhan44, respectively among all rice genotypes. BRRI dhan56 showed statistically identical penultimate leaf length with BRRI dhan62.

## 4.4 Penultimate leaf breadth

Rice variety significantly influenced the penultimate leaf breath (Table 3). Effect of different rice genotypes on penultimate leaf breath ranged from 0.97 to 1.93 cm. BRRI dhan44 produced the longest penultimate leaf breath(1.93 cm) that was statistically significant similar with BRRI dhan51 and superior to other varieties and the smallest (0.97 cm) from the BRRI dhan62.

### 4.5 Penultimate leaf area

Experimental result showed that penultimate leaf area significantly influenced by different rice varieties (Table 3). The maximum penultimate leaf area (93.83 cm<sup>2</sup>) was obtained from BRRI dhan44 which is statistically significant over all other genotypes. The minimum penultimate leaf area (33.47 cm<sup>2</sup>) was obtained from BRRI dhan62 which is statistically par with BRRI dhan56 and BRRI dhan57.

Varieties	Penultimate leaf length (cm)	Penultimate leaf breath (cm)	Penultimate leaf area (cm <sup>2</sup> )
BRRI dhan40	43.30bcd	1.51bcd	81.20b
BRRI dhan41	47.60abc	1.78abc	83.23ab
BRRI dhan44	52.73a	1.93a	93.83a
BRRI dhan51	45.2bcd	1.81ab	79.37b
BRRI dhan52	41.43cde	1.42cd	64.43c
BRRI dhan53	45.15bcd	1.51bcd	80.59b
BRRI dhan54	50.10ab	1.45bcd	88.36ab
BRRI dhan56	34.78e	1.25de	37.31d
BRRI dhan57	38.43de	1.06e	34.33d
BRRI dhan62	35.78e	0.97e	33.47d
LSD	6.48**	0.36**	11.26**
CV(%)	6.35	9.92	7.09

 Table 3. Effect of varieties on morphological parameters and panicle length of Aman rice

The values with same letters(s) in a column are not significantly different as per LSD test

#### 4.6 Flag leaf length

The flag leaf length was significantly influenced by the rice varieties (Table 4). BRRI dhan44 and BRRI dhan62 produced the longest (43.08 cm) and smallest (25.50 cm) flag leaf length among all rice genotypes. BRRI dhan40, BRRI dhan40, BRRI dhan41, BRRI dhan51 and BRRI dhan52 produced the statistically similar flag leaf length among all genotypes.

#### 4.7 Flag leaf breadth

The flag leaf breath progressively varied due to different varieties of rice (Table 4). The longest flag leaf breath (2.10 cm) was recorded in BRRI dhan44 which is statistically identical with BRRI dhan56 whereas the smallest (1.41cm) was recorded from BRRI dhan62 that also statistically identical with BRRI dhan57 among all rice varieties.

#### 4.8 Flag leaf area

Different rice genotypes significantly influenced the flag leaf area (Table 4). In present investigation, among all varieties, BRRI dhan44 produced the highest

flag leaf area (85.33 cm<sup>2</sup>) that is statistical identical with BRRI dhan54 and the lowest (37.89 cm<sup>2</sup>) was observed in BRRI dhan62. The medium flag leaf area were produced by BRRI dhan40, BRRI dhan41, BRRI dhan51, BRRI dhan52 and BRRI dhan53. The result is also supported by the result of Chandra and Das (2007) in rice. The result indicated that hybrid rice varieties produced the higher leaf area than the check variety and the variation in leaf area.

#### **4.9 Panicle length**

The effect of rice genotypes on panicle length was significant (Table 4). BRRI dhan44 produced the longest panicle (32.29 cm) which is statistically similar with BRRI dhan51 and BRRI dhan54 while the smallest (20.23 cm) was found in BRRI dhan62 among all of the varieties. The variation might be due to the genetic background of variety. These results are in agreement with the findings of Mahamud *et al.*, (2013) who reported that panicle length was differed due to variety. Higher yield in rice can be achieved from panicle length as mentioned by Salam *et al.*, (1990), Ahmed *et al.*, (1997) and Idris and Matin (1990).

Aman rice							
Varieties	Flag leaf length (cm)	Flag leaf breath (cm)	Flag leaf area (cm <sup>2</sup> )	Panicle length (cm)			
BRRI dhan40	29.17bcd	1.71bcd	63.47abc	27.31ab			
BRRI dhan41	31.17bcd	1.80b	69.55abc	29.08ab			
BRRI dhan44	43.08a	2.10a	85.33a	32.29a			
BRRI dhan51	32.27bcd	1.79bcd	65.47abc	30.25a			
BRRI dhan52	28.23bcd	1.59cde	63.36abc	28.18ab			
BRRI dhan53	35.00b	1.85bc	64.33abc	26.80abc			
BRRI dhan54	34.18bc	1.74bcd	74.86ab	31.15a			
BRRI dhan56	27.17cd	1.89ab	54.11bcd	21.21cd			
BRRI dhan57	33.27bc	1.51de	47.20cd	23.25bc			
BRRI dhan62	25.50d	1.41e	37.89d	20.31d			
LSD	6.26**	0.23**	20.07**	5.68**			
CV(%)	8.36	6.18	13.66	8.95			

 Table 4. Effect of different varieties on morphological parameters of

 Aman rice

The values with same letters(s) in a column are not significantly different as per LSD test

# 4.10 Days of panicle initiation

Days of panicle initiation (PI) significantly affected due to variety to variety. BRRI dhan44 takes the minimum time (70 days) for the panicle initiation while the maximum time (91 days) requires for panicle initiation in BRRI dhan51 (Table 5a).

# 4.11 Booting stage

The booting stage of rice significantly influenced due to varietal effect (Table 5a). The highest time (104 days) require for the booting of rice plant in BRRI dhan54 while the shortest time (80 days) was recorded in BRRI dhan44 among all rice varieties.

# 4.12 Panicle emergence

The emergence of panicle in rice progressively influenced by *Aman* rice genotypes (Table 5a). BRRI dhan44 and BRRI dhan51 takes the minimum (83 days) and maximum time (111 days), respectively for the emergence of panicle among all genotypes.

paramete	18	1		
Variety	PI stage (days)	Booting stage (days)	PEstage (days)	
BRRI dhan40	74de	90cde	90e	
BRRI dhan41	79cd	88def	98d	
BRRI dhan44	70e	80g	83f	
BRRI dhan51	91a	103a	111a	
BRRI dhan52	83bc	92cd	101c	
BRRI dhan53	74de	83fg	87e	
BRRI dhan54	92a	104a	107b	
BRRI dhan56	88ab	95bc	102c	
BRRI dhan57	85abc	99ab	103c	
BRRI dhan62	75de	85efg	89e	
LSD	6.72**	5.12**	2.94**	
CV(%)	3.53	2.38	1.29	

 Table 5a. Differences among Aman rice varieties in relation to phenologcal parameters

The values with same letters(s) in a column are not significantly different as per LSD test.

#### 4.13 Days to 50% flowering

Flowering in rice progressively varied due to varietal effect. The earliest 50% flowering (91 days) was recorded in BRRI dhan44 while the maximum

delaying flowering (115 days) was recorded by BRRI dhan51 among all of the rice genotypes (Table 5b)

# 4.14 Milky stage

Different variety significantly influenced the milky stage in rice (Table 5b). BRRI dhan44 and BRRI dhan54 produced earlier (100 days) and late milky stage (124 days) among all genotypes.

# 4.15 Dough stage

In case of dough stage of rice progressively varied by varietal effect (Table 5b). Among all genotypes, BRRI dhan44 and BRRI dhan54 produced earlier (109 days) and late milky stage (132 days).

# 4.16 Maturity stage

Maturity stage was significantly varied among the studied varieties. BRRI dhan51 and BRRI dhan54 took the maximum days (145) to reach maturity which was statistically at par with BRRI dhan40 (143 days). BRRI dhan44 (121 days) reached the maturity earlier compared to the rest of the varieties.

 Table 5b. Differences among Aman rice varieties in relation to phenologcal parameters

Variety	50% flowering (days)	Milky stage (days)	Dough stage (days)	Maturity stage (days)
BRRI dhan40	108bc	118b	128ab	143a
BRRI dhan41	101de	108c	119c	132b
BRRI dhan44	91f	100d	109d	121c
BRRI dhan51	115a	123ab	132a	145a
BRRI dhan52	104cd	111c	122c	133b
BRRI dhan53	97e	103d	112d	124c
BRRI dhan54	116a	124a	132a	145a
BRRI dhan56	105	111c	122c	133b
BRRI dhan57	98cd	103d	112c	123c
BRRI dhan62	103 cd	112c	123bc	135b
LSD	4.29*	4.98**	4.88**	6.37**
CV(%)	11.74	8.88	9.75	4.52

The values with same letters(s) in a column are not significantly different as per LSD test.

#### 4.17 Effect on yield and yield attributes of Aman rice

These parameters included length of panicle (cm), thousand grain weight (g), grain yield (t ha<sup>-1</sup>), straw yield (t ha<sup>-1</sup>), biological yield (t ha<sup>-1</sup>) and harvest index (%).

#### 4.17.1 Number of productive tillers hill<sup>-1</sup>

The productivity of rice plant is greatly dependent on the number of productive tiller (tillers which bears panicle) rather than the total number of tillers (Table 6). Maximum number of effective tillers hill<sup>-1</sup> (20.0) was recorded in BRRI dhan44. The minimum number of productive tillers hill<sup>-1</sup> (7.0) was produced in BRRI dhan62. These results are well corroborated with the findings of (Yang *el al.*, 2007; Shrirame and Muley, 2003; Munshi, 2005)

### 4.17.2 Non-productive tillers hill<sup>-1</sup>

The effect rice varieties on non-productive tillers hill<sup>-1</sup> was significant (Table 6). Numerically the highest number of non-effective tillers hill<sup>-1</sup> (6.5) was obtained from BRRI dhan41. The lowest (1.5) number of non- effective tillers hill<sup>-1</sup> was found in BRRI dhan which was statistically identical to the number of effective tillers hill<sup>-1</sup> under BRRI dhan56. This result is in line with findings of Sarkar *et al.*, (2016), opined the highest number of effective tillers hill<sup>-1</sup> with different rice genotypes.

## 4.17.3 Grains panicle<sup>-1</sup>

Effect of Aman rice varieties on grains panicle<sup>-1</sup> was statistically significant (Table 6). The result from the Table 7.Showed that the grains panicle<sup>-1</sup> varied from 63.61 to 131.49. The highest number of grains panicle<sup>-1</sup> (131.49) was obtained in BRRI dhan44 and the lowest no. of grain panicle<sup>-1</sup> (63.61) was found in BRRI dhan40. This result is in agreement with the result of Dutta *et al.*, (2002) who observed that yield was affected by the filled grains panicle<sup>-1</sup>.

#### 4.17.4 Fertile grains panicle<sup>-1</sup>

The number of fertile grains panicle<sup>-1</sup> was significantly increased due to *Aman* rice varieties and it was statistically significant (Table 6). The highest number of fertile grains panicle<sup>-1</sup> (124.41) was obtained in BRRI dhan44 and lowest

number of fertile grain panicle<sup>-1</sup> (41.59) was found in BRRI dhan40. Similar trends were reported by Sarkar *et al.*,(2016) in *Aman* rice.

#### 4.17.5 Sterile grains panicle<sup>-1</sup>

From the Table 6 showed that number of sterile grains panicle<sup>-1</sup> decreased due to rice genotypes and it was statistically significant. The higher no. of sterile grains (22.01) panicle<sup>-1</sup> was found in BRRI dhan40 and the lower no. of sterile grains (7.39) panicle<sup>-1</sup> was found in BRRI dhan44. Sarkar *etal.*, (2016) and Chowdhury *et al.*, (1995) reported differences in number of sterile grains panicle<sup>-1</sup> due to varietal character.

Varieties	Productive tillers hill <sup>-1</sup>	Non- productive tillers hill <sup>-1</sup>	Grains panicle <sup>-1</sup>	Fertile grains panicle <sup>-1</sup>	Sterile grains panicle <sup>-1</sup>
BRRIdhan 40	9.1 d	4.0b	63.61g	41.59h	22.01 a
BRRI dhan41	8.0 de	6.5a	89.53e	75.63e	13.89 bc
BRRI dhan44	20.0a	1.5e	131.49a	124.11a	7.39 f
BRRI dhan51	14.3b	2.3d	118.17b	109.15b	9.03 ef
BRRI dhan52	11.5c	4.1b	106.14c	96.45d	9.69 def
BRRI dhan53	13.3c	3.2bc	79.80e	64.27e	15.53 b
BRRI dhan54	15.0b	2.0d	108.17c	100.15c	8.03 ef
BRRI dhan56	10.0c	1.5e	74.80f	60.27g	14.53 b
BRRI dhan57	8.5d	5.3ab	92.53d	75.03e	17.50 bc
BRRI dhan62	7.0e	3.2bc	80.32e	72.03e	8.50 bc
LSD	4.97**	2.34**	9.31*.	8.76**	5.61*
CV (%)	7.28	24.34	14.23	66.44	15.07

 Table 6. Effect of varieties on yield and yield contributing traits of Aman rice

The values with same letters(s) in a column are not significantly different as per LSD test

#### 4.17.6 1000-grain weight

There was a significant variation for 1000-grains weight after harvest due to different rice genotypes (Table 7). From the obtained result in Table also found that the 1000-grains weight significantly varied from 36 to 18.2 g. The highest 1000-grains weight (36.38) was observed in BRRI dhan54 which statistically similar with BRRI dhan44, BRRI dhan52 and BRRI dhan54 whereas BRRI dhan57 produced the minimum 1000-grains weight (18.2 g) among all varieties.

Mondal *et al.*, (2005) studied with 17 modern cultivars of transplant *Aman* rice and reported that 1000-grain weight differed significantly among the cultivars studied. This result is an agreement with the findings of Islam *et al.*, (2013) who stated that weight of 1000- grain differed due to the varietal differences.

# 4.17.7 Grain yield

The data depicted that grain yield hill<sup>-1</sup> increased in all the treatments and grain yield significantly varied due to various varieties (Table 7). The maximum grain yield ( $6.23 ext{ t} ext{ ha}^{-1}$ ) was observed in BRRI dhan44 and BRRI dhan62 produced the minimum grain yield ( $3.74 ext{ t} ext{ ha}^{-1}$ ). This higher yield may be contributed with higher yield at components.

This finding is in conformity with that of Jewel *et al.*, (2016) who reported that yield progressively influenced by varietal effect. This result confirms with the finding of Tyeb *et al.*, (2013) who reported that grain yield greatly varied due to different genotypes.

#### 4.17.8 Straw yield

A non-significant variation on straw yield was observed due to varietal effect (Table 7). Among all rice genotypes, BRRI dhan53 and BRRI dhan62 produced the maximum and minimum straw yield, respectively.

Varieties	1000-grain weight	Grain yield	Straw yield
	( <b>g</b> )	( <b>tha</b> <sup>-1</sup> )	(tha <sup>-1</sup> )
BRRIdhan40	25bc	3.98de	7.96
BRRIdhan41	31.17ab	4.17cde	8.17
BRRIdhan44	35.00a	6.23a	9.35
BRRIdhan51	21.01c	4.38cde	8.76
BRRIdhan52	33.07a	4.53cd	8.98
BRRIdhan53	22.50c	4.76bc	9.52
BRRIdhan54	36.38a	5.27b	8.96
BRRIdhan56	33.17a	4.32cde	8.64
BRRIdhan57	18.2c	4.06cde	8.12
BRRIdhan62	24.13bc	3.74e	7.48
LSD	7.39**	0.67**	NS
CV(%)	11.28	6.19	12.01

 Table 7. Yield contributing parameters of Aman rice as influenced by varieties

The values with same letters(s) in a column are not significantly different as per LSD test

#### 4.17.9 Biological yield

Experimental analyzed data showed that different varieties positively influenced grain yield and straw yield which ultimately resulted in higher biological yield (Figure 1). The highest biological yield (15.58 t ha<sup>-1</sup>) was obtained from BRRI dhan44 which statistically identical with BRRI dhan53 and BRRI dhan54 and the lowest (11.22 t ha<sup>-1</sup>) was found in BRRI dhan53. Munshi (2005) and Chowdhury *et al.* (1995) reported that grain yield was positively correlated with biological yield in rice

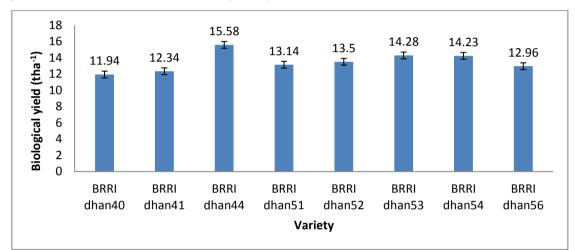
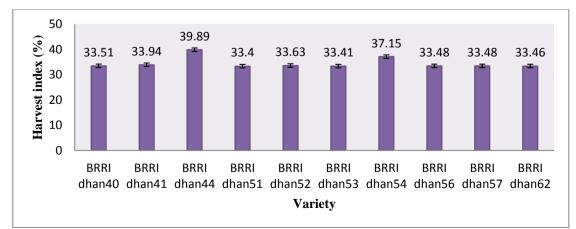


Figure 1. Effect of different varieties on biological yield of Aman rice

# 4.17.10 Harvest index (%)

Analysis of variance data on harvest index (HI) was non-significant due to varietal effect. The highest harvest index (39.89 %) was recorded in BRRI dhan44 and the lowest harvest index (34.39 %) was recorded in BRRI dhan62 (Figure 2).





# CHAPTER V SUMMARY AND CONCLUSION

The present experiment was conducted at the at the Research Farm, Sher-e-Bangla Agricultural University, Dhaka, Bangladesh during *Aman* season (June to December) 2017, to investigate the comparative morphological, phonological and yield traits of some Aman rice varieties. The experiment was laid out in Randomized Complete Block Design (RCBD) method with three replications and single factors. Factor A consisted ten elite Aman rice. The size of unit plot was 3.0 m  $\times$  2.0 m. The spacing between blocks and plots were 50 cm and 25 cm, respectively. The total number of plots was 30 (treatment combinations:  $10 \times 3$ ). The recommended doses of urea, TSP, MP and gypsum were 150, 120, 100 and 110 kg ha<sup>-1</sup>, respectively. The TSP, MP and gypsum were applied to the plots as basal during final land preparation. Urea was applied in three equal splits. Thirty day old seedlings were transplanted in the experimental plot. Intercultural operations like gap filling, weeding, irrigation and drainage were done as and when required to normal crop growth.

The crop was harvested at maturity and five hills were randomly selected for measuring plant height and tiller production and to record data on yield contributing characters. Grain and straw yields were recorded and the grain yield was expressed on 14 % moisture basis while the straw yields on sundry basis. All the data were statistically analyzed by MSTAT-C package program and the mean differences were adjudged by LSD test.

The plant height at the different stages varied significantly due to rice varieties. The tallest plant height (123.00 cm) was obtained from BRRI dhan44 while the smallest plant height (76.25 cm) was obtained in BRRI dhan62 at harvesting stage among all varieties. The number of total tillers hill<sup>-1</sup> was significantly influenced by the rice varieties. The maximum number of tillers hill<sup>-1</sup> (21.1) was obtained from BRRI dhan44 while BRRI dhan62 produced the minimum (10.5) among all varieties at 95 DAT. BRRI dhan51, BRRI dhan52, BRRI dhan53 and BRRI dhan54 produced the medium tillers per hill<sup>-1</sup> in all growth

stages. The smallest (34.78 cm) and longest (52.73 cm) penultimate leaf length were reported from BRRI dhan56 and BRRI dhan44, respectively among all rice genotypes. BRRI dhan44 produced the longest penultimate leaf breath (1.93 cm) that was statistically significant similar with BRRI dhan51 and superior to other varieties and the smallest (0.97 cm) from the BRRI dhan62. The maximum penultimate leaf area (93.83 cm<sup>2</sup>) was obtained from BRRI dhan44 which is statistically significant over all other genotypes. The minimum penultimate leaf area (33.47 cm<sup>2</sup>) was obtained from BRRI dhan62 which is statistically par with BRRI dhan56 and BRRI dhan57.

BRRI dhan44 and BRRI dhan62 produced the longest (43.08 cm) and smallest (25.50 cm) flag leaf length among all rice genotypes. BRRI dhan40, BRRI dhan40, BRRI dhan41, BRRI dhan51 and BRRI dhan52 produced the statistically similar flag leaf length among all genotypes. The longest flag leaf breath (2.10 cm) was recorded in BRRI dhan44 which is statistically identical with BRRI dhan56 whereas the smallest (1.41cm) was recorded from BRRI dhan62.BRRI dhan44 produced the highest flag leaf area (85.33 cm<sup>2</sup>) that is statistical identical with BRRI dhan54 and the lowest (37.89 cm<sup>2</sup>) was observed in BRRI dhan62.

BRRI dhan44 takes the minimum time for panicle initiation (70 days), booting stage (80 days), panicle emergence (83 days), 50% flowering (91 days), milky stage (100 days) and dough stage (109 days) among all *Aman* varieties.

Maximum number of effective tillers hill<sup>-1</sup> (20.0) was recorded in BRRI dhan44. The minimum number of productive tillers hill<sup>-1</sup> (7.0) was produced in BRRI dhan62. The number of fertile grains panicle<sup>-1</sup> was significantly increased due to *Aman* rice varieties and it was statistically significant. The highest number of fertile grains panicle<sup>-1</sup> (124.41) was obtained in BRRI dhan44 and lowest number of fertile grain panicle<sup>-1</sup>(41.59) was found in BRRI dhan40. The highest 1000-grains weight (36.38) was observed in BRRI dhan54 which statistically similar with BRRI dhan44, BRRI dhan52 and BRRI dhan54 whereas BRRI dhan57 produced the minimum 1000-grains weight (18.2 g) among all varieties.

Grain yield significantly varied among the studiedvarieties. The maximum grain yield (6.23 t ha<sup>-1</sup>) was observed in BRRI dhan44 and BRRI dhan62 produced the minimum grain yield (3.74 t ha<sup>-1</sup>). This higher yield may be contributed with higher yield at components. different varieties positively influenced grain yield and straw yield which ultimately resulted in higher biological yield. The highest biological yield (15.58 t ha<sup>-1</sup>) was obtained from BRRI dhan44 which statistically identical with BRRI dhan53 and BRRI dhan54 and the lowest (11.22 t ha<sup>-1</sup>) was found in BRRI dhan53. The highest harvest index (39.89 %) was recorded in BRRI dhan62

Finally it can be concluded that-

- The studied BRRI released *Aman* rice varieties showed significant differences among themselves and in respect of growth and phenological parameters as well as yield.
- BRRI dhan44 (6.23 t ha<sup>-1</sup>) provided the highest grain yieldclosely followed by BRRI dhan54 (5.27 t ha<sup>-1</sup>) and the lowest yield was produced by BRRI dhan62 (3.74 t ha<sup>-1</sup>).

#### Recommendation

- BRRI dhan44 can be preferedmore to cultivate in *Aman* season for obtaining maximum productivity as well as for economic benefits.
- For wider acceptability, the same experiment should be repeated at differentAgro-ecological zones of the Bangladesh.

#### REFERENCES

- Ahmed, M.R., Rashid, M.A., Alam, M.S., Billah, K.A., Jameel, F. 1997. Performance of eight transplant aman rice varieties under irrigated conditions. *Bangladesh Rice J.*, 8(1 &2): 43-44.
- AIS (Agricultural Information Service), 2017. Krishi Diary (Agricultural Diary). Agril. Infor. Service, Khamarbari, Farm gate, Dhaka-1215 (In Bangla).
- Ali, M.G., Mannan, M.A., Halder, K.P., Siddique, S.B. 1993. Effect of planting dates on the growth and yield of modern transplanted *Aman* rice. *Ann. Bangladesh Agric.*, 3(2): 103-108.
- Amin, M.R., Hamid, A., Choudhury, R.U., Raquibullah, S.M., Asaduzzaman, M. 2006. Nitrogen fertilizer effect on tillering, dry matter production and yield of traditional varieties of rice. *Int. J. Sustain. Crop Prod.*, 1(1): 17-20.
- BBS (Bangladesh Bureau of Statistics), 2012. The Yearbook of Agricultural Statistics of Bangladesh. Bangladesh Bur. Stat., Stat. Div., Minis. Plant. Govt. People's Repub., Bangladesh, Dhaka. p. 81.
- BBS (Bangladesh Bureau of Statistics), 2013. The Yearbook of Agricultural Statistics of Bangladesh. Bangladesh Bur. Stat., Stat. Div., Minis. Plant. Govt. People's Repub., Bangladesh, Dhaka. p. 71.
- BBS, 2010. Statistical Year Book of Bangladesh Bureau of Statistics. Min. Plan. Govt. People's Repub. Bangladesh. p. 450.
- BINA (Bangladesh Institute of Nuclear Agriculture). 1993. Annual Report (1992-93). Bangladesh Inst. Nucl. Agric. P. O. Box No. 4. Mymensingh. pp. 143-147.
- BRRI (Bangladesh Rice Research Institute), 2011. Adhunik Dhaner Chash (in Bengali). Bangladesh Rice Res. Inst., Joydebpur, Gazipur. p. 5.
- BRRI (Bangladesh Rice Research Institute), 1979. Annual report for 1975-76.Bangladesh Rice Res. Inst., Joydebpur, Gazipur, Bangladesh. pp. 3-5.

- BRRI (Bangladesh Rice Research Institute), 1985. Annual report for 1982.Bangladesh Rice Res. Inst., Joydebpur, Gazipur, Bangladesh. BRRI pub. No. 79. pp. 236-238.
- BRRI (Bangladesh Rice Research Institute), 2012. Adhunik Dhaner Chash (in Bengali). Bangladesh Rice Res. Inst., Joydebpur, Gazipur. p. 15.
- BRRI (Bangladesh Rice Research Institute), 2010. Adhunik Dhaner Chash (in Bengali). Bangladesh Rice Res. Inst., Joydebpur, Gazipur. p. 4.
- BRRI (Bangladesh Rice Research Institute), 1991. Annual Report for 1988.Bangladesh Rice Res. Inst., Joydebpur, Gazipur. pp. 8-15.
- BRRI (Bangladesh Rice Research Institute), 1994. Annual Report for 1993.Bangladesh Rice Res. Inst., Jodebpur, Gazipur. pp. 8-9.
- BRRI (Bangladesh Rice Research Institute), 1997. Adhunik Dhaner Chash (in bengali). Bangladesh Rice Res. Inst., Joydebpur, Gazipur. pp. 15-18.
- Chandra, B.V., Mahedvappa, M., Krishnamurthy, A.H., Bhaskar, V. 1992. Performance of IRRI rice hybrids in Mandya, Karnataka, India. *Intl. Rice Res. Newsl.* 17(2): 6.
- Chandra, K., Das, A.K. 2007. Correlation and intercorrelation of physiological parameters in rice under rainfed transplanted condition. *Crop Res. Hisar Assam Agril. Univ.*, **19** (2): 251-254.
- Chowdury, A.T.M.A., Bhuiyan, N.I. 1991. Yield and nitrogen nutrition of modern rice as affected by nitrogen fertilization under irrigated culture. *Bangladesh Rice J.*, 2(1&2): 122-127.
- Chowdhury, D.A. 1995.Yield potentials of modern and old cultivars of rice in relation to growth characteristics. MS thesis. Dept. of Agronomy, IPSA, Gazipur.
- Chowdhury, M.T.U., Sarker, A.U., Sarker, M.A.R., Kashem, M.A. 1993. Effect of variety and number of seedlings hill<sup>-1</sup> on the yield and its components on late transplanted *Aman* rice. *Bangladesh J. Agril. Sci.*, 20(2): 311-316.

- Chowdhury, S.A., Majid, M.A., Huque, K.S., Islam, M., Rahman, M.M. 1995. Effect of variety on yield and nutritive value of rice straw. Asian-Australasian J. Ani. Sci., 8(4): 329-335.
- Costa, D.J., Hoque, M.N. 1986. Superimposed variety trial on T. Aman [Transplanted rice in Bangladesh]. Proc. Central Review Workshop, On-Farm Research Div. Jul. 5-10. BARI.Joydebpur, Bangladesh. pp. 25-26.
- Devaraju, K.M., Gowda, H., Raju, B.M. 1998. Nitrogen response of Karnataka Rice Hybrid 2. *Int. Rice Res. Notes.*, **23**(2): 43.
- Gomez, K.A., Gomez,A.A. 1984. Duncan's multiple range test. Statistical Procedures for Agricultural Research.And Sons, New A Wiley Int. Sci. Pub.John Wiley York, USA. pp. 139-240.
- Guilani, A.A., Siadat, S.A., Fathi, G. 2003. Effect of plant density and seedling age on yield and yield components in 3 rice cultivars in Khusestan growth conditions. *Iranian J. Agric. Sci.*, 34(2): 427438.
- Hoque, M.N. 2004. Morpho-physiological studies in aromatic and modern rice cultivars. M.S. Thesis, Dept. Bot., Bangladesh Agric. Univ., Mymensingh.
- Hossain, S.M.A., Alam, A.B.M.N. 1991. Productivity of cropping pattern of participating farmers. In:Fact searching and Intervention in twoFSRDP Sites, Activities. 1980-1990. Farming system Research and Development Programme, BAU, Mymensingh, Bangladesh. pp. 41-44.
- Idris, M., Matin, M.A. 1990. Response of four exotic strains of Aman rice to urea. Bangladesh J. Agric. Assoc., 118: 48-61.
- Islam, N., Kabir, M.Y., Adhikary, S.K., Jahan, M.S.2013. Yield performance of six local aromatic rice cultivars. *IOSR J. Agric. Vet. Sci.*, **6**(3): 58-62.
- Islam, S. 1995. Effect of variety and fertilization on yield and nutrient uptake in transplant *Aman* rice. M.S. thesis. Dep. Agron. Bangladesh Agril. Univ. Mymensingh. pp. 26- 29.

- Jewel, M.H., Rahman, M.R., Rahman, M.M., Islam, M.J. 2016. Effect of variety and date of harvesting on yield performance of *Boro* rice. *Fundam. Appl. Agric.*, 1(2): 66-69.
- Julfiquar, A.W., Haque, M.M., Haque, A.K.G.M.E., Rashid, M.A. 1998. Current status of Hybrid Rice Research and Future Program in Bangladesh. Proc. Workshop on Use and Development of Hybrid Rice in Bangladesh, held at BARC, 18-19, May, 1998.
- Kabir, M.B., Kabir, M.R., Japan, M.S., Das, G.G. 2004. Yield performance of three aromatic fine rice in a coastal medium high land. Asian J Plant Sci., 3 (5): 561-563.
- Kamal, A.M.A., Azam, M.A., Islam, M.A. 1998. Effect of cultivar and NPK combinations on the yield contributing characters of rice. *Bangladesh J. Agril. Sci.*, **15**(1): 105-110.
- Mahamud, J.A., Haque, M.M., Hasanuzzaman, M. 2013. Growth, dry matter production and yield performance of transplanted *Aman* rice varieties as influenced by seedling densities per hill. *International J. Sust. Agric.*, 5 (1): 16-24.
- Miah, N.M., Miah, S.A., Kamal, N.Q., Chodhury, N.H. 1989. Field level performance of recently recommended T. *Aman* varieties BR22 and BR23. Proc. Workshops on experiences with modern cultivation in Bangladesh. BRRI. Gazipur, 4-5 April, 1989. pp. 2126.
- Miah, N.M., Miah, S.A., Kamal, N.Q., Chodhury, N.H. 1990. Field level performance of recently recommended T. *Aman*varieties BR22 and BR23. Proc. Workshops on experiences with modern cultivation in Bangladesh. BRRI. Gazipur, 4-5 April, 1989. pp. 2126.
- Molla, M.A.H. 2001. Influence of seedling age and number of seedlings on yield attributes and yield of hybrid rice in the wet season. Int. Rice. Res. Notes., **26**(2): 73-74.
- Mondal, M.M.A., Islam, A.F.M.S., Siddique, M.A. 2005. Performance of 17 modern transplant *Aman* cultivar in the North region of Bangladesh. *Bangladesh J. Crop. Sci.*, 16: 23-29.
- Munshi, R.U. 2005. A comparative morphophysiological study between two local and two modern rice cultivars. M.S. Thesis, Dept. Crop Botany, Bangladesh Agri. Univ., Mymensingh.

- Nematzadeh, G.A., Arefi, H.A., Amani, R., Mani, T.1997. Release of a new variety of rice, namely "Nemat" with superiority in yield and quality. *Iranian J. Agric. Sci.*, **28**(4): 79-86.
- Om, H., Dhiman, S.D., Nandal, D.P., Verma, S.L. 1998. Effect of method nursery raising and nitrogen on growth and yield of hybrid rice (*Oryza* sativa L.). Indian J. Agron., 43(1): 68-70.
- Patel, J.R. 2000. Effect of water regime, variety and blue green algae on rice (*Oryza sativa* L.). *Indian J. Agron.*, **45**(1): 103-106.
- Paul, T.S.K., Samad, M.A. 2013. Performance of variety and spacing on the yield and yield contributing characters of transplanted *Aman* rice. J. Agrofor. Environ., 7(1): 57-60.
- Rafey, A., Khan, P.A., Srivastava, V.C. 1989. Effect of nitrogen on growth, yield and nutrient uptake of upland rice. *Indian J. Agron.*, **34**(2): 133-135.
- Rajendra P., Shaarma, S.N., Surendra, S., Zaman, F.U. 1998. Productivity of hybrid rice pusa HR3 under late planting conditions. *Ann. Agril. Res.*, 19(1): 92-93.
- Roy, B.C. 1999. Nitrogen fertilizer management and its effects on growth and yield of rice varieties in Bangladesh. PhD Dissertation. VerlagGrauer, Stuttgart Germany. P. 50.
- Salam, M.A., Khorshed, A., Chowdhury, S.I. 1990. Morpho-physiological aspects of Binasail for its improved yield potential over the parent Nizersail. *Bangladesh J. Nuclear Agric.*, 5 (5): 15-21.
- Sarkar, S.C., Mahjuba, A., Islam M.R., Haque, M.M. 2016. Performance of five selected hybrid rice varieties in *Aman* season *J. Plant Sci.*, **4**(2): 72-79.
- Sawant, A.C., Throat, S.T., Khadse, R.R., Bhosalef, R.J. 1986. Response of early rice varieties to nitrogen levels and spacing in coastal Maharashtra. *J. Maharashtra Agril. Univ.*, **11**(2): 182-184.

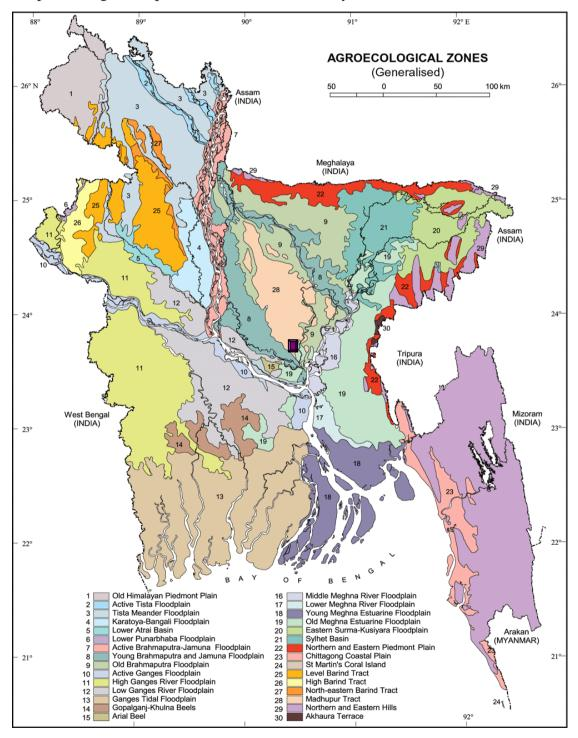
- Schnier, H.F., Dingkuhn, M., De Datta, S.K., Mengel, K., Faronilo, J.E. 1990.
   Nitrogen fertilization of direct-seeded flooded vs. transplanted rice: I.
   N<sub>2</sub> uptake, photosynthesis, growth and yield. *Crop Sci.*, **30**: 1276-1284.
- Shahjahan, M. 2007. Modern rice in Asia: Role in food security and poverty alleviation. Financial Express. htm. vol. no. regd. no. Da. 1589.
- Shams, B.S. 2002. Effect of elevated temperature on the growth and yield parameters of modern *Boro* rice varieties. M.S. Thesis Dept. Crop Bot., Bangladesh Agric. Univ., Mymensingh. pp 1-2.
- Shamsuddin, A.M., Islam, M.A., Hossain, A. 1988. Comparative study on the yield and agronomic characters of nine cultivars of *Aus* rice. *Bangladesh J. Agril. Sci.*, **15**(1): 121-124.
- Singh, S., Gangwer, B. 1989. Comparative studies on production potentials in traditional tall and improved rice cultivars. J. Andaman Sci. Assoc., 5(1): 81-82.
- Son, Y., Park, S.T., Kim, S.Y., Lee, H.W., Kim, S.C. 1998. Effects plant density on the yield and yield components of low-tillering large panicle type rice. *RDA J. Crop Sci. I.*, **40**: 2.
- Suprithatno, B., Sutaryo, B. 1992. Yield performance of some new rice hybrids varieties in Indonesia. Int. Rice Res. Newsl., **17**(3): 12.
- Swain, P., Annie, P., Rao, K.S. 2006. Evaluation of rice (*Oryza sativa*) hybrids in terms of growth and physiological parameters and their relationship with yield under transplanted condition. *Indian J. Agric. Sci.*, **76**(8): 496-499.
- Thakur, D.S. Patel, S.R. 1998. Growth and sink potential of rice as influenced by the split application of potassium with FYM in inceptisols of eastern central. *India. J. Potassium Res.*,**14** (1/4): 73-77.
- Tyeb, A., Paul S.K., Samad, M.A. 2013. Performance of variety and spacing on the yield and yield contributing characters of *Aman* rice. J. Agrofor. Environ., 7 (1): 57-60.

- USDA, Foreign Agricultural Service, (2018). Grain and Feed Annual.United States Department of Agriculture.
- Wang, J.L., Xu, Z.J., Yi, X.Z. 2006. Effects of seedling quantity and row spacing on the yields and yield components of hybrid and conventional rice in northern China. *Chinese J. Rice Sci.*, **20**(6): 631-637.

#### **APPENDICES**

#### Appendix I. Experiment was conducted in Sher-e-Bangla Agricultural University, Dhaka (AEZ-28) on the map of Agro-ecological Zones of Bangladesh

Map showing the experimental sites under study



The experimental site under study

# Appendix II. Physical and chemical properties of experimental soil analyzed at Soil Resources Development Institute (SRDI), Farmgate, Dhaka

Characteristics	Value
Particle size analysis	
% Sand	26
% Silt	41
% Clay	33
Textural class	Silty-clay
рН	5.7
Organic carbon (%)	0.45
Organic matter (%)	0.72
Total N (%)	0.04
Available P (ppm)	18.00
Exchangeable K (me/100 g soil)	0.12
Available S (ppm)	42

Appendix III. Monthly average air temperature, rainfall and relative humidity of the experimental site during the period from July to November 2017

	Air tempe	rature (°C)	Relative	Total
Months	Maximum	Minimum	humidity (%)	rainfall (mm)
July, 2017	31.6	25.9	81.5	674.86
August, 2017	32.6	26.9	79.1	352.02
September, 2017	32.6	23.1	67.5	181.06
October, 2017	34.3	24.1	61.3	67.06
November, 2017	32.3	23.1	57.3	56.06

Source: SAU Meteorological Yard, Sher-e-Bangla Nagar, Dhaka-1207.

Source of variation	Degrees of freedom	Mean square of penultimate leaf				
variation	irecuoin	lengthbreatharea(cm)(cm)(cm²)				
Replication	3	0.728	1.018	1.362		
Factor B	8	16.389*	14.597*	22.514*		
Error	24	1.122	0.607	1.211		

Appendix IV. Analysis of variance of the data of penultimate leaf in Aman rice

## Appendix V. Analysis of variance of the data of flag leaf in Aman rice

Source of variation	Degrees of	Mean square of flag leaf			
variation.	freedo m	length (cm)	breath (cm)	area (cm²)	
Replication	3	0.513	0.094	0.495	
Factor A	8	1.280**	3.033*	2.151*	
Error	24	0.117	0.241	2.267	

# Appendix VIa. Analysis of variance of the data of phenophase in Aman rice

Source of variation	Degrees of	Mean square of phenophase			
	freedo m	PI stage (days)	Booting stage (days)	PEstage (days)	
Replication	2	2.099	0.122	1.087	
Factor A	1	18.777*	26.283*	32.624*	
Error	30	0.116	1.126	2.544	

# Appendix VIb. Analysis of variance of the data of phenophase in Aman rice

Source of variation	Degrees of	Mean square of phenophase				
vui iutioni	freedom	50% flowering (days)	Milky stage (days)	Dough stage (days)	Maturity stage (days)	
Replication	3	0.120	0.591	1.051	1.022	
Factor A	8	7.770*	9.40**	8.300*	10.684*	
Error	24	2.266	10.012	13.107	2.871	

\*\* and \*significant at 5% and 1% level of probability, respectively

Appendix VII: Analysis of variance of the data on plant height and Number of leaves per hill, Number of tillers hill<sup>-1</sup>, Panicle length, Grains panicle<sup>-1</sup>, of rice as influenced by cultivation system and different variety

Sources of	Degrees	Mean Square						
Variation	of freedom	Plant height (cm)	Number of leaves hill <sup>-1</sup>	Number of tillers hill <sup>-1</sup>	Panicle length (cm)	Grain panicle <sup>-1</sup>		
Replication	3	1455.82	85.41	8.44	12.59	5833.67		
	0	1000 004				4513.89		
Factor A	8	1922.08*	121.37*	3.77*	39.02*	*		
Error	24	542.51	73.57	7.05	7.81	1.29		

#### Appendix VIII: Analysis of variance of the data on yield and yield contributing character of rice as influenced by different variety

variety								
Sources of Variation	Degrees of freedom	Mean Square						
		1000-grains weight (g)	Grain yield (t ha <sup>-1</sup> )	Straw yield (t ha <sup>-1</sup> )	Biological yield (t ha <sup>-1</sup> )	Harvest index (%)		
Replication	3	452.76	15.14	14.02	58.28	661.07		
Factor A	8	27.64*	1.66*	4.17*	9.88*	63.29*		
Error	24	0.49	0.17	0.27	0.37	20.04		

\*\* and \*significant at 5% and 1% level of probability, respectively