#### EFFECT OF HUMIC ACID AND SALICYLIC ACID ON MORPHOLOGY AND YIELD OF MUSTARD

#### TANZINA AKTER



#### DEPARTMENT OF AGRICULTURAL BOTANY SHER-E-BANGLA AGRICULTURAL UNIVERSITY DHAKA-1207

JUNE, 2018

#### EFFECT OF HUMIC ACID AND SALICYLIC ACID ON MORPHOLOGY AND YIELD OF MUSTARD

#### BY

#### TANZINA AKTER

#### **REGISTRATION NO.: 12-04823**

A Thesis

Submitted to the Faculty of Agriculture Sher-e-Bangla Agricultural University, Dhaka in partial fulfillment of the requirements for the degree of

#### **MASTER OF SCIENCE (MS)**

IN

#### AGRICULTURAL BOTANY

#### **SEMESTER: JANUARY-JUNE, 2018**

Approved by:

Prof. Dr. Shahnaz Sarkar Department of Agricultural Botany Sher-e-Bangla Agricultural University Dhaka-1207 Supervisor Prof. Dr. Mohammad Mahbub Islam Department of Agricultural Botany Sher-e-Bangla Agricultural University Dhaka-1207 Co-supervisor

Dr. Kamrun Nahar Associate Professor Chairman Examination Committee

### **DEPARTMENT OF AGRICULTURAL BOTANY**

Sher-e-Bangla Agricultural University Sher-e-Bangla Nagar, Dhaka-1207

#### CERTIFICATE

This is to certify that the thesis entitled 'Effect of Humic Acid and Salicylic Acid on Morphology and Yield of Mustard' submitted to the Department of Agricultural Botany, Sher-e-Bangla Agricultural University, Dhaka, in partial fulfillment of the requirements for the degree of MASTER OF SCIENCE in AGRICULTURAL BOTANY, embodies the results of a piece of bonafide research work carried out by TANZINA AKTER, Registration No. 12-04823 under my supervision and guidance. No part of the thesis has been submitted for any other degree or diploma.

I further certify that any help or source of information, received during the course of this investigation has been duly acknowledged.

SHER-E-BANGLA AGRICULTURAL UNIVERSIT

Dated: June 2018 Dhaka, Bangladesh **Prof. Dr. Shahnaz Sarkar** Department of Agricultural Botany Sher-e-Bangla Agricultural University Dhaka-1207

Supervisor



#### ACKNOWLEDGEMENTS

All praises are due to the 'Almighty Allah', the Supreme Ruler of the universe who enables the author to complete this present piece of work. The author deems it a great pleasure to express her profound gratefulness to her respected parents, who entiled much hardship inspiring for prosecuting her studies, receiving proper education.

The author feels delighted to express her heartiest sence of gratitude, sincere gratitude and immense indebtedness to her supervisor **Dr. Shahnaz Sarkar**, Professor, Department of Agricultural Botany, Sher-e-Bangla Agricultural University (SAU), Dhaka, for her constant, scholastic and intellectual guidance, cooperation, constructive criticism and appreciated suggestions and apposite supervision in carrying out the research work and preparation of the thesis.

The author also feels proud to express her sincere respect, truthful appreciation and immense indebtedness to her Co-supervisor **Dr. Mohammad Mahbub Islam**, Professor, Department of Agricultural Botany, SAU, Dhaka, for his scholastic and continuous guidance, cooperation, constructive criticism, comments and valuable suggestions during the entire period of course and research work and preparation of this thesis.

The author expresses her sincere respect and sence of gratitude to **Dr. Kamrun Nahar**, Honorable Chairman and Associate Professor, Departement of Agricultural Botany, SAU, Dhaka for her valuable suggestions and cooperation during the study period.

The author also expresses her heartfelt thanks to all other faculty members of the Department of Agricultural Botany, SAU, for their valuable teaching, suggestions and encouragement during the period of the study.

The author would like to expresses her sincere appreciation and thankfulness to her brothers and sisters, relatives, well wishers and all of the friends for their inspiration, help and encouragement throughout the study.

#### The Author

#### EFFECT OF HUMIC ACID AND SALICYLIC ACID ON MORPHOLOGY AND YIELD OF MUSTARD

#### BY

#### **TANZINA AKTER**

#### ABSTRACT

The experiment was conducted during the period of October 2017 to February 2018 in the Research farm of Sher-e-Bangla Agricultural University, Sher-e-Bangla Nagar, Dhaka-1207 to find out the effect of humic acid and salicylic acid on morphology and yield of mustard. BARI Sarisha 15 was used as planting material in this experiment. The experiment comprised of two factors- Factor A: Levels of humic acid (HA): 4 levels - i) HA<sub>0</sub>: 0 kg/ha (control), ii) HA<sub>1</sub>: 8.0 kg/ha, iii) HA<sub>2</sub>: 16.0 kg/ha, iv) HA<sub>3</sub>: 24.0 kg/ha and Factors B: Levels of salicylic acid (SA): 4 levels - i) SA<sub>0</sub>: 0 mM SA (control), ii) SA<sub>1</sub>: 0.2 mM SA, iii) SA<sub>2</sub>: 0.4 mM SA, iii) SA<sub>3</sub>: 0.6 mM SA. The two factors experiment was laid out in Randomized Complete Block Design (RCBD) with three replications. Data were recorded on different morphological characters, yield contributing parameters and yield of mustard and significant variation was observed for different treatments. For humic acid, at 30, 40, 50, days after sowing (DAS) and at harvest, the tallest plant (63.35, 85.31, 97.21 and 103.99 cm, respectively) was recorded from HA<sub>3</sub>, whereas the shortest plant (57.77, 75.02, 86.91 and 94.83 cm, respectively) from HA<sub>0</sub>. The highest number of siliqua (48.26) was recorded from HA<sub>3</sub>, whereas the lowest number (40.21) from HA<sub>0</sub>. The highest seed yield (1.89 t/ha) was recorded from HA<sub>3</sub>, whereas the lowest (1.34 t/ha) from HA<sub>0</sub>. In case of levels of salicylic acid, at 30, 40, 50 DAS and at harvest, the tallest plant (64.22, 89.09, 101.43 and 108.24 cm, respectively) was recorded from SA<sub>3</sub>, while the shortest plant (55.91, 71.20, 80.88 and 89.54 cm, respectively) from SA<sub>0</sub>. The highest number of siliqua (47.36) was recorded from SA<sub>3</sub>, while the lowest number (40.11) from SA<sub>0</sub>. The highest seed yield (1.79 t/ha) was recorded from SA<sub>3</sub>, while the lowest (1.36 t/ha) from SA<sub>0</sub>. Due to the interaction effect of different levels of humic acid and salicylic acid, at 30, 40, 50 DAS and at harvest, the tallest plant (69.77, 96.82, 111.49 and 114.98 cm, respectively) was found from HA<sub>3</sub>SA<sub>3</sub> and the shortest plant (52.11, 62.00, 72.91 and 83.78 cm, respectively) from HA<sub>0</sub>SA<sub>0</sub>. The highest number of siliqua (52.07) was found from HA<sub>3</sub>SA<sub>3</sub> and the lowest number (32.00) from HA<sub>0</sub>SA<sub>0</sub> treatment combination. The highest seed yield (1.97 t/ha) was found from HA<sub>3</sub>SA<sub>3</sub> and the lowest (1.06 t/ha) from HA<sub>0</sub>SA<sub>0</sub> treatment combination. Among the combination of different levels of humic acid and salicylic acid, 24.0 kg/ha humic acid with 0.6 mM salicylic acid induced superior growth, yield contributing characters and yield of mustard.

#### **TABLE OF CONTENTS**

CHA	PTER TITLE	Page
	ACKNOWLEDGEMENTS	i
	ABSTRACT	ii
	TABLE OF CONTENTS	iii
	LIST OF TABLES	v
	LIST OF FIGURES	vi
	LIST OF APPENDICES	vii
1.	INTRODUCTION	01
2.	<b>REVIEW OF LITERATURE</b>	04
	2.1 Effect of humic acid on mustard	04
	2.2 Effect of salicylic acid on mustard	09
3.	MATERIALS AND METHODS	13
	3.1 Description of the experimental site	13
	3.1.1 Experimental period	13
	3.1.2 Experimental location	13
	3.1.3 Soil characteristics	13
	3.1.4 Climatic condition of the experimental site	14
	3.2 Experimental details	14
	3.2.1 Treatment of the experiment	14
	3.2.2 Experimental design and layout	15
	3.3 Growing of crops	15
	3.3.1 Seed collection	15
	3.3.2 Land preparation	15
	3.3.3 Application of manure and fertilizers	15
	3.3.4 Collection and application of humic acid	17

CHA	CHAPTER TITLE		
	3.3.5 Collection and application of salicylic acid	17	
	3.3.6 Seed sowing	17	
	3.3.7 Intercultural operations	17	
	3.4 Crop sampling and data collection	18	
	3.5 Harvest and post-harvest operations	18	
	3.6 Data collection	18	
	3.7 Procedure of data collection	18	
	3.8 Statistical analysis	20	
4.	RESULTS AND DISCUSSION	20 21	
7.	4.1 Plant height	21	
	4.2 Number of branches/plant	21	
	4.3 Total dry matter content/plant	26	
	4.4 Days to 1 <sup>st</sup> flowering	30	
	4.5 Days to harvest	30	
	4.6 Number of siliqua/plant	33	
	4.7 Length of siliqua	33	
	4.8 Number of seeds/siliqua	36	
	4.9 Weight of 1000 seeds	37	
	4.10 Seed yield	37	
	4.11 Stover yield	40	
	4.12 Biological yield	41	
5.	SUMMARY, CONCLUSIONS AND RECOMMENDATIONS	44	
	REFERENCES	48	
	APPENDIX	54	

#### LIST OF TABLES

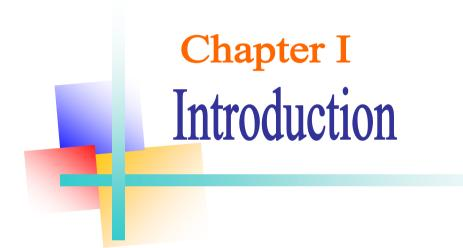
	Title	Page
Table 1.	Interaction effect of different levels of humic acid and salicylic acid on plant height at different days after sowing (DAS) and harvest of mustard	24
Table 2.	Effect of different levels of humic acid and salicylic acid on number of branches/plant at different days after sowing (DAS) and harvest of mustard	25
Table 3.	Interaction effect of different levels of humic acid and salicylic acid on number of branches/plant at different days after sowing (DAS) and harvest of mustard	27
Table 4.	Interaction effect of different levels of humic acid and salicylic acid on total dry matter content/plant at different days after sowing (DAS) and harvest of mustard	29
Table 5.	Effect of different levels of humic acid and salicylic acid on different yield contributing characters of mustard	31
Table 6.	Interaction effect of different levels of humic acid and salicylic acid on different yield contributing characters of mustard	32
Table 7.	Effect of different levels of humic acid and salicylic acid on yield attributes and yields of mustard	38
Table 8.	Interaction effect of different levels of humic acid and salicylic acid on yield attributes and yields of mustard	39

#### Title Page Layout of the experimental plot 16 Figure 1. Figure 2. Effect of different levels of humic acid on plant height of 22 mustard Figure 3. 22 Effect of different levels of salicylic acid on plant height of mustard Figure 4. Effect of different levels of humic acid on total dry matter 28 content/plant of mustard Figure 5. Effect of different levels of salicylic acid on total dry 28 matter content/plant of mustard Effect of different levels of humic acid on number of 34 Figure 6. siliqua/plant of mustard Figure 7. Effect of different levels of salicylic acid on number of 34 siliqua/plant of mustard Figure 8. Interaction effect of different levels of humic acid and 35 salicylic acid on number of siliqua/plant of mustard Figure 9. Effect of different levels of humic acid on biological yield 42 of mustard Figure 10. Effect of different levels of salicylic acid on biological 42 vield of mustard Interaction effect of different levels of humic acid and Figure 11. 43 salicylic acid on biological yield of mustard

#### LIST OF FIGURE

#### LIST OF APPENDIX

	Title	Page
Appendix I.	The Map of the experimental site	54
Appendix II.	Soil characteristics of experimental field as analyzed by Soil Resources Development Institute (SRDI), Khamarbari, Farmgate, Dhaka	55
Appendix III.	Monthly record of air temperature, relative humidity, rainfall and sunshine hour of the experimental site during the period from October 2017 to February 2018	55
Appendix IV.	Analysis of variance of the data on plant height at different days after sowing (DAS) of mustard as influenced by different levels of humic acid and salicylic acid	56
Appendix V.	Analysis of variance of the data on number of branches/plant at different days after sowing (DAS) of mustard as influenced by different levels of humic acid and salicylic acid	56
Appendix VI.	Analysis of variance of the data on dry matter content/plant at different days after sowing (DAS) of mustard as influenced by different levels of humic acid and salicylic acid	56
Appendix VII.	Analysis of variance of the data on different yield contributing characters of mustard as influenced by different levels of humic acid and salicylic acid	57
Appendix VIII.	Analysis of variance of the data on yield attributes and yields of mustard as influenced by different levels of humic acid and salicylic acid	57



#### **CHAPTER I**

#### **INTRODUCTION**

Mustard (*Brassica* sp.) belongs to the family Brassicaceae, is one of the most important oil crops of the world after soybean and groundnut (FAO, 2012). Mustard *Brassica napus, B. campestris* and *B. juncea* are the three species of mustard those produce edible oil. Oil of plant origin constitute important component of human diet, ranking third after cereals and animal products and are nutritionally superior to animal oil (Alam *et al.*, 2015). About 13.2 percent of the annual world edible oil supply comes from this crop (FAO, 2007). It is one of the most important and widely grown oil seed crops in Bangladesh which occupying 0.495 million hectare of land and the total production was 0.534 million metric ton (AIS, 2017). It is not only a high energy food but also a carrier of fat soluble vitamins including vitamin A, D, E and K in the body. In Bangladesh it is an important source of cooking oil that meet the one third of edible oil requirement of the country (Ahmed, 2008).

Bangladesh has been facing acute shortage of edible oil for the last several decades and for that it needs to import both oil and oilseeds to meet up the deficit. Our internal production can meet only about 21% of our consumption and the rest 79% is needed to import (Begum *et al.*, 2012). Due to insufficient oil production, a huge amount of foreign exchange involving over 160 million US\$ is being spent every year for importing edible oils in Bangladesh (Rahman, 2002). Mustard seed contains about 40-45% oil and by increasing production of mustard we can meet the shortage of edible oil. Comilla, Tangail, Jessore, Faridpur, Pabna, Rajshahi, Dinajpur, Kushtia, Kishoregonj, Rangpur and Dhaka are the major mustard growing districts of Bangladesh (BBS, 2016). The average yield of mustard (1.09 t ha<sup>-1</sup>) in our country is alarmingly very poor compared to the advanced countries like Germany, France, UK and Canada which producing 6.67 t ha<sup>-1</sup>, 5.07 t ha<sup>-1</sup>, 3.26 t ha<sup>-1</sup>, 3.08 t ha<sup>-1</sup>, respectively with world average yield is 1,575 kg ha<sup>-1</sup> (FAO, 2012).

With increasing population, the demand of edible oil is increasing day by day and it is, therefore, highly accepted that the production of edible oil should be increased considerably to fulfill the demand. The area under mustard is declining due to late harvesting of high yielding T. *aman* rice and increased cultivation of *boro* rice and on an average we are loosing in an area of 104,000 hectare and production 68,000 tons of mustard and rapeseed in last ten years (Anon., 2012). In farmer's field average yield of mustard is much lower due to lack of improved agricultural techniques of which different bio-regulators application is an important determinant for better performance of mustard. Reports so far been made to indicate a promising results on yield of mustard and other oil crops due to the use of bio-chemical substances such as humic acid, salicylic acid etc. (Nasiri *et al.*, 2017; Muhal *et al.*, 2014; Rajpar *et al.*, 2011).

Humic acid efficiently improves soil fertility and crop productivity, especially on poorly fertile and alkaline-calcareous soils (Rajpar et al., 2011). Humic acid is an organically charged bio-stimulant that significantly affects plant growth and development, yield attributes and increases crop yield. It has been extensively investigated that humic acid improves physical, chemical and biological properties of soils (Keeling et al., 2003; Nardi et al., 2004; Mikkelsen, 2005). The role of humic acid is well known for improving soil health and nutrient uptake by plants, mineral availability, fruit quality (Mauromicale et al., 2011). Humic acid based fertilizers increase crop yield and improve soil fertility (Sarir et al., 2005; Mart, 2007; Mohamed et al., 2009). Enhanced nutrient uptake by plants as a result of humic acid application is also well established (Day et al., 2000; Mackowiak et al., 2001; Sharif et al., 2004). Likewise, the increased yield attributes and yield is also observed in brassica due to the application of humic acid in different amount (Peng et al., 2001; Vetayasuporn, 2006). However, to my knowledge no study has elucidated whether exogenous humic acid improves morphology, development and yield of mustard.

Salicylic acid (C<sub>7</sub>H<sub>6</sub>O<sub>3</sub>) is an endogenous growth regulator of phenolic nature, which participates in the regulation of physiological processes in plant, such as stomatal movement, ion uptake, inhibition of ethylene biosynthesis, transpiration and stress tolerance (Khan et al., 2003). Salicylic acid (SA) has recently been recognized as a plant growth hormone and plays diverse physiological roles in plants including thermogenesis generate a wide range of metabolic and physiological responses thereby affecting their growth and development (Hayat et al., 2010). Foliar application of salicylic acid exerted a significant effect on plant growth metabolism when applied at physiological concentration (Kalarani et al., 2002). Salicylic acid increased the number of flowers, pods/plant and seed yield of mustard (Gutierrez-Coronado et al., 1998). It also plays a significant role in plant water relations (Barkosky and Einhelling, 1993), photosynthesis, growth and stomatal regulation under abiotic stress conditions (Khan et al., 2003; Arfan et al., 2007). Therefore, it is suggesting that salicylic acid improve morphology, development and yield of mustard. However, to my knowledge no study has elucidated whether exogenous salicylic acid improves morphology, development and yield of mustard.

Under the above mention situation and context, the present experiment was conducted with the following objectives:

- To investigate the independent effects of humic acid and salicylic acid on morphology and yield of mustard under the climatic and edaphic condition of Sher-e-Bangla Agricultural University (SAU);
- To find the interaction effect between humic acid and salicylic acid on morphology and yield of mustard under the climatic and edaphic condition of SAU.

# Chapter II Review of Literature

#### **CHAPTER II**

#### **REVIEW OF LITERATURE**

Mustard is an important oil seed crop in Bangladesh and as well as in many countries of the world although the crop conventionally was less attended by the researchers because the crop normally grows without or minimum care or management practices. The potential yield of mustard is determined by appropriate husbandry practices and the surrounding environment that was provided to the cultivation of this crop. Among the husbandry practices, organic culture especially application of humic acid and salicylic acid may play an important role but a very few studies on the growth and yield of mustard have been carried out in our at home and also abroad. However, some of the important and informative works and research findings related to humic acid and salicylic acid so far been done at home and abroad have been reviewed in this chapter under the following headings:

#### 2.1 Effect of humic acid on mustard

#### 2.1.1 Plant height

Nasiri *et al.* (2017) conducted a field experiment to study the different plant densities and humic acid (HA) applications on some rapeseeds cultivars. The experiment was designed with three plant densities, two HA applications (+HA and –HA) as main plots and six rapeseeds varieties. The analysis variance showed that HA, varieties, plant density and interaction effect of plant density and varieties had significant effect on the studied traits. Applications of HA produced longest plant in comparison with non-HA applications.

A pot experiment was conducted by El-Agrodi *et al.* (2016) during winter season at Sakha Agricultural Research Station, Kafr ElSheikh Governorate. The experiment aimed to investigate the effect of disodium ethylene-diaminetetra-acetic acid, citric acid and humic acid (HA) (0.0, 0.2, 0.4 and 0.6 g kg<sup>-1</sup> soil) on the phytoextraction of Cu, Zn and Pb from Al-Gabal Al-Asfar contaminated soil

using Indian mustard and the leaching behavior of these metals from soil. The obtained results revealed that HA application increased plant height.

Rajpar *et al.* (2011) conducted a field study to assess the growth, yield and oil content of three mustard varieties viz., S-9, P-78 and AH-2001 under varying levels of humic acid application to a poorly fertile and alkaline-calcareous soil. The humic acid was applied to soil at the time of sowing @ 0, 3.17, 6.35, and 9.35 kg acre<sup>-1</sup>. Overall varieties, compared to control, the application of humic acid @ 6.35 kg acre<sup>-1</sup> positively affected plant height. The variety S-9 responded comparatively tallest plant to all the application rates of humic acid than its other two counterparts.

Rastghalam *et al.* (2011) conducted an experiment to study the effect of humic acid and nanosuperabsorbent (hydrogel) on plant height, number of pods per plant, shoot dry weight and root dry weight. The treatments (with and without nano-superabsorbent, with and without humic acid) caused significant differences between treated and control plants. The usage of humic acid showed significantly negative effect on plant height.

#### 2.1.2 Days to maturity

Nasiri *et al.* (2017) conducted a field experiment to study the different plant densities and humic acid (HA) applications on some rapeseeds cultivars. The experiment was designed with three plant densities, two HA applications (+HA and –HA) as main plots and six rapeseeds varieties. The analysis variance showed that HA, varieties, plant density and interaction effect of plant density and varieties had significant effect on the studied traits. Applications of HA decreased maturity date in comparison with non-HA applications.

Rajpar *et al.* (2011) conducted a field study to assess the growth, yield and oil content of three mustard varieties viz., S-9, P-78 and AH-2001 under varying levels of humic acid application to a poorly fertile and alkaline-calcareous soil. The humic acid was applied to soil at the time of sowing @ 0, 3.17, 6.35, and

9.35 kg acre<sup>-1</sup>. Overall varieties, compared to control, the application of humic acid @ 6.35 kg acre<sup>-1</sup> positively affected maturity date of mustard. The variety S-9 responded comparatively minimum days to maturity all the application rates of humic acid than its other two counterparts.

#### 2.1.3 Number of siliquae/plant

Lotfi *et al.* (2018) conducted an experiment with aim to evaluate the effect of humic acid (HA) applications on photosynthesis efficiency of rapeseed plants under different watering conditions. Results revealed that application of HA improved plants net photosynthesis under water stress via increasing the rate of gas exchange and electron transport flux in plants that helps for attaining mximum number of siliquae/plant.

Rastghalam *et al.* (2011) conducted an experiment to study the effect of humic acid and nanosuperabsorbent (hydrogel) on plant height, number of siliquae per plant, shoot dry weight and root dry weight. The treatments (with and without nano-superabsorbent, with and without humic acid) caused significant differences between treated and control plants. The usage of humic acid showed significantly negative effect on number of siliquae per plant.

#### 2.1.4 Number of seeds/siliqua

Nasiri *et al.* (2017) conducted a field experiment to study the different plant densities and humic acid (HA) applications on some rapeseeds cultivars. The experiment was designed with three plant densities, two HA applications (+HA and –HA) as main plots and six rapeseeds varieties. The analysis variance showed that HA, varieties, plant density and interaction effect of plant density and varieties had significant effect on the studied traits. Applications of HA increased number of seeds/siliqua in comparison with non-HA applications.

A pot experiment was conducted by El-Agrodi *et al.* (2016) during winter season at Sakha Agricultural Research Station, Kafr ElSheikh Governorate. The experiment aimed to investigate the effect of disodium ethylene-diaminetetraacetic acid, citric acid and humic acid (HA) (0.0, 0.2, 0.4 and 0.6 g kg<sup>-1</sup> soil) on the phytoextraction of Cu, Zn and Pb from Al-Gabal Al-Asfar contaminated soil using Indian mustard and the leaching behavior of these metals from soil. The obtained results revealed that HA application increased plant growth characters number of seeds/siliqua.

Rajpar *et al.* (2011) conducted a field study to assess the growth, yield and oil content of three mustard varieties viz., S-9, P-78 and AH-2001 under varying levels of humic acid application to a poorly fertile and alkaline-calcareous soil. The humic acid was applied to soil at the time of sowing @ 0, 3.17, 6.35, and 9.35 kg acre<sup>-1</sup>. Overall varieties, compared to control, the application of humic acid @ 6.35 kg acre<sup>-1</sup> positively affected number of seeds/siliqua of mustard. The variety S-9 responded comparatively maximum number of seeds/siliqua to all the application rates of humic acid than its other two counterparts.

#### 2.1.5 Thousand seed weight

Lotfi *et al.* (2018) conducted an experiment with aim to evaluate the effect of humic acid (HA) applications on photosynthesis efficiency of rapeseed plants under different watering conditions. Results revealed that application of HA improved plants net photosynthesis under water stress via increasing the rate of gas exchange and electron transport flux in plants that helps for attaining highest 1000 seeds weight.

Rajpar *et al.* (2011) conducted a field study to assess the growth, yield and oil content of three mustard varieties viz., S-9, P-78 and AH-2001 under varying levels of humic acid application to a poorly fertile and alkaline-calcareous soil. The humic acid was applied to soil at the time of sowing @ 0, 3.17, 6.35, and 9.35 kg acre<sup>-1</sup>. Overall varieties, compared to control, the application of humic acid @ 6.35 kg acre<sup>-1</sup> positively affected 1000 seeds weight of mustard. The variety S-9 responded comparatively highest 1000 seeds weight to all the application rates of humic acid than its other two counterparts.

#### 2.1.6 Seed yield

Lotfi *et al.* (2018) conducted an experiment with aim to evaluate the effect of humic acid (HA) applications on photosynthesis efficiency of rapeseed plants under different watering conditions. Results revealed that application of HA improved plants net photosynthesis under water stress via increasing the rate of gas exchange and electron transport flux in plants that helps for attaining highest yield with producing better yield attributes.

Nasiri *et al.* (2017) conducted a field experiment to study the different plant densities and humic acid (HA) applications on some rapeseeds cultivars. The experiment was designed with three plant densities, two HA applications (+HA and –HA) as main plots and six rapeseeds varieties. The analysis variance showed that HA, varieties, plant density and interaction effect of plant density and varieties had significant effect on the studied traits. Applications of HA increased seed yield and seed oil in comparison with non-HA applications.

A pot experiment was conducted by El-Agrodi *et al.* (2016) during winter season at Sakha Agricultural Research Station, Kafr ElSheikh Governorate. The experiment aimed to investigate the effect of disodium ethylenediaminetetraacetic acid, citric acid and humic acid (HA) (0.0, 0.2, 0.4 and 0.6 g kg<sup>-1</sup> soil) on the phytoextraction of Cu, Zn and Pb from Al-Gabal Al-Asfar contaminated soil using Indian mustard. The obtained results revealed that HA application increased yield of Indian mustard.

Rajpar *et al.* (2011) conducted a field study to assess the growth, yield and oil content of three mustard varieties viz., S-9, P-78 and AH-2001 under varying levels of humic acid application to a poorly fertile and alkaline-calcareous soil. The humic acid was applied to soil at the time of sowing @ 0, 3.17, 6.35, and 9.35 kg acre<sup>-1</sup>. Overall varieties, compared to control, the application of humic acid @ 6.35 kg acre<sup>-1</sup> positively affected yield of mustard. The variety S-9 responded comparatively highest yield to all the application rates of humic acid than its other two counterparts.

#### 2.2 Effect of salicylic acid on mustard

#### 2.2.1 Plant height

Ghasemi *et al.* (2016) conducted a factorial experiments and the factors included five salicylic acid concentrations (0 (control), 1, 10, 25 and 100 mM) and three chamomile cultivars. The physiological traits plant height and other were investigated and recorded significant treatment effect on all the recorded traits.

Kakhki and Fazel (2014) carried out an experiment to study mitigation effects of salicylic acid (SA) on drought stress conditions in mustard plant at the Research Greenhouse of Ferdowsi University of Mashhad Iran. The first factor was three levels (0, 100 and 200 ppm) of salicylic acid (SA) and the second factor was three levels of drought stress. The results showed that the greatest plant height was obtained from application of 200 ppm SA.

A field experiment was conducted by Muhal *et al.* (2014) to evaluate the effect of planting duration and salicylic acid application on yield, quality and nutrient uptake of *Brassica* species. The result revealed that foliar application of salicylic acid produced significantly longest plant at different days after sowing compared to water spray.

Sharma *et al.* (2013) carried out a field study with an assembly of 25 Indian mustard genotypes to test the efficacy of salicylic acid (SA) on different yield attributes, seed filling and seed yield. Results revealed that foliar application of SA improved growth parameters as well as plant height of mustard compared to the application of water.

#### 2.2.2 Days to maturity

A field experiment was conducted by Muhal and Solanki (2015) at Udaipur to evaluate the effect of seeding dates and salicylic acid (SA) application on growth attributes, phenology and agro-meteorological indices of *Brassica* species and observed that number of days taken to attain physiological maturity was significantly higher under 100 ppm SA foliar spray compared to water spray.

Kakhki and Fazel (2014) carried out an experiment in order to study mitigation effects of salicylic acid (SA) on drought stress conditions in mustard plant at the Research Greenhouse of Ferdowsi University of Mashhad Iran. The first factor was three levels (0, 100 and 200 ppm) of salicylic acid (SA) and the second factor was three levels of drought stress. The results showed that the significant effects of salicylic acid (SA) and drought stress on all morpho-physiological traits including days to maturity.

#### 2.2.3 Number of siliquae plant<sup>-1</sup>

Muhal and Solanki (2015) carried out a field experiment at Udaipur to evaluate the effect of seeding dates and salicylic acid (SA) application on growth attributes, phenology and agro-meteorological indices of *Brassica* species and recorded that 100 ppm SA foliar spray registered significantly higher number of siliqua per plant compared to water spray.

An experiment was conducted by Sharma *et al.* (2013) on an assembly of 25 Indian mustard genotypes to test the efficacy of salicylic acid (SA) on yield attributes, seed filling and seed yield and further to visualize the extent of genotypic variations in mitigating the yield losses with SA due to terminal heat stress under late sown conditions and revealed that foliar application of SA improved yield attributes particularly number of siliqua on main shoot.

#### 2.2.4 Number of seeds siliqua<sup>-1</sup>

A field experiment was conducted by Godara *et al.* (2016) at Agronomy Farm, S.K.N. College of agriculture, Rajasthan to evaluate the effect of sowing time, varieties and salicylic acid (SA) application on different physiological parameters of Indian mustard. The experiment consisted of three sowing dates, two varieties and four levels of Salicylic acid (Control, SA 50 ppm, SA 100 ppm and SA 150 ppm). Results were revealed that effect of different sowing time, varieties and concentration of SA has shown significant effect on all tested physiological parameters including number of seeds siliqua of Indian mustard and those are associated with high temperature stress tolerance.

A field experiment was conducted by Muhal and Solanki (2015) at Udaipur to evaluate the effect of seeding dates and salicylic acid (SA) application on growth attributes, phenology and agro-meteorological indices of *Brassica* species and observed that number of seeds siliqua<sup>-1</sup> was significantly higher under 100 ppm SA foliar spray compared to water spray.

Sharma *et al.* (2013) conducted a field study with an assembly of 25 Indian mustard genotypes to test the efficacy of salicylic acid (SA) on yield attributes, seed filling and seed yield. Results revealed that total number of seeds per siliqua improved by 3.2% over the unsprayed control.

#### 2.2.5 Thousand seed weight

Ghasemi *et al.* (2016) conducted an experiments as a factorial and the factors included five salicylic acid concentrations (0 (control), 1, 10, 25 and 100 mM) and three chamomile cultivars (Bushehr, Bona, Bodegold). The physiological traits 1000 grain weight and others were investigated and recorded significant treatment effect on all the traits.

Field study was conducted by Sharma *et al.* (2013) on an assembly of 25 Indian mustard genotypes to test the efficacy of salicylic acid (SA) on yield attributes, seed filling and seed yield and further to visualize the extent of genotypic variations in mitigating the yield losses with SA. Results revealed that SA spray increased 1000 seed weight for all the studied genotypes.

#### 2.2.6 Seed yield

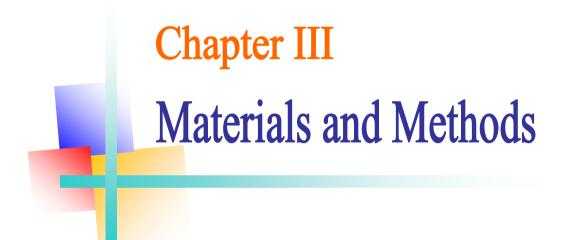
Godara *et al.* (2016) conducted a field experiment at Agronomy Farm, S.K.N. College of agriculture, Rajasthan to evaluate the effect of sowing time, varieties and salicylic acid (SA) application on different physiological parameters of Indian mustard. The experiment consisted of three sowing dates, two varieties and four levels of Salicylic acid (Control, SA 50, SA 100 and SA 150 ppm). Results were revealed that concentration of SA has shown significant effect on all tested physiological parameters including seed yield of Indian mustard. A field experiment was conducted by Muhal and Solanki (2015) at Udaipur to evaluate the effect of seeding dates and salicylic acid (SA) application on growth attributes, phenology and agro-meteorological indices of *Brassica* species and recorded that 100 ppm SA foliar spray registered significantly higher seed yield basis compared to water spray.

Kakhki and Fazel (2014) carried out an experiment in order to study mitigation effects of salicylic acid (SA) on drought stress conditions in mustard plant at the Research Greenhouse of Ferdowsi University of Mashhad Iran. The first factor was three levels (0, 100 and 200 ppm) of salicylic acid (SA) and the second factor was three levels of drought stress. The results showed that seed weight per plant and its components were significant.

A field experiment was conducted by Muhal *et al.* (2014) to evaluate the effect of planting duration and salicylic acid application on yield, quality and nutrient uptake of *Brassica* species. The result revealed that foliar application of salicylic acid produced significantly higher seed yield compared to water spray.

Field study was conducted by Sharma *et al.* (2013) on an assembly of 25 Indian mustard genotypes to test the efficacy of salicylic acid (SA) on yield attributes, seed filling and seed yield and further to visualize the extent of genotypic variations in mitigating the yield losses with SA due to terminal heat stress under late sown conditions and revealed that RB-10 and NPJ-93 followed by CS-1900-2 registered higher seed yield with SA during the two years of study.

Above cited reviews revealed that humic acid and salicylic acid significantly influences the growth, yield attributes and as well as yield of mustard. The literature revealed that the effects of humic acid and salicylic acid have not been studied well and have no definite conclusion in this aspects for the production of mustard in the agro climatic condition of Bangladesh.



#### **CHAPTER III**

#### MATERIALS AND METHODS

The experiment was conducted to find out the effect of humic acid and salicylic acid on morphology and yield of mustard. The materials and methods that were used for conducting the experiment have been presented in this chapter. It includes a short description of experimental site, soil and climate condition, materials used for the experiment, design of the experiment, data collection procedure and data analysis.

#### **3.1 Description of the experimental site**

#### 3.1.1 Experimental period

The field experiment was conducted during the period of October 2017 to February 2018.

#### **3.1.2 Experimental location**

The present study was conducted in the Experimental farm of Sher-e-Bangla Agricultural University, Sher-e-Bangla Nagar, Dhaka-1207. The location of the site is 23<sup>0</sup>74/N latitude and 90<sup>0</sup>35/E longitude. A map of the experimental location presented in Appendix I.

#### 3.1.3 Soil characteristics

The soil of the experimental field belongs to the Tejgaon series under the Agroecological Zone, Madhupur Tract (AEZ-28) and the General Soil Type is Deep Red Brown Terrace Soils. A composite sample was made by collecting soil from several spots of the field at a depth of 0-15 cm before the initiation of the study. The collected soil was air-dried, grind and passed through 2 mm sieve and analyzed at Soil Resources Development Institute (SRDI), Khamarbari, Farmgate, Dhaka for some important physical and chemical properties. The soil was having a texture of sandy loam with pH and organic matter capacity 5.9 and 0.78%, respectively and the the soil composed of 26% sand, 43% silt, 31% clay. Details descriptions have been presented in Appendix II.

#### 3.1.4 Climatic condition of the experimental site

Experimental area is situated in the sub-tropical climate zone, which is characterized by heavy rainfall during the month of April to September and scanty rainfall during the rest of the year. The monthly average temperature, humidity, rainfall and sunshine hour during the crop growing period were collected from Weather Yard, Bangladesh Meteorological Department, and presented in Appendix III. During the experimental period the maximum temperature (27.7°C) was recorded in the month of February 2018, whereas the minimum temperature (12.2°C) in January 2018. The highest humidity (81%) was recorded in the month of October, 2017, while the highest rainfall (30 mm) was recorded in February 2018 and the highest sunshine hour (6.9 hr) in October, 2017.

#### **3.2 Experimental details**

#### **3.2.1 Treatment of the experiment**

The experiment comprised of two factors

Factor A: Levels of humic acid (HA): 4 levels

- i) HA<sub>0</sub>: 0 kg/ha (control)
- ii) HA1: 8.0 kg/ha
- iii) HA<sub>2</sub>: 16.0 kg/ha
- iv) HA3: 24.0 kg/ha

Factors B: Levels of salicylic acid (SA): 4 levels

- i) SA<sub>0</sub>: 0 mM SA (control)
- ii) SA1: 0.2 mM SA
- iii) SA2: 0.4 mM SA
- iii) SA<sub>3</sub>: 0.6 mM SA

There were in total 16 (4×4) treatment combinations such as  $HA_0SA_0$ ,  $HA_0SA_1$ ,  $HA_0SA_2$ ,  $HA_0SA_3$ ,  $HA_1SA_0$ ,  $HA_1SA_1$ ,  $HA_1SA_2$ ,  $HA_1SA_3$ ,  $HA_2SA_0$ ,  $HA_2SA_1$ ,  $HA_2SA_2$ ,  $HA_2SA_3$ ,  $HA_3SA_0$ ,  $HA_3SA_1$ ,  $HA_3SA_2$  and  $HA_3SA_3$ .

#### 3.2.2 Experimental design and layout

The two factors experiment was laid out in Randomized Complete Block Design (RCBD) with three replications. The experimental area was divided into three equal blocks. Each block contained 16 plots where 16 treatments combination were allotted at random. There were 48 unit plot altogether in the experiment. The size of each plot was  $3.0 \text{ m} \times 1.5 \text{ m}$ . The distance maintained between two blocks and two plots were 1.0 m and 0.5 m, respectively. The layout of the experiment is shown in Figure 1.

#### 3.3 Growing of crops

#### 3.3.1 Seed collection

BARI Sarisha 15 was used as plating materials in this experiment. It is a high yielding variety of mustard developed by Bangladesh Agricultural Research Institute (BARI), Joydebpur, Gazipur. The seeds were collected from the BARI, Joydebpur, Gazipur.

#### 3.3.2 Land preparation

The experimental plot was opened on 20 October 2017, with a power tiller and left exposed to the sun for a week. After one week the land was harrowed, ploughed and cross-ploughed for three times followed by laddering to obtain good tilth. Weeds and stubbles were removed and finally obtained a desirable tilth of soil. Finally land was prepared at 3 November 2017.

#### **3.3.3 Application of manure and fertilizers**

Urea, triple super phosphate, muriate of potash and borax was applied at the rate of 230, 140, 50 and 10 kg ha<sup>-1</sup>, respectively. Humic acid were applied as per treatment. All of the fertilizers and humic acid were applied during final land preparation except urea. Urea was applied in three equal splits. First dose of urea fertilizer was applied at the time of final land preparation, second and third dose of urea fertilizer were applied at 20 and 40 DAS, respectively.

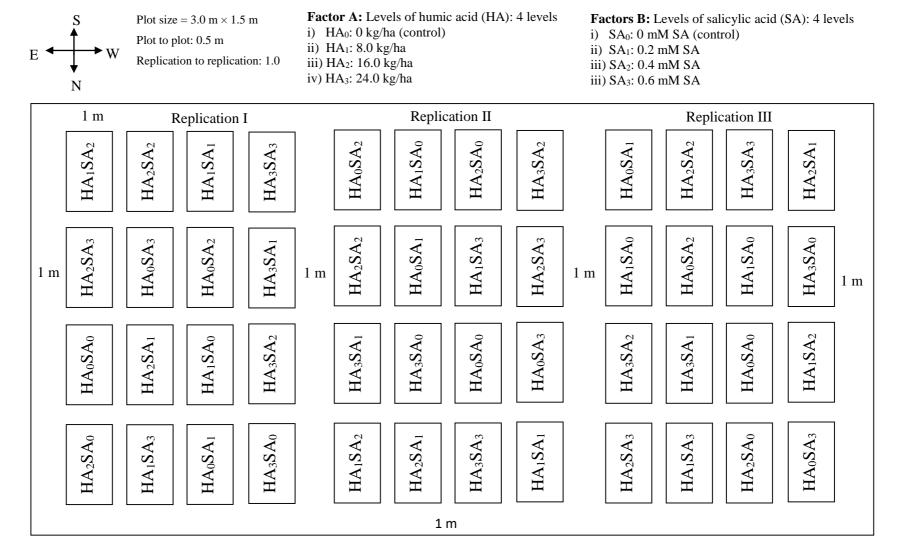


Figure 1. Layout of the experimental plot

#### 3.3.4 Collection and application of humic acid

Humic acid were collected from local market and it was applied as per treatments at basal dose during final land preparation.

#### 3.3.5 Collection and application of salicylic acid

Salicylic acid (SA) collected from Merck India. Three levels of salicylic acid was SA<sub>0</sub>: 0 mM SA (control), SA<sub>1</sub>: 0.2 mM SA, SA<sub>2</sub>: 0.4 mM SA and SA<sub>3</sub>: 0.6 mM SA. For the preparation of 0.2, 0.4 and 0.6 mM SA, respectively 0.03, 0.06 and 0.08 gm SA was dissolved in 01 liter water. Tween-20 detergent was used as surfactant to prevent dropout of SA solution from leaves and it was applied as treatment combinations at 20, 30, 40 days after sowing (DAS) by a sprayer.

#### 3.3.6 Seed sowing

The seeds of mustard were sown on 3 November, 2017 in rows in the furrows having a depth of 2-3 cm.

#### **3.3.7 Intercultural operations**

#### 3.3.7.1 Thinning

Seeds germination started after four DAS. Thinning was done two times; first thinning was done at 8 DAS and second was done at 20 DAS to maintain optimum plant population in each plot as per the treatment of plant density.

#### 3.3.7.2 Irrigation and weeding

Irrigation was provided for three times after seed sowing, before flowering and during pod development to all experimental plots equally. The crop field was weeded before providing irrigation.

#### 3.3.7.3 Protection against insect and pest

At early stage of growth few worms (*Agrotis ipsilon*) infested the young plants and at later stage of growth pod borer (*Maruca testulalis*) attacked the plants. Ripcord 10 EC was sprayed at the rate of 1 ml with 1 litre water for two times at 15 days interval after seedlings germination to control the insects.

#### 3.4 Crop sampling and data collection

Five plants from each treatment and each replication were randomly selected and marked with sample card. Plant height, branches plant<sup>-1</sup> and total dry matter content was recorded from selected plants at an interval of 10 days started from 30 DAS to 50 DAS and at harvest and other parameters were recorded during harvest and as post-harvest operations.

#### 3.5 Harvest and post-harvest operations

Harvesting was done when 90% of the siliqua became brown in color which was estimated by eye observation. The matured pods were collected by hand picking.

#### 3.6 Data collection

The following data were recorded

- i. Plant height (cm)
- ii. Number of branches per plant
- iii. Total dry matter content per plant (g)
- iv. Days to 1<sup>st</sup> flowering
- v. Days to harvest
- vi. Number of siliqua per plant
- vii. Length of siliqua (cm)
- viii. Number of seeds per siliqua
- ix. Weight of 1000 seeds (g)
- x. Seed yield per hectare (t/ha)
- xi. Stover yield per hectare (t/ha)
- xii. Biological yield per hectare (t/ha)

#### 3.7 Procedure of data collection

#### **3.7.1 Plant height (cm)**

The plant height was measured at 30, 40, 50 DAS and at harvest with a meter scale from the ground level to the top of the plants and the mean height was expressed in cm.

#### 3.7.2 Number of branches per plant

The number of branches per plant was counted at 30, 40, 50 DAS and at harvest from selected plants. The average number of branches per plant was determined and recorded.

#### 3.7.3 Total dry matter (g)

Total dry matter hill<sup>-1</sup> was recorded at 30, 50 and 70 DAT by drying plant sample. Data were recorded as the average of 5 sample hill<sup>-1</sup> collected at random from the inner rows of each plot and expressed in gram (g).

#### **3.7.6 Days to 1<sup>st</sup> flowering**

Days to 1<sup>st</sup> flowering were recorded by counting the number of days required to start flower initiation of mustard plant in each plot.

#### **3.7.7 Days to harvest**

Days to harvest were recorded by counting the number of days required to harvest of mustard plant in each plot.

#### 3.7.8 Number of siliqua per plant

Numbers of total siliqua of selected plants from each plot were counted and the mean numbers were expressed as per plant basis. Data were recorded as the average of 5 plants selected at random from the inner rows of each plot.

#### 3.7.9 Length of siliqua (cm)

Length of siliqua was taken from randomly selected ten siliqua and the mean length was expressed.

#### 3.7.10 Number of seeds per siliqua

The number of seeds per siliqua was recorded from randomly selected 10 siliqua at the time of harvest. Data were recorded as the average and express in seeds per siliqua.

#### 3.7.11 Weight of 1000 seeds (g)

One thousand cleaned, dried seeds of mustard were counted from each harvest sample and weighed by using a digital electronic balance and weight was expressed in gram (g).

#### 3.7.12 Seed yield per hectare (t/ha)

The seeds collected from 2 (2 m  $\times$  1 m) square meter area of each plot were sun dried properly, weighted and data were recorded. The seeds yield of each plot were converted into yield per hectare and express in seed yield of t/ha.

#### 3.7.13 Stover yield per hectare (t/ha)

The stover collected from 2 (2 m  $\times$  1 m) square meter area of each plot was sun dried properly, weighted and data were recorded stover yield. The stover yield of each plot were converted into yield per hectare and express in stover yield of t/ha.

#### 3.7.14 Biological yield (t/ha)

Grain yield and stover yield together were regarded as biological yield of mustard. The biological yield was calculated with the following formula:

Biological yield (t/ha) = Grain yield + Stover yield

#### 3.8 Statistical analysis

The data obtained for different parameters were statistically analyzed to find out the effect of humic acid and salicylic acid on changes in morphology and yield of mustard. The mean values of all the recorded parameters were evaluated and analysis of variance was performed by the 'F' (variance ratio) test using MSTAT-C software. The significance of the difference among the treatment combinations of means was estimated by Duncan's Multiple Range Test (DMRT) at 5% level of probability (Gomez and Gomez, 1984).

## Chapter IV Results and Discussion

#### **CHAPTER IV**

#### **RESULTS AND DISCUSSION**

The experiment was conducted to find out the effect of humic acid and salicylic acid on morphology and yield of mustard. The analyses of variance (ANOVA) of the data on different morphological characters, yield contributing parameters and yield of mustard are presented in Appendix IV-VIII. The results have been presented and discussed in the different tables and graphs and possible interpretations given under the following headings:

#### 4.1 Plant height

Plant height at 30, 40, 50 days after sowing (DAS) and at harvest showed statistically significant variation due to different levels of humic acid (Figure 2 and Appendix IV). At 30, 40, 50, DAS and at harvest, the tallest plant (63.35, 85.31, 97.21 and 103.99 cm, respectively) was recorded from HA<sub>3</sub> (24.0 kg/ha), which was statistically similar (62.04, 83.98, 96.64 and 102.08 cm, respectively) by HA<sub>2</sub> (16.0 kg/ha), whereas the shortest plant (57.77, 75.02, 86.91 and 94.83 cm, respectively) was recorded from HA<sub>0</sub> (0 kg/ha i.e. control) which was statistically similar (58.81, 78.31, 89.15 and 95.50 cm, respectively) to HA<sub>1</sub> (8.0 kg/ha). Different varieties produced different plant height based on their varietal characters but environmental and management factor also influences plant height. Rajpar *et al.* (2011) reported that the application of humic acid @ 6.35 kg acre<sup>-1</sup> positively affected plant height.

Different levels of salicylic acid varied significantly in terms of plant height of mustard at 30, 40, 50 DAS and at harvest (Figure 3 and Appendix IV). At 30, 40, 50 DAS and at harvest, the tallest plant (64.22, 89.09, 101.43 and 108.24 cm, respectively) was recorded from SA<sub>3</sub> (0.6 mM SA) which was statistically similar (63.95, 87.19, 97.80 and 105.43 cm, respectively) to SA<sub>2</sub> (0.4 mM SA) and followed (61.12, 82.64, 93.24 and 97.69 cm, respectively) by SA<sub>1</sub> (0.2 mM SA), while the shortest plant (55.91, 71.20, 80.88 and 89.54 cm, respectively)

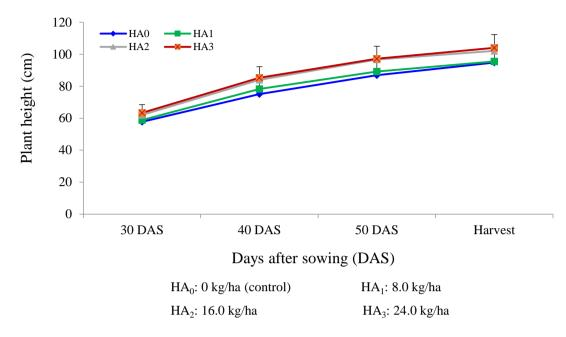


Figure 2. Effect of different levels of humic acid on plant height of mustard. (Vertical bars represent LSD value at 5% level of probability)

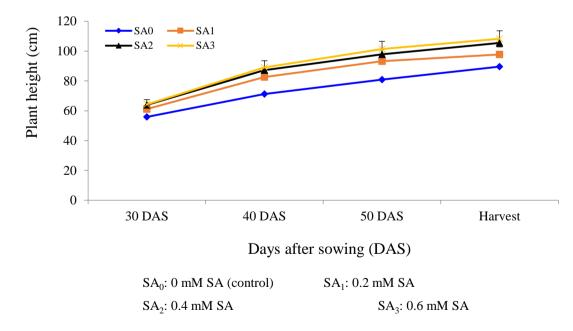


Figure 3. Effect of different levels of salicylic acid on plant height of mustard. (Vertical bars represent LSD value at 5% level of probability)

was found from  $SA_0$  (0 mM SA i.e. control). Data revealed that with the application of salicylic acid plant height showed an increasing trend upto the highest level. Sharma *et al.* (2013) revealed that foliar application of SA improved plant height of mustard compared to the application of water. Muhal *et al.* (2014) reported that foliar application of salicylic acid produced significantly longest plant at different days after sowing compared to control.

Interaction effect of different levels of humic acid and salicylic acid showed significant variation on plant height at 30, 40, 50, DAS and at harvest (Table 1 and Appendix IV). At 30, 40, 50 DAS and at harvest, the tallest plant (69.77, 96.82, 111.49 and 114.98 cm, respectively) was found from HA<sub>3</sub>SA<sub>3</sub> (24.0 kg/ha HA and 0.6 mM SA) and the shortest plant (52.11, 62.00, 72.91 and 83.78 cm, respectively) was recorded from HA<sub>0</sub>SA<sub>0</sub> (0 kg/ha and 0 mM SA i.e. control condition) treatment combination (Table 1).

### 4.2 Number of branches/plant

Number of branches/plant at 30, 40, 50 DAS and at harvest showed statistically significant variation due to different levels of humic acid (Table 2 and Appendix V). At 30, 40, 50, DAS and at harvest, the maximum number of branches/plant (4.33, 5.72, 7.78 and 9.14, respectively) was recorded from HA<sub>3</sub>, which was statistically similar (4.25, 5.56, 7.53 and 9.08, respectively) by HA<sub>2</sub>, whereas the minimum number (3.91, 5.30, 6.94 and 7.83, respectively) was recorded from HA<sub>0</sub>. El-Agrodi *et al.* (2016) also reported similar results.

Different levels of salicylic acid varied significantly in terms of number of branches/plant of mustard at 30, 40, 50 DAS and at harvest (Table 2 and Appendix V). At 30, 40, 50 DAS and at harvest, the maximum number of branches/plant (4.44, 5.92, 7.89 and 9.22, respectively) was recorded from SA<sub>3</sub> which was statistically similar (4.39, 5.80, 7.75 and 8.94, respectively) to SA<sub>2</sub> and followed (4.05, 5.61, 7.47 and 8.78, respectively) by SA<sub>1</sub>, while the minimum number (3.64, 4.83, 6.53 and 7.92, respectively) from SA<sub>0</sub>. Sharma *et al.* (2013) recorded that SA increased the number of branches/plant of mustard.

Treatments	Plant height (cm) at			
Treatments	30 DAS	40 DAS	50 DAS	Harvest
$HA_0SA_0$	52.11 f	62.00 d	72.91 d	83.78 e
$HA_0SA_1$	59.24 с-е	77.40 c	89.08 b-d	88.86 de
HA <sub>0</sub> SA <sub>2</sub>	60.88 b-d	82.70 bc	90.87 bc	103.61 a-c
HA <sub>0</sub> SA <sub>3</sub>	62.21 b-d	85.98 a-c	94.80 a-c	103.08 a-d
HA <sub>1</sub> SA <sub>0</sub>	58.64 d-f	82.65 bc	87.90 b-d	92.04 с-е
HA <sub>1</sub> SA <sub>1</sub>	59.89 cd	89.67 c	86.89 cd	96.83 b-e
HA <sub>1</sub> SA <sub>2</sub>	65.59 a-c	86.59 a-c	96.48 a-c	100.07 ab
HA <sub>1</sub> SA <sub>3</sub>	61.99 b-d	86.32 a-c	99.04 a-c	105.05 a-c
HA <sub>2</sub> SA <sub>0</sub>	62.11 b-d	76.96 c	89.58 bc	97.90 b-е
HA <sub>2</sub> SA <sub>1</sub>	61.29 b-d	85.32 а-с	97.87 a-c	99.82 b-d
HA <sub>2</sub> SA <sub>2</sub>	61.86 b-d	86.40 a-c	98.70 a-c	100.76 a-d
HA <sub>2</sub> SA <sub>3</sub>	62.90 a-d	87.25 а-с	100.41 a-c	109.84 ab
HA <sub>3</sub> SA <sub>0</sub>	58.76 ef	63.17 d	83.10 d	84.45 e
HA <sub>3</sub> SA <sub>1</sub>	64.04 a-d	88.17 a-c	89.12 a-c	105.26 a-c
HA <sub>3</sub> SA <sub>2</sub>	67.46 ab	93.07 ab	105.14 ab	111.28 ab
HA <sub>3</sub> SA <sub>3</sub>	69.77 a	96.82 a	111.49 a	114.98 a
LSD(0.05)	6.418	11.25	14.85	12.78
Level of significance	0.05	0.05	0.05	0.05
CV(%)	5.55	4.73	4.61	3.33

Table 1. Interaction effect of different levels of humic acid and salicylic acidon plant height at different days after sowing (DAS) and harvest ofmustard

In a column means having similar letter(s) are statistically similar and those having dissimilar letter(s) differ significantly at 0.05 level of probability

HA <sub>0</sub> : 0 kg/ha (control)	SA <sub>0</sub> : 0 mM SA (control)
HA <sub>1</sub> : 8.0 kg/ha	SA1: 0.2 mM SA
HA <sub>2</sub> : 16.0 kg/ha	SA2: 0.4 mM SA
HA <sub>3</sub> : 24.0 kg/ha	SA3: 0.6 mM SA

## Table 2. Effect of different levels of humic acid and salicylic acid on numberof branches/plant at different days after sowing (DAS) and harvestof mustard

Treatments	Number of branches/plant at			
Treatments	30 DAS	40 DAS	50 DAS	Harvest
Levels of humic a	acid			
HA <sub>0</sub>	3.91 b	5.30 b	6.94 b	7.83 b
HA <sub>1</sub>	4.22 a	5.59 a	7.58 a	8.81 a
HA <sub>2</sub>	4.25 a	5.56 ab	7.53 a	9.08 a
HA <sub>3</sub>	4.33 a	5.72 a	7.58 a	9.14 a
LSD(0.05)	0.306	0.261	0.324	0.365
Level of significance	0.05	0.05	0.05	0.05
Levels of salicylic	<u>c acid</u>			
$SA_0$	3.64 c	4.83 c	6.53 c	7.92 c
SA <sub>1</sub>	4.05 b	5.61 b	7.47 b	8.78 b
SA <sub>2</sub>	4.39 a	5.80 ab	7.75 ab	8.94 ab
SA <sub>3</sub>	4.44 a	5.92 a	7.89 a	9.22 a
LSD(0.05)	0.306	0.261	0.324	0.365
Level of significance	0.01	0.01	0.01	0.01
CV(%)	8.79	5.66	5.25	5.02

In a column means having similar letter(s) are statistically similar and those having dissimilar letter(s) differ significantly at 0.05 level of probability

HA<sub>0</sub>: 0 kg/ha (control) HA<sub>1</sub>: 8.0 kg/ha HA<sub>2</sub>: 16.0 kg/ha HA<sub>3</sub>: 24.0 kg/ha SA<sub>0</sub>: 0 mM SA (control) SA<sub>1</sub>: 0.2 mM SA SA<sub>2</sub>: 0.4 mM SA SA<sub>3</sub>: 0.6 mM SA Interaction effect of different levels of humic acid and salicylic acid showed significant differences on number of branches/plant at 30, 40, 50, DAS and at harvest (Table 3 and Appendix V). At 30, 40, 50 DAS and at harvest, the maximum number of branches/plant (4.89, 6.33, 8.22 and 9.67, respectively) was found from HA<sub>3</sub>SA<sub>3</sub> and the minimum number (3.22, 4.78, 5.78 and 7.45, respectively) was recorded from HA<sub>0</sub>SA<sub>0</sub> treatment combination.

### 4.3 Total dry matter content/plant

Total dry matter content/plant at 30, 40, 50 DAS and at harvest showed statistically significant variation due to different levels of humic acid (Figure 4 and Appendix VI). At 30, 40, 50, DAS and at harvest, the highest total dry matter content/plant (4.18, 7.28, 11.89 and 15.02 g, respectively) was recorded from HA<sub>3</sub>, which was statistically similar (3.97, 7.06, 11.60 and 14.41 g, respectively) by HA<sub>2</sub>, whereas the lowest (3.65, 6.61, 9.12 and 13.76 g, respectively) was recorded from HA<sub>0</sub>. Rajpar *et al.* (2011) recorded the highest dry matter due to the application of humic acid.

Different levels of salicylic acid varied significantly in terms of total dry matter content/plant of mustard at 30, 40, 50 DAS and at harvest (Figure 5 and Appendix VI). At 30, 40, 50 DAS and at harvest, the highest total dry matter content/plant (4.60, 7.47, 11.76 and 15.13 g, respectively) was recorded from SA<sub>3</sub> which was statistically similar (4.37, 7.33, 11.70 and 14.95 g, respectively) to SA<sub>2</sub>, while the lowest (2.82, 6.14, 9.28 and 12.87 g, respectively) was found from SA<sub>0</sub>. Kakhki and Fazel (2014) recorded the highest dry matter content/plant of mustard due to the application of salicylic acid.

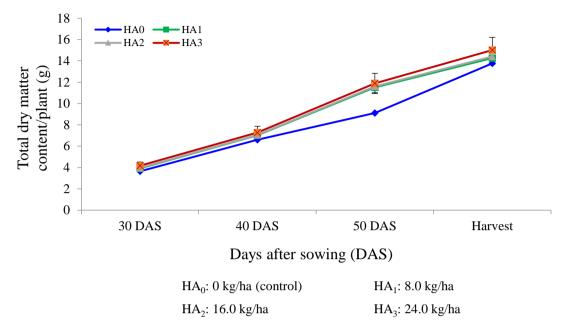
Interaction effect of different levels of humic acid and salicylic acid showed significant differences on total dry matter content/plant at 30, 40, 50, DAS and at harvest (Table 4 and Appendix VI). At 30, 40, 50 DAS and at harvest, the highest total dry matter content/plant (5.26, 8.11, 13.10 and 16.27 g, respectively) was found from HA<sub>3</sub>SA<sub>3</sub> and the lowest (2.25, 5.44, 7.10 and 12.18 g, respectively) was recorded from HA<sub>0</sub>SA<sub>0</sub> treatment combination.

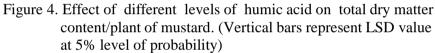
Treatments	Number of branches/plant at			
Treatments	30 DAS	40 DAS	50 DAS	Harvest
HA <sub>0</sub> SA <sub>0</sub>	3.22 c	4.78 d	5.78 g	7.45 e
$HA_0SA_1$	4.11 b	5.44 bc	7.33 с-е	7.78 de
HA <sub>0</sub> SA <sub>2</sub>	4.11 b	5.44 bc	7.22 de	7.89 de
HA <sub>0</sub> SA <sub>3</sub>	4.22 ab	5.56 bc	7.44 b-e	8.22 с-е
HA <sub>1</sub> SA <sub>0</sub>	4.00 b	4.78 d	6.78 ef	7.78 de
HA <sub>1</sub> SA <sub>1</sub>	4.11 b	5.78 a-c	7.44 b-e	9.11 ab
HA <sub>1</sub> SA <sub>2</sub>	4.33 ab	5.78 a-c	8.11 ab	9.00 a-c
HA <sub>1</sub> SA <sub>3</sub>	4.44 ab	6.00 ab	8.00 a-c	9.33 a
HA <sub>2</sub> SA <sub>0</sub>	4.11 b	5.33 c	7.33 с-е	8.45 b-d
HA <sub>2</sub> SA <sub>1</sub>	4.11 b	5.33 c	7.22 de	8.89 a-c
HA <sub>2</sub> SA <sub>2</sub>	4.56 ab	5.78 a-c	7.67 a-d	9.33 a
HA <sub>2</sub> SA <sub>3</sub>	4.22 ab	5.78 a-c	7.89 a-d	9.56 a
HA <sub>3</sub> SA <sub>0</sub>	3.22 c	4.44 d	6.22 fg	8.00 de
HA <sub>3</sub> SA <sub>1</sub>	4.67 ab	5.89 a-c	7.89 a-d	9.33 a
HA <sub>3</sub> SA <sub>2</sub>	4.56 ab	6.22 a	8.00 a-c	9.56 a
HA <sub>3</sub> SA <sub>3</sub>	4.89 a	6.33 a	8.22 a	9.67 a
LSD(0.05)	0.613	0.522	0.648	0.731
Level of significance	0.05	0.01	0.01	0.05
CV(%)	8.79	5.66	5.25	5.02

Table 3. Interaction effect of different levels of humic acid and salicylic acidon number of branches/plant at different days after sowing (DAS)and harvest of mustard

In a column means having similar letter(s) are statistically similar and those having dissimilar letter(s) differ significantly at 0.05 level of probability

HA <sub>0</sub> : 0 kg/ha (control)	SA0: 0 mM SA (control)
HA1: 8.0 kg/ha	SA1: 0.2 mM SA
HA <sub>2</sub> : 16.0 kg/ha	SA2: 0.4 mM SA
HA <sub>3</sub> : 24.0 kg/ha	SA3: 0.6 mM SA





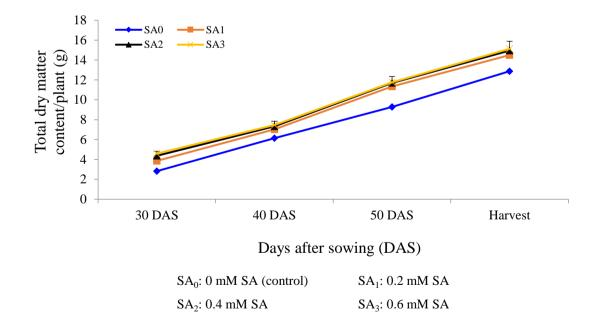


Figure 5. Effect of different levels of salicylic acid on total dry matter content/plant of mustard. (Vertical bars represent LSD value at 5% level of probability)

Tracetore ente	Т	otal dry matter c	ontent/plant (g) a	nt
Treatments	30 DAS	40 DAS	50 DAS	Harvest
$HA_0SA_0$	2.25 h	5.44 d	7.10 e	12.18 e
$HA_0SA_1$	3.78 c-f	6.78 c	9.59 d	14.08 cd
$HA_0SA_2$	4.09 b-e	6.89 c	9.88 d	14.41 bc
HA <sub>0</sub> SA <sub>3</sub>	4.48 bc	7.33 a-c	9.78 d	14.38 b-d
HA <sub>1</sub> SA <sub>0</sub>	3.13 fg	6.67 c	9.48 d	12.62 de
HA <sub>1</sub> SA <sub>1</sub>	3.85 c-f	7.00 bc	12.06 a-c	14.66 a-c
HA <sub>1</sub> SA <sub>2</sub>	4.15 b-e	7.11 bc	12.37 ab	15.16 a-c
HA <sub>1</sub> SA <sub>3</sub>	4.54 a-c	7.33 a-c	12.02 a-c	14.65 a-c
HA <sub>2</sub> SA <sub>0</sub>	3.38 ef	6.78 c	11.37 bc	14.34 b-d
$HA_2SA_1$	3.54 d-f	6.89 c	11.15 c	13.80 с-е
HA <sub>2</sub> SA <sub>2</sub>	4.54 a-c	7.45 a-c	11.38 bc	14.27 b-d
HA <sub>2</sub> SA <sub>3</sub>	4.14 b-e	7.11 bc	12.43 ab	15.21 а-с
HA <sub>3</sub> SA <sub>0</sub>	2.52 gh	5.67 d	9.13 d	12.36 e
HA <sub>3</sub> SA <sub>1</sub>	4.27 b-d	7.44 a-c	12.59 a	15.47 а-с
HA <sub>3</sub> SA <sub>2</sub>	4.68 ab	7.89 ab	12.66 a	15.98 ab
HA <sub>3</sub> SA <sub>3</sub>	5.26 a	8.11 a	13.10 a	16.27 a
LSD(0.05)	0.692	0.839	0.996	1.574
Level of significance	0.01	0.05	0.05	0.05
CV(%)	10.60	7.19	7.50	6.57

Table 4. Interaction effect of different levels of humic acid and salicylic acid<br/>on total dry matter content/plant at different days after sowing<br/>(DAS) and harvest of mustard

In a column means having similar letter(s) are statistically similar and those having dissimilar letter(s) differ significantly at 0.05 level of probability

HA <sub>0</sub> : 0 kg/ha (control)	SA0: 0 mM SA (control)
HA1: 8.0 kg/ha	SA1: 0.2 mM SA
HA <sub>2</sub> : 16.0 kg/ha	SA2: 0.4 mM SA
HA <sub>3</sub> : 24.0 kg/ha	SA3: 0.6 mM SA

### 4.4 Days to 1<sup>st</sup> flowering

Days to 1<sup>st</sup> flowering of mustard varied significantly due to different levels of humic acid (Table 5 and Appendix VII). The maximum days to 1<sup>st</sup> flowering (36.17) was recorded from HA<sub>0</sub>, which was statistically similar (35.38) to HA<sub>1</sub>, while the minimum days (32.58) was recorded from HA<sub>3</sub> which was statistically similar (33.83) to HA<sub>2</sub>. Similar findings also stated by Rajpar *et al.*, 2011.

Different levels of salicylic acid varied significantly in terms of days to  $1^{st}$  flowering of mustard (Table 5 and Appendix VII). The maximum days to  $1^{st}$  flowering (36.17) was recorded from SA<sub>0</sub> which was followed (34.92 and 34.67) by SA<sub>1</sub> and SA<sub>2</sub> and they were statistically similar, while the minimum days (32.22) from SA<sub>0</sub>. Kakhki and Fazel (2014) observed the significant effects of salicylic acid (SA) including days to  $1^{st}$  flowering.

Interaction effect of different levels of humic acid and salicylic acid showed significant differences on days to  $1^{st}$  flowering of mustard (Table 6 and Appendix VII). The maximum days to  $1^{st}$  flowering (38.67) was found from HA<sub>0</sub>SA<sub>0</sub> and the minimum days (28.67) from HA<sub>3</sub>SA<sub>3</sub> treatment combination.

#### 4.5 Days to harvest

Days to harvest of mustard showed statistically significant variation due to different levels of humic acid (Table 5 and Appendix VII). The maximum days to harvest (91.42) was recorded from HA<sub>0</sub>, which was statistically similar (89.42) by HA<sub>1</sub>, whereas the minimum days (84.67) from HA<sub>3</sub> which was statistically similar (85.08) to HA<sub>2</sub>. Nasiri *et al.* (2017) reported that applications of HA decreased maturity date in comparison with non-HA applications.

Different levels of salicylic acid varied significantly in terms of days to harvest of mustard (Table 5 and Appendix VII). The maximum days to harvest (90.42) was recorded from SA<sub>0</sub> which was statistically similar (88.75 and 87.67) to SA<sub>1</sub> and SA<sub>2</sub>, while the minimum days (83.75) from SA<sub>0</sub>. Muhal and Solanki (2015) reported that number of days taken to attain physiological maturity was significantly higher under 100 ppm SA foliar spray compared to water spray.

Treatments	Days to 1 <sup>st</sup> flowering	Days to harvest	Length of siliqua (cm)	Number of seeds/siliqua
Levels of humic acid	<u>d</u>			
HA <sub>0</sub>	36.17 a	91.42 a	5.35 b	15.88 c
HA <sub>1</sub>	35.38 a	90.42 ab	5.54 b	17.56 b
HA <sub>2</sub>	33.83 b	86.08 b	5.67 a	18.66 a
HA <sub>3</sub>	32.58 b	85.67 b	5.76 a	19.49 a
LSD <sub>(0.05)</sub>	0.867	2.651	0.094	1.358
Level of significance	0.05	0.01	0.05	0.01
Levels of salicylic a	<u>cid</u>	-		
$SA_0$	36.17 a	90.42 a	5.21 c	15.44 c
$SA_1$	34.92 b	88.75 ab	5.37 c	17.40 b
$SA_2$	34.67 b	87.67 ab	5.68 b	18.23 b
SA <sub>3</sub>	32.22 c	83.75 b	6.05 a	20.52 a
LSD(0.05)	0.867	1.651	0.094	1.358
Level of significance	0.05	0.05	0.01	0.01
CV(%)	5.51	7.08	5.84	6.93

## Table 5. Effect of different levels of humic acid and salicylic acid on different yield contributing characters of mustard

In a column means having similar letter(s) are statistically similar and those having dissimilar letter(s) differ significantly at 0.05 level of probability

HA<sub>0</sub>: 0 kg/ha (control) HA<sub>1</sub>: 8.0 kg/ha HA<sub>2</sub>: 16.0 kg/ha HA<sub>3</sub>: 24.0 kg/ha SA<sub>0</sub>: 0 mM SA (control) SA<sub>1</sub>: 0.2 mM SA SA<sub>2</sub>: 0.4 mM SA SA<sub>3</sub>: 0.6 mM SA

Treatments	Days to 1 <sup>st</sup> flowering	Days to harvest	Length of siliqua (cm)	Number of seeds/siliqua
$HA_0SA_0$	38.67 a	98.67 a	4.28 e	11.30 g
$HA_0SA_1$	35.00 a-d	93.00 ab	5.31 cd	16.07 ef
HA <sub>0</sub> SA <sub>2</sub>	33.00 a-e	94.00 ab	5.67 b-d	17.43 c-f
HA <sub>0</sub> SA <sub>3</sub>	38.00 ab	80.00 с-е	6.15 b	18.73 cd
HA <sub>1</sub> SA <sub>0</sub>	37.33 а-с	89.00 a-d	5.18 d	18.20 с-е
HA <sub>1</sub> SA <sub>1</sub>	34.00 a-e	84.67 b-e	5.47 cd	18.80 cd
HA <sub>1</sub> SA <sub>2</sub>	31.67 с-е	78.33 de	5.57 b-d	19.67 bc
HA <sub>1</sub> SA <sub>3</sub>	32.33 b-e	86.67 b-e	5.88 bc	21.30 ab
HA <sub>2</sub> SA <sub>0</sub>	36.00 a-c	93.00 ab	5.28 cd	16.77 d-f
HA <sub>2</sub> SA <sub>1</sub>	34.00 a-e	88.67 a-d	5.43 cd	17.23 d-f
HA <sub>2</sub> SA <sub>2</sub>	36.67 a-c	85.67 b-e	5.63 b-d	17.50 c-f
HA <sub>2</sub> SA <sub>3</sub>	31.67 с-е	90.33 a-c	5.82 bc	18.03 с-е
HA <sub>3</sub> SA <sub>0</sub>	38.33 a	93.00 ab	5.38 cd	15.50 f
HA <sub>3</sub> SA <sub>1</sub>	36.67 a-c	84.33 b-e	5.58 b-d	17.77 c-f
HA <sub>3</sub> SA <sub>2</sub>	29.87 de	86.00 b-e	5.83 bc	19.73 bc
HA <sub>3</sub> SA <sub>3</sub>	28.67 e	77.00 e	6.81 a	22.33 a
LSD(0.05)	1.734	3.302	0.188	1.716
Level of significance	0.01	0.01	0.01	0.05
CV(%)	5.51	7.08	5.84	6.93

 Table 6. Interaction effect of different levels of humic acid and salicylic acid on different yield contributing characters of mustard

In a column means having similar letter(s) are statistically similar and those having dissimilar letter(s) differ significantly at 0.05 level of probability

HA <sub>0</sub> : 0 kg/ha (control)	SA <sub>0</sub> : 0 mM SA (control)
HA <sub>1</sub> : 8.0 kg/ha	SA1: 0.2 mM SA
HA <sub>2</sub> : 16.0 kg/ha	SA2: 0.4 mM SA
HA <sub>3</sub> : 24.0 kg/ha	SA3: 0.6 mM SA

Interaction effect of different levels of humic acid and salicylic acid showed significant differences on days to harvest of mustard (Table 6 and Appendix VII). The maximum days to harvest (98.67) was found from HA<sub>0</sub>SA<sub>0</sub> and the minimum days (77.00) was recorded from HA<sub>3</sub>SA<sub>3</sub> treatment combination.

### 4.6 Number of siliqua/plant

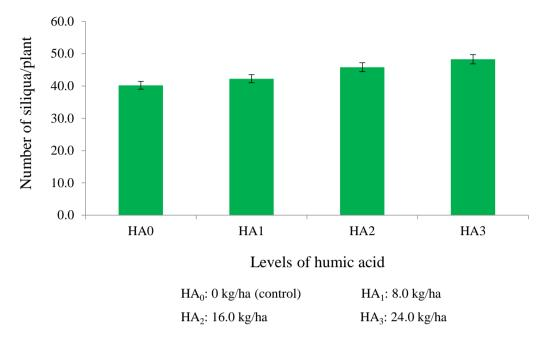
Number of siliqua/plant of mustard varied significantly due to different levels of humic acid (Figure 6 and Appendix VII). The highest number of siliqua/plant (48.26) was recorded from HA<sub>3</sub>, which was statistically similar (45.80) by HA<sub>2</sub>, whereas the lowest number (40.21) was recorded from HA<sub>0</sub> which was statistically similar (42.23) to HA<sub>1</sub>. Rastghalam *et al.* (2011) observed that humic acid showed significantly negative effect on number of siliquae/plant.

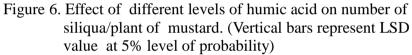
Different levels of salicylic acid varied significantly in terms of number of siliqua of mustard (Figure 7 and Appendix VII). The highest number of siliqua/plant (47.36) was recorded from  $SA_3$  which was statistically similar (44.75) to  $SA_2$ , while the lowest number (40.11) from  $SA_0$  which was statistically similar (42.28) to  $SA_1$ . Muhal and Solanki (2015) reported that 100 ppm SA foliar spray registered significantly higher number of siliqua/plant.

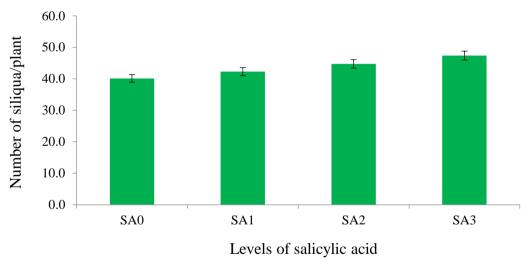
Interaction effect of different levels of humic acid and salicylic acid showed significant differences on number of siliqua/plant (Figure 8 and Appendix VII). The highest number of siliqua/plant (52.07) was found from HA<sub>3</sub>SA<sub>3</sub> and the lowest number (32.00) was recorded from HA<sub>0</sub>SA<sub>0</sub> treatment combination.

### 4.7 Length of siliqua

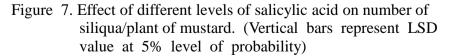
Length of siliqua of mustard showed statistically significant variation due to different levels of humic acid (Table 5 and Appendix VII). The highest length of siliqua (5.76 cm) was recorded from HA<sub>3</sub>, which was statistically similar (5.67 cm) by HA<sub>2</sub>, whereas the lowest (5.35 cm) was recorded from HA<sub>0</sub> which was statistically similar (5.54 cm) to HA<sub>1</sub>. Lotfi *et al.* (2018) also recorded longest siliqua due to the application of humic acid.

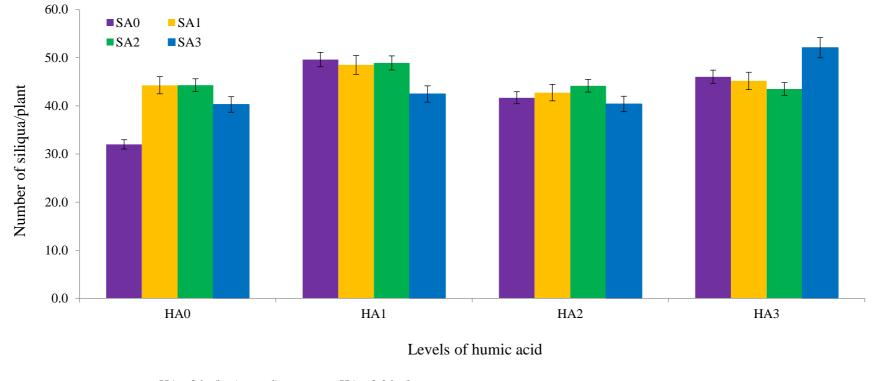






SA <sub>0</sub> : 0 mM SA (control)	SA <sub>1</sub> : 0.2 mM SA
SA <sub>2</sub> : 0.4 mM SA	SA3: 0.6 mM SA





HA <sub>0</sub> : 0 kg/ha (control)	HA <sub>1</sub> : 8.0 kg/ha	SA <sub>0</sub> : 0 mM SA (control)	SA <sub>1</sub> : 0.2 mM SA
HA <sub>2</sub> : 16.0 kg/ha	HA <sub>3</sub> : 24.0 kg/ha	SA <sub>2</sub> : 0.4 mM SA	SA3: 0.6 mM SA

Figure 8. Interaction effect of different levels of humic acid and salicylic acid on number of siliqua/plant of mustard. (Vertical bars represent LSD value at 5% level of probability

Different levels of salicylic acid varied significantly in terms of length of siliqua of mustard (Table 5 and Appendix VII). The highest length of siliqua (6.05 cm) was recorded from  $SA_3$  which was followed (5.68 cm) by  $SA_2$ , while the lowest (5.21 cm) from  $SA_0$  which was statistically similar (5.37 cm) to  $SA_1$ . Sharma *et al.* (2013) recorded longest siliqua due to the application of salicylic acid.

Interaction effect of different levels of humic acid and salicylic acid showed significant differences on length of siliqua (Table 6 and Appendix VII). The highest length of siliqua (6.81 cm) was found from  $HA_3SA_3$  and the lowest (4.28 cm) was recorded from  $HA_0SA_0$  treatment combination.

### 4.8 Number of seeds/siliqua

Number of seeds/siliqua of mustard showed statistically significant variation due to different levels of humic acid (Table 5 and Appendix VII). The highest number of seeds/siliqua (19.49) was recorded from HA<sub>3</sub>, which was statistically similar (18.66 g) to HA<sub>2</sub> and followed (17.56) by HA<sub>1</sub>, whereas the lowest number (15.88) from HA<sub>0</sub>. Nasiri *et al.* (2017) reported that applications of HA increased number of seeds/siliqua in comparison with non-HA applications.

Different levels of salicylic acid varied significantly in terms of number of seeds/siliqua of mustard (Table 5 and Appendix VII). The highest number of seeds/siliqua (20.52) was recorded from SA<sub>3</sub> which was followed (18.23 and 17.40) by SA<sub>2</sub> and SA<sub>1</sub> and they were statistically similar, while the lowest number (15.44) was found from SA<sub>0</sub>. Sharma *et al.* (2013) reported that SA improved yield attributes and total number of seeds/siliqua improved by 3.2% over the unsprayed control.

Interaction effect of different levels of humic acid and salicylic acid showed significant differences on number of seeds/siliqua (Table 6 and Appendix VII). The highest number of seeds/siliqua (22.33) was found from  $HA_3SA_3$  and the lowest number (11.30) was recorded from  $HA_0SA_0$  treatment combination.

### 4.9 Weight of 1000 seeds

Weight of 1000 seeds of mustard showed statistically significant variation due to different levels of humic acid (Table 7 and Appendix VIII). The highest weight of 1000 seeds (3.26 g) was recorded from HA<sub>3</sub>, which was statistically similar (3.20 g) to HA<sub>2</sub>, whereas the lowest (2.89 g) from HA<sub>0</sub> which was statistically similar (2.96 g) to HA<sub>1</sub>. Lotfi *et al.* (2018) reported that HA application improved photosynthesis that helps for attaining highest 1000 seeds weight.

Different levels of salicylic acid varied significantly in terms of weight of 1000 seeds of mustard (Table 7 and Appendix VIII). The highest weight of 1000 seeds (3.30 g) was recorded from SA<sub>3</sub> which was similar (3.11 g) to SA<sub>2</sub>, while the lowest weight (2.90 g) was found from SA<sub>0</sub> which was similar (3.00 g) to SA<sub>1</sub>. Rajpar *et al.* (2011) reported that the application of humic acid @ 6.35 kg acre<sup>-1</sup> positively affected 1000 seeds weight of mustard.

Interaction effect of different levels of humic acid and salicylic acid showed significant differences on weight of 1000 seeds (Table 8 and Appendix VIII). The highest weight of 1000 seeds (3.63 g) was found from  $HA_3SA_3$  and the lowest weight (2.22 g) was recorded from  $HA_0SA_0$  treatment combination.

### 4.10 Seed yield

Seed yield of mustard showed statistically significant variation due to different levels of humic acid (Table 7 and Appendix VIII). The highest seed yield (1.89 t/ha) was recorded from HA<sub>3</sub>, which was followed (1.72 t/ha) by HA<sub>2</sub>, whereas the lowest seed yield (1.34 t/ha) was recorded from HA<sub>0</sub> which was followed (1.58 t/ha) by HA<sub>1</sub>. This results are consistent with the morphological and yield contributing characters of this study. Lotfi *et al.* (2018) reported that application of HA improved plants net photosynthesis under water stress via increasing the rate of gas exchange and electron transport flux in plants that helps for attaining highest yield with producing better yield attributes. To all together, it suggest that humic acid influence mustard seed yield by improving morphological and yield contributing characters.

Treatments	Weight of 1000 seeds (g)	Seed yield (t/ha)	Stover yield (t/ha)
Levels of humic ac	id		
HA <sub>0</sub>	2.89 c	1.34 d	2.17 c
HA <sub>1</sub>	2.96 bc	1.58 c	2.41 b
HA <sub>2</sub>	3.20 ab	1.72 b	2.64 a
HA <sub>3</sub>	3.26 a	1.89 a	2.81 a
LSD(0.05)	0.087	0.033	0.058
Level of significance	0.01	0.01	0.01
Levels of salicylic a	<u>ncid</u>		
$SA_0$	2.90 b	1.36 b	2.37 b
$SA_1$	3.00 b	1.56 a	2.48 a
SA <sub>2</sub>	3.11 ab	1.63 a	2.54 a
SA <sub>3</sub>	3.30 a	1.79 a	2.64 a
LSD(0.05)	0.087	0.033	0.058
Level of significance	0.01	0.01	0.05
CV(%)	9.74	5.86	7.97

## Table 7. Effect of different levels of humic acid and salicylic acid on yield attributes and yields of mustard

In a column means having similar letter(s) are statistically similar and those having dissimilar letter(s) differ significantly at 0.05 level of probability

HA<sub>0</sub>: 0 kg/ha (control) HA<sub>1</sub>: 8.0 kg/ha HA<sub>2</sub>: 16.0 kg/ha HA<sub>3</sub>: 24.0 kg/ha SA<sub>0</sub>: 0 mM SA (control) SA<sub>1</sub>: 0.2 mM SA SA<sub>2</sub>: 0.4 mM SA SA<sub>3</sub>: 0.6 mM SA

Treatments	eatments Weight of 1000 Seed yield seeds (g) (t/ha)		Stover yield (t/ha)
$HA_0SA_0$	2.22 c	1.06 h	1.69 g
$HA_0SA_1$	3.28 ab	1.31 g	2.19 f
HA <sub>0</sub> SA <sub>2</sub>	3.24 ab	1.40 fg	2.35 d-f
HA <sub>0</sub> SA <sub>3</sub>	2.83 b	1.59 d-f	2.47 b-f
HA <sub>1</sub> SA <sub>0</sub>	3.37 ab	1.76 b-d	2.64 а-е
HA <sub>1</sub> SA <sub>1</sub>	3.18 ab	1.90 a-c	2.77 а-с
HA <sub>1</sub> SA <sub>2</sub>	3.26 ab	1.93 ab	2.81 ab
HA <sub>1</sub> SA <sub>3</sub>	3.24 ab	1.94 ab	3.02 a
HA <sub>2</sub> SA <sub>0</sub>	2.87 b	1.50 e-g	2.26 ef
HA <sub>2</sub> SA <sub>1</sub>	2.95 b	1.52 ef	2.42 b-f
HA <sub>2</sub> SA <sub>2</sub>	3.06 ab	1.62 de	2.45 b-f
HA <sub>2</sub> SA <sub>3</sub>	2.96 b	1.66 de	2.49 b-f
HA <sub>3</sub> SA <sub>0</sub>	3.13 ab	1.57 d-f	2.40 c-f
HA <sub>3</sub> SA <sub>1</sub>	3.04 b	1.68 de	2.47 b-f
HA <sub>3</sub> SA <sub>2</sub>	2.98 b	1.72 с-е	2.72 a-d
HA <sub>3</sub> SA <sub>3</sub>	3.63 a	1.97 a	2.98 a
LSD(0.05)	0.173	0.065	0.115
Level of significance CV(%)	0.05 9.74	0.01 5.86	0.01 7.97

Table 8. Interaction effect of different levels of humic acid and salicylic acidon yield attributes and yields of mustard

In a column means having similar letter(s) are statistically similar and those having dissimilar letter(s) differ significantly at 0.05 level of probability

HA <sub>0</sub> : 0 kg/ha (control)	SA <sub>0</sub> : 0 mM SA (control)
HA <sub>1</sub> : 8.0 kg/ha	SA1: 0.2 mM SA
HA <sub>2</sub> : 16.0 kg/ha	SA2: 0.4 mM SA
HA <sub>3</sub> : 24.0 kg/ha	SA3: 0.6 mM SA

Different levels of salicylic acid varied significantly in terms of seed yield of mustard (Table 7 and Appendix VIII). The highest seed yield (1.79 t/ha) was recorded from SA<sub>3</sub>, which was similar (1.63 and 1.56 t/ha) to SA<sub>2</sub> and SA<sub>1</sub>, while the lowest seed yield (1.36 t/ha) was found from SA<sub>0</sub>. This results are consistent with the morphological and yield contributing characters of this study. Muhal *et al.* (2014) reported that that foliar application of salicylic acid produced significantly higher seed yield compared to water spray. To all together, it suggest that salicylic acid influence mustard seed yield by improving morphological and yield contributing characters.

Interaction effect of different levels of humic acid and salicylic acid showed significant differences on seed yield (Table 8 and Appendix VIII). The highest seed yield (1.97 t/ha) was found from  $HA_3SA_3$  and the lowest seed yield (1.06 t/ha) was recorded from  $HA_0SA_0$  treatment combination.

### 4.11 Stover yield

Stover yield of mustard showed statistically significant variation due to different levels of humic acid (Table 7 and Appendix VIII). The highest stover yield (2.81 t/ha) was recorded from HA<sub>3</sub>, which was similar (2.64 t/ha) to HA<sub>2</sub>, whereas the lowest stover yield (2.17 t/ha) was recorded from HA<sub>0</sub> which was followed (2.41 t/ha) by HA<sub>1</sub>. Rajpar *et al.* (2011) recorded similar results in their earlier experiment due to the application of humic acid.

Different levels of salicylic acid varied significantly in terms of stover yield of mustard (Table 7 and Appendix VIII). The highest stover yield (2.64 t/ha) was recorded from SA<sub>3</sub>, which was similar (2.54 and 2.48 t/ha) to SA<sub>2</sub> and SA<sub>1</sub>, while the lowest stover yield (2.37 t/ha) was found from SA<sub>0</sub>. Godara *et al.* (2016) observed that concentration of SA has shown significant effect on all tested physiological parameters including seed yield of Indian mustard.

Interaction effect of different levels of humic acid and salicylic acid showed significant differences on stover yield (Table 8 and Appendix VIII). The highest

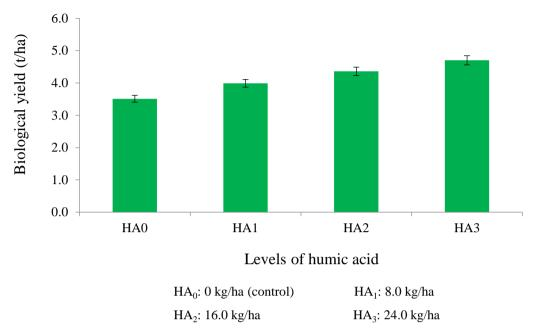
stover yield (2.98 t/ha) was found from  $HA_3SA_3$  and the lowest stover yield (1.69 t/ha) was recorded from  $HA_0SA_0$  treatment combination.

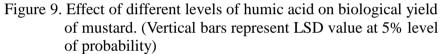
### 4.12 Biological yield

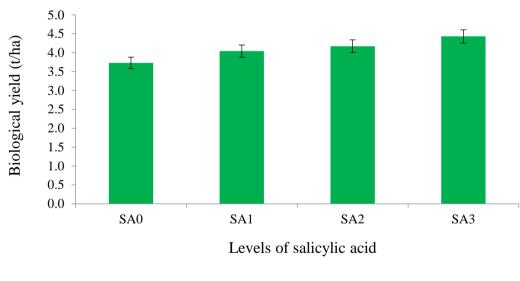
Biological yield of mustard showed statistically significant variation due to different levels of humic acid (Figure 9 and Appendix VIII). The highest biological yield (4.70 t/ha) was recorded from HA<sub>3</sub>, which was similar (4.36 t/ha) to HA<sub>2</sub>, whereas the lowest biological yield (3.51 t/ha) was recorded from HA<sub>0</sub> which was followed (3.99 t/ha) by HA<sub>1</sub>. Lotfi *et al.* (2018) reported that application of HA improved plants net photosynthesis under water stress via increasing the rate of gas exchange and electron transport flux in plants that helps for attaining highest biological yield with producing taller plants and other yield attributes.

Different levels of salicylic acid varied significantly in terms of biological yield of mustard (Figure 10 and Appendix VIII). The highest biological yield (4.43 t/ha) was recorded from SA<sub>3</sub>, which was similar (4.17 and 4.04 t/ha) to SA<sub>2</sub> and SA<sub>1</sub>, while the lowest biological yield (3.73 t/ha) was found from SA<sub>0</sub>. Muhal *et al.* (2014) found that foliar application of salicylic acid produced significantly higher seed yield compared to water spray.

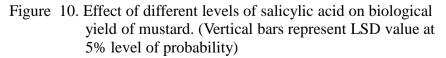
Interaction effect of different levels of humic acid and salicylic acid showed significant differences on biological yield (Figure 11 and Appendix VIII). The highest biological yield (4.81 t/ha) was found from HA<sub>3</sub>SA<sub>3</sub> and the lowest biological yield (2.75 t/ha) was recorded from HA<sub>0</sub>SA<sub>0</sub> treatment combination.

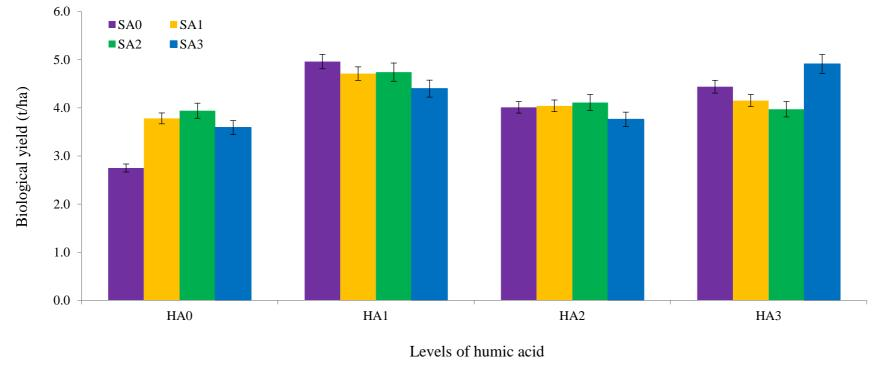






SA <sub>0</sub> : 0 mM SA (control)	SA <sub>1</sub> : 0.2 mM SA
SA <sub>2</sub> : 0.4 mM SA	SA3: 0.6 mM SA





HA <sub>0</sub> : 0 kg/ha (control)	HA <sub>1</sub> : 8.0 kg/ha	SA <sub>0</sub> : 0 mM SA (control	$SA_1: 0.2 \text{ mM SA}$
HA <sub>2</sub> : 16.0 kg/ha	HA <sub>3</sub> : 24.0 kg/ha	SA <sub>2</sub> : 0.4 mM SA	SA <sub>3</sub> : 0.6 mM SA

Figure 11. Interaction effect of different levels of humic acid and salicylic acid on biological yield of mustard. (Vertical bars represent LSD value at 5% level of probability

# Chapter V Summary and Conclusion

### **CHAPTER V**

### SUMMARY AND CONCLUSION

The experiment was conducted during the period of October 2017 to February 2018 in the Research farm of Sher-e-Bangla Agricultural University, Sher-e-Bangla Nagar, Dhaka-1207 to find out the effect of humic acid and salicylic acid on morphology and yield of mustard. BARI Sarisha 15 was used as plating material in this experiment. The experiment comprised of two factors- Factor A: Levels of humic acid (HA): 4 levels - i) HA<sub>0</sub>: 0 kg/ha (control), ii) HA<sub>1</sub>: 8.0 kg/ha, iii) HA<sub>2</sub>: 16.0 kg/ha, iv) HA<sub>3</sub>: 24.0 kg/ha and Factors B: Levels of salicylic acid (SA): 4 levels - i) SA<sub>0</sub>: 0 mM SA (control), ii) SA<sub>1</sub>: 0.2 mM SA, iii) SA<sub>2</sub>: 0.4 mM SA, iii) SA<sub>3</sub>: 0.6 mM SA. The two factors experiment was laid out in Randomized Complete Block Design (RCBD) with three replications. Data were recorded on different morphological characters, yield contributing parameters and yield of mustard and significant variation was observed for different treatments.

For levels of humic acid, at 30, 40, 50, DAS and at harvest, the tallest plant (63.35, 85.31, 97.21 and 103.99 cm, respectively) was recorded from HA<sub>3</sub>, whereas the shortest plant (57.77, 75.02, 86.91 and 94.83 cm, respectively) was recorded from HA<sub>0</sub>. At 30, 40, 50, DAS and at harvest, the maximum number of branches/plant (4.33, 5.72, 7.78 and 9.14, respectively) was recorded from HA<sub>3</sub>, whereas the minimum number (3.91, 5.30, 6.94 and 7.83, respectively) was recorded from HA<sub>0</sub>. At 30, 40, 50, DAS and at harvest, the highest total dry matter content/plant (4.18, 7.28, 11.89 and 15.02 g, respectively) was recorded from HA<sub>3</sub>, whereas the lowest (3.65, 6.61, 9.12 and 13.76 g, respectively) was recorded from HA<sub>0</sub>. The maximum days to 1<sup>st</sup> flowering (36.17) was recorded from HA<sub>3</sub>. The maximum days to harvest (91.42) was recorded from HA<sub>0</sub>, whereas the minimum days (84.67) was recorded from HA<sub>3</sub>. The highest number of siliqua (48.26) was recorded from HA<sub>3</sub>, whereas the lowest the lowest the lowest number of siliqua (48.26) was recorded from HA<sub>3</sub>, whereas the lowest from HA<sub>3</sub>.

recorded from HA<sub>0</sub>. The highest length of siliqua (5.76 cm) was recorded from HA<sub>3</sub>, whereas the lowest (5.35 cm) was recorded from HA<sub>0</sub>. The highest number of seeds/siliqua (19.49) was recorded from HA<sub>3</sub>, whereas the lowest number (15.88) was recorded from HA<sub>0</sub>. The highest weight of 1000 seeds (3.26 g) was recorded from HA<sub>3</sub>, whereas the lowest weight (2.89 g) was recorded from HA<sub>0</sub>. The highest seed yield (1.89 t/ha) was recorded from HA<sub>3</sub>, whereas the lowest stover yield (2.81 t/ha) was recorded from HA<sub>3</sub>, whereas the lowest stover yield (2.17 t/ha) was recorded from HA<sub>3</sub>, whereas the lowest stover yield (2.17 t/ha) was recorded from HA<sub>3</sub>, whereas the lowest stover yield (2.17 t/ha) was recorded from HA<sub>3</sub>, whereas the lowest stover yield (2.17 t/ha) was recorded from HA<sub>3</sub>, whereas the lowest stover yield (2.17 t/ha) was recorded from HA<sub>3</sub>, whereas the lowest stover yield (2.17 t/ha) was recorded from HA<sub>3</sub>, whereas the lowest stover yield (2.17 t/ha) was recorded from HA<sub>3</sub>, whereas the lowest stover yield (2.17 t/ha) was recorded from HA<sub>3</sub>, whereas the lowest stover yield (2.17 t/ha) was recorded from HA<sub>3</sub>, whereas the lowest stover yield (2.17 t/ha) was recorded from HA<sub>3</sub>, whereas the lowest stover yield (2.17 t/ha) was recorded from HA<sub>3</sub>, whereas the lowest stover yield (2.17 t/ha) was recorded from HA<sub>3</sub>, whereas the lowest stover yield (2.17 t/ha) was recorded from HA<sub>3</sub>.

In case of levels of salicylic acid, at 30, 40, 50 DAS and at harvest, the tallest plant (64.22, 89.09, 101.43 and 108.24 cm, respectively) was recorded from SA<sub>3</sub>, while the shortest plant (55.91, 71.20, 80.88 and 89.54 cm, respectively) from SA<sub>0</sub>. At 30, 40, 50 DAS and at harvest, the maximum number of branches/plant (4.44, 5.92, 7.89 and 9.22, respectively) was recorded from SA<sub>3</sub>, while the minimum number (3.64, 4.83, 6.53 and 7.92, respectively) from SA<sub>0</sub>. At 30, 40, 50 DAS and at harvest, the highest total dry matter content/plant (4.60, 7.47, 11.76 and 15.13 g, respectively) was recorded from SA<sub>3</sub>, while the lowest (2.82, 6.14, 9.28 and 12.87 g, respectively) from SA<sub>0</sub>. The maximum days to  $1^{st}$  flowering (36.17) was recorded from SA<sub>0</sub>, while the minimum days (32.22) from SA<sub>0</sub>. The maximum days to harvest (90.42) was recorded from  $SA_0$ , while the minimum days (83.75) was found from  $SA_0$ . The highest number of siliqua (47.36) was recorded from SA<sub>3</sub>, while the lowest number (40.11) was found from SA<sub>0</sub>. The highest length of siliqua (6.05 cm) was recorded from SA<sub>3</sub>, while the lowest (5.21 cm) was found from SA<sub>0</sub>. The highest number of seeds/siliqua (20.52) was recorded from  $SA_3$ , while the lowest number (15.44) was found from SA<sub>0</sub>. The highest weight of 1000 seeds (3.30 g) was recorded from SA<sub>3</sub>, while the lowest weight (2.90 g) was found from SA<sub>0</sub>. The highest seed yield (1.79 t/ha) was recorded from SA<sub>3</sub>, while the lowest seed yield (1.36 t/ha) was found from SA<sub>0</sub>. The highest stover yield (2.64 t/ha) was recorded

from SA<sub>3</sub>, while the lowest stover yield (2.37 t/ha) was found from SA<sub>0</sub>. The highest biological yield (4.73 t/ha) was recorded from SA<sub>3</sub>, while the lowest (4.03 t/ha) was found from SA<sub>0</sub>.

Due to the interaction effect of different levels of humic acid and salicylic acid, at 30, 40, 50 DAS and at harvest, the tallest plant (69.77, 96.82, 111.49 and 114.98 cm, respectively) was found from HA<sub>3</sub>SA<sub>3</sub> and the shortest plant (52.11, 62.00, 72.91 and 83.78 cm, respectively) from HA<sub>0</sub>SA<sub>0</sub>. At 30, 40, 50 DAS and at harvest, the maximum number of branches/plant (4.89, 6.33, 8.22 and 9.67, respectively) was found from  $HA_3SA_3$  and the minimum number (3.22, 4.78, 5.78 and 7.45, respectively) from HA<sub>0</sub>SA<sub>0</sub> treatment combination. At 30, 40, 50 DAS and at harvest, the highest total dry matter content/plant (5.26, 8.11, 13.10 and 16.27 g, respectively) was found from HA<sub>3</sub>SA<sub>3</sub> and the lowest (2.25, 5.44, 7.10 and 12.18 g, respectively) from HA<sub>0</sub>SA<sub>0</sub> treatment combination. The maximum days to 1st flowering (38.67) was found from HA<sub>0</sub>SA<sub>0</sub> and the minimum days (28.67) from HA<sub>3</sub>SA<sub>3</sub> treatment combination. The maximum days to harvest (98.67) was found from  $HA_0SA_0$  and the minimum days (77.00) from HA<sub>3</sub>SA<sub>3</sub> treatment combination. The highest number of siliqua (52.07) was found from HA<sub>3</sub>SA<sub>3</sub> and the lowest number (32.00) was recorded from HA<sub>0</sub>SA<sub>0</sub> treatment combination. The highest length of siliqua (6.81 cm) was found from HA<sub>3</sub>SA<sub>3</sub> and the lowest (4.28 cm) was recorded from HA<sub>0</sub>SA<sub>0</sub> treatment combination. The highest number of seeds/siliqua (22.33) was found from HA<sub>3</sub>SA<sub>3</sub> and the lowest number (11.30) was recorded from HA<sub>0</sub>SA<sub>0</sub> treatment combination. The highest weight of 1000 seeds (3.63 g) was found from HA<sub>3</sub>SA<sub>3</sub> and the lowest weight (2.22 g) was recorded from HA<sub>0</sub>SA<sub>0</sub> treatment combination. The highest seed yield (1.97 t/ha) was found from HA<sub>3</sub>SA<sub>3</sub> and the lowest seed yield (1.06 t/ha) was recorded from HA<sub>0</sub>SA<sub>0</sub> treatment combination. The highest stover yield (2.98 t/ha) was found from HA<sub>3</sub>SA<sub>3</sub> and the lowest stover yield (1.69 t/ha) was recorded from HA<sub>0</sub>SA<sub>0</sub> treatment combination. The highest biological yield (4.81 t/ha) was found from HA<sub>3</sub>SA<sub>3</sub> and the lowest biological yield (2.70 t/ha) was recorded from HA<sub>0</sub>SA<sub>0</sub> treatment combination.

### **Conclusion:**

- Among the different levels of humic acid, 24.0 kg/ha humic acid induced superior growth, yield contributing characters and yield of mustard. Simailrly 0.6 mM salicylic acid also showed the similar results.
- Among the combination of different levels of humic acid and salicylic acid, 24.0 kg/ha humic acid with 0.6 mM salicylic acid induced superior growth, yield contributing characters and yield of mustard and that can be used for commercial mustard production.

### **Recommendation:**

Considering the situation of the present experiment, further studies in the following areas may be suggested:

- Response of other variety and other management practices to the treatments under study may be investigated in future.
- Need to conduct advance research how HA and SA increased seed yield of mustered for the development of sustainable agriculture.
- Scope to conduct of that experiment in other crops with HA and SA for enhancing the productivity for in view of increasing demand and changing environment.



### REFERENCES

- Ahmed, M. (2008). Results of farm level socio-economic study on mustard production. *Bangladesh J. Agril. Res.* **13**(1): 20-23.
- AIS (Agricultural Information Service). (2017). Krishi Diary (In Bangla). Agril. Inform. Ser. Khamarbari, Farmgate, Dhaka, Bangladesh. p.16.
- Alam, M.J., Ahmed, K.S., Mollah, M.R.A., Tareq, M.Z. and Alam, J. (2015). Effect of Planting Dates on the Yield of Mustard Seed. Intl. J. Appl. Sci. & Biotech. 3(4): 651-654.
- Anonymous. (2012). Bangladesh Bureau of Statistics. Monthly Statistical Bulletin of Bangladesh. January, Statistics Div., Ministry of Planning, Govt. People's Repub. Bangladesh. p. 54.
- Arfan, M., Athar, H.R. and Ashraf, M. (2007). Does exogenous application of salicylic acid through the rooting medium modulate growth and photosynthetic capacity in two differently adapted spring wheat cultivars under salt stress. J. Plant. Physiol. 164: 685-694.
- Barkosky, R.R. and Einhelling, F.A. (1993). Effect of salicylic acid on plant water relationship. *J. Chem. Ecol.* **19**: 237-247.
- BBS (Bangladesh Bureau of Statistics). (2016). Monthly Statistical Bulletin. (August). Stat. Div., Minis. Planning, Govt. Peoples Repub. Bangladesh, Dhaka.
- Begum F., Hossain F. and Mondal M.R.I. (2012). Influence of Sulphur on morpho-physiological and yield parameters of rapeseed. *Bangladsh J. Agril. Res.* 37(4): 645-652.

- Bhargava, S.C. and Tomar, D.P.S. (1982). Physiological basis of yield improvement in rapeseed and mustard. Indo Swedish join workshop on rapeseed and mustard. p. 33-41.
- Bukhtiar, B.A., Atta, M. and Habib, G. (1992). Effect of sowing dates on seed yield of rapeseed and mustard under rainfed condition. J. Agric. Res. 30(4): 463-469.
- Chakraborty, P.K., Majumder, A. and Chatterjee, B.N. (1991). Physiological process in Indian mustard (*B. Juncea*) and yellow sarson (*B. napus var*. Glauca) and their organic appraisal in mild and short winter prevailing in Gangetic plain of Eastern India. *Indian J. Agric. Sci.* 61(11): 851-861.
- Day, K.S., Thornton, R., Kreeft, H., Ghabbour, E.A. and Davies, G. (2000). Humic acid products for improved phosphorus fertilizer management. Humic substances, versatile components of plants, soil and water. Proceedings of the Fourth Humic Substances Seminar held at Northeastern University, Boston, Massachusetts, USA, on 22-24 March. pp. 321-325.
- El-Agrodi, M.W.M., Zein, F.I., Labeeb, G. and Ramadan, M.S.A. (2016). Impact of EDTA, citric acid and humic acid on phytoremedation of metal contaminated soil by Indian mustard (*Brassica juncea*). J. Soil Sci. and Agric. Eng., Mansoura Univ. **7**(10): 729-737.
- FAO (Food and agricultural Organization). (2007). FAO Production year Book.Rome, Italy, 61, p. 64.
- FAO (Food and Agriculture Organization). (2012). Production Year Book. Food and Agriculture Organization of the United Nations, Rome. Italy.
- Ghasemi, M., Modarresi, M., Jelodar, N.B. Bagheri, N. and Abbas Jamali, A.(2016). The evaluation of exogenous application of salicylic acid on physiological characteristics, proline and essential oil content of

Chamomile (*Matricaria chamomilla* L.) under normal and heat stress conditions. *Agriculture*, **6**(31): 2-15.

- Godara, O.P., Kakralya, B.L., Kumar, S., Kumar, V. and Rajesh Kumar Singhal, R.K. (2016). Influence of sowing time, varieties and salicylic acid application on different physiological parameters of Indian mustard (*Brassica juncea* L). J. Pure Appl. Microbio, 10(4): 1-7.
- Gomez, K.A. and Gomez, A.A. (1984). Statistical Procedures for Agricultural Research. A Wiley Int. Sci. Publ. John Wiley and Sons. New York, Brisbane, Singapore. pp. 139-240.
- Gutierrez-Coronado, M.A., Trejo-Lopez, C. and Karque-Saavedra, A.S. (1998). Effect of salicylic acid on the growth of roots and shoots in soybean. *Plant Physiol. Biochem.* **36**(8): 563-571.
- Hayat, Q., Hayat, S., Irfan, M. and Ahmad, A. (2010). Effect of exogenous salicylic acid under changing environment. *Environ. Expt. Bot.* **68**: 14-25.
- Hussain, M.F, Zakaria, A.K.M. and Jahan, M.H. (1996). Technical report on variety screening, Adaptive research on oilseeds. Rural Development Academy. p. 6-34.
- Hussain, M.J., Sarker, M.M.R., Sarker, M.H., Ali, M. and Salim, M.M.R. (2008). Effect of different levels of boron on the yield and yield attributes of mustard in Surma-Kushiara flood plain soil (AEZ 20). *J. Soil. Nature*. 2(3): 06-09.
- Kakhki, F. and Fazel, S. (2014). Effect of salicylic acid on drought stress through improving some morphological, physiological and yield components traits of mustard plant (*Brassica compestris* var. parkland). *Envi. Stresses Crop Sci. J.* 7(1): 65-77.

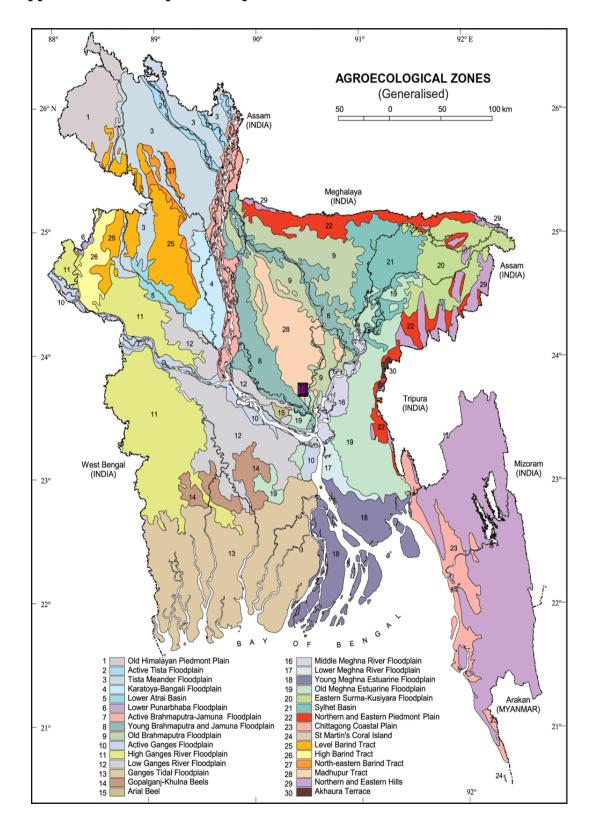
- Kalarani, M.K., Thangaraj, M., Sivakumar, R. and Mallika, R. (2002). Effects of salicylic acid on mustard productivity. *Crop Res.* 23: 486-492.
- Keeling, A.A., McCallum, K.R. and Beckwith, C.P. (2003). Crop and Environment Research Centre, Harper Adams University College, Newport, Shropshire, UK, *Bioresource Tech.*, **90**(2): 127-137.
- Khan, M.F.R., Pallardy, S.G. and Khan, R.P. (2003). Efficacy of insecticides at controlling insect pests of tomato in South Carolina. J. Agric. and Urban Entomol. 16(3): 165-170.
- Lotfi, R., Kalaji, H.M., Valizadeh, G.R., Khalilvand B.E., Hemati A., Gharavi-Kochebagh, P. and Ghassemi, A. (2018). Effects of humic acid on photosynthetic efficiency of rapeseed plants growing under different watering conditions. *Photosynthetica*. **56**(3): 962-970.
- Mackowiak, C., Grossl, P. and Bugbee, B. (2001). Beneficial effects of humic acid on micronutrient availability to wheat. *Soil Sci. Soc. Am. J.*, **65**(6): 1744-1750.
- Mart, I. (2007). Fertilizers, organic fertilizers, plant and agricultural fertilizers. Agro and Food Business Newsletter, pp. 1-4.
- Mauromicale, G., Angela, M.G.L. and Monaco, A.L. (2011). The effect of organic supplementation of solarized soil on the quality of tomato. *Scientia Hort.*, **129**(2): 189-196.
- Mikkelsen, R.L. (2005). Humic materials for agriculture, Davis, California, USA. *Better Crops with Plant Food*. **89**(3): 6-7.
- Mohamed, A., Bakry, A., Soliman, Y.R.A. and Moussa, S.A.M. (2009). Importance of micronutrients, organic manure and bio-fertilizer for improving maize yield and its components grown in desert sandy soil. *Res. J. Agric. & Bio. Sci.*, 5(1): 16-23.

- Muhal, S and Solanki, N.S. (2015). Effect of seeding dates and salicylic acid foliar spray on growth, yield, phenology and agrometeorological indices of *Brassica* species. J. Oilseed Brassica. 6(1): 183-190.
- Muhal, S., Solanki, N.S., Singh, P. and Shukla, K.B. (2014). Effect of salicylic acid on productivity and nutrient uptake of *Brassica* species under different planting durations. *African J. Agril. Res.* 9(3): 1101-1106.
- Nardi, S., Pizzeghello, D. and Pandalai, S.G. (2004). Rhizosphere: A communication between plant and soil. *Recent Res. Development in Crop Sci.* 1(2): 349-360.
- Nasiri, A., Samdaliri, M., Shirani-Rad, A., Mirkale, A.M. and Jabbari, H. (2017).
  Influence of humic acid, plant density on yield and fatty acid composition of some rapeseeds cultivars during two years. *Academic J. Agric. Res.* 5(7): 155-161.
- Patil, A.A., Maniur, S.M. and Nalwadi, U.G. (1987). Effect GA<sub>3</sub> and NAA on growth and yield of pulses. *South Indian Hort.* **35**(**5**): 393-394.
- Peng, Z.P., Shi-Chuan, X., Zhi-Mei, S., Ming-Xin, M. and Huixin, Z. (2001). A study of the effect of humic acid compound fertilizer on the quality and physiological index of Brassica. J. Hebei Agric. Univ. 24(1): 24-27.
- Pooran, C., Govardhan, M. and Sujatha, M. (2000). Effect of dates of sowing on performance of mustard varieties. *Gaurav Society of Agril. Res. Infor. Cent.* 1(2): 153-155.
- Rahman, M.M. (2002). Status of oil seeds and future prospects in Bangladesh, Paper Presented in Review Workshop on the Impact of Technology Transfer on Oil Crops, held at BARI on 29 April 2002.

- Rajpar, M.B., Bhatti, Z.H., Shah, A.N. and Tunio, S.D. (2011). Humic acid improves growth, yield and oil content of *Brassica compestris* L. *Pakistan J. Agri., Agril. Engg. Vet. Sci.* 27(2): 125-133.
- Rastghalam, Z.S., Hoodaji, M. and Javanmard, H. (2011). The Influence of Humic Acid and Nano-superabsorbent Application on the Growth of Brassica Napus L. in Lead-contaminated Soil. Intl. Conf. on Env. & Agric. Engin. Ipcbee, IACSIT Press, Singapore.
- Sarir, M.S., Sharif, M., Ahmed, Z. and Akhlaq, M. (2005). Influence of different levels of humic acid application by various methods on the yield and yield components of maize. *Sarhad J. Agric.* 21(1): 75-81.
- Sharif, M.A., Ahmad, M.S. and Khattak. R A. (2004). Effect of organic and inorganic fertilizers on the yield and yield components of maize. *Pakistan J. Agric. Agril. Engg. Vet. Sci.* 20(1): 11-16.
- Sharma, P., Virender, S., Banga S.S. (2013). Effect of salicylic acid on growth and seed filling in Indian mustard (*Brassica juncea* L.) under High Temperature Stress. An Intl. J. Plant Res. 26(1): 243-248.
- Solaimani, A., Sivakumar, C., Anbumani, S., Suresh, T. and Arumugam, K. (2001). Role of plant growth regulators on rice production: A Review. Agric. Rev. 23: 33-40.
- Vetayasuporn, S. (2006). Effects of biological and chemical fertilizers on growth and yield of glutinous corn production. *J. Agron.* **5**(1): 1-4.



### **APPENDICES**



Appendix I. The Map of the experimental site

### Appendix II. Soil characteristics of experimental field as analyzed by Soil Resources Development Institute (SRDI), Khamarbari, Farmgate, Dhaka

Morphological features	Characteristics
Location	Experimental farm field, SAU, Dhaka
AEZ	Madhupur Tract (28)
General Soil Type	Shallow red brown terrace soil
Land type	High land
Soil series	Tejgaon
Topography	Fairly leveled

### A. Morphological characteristics of the experimental field

### B. Physical and chemical properties of the initial soil

Characteristics	Value
% Sand	26
% Silt	43
% clay	31
Textural class	Sandy loam
pH	5.9
Catayan exchange capacity	2.64 meq 100 g/soil
Organic matter (%)	0.78
Total N(%)	0.03
Available P (ppm)	20.00
Exchangeable K (me/100 g soil)	0.10
Available S (ppm)	45

### Appendix III. Monthly record of air temperature, relative humidity, rainfall and sunshine hour of the experimental site during the period from October 2017 to February 2018

	Air temperature (°C)		Relative	Total Rainfall	Sunshine
Month	Maximum	Minimum	humidity (%)	(mm)	(hr)
October, 2017	26.5	19.4	81	22	6.9
November, 2017	25.8	16.0	76	00	6.8
December, 2017	22.6	13.4	78	05	6.6
January, 2018	24.9	12.2	64	00	5.8
February, 2018	27.7	16.9	69	30	6.7

Source: Bangladesh Meteorological Department (Climate & weather division) Agargoan, Dhaka-1212

unterent revers of numer actual and sancyne actu					
Source	Degrees		Mean square		
of	of		Plant heig	ht (cm) at	
variation	freedom	30 DAS	40 DAS	50 DAS	Harvest
Replication	2	0.165	1.570	30.826	48.756
Humic acid (A)	3	44.854*	167.134*	271.123*	188.156*
Salicylic acid (B)	3	178.617**	773.195**	963.040**	892.025**
Interaction (A×B)	9	34.186*	118.830*	227.143*	194.235*
Error	30	14.812	45.544	79.290	58.747

Appendix IV. Analysis of variance of the data on plant height at different days after sowing (DAS) of mustard as influenced by different levels of humic acid and salicylic acid

\*\*: Significant at 0.01 level of significance;

\*: Significant at 0.05 level of significance

Appendix V.	Analysis of variance of the data on number of branches/plant
	at different days after sowing (DAS) of mustard as influenced
	by different levels of humic acid and salicylic acid

Source	Degrees	Mean square			
of	of		Number of branches/plant at		
variation	freedom	30 DAS	40 DAS	50 DAS	Harvest
Replication	2	0.016	0.082	0.030	0.010
Humic acid (A)	3	0.402*	0.361*	1.167**	4.407**
Salicylic acid (B)	3	1.649**	2.866**	4.511**	3.794**
Interaction (A×B)	9	0.324*	0.297**	0.421*	2.424*
Error	30	0.135	0.098	0.151	0.192

\*\*: Significant at 0.01 level of significance;

\*: Significant at 0.05 level of significance

Appendix VI.	Analysis of variance of the data on dry matter content/plant
	at different days after sowing (DAS) of mustard as influenced
	by different levels of humic acid and salicylic acid

Source	Degrees	Mean square				
of	of	Total dry matter content/plant (g) at				
variation	freedom	30 DAS	40 DAS	50 DAS	Harvest	
Replication	2	0.001	0.038	0.231	0.410	
Humic acid (A)	3	0.571*	0.928*	1.231*	3.197*	
Salicylic acid (B)	3	7.486**	4.312**	5.398**	12.700**	
Interaction (A×B)	9	0.483**	0.623*	0.819*	1.789*	
Error	30	0.172	0.253	0.326	0.891	

\*\*: Significant at 0.01 level of significance;

\*: Significant at 0.05 level of significance

### Appendix VII. Analysis of variance of the data on different yield contributing characters of mustard as influenced by different levels of humic acid and salicylic acid

	Degrees	Mean square				
Source	of	Days to	Days	Number	Length	Number
of	freedom	$1^{st}$	to	of	of	of seeds/
variation		flowering	harvest	siliqua/	siliqua	siliqua
				plant	(cm)	
Replication	2	0.141	24.021	0.070	0.035	0.790
Humic acid (A)	3	30.703*	131.19**	155.24**	0.371*	29.17**
Salicylic acid (B)	3	32.770*	96.30*	73.22**	1.622**	53.15**
Interaction (A×B)	9	26.581**	105.47**	32.82*	0.721**	3.929*
Error	30	9.021	32.710	12.680	0.106	1.537

\*\*: Significant at 0.01 level of significance; \*: Significant at 0.05 level of significance

Appendix VIII. Analysis of variance of the data on yield attributes and yields of mustard as influenced by different levels of humic acid and salicylic acid

Source of variation	Degrees	Mean square				
	of freedom	Weight of 1000 seeds	Seed yield (t/ha)	Stover yield (t/ha)	Biological yield	
		(g)			(t/ha)	
Replication	2	0.058	0.008	0.025	0.0123	
Humic acid (A)	3	3.266**	0.656**	0.921**	0.874**	
Salicylic acid (B)	3	2.334**	0.140**	0.146*	0.132**	
Interaction (A×B)	9	2.659**	0.039**	0.171**	0.154**	
Error	30	0.374	0.013	0.040	0.028	

\*\*: Significant at 0.01 level of significance; \*: Significant at 0.05 level of significance