# INFLUENCE OF ZINC ON YIELD AND QUALITY OF AROMATIC RICE

## ANANYA ROY



## DEPARTMENT OF AGRONOMY SHER-E-BANGLA AGRICULTURAL UNIVERSITY DHAKA-1207

JUNE, 2018

## INFLUENCE OF ZINC ON YIELD AND QUALITY OF AROMATIC RICE

## BY

## ANANYA ROY

## **REGISTRATION NO.: 12-04962**

A Thesis

Submitted to the Faculty of Agriculture Sher-e-Bangla Agricultural University, Dhaka in partial fulfilment of the requirements for the degree of

## **MASTER OF SCIENCE (MS)**

IN

## AGRONOMY

## **SEMESTER: JANUARY-JUNE, 2018**

## Approved by:

Prof. Dr. Tuhin Suvra Roy Supervisor

Prof. Dr. A. K. M. Ruhul Amin Co-supervisor

**Prof. Dr. Md. Shahidul Islam** Chairman Examination Committee



## **DEPARTMENT OF AGRONOMY**

Sher-e-Bangla Agricultural University Sher-e-Bangla Nagar, Dhaka-1207

## CERTIFICATE

This is to certify that the thesis entitled 'Influence of Zinc on Yield and Quality of Aromatic Rice' submitted to the Department of Agronomy, Sher-e-Bangla Agricultural University, Dhaka, in partial fulfilment of the requirements for the degree of MASTER OF SCIENCE in AGRONOMY, embodies the results of a piece of bona fide research work carried out by ANANYA ROY, Registration No. 12-04962 under my supervision and guidance. No part of the thesis has been submitted for any other degree or diploma.

I further certify that any help or source of information, received during the course of this investigation has been duly acknowledged.

Dated: June, 2018 Dhaka, Bangladesh Dhaka, Bangladesh Prof. Dr. Tuhin Suvra Roy Department of Agronomy Sher-e-Bangla Agricultural University Dhaka-1207

Supervisor



## ACKNOWLEDGEMENTS

All praises to the Almightly and Kindfull trust on to the "Omnipotent Creator" for His never-ending blessing, the author deems it a great pleasure to express her profound gratefulness to her respected parents, who entiled much hardship and inspiring for prosecuting her studies and as well as receiving proper education.

The author feels proud to express her heartiest sence of gratitude, sincere appreciation and immense indebtedness to her Supervisor Dr. Tuhin Suvra Roy, Professor, Department of Agronomy, Sher-e-Bangla Agricultural University (SAU), Dhaka, for his continuous scholastic and intellectual guidance, cooperation, constructive criticism and suggestions in carrying out the research work and preparation of thesis, without his intense co-operation this work would not have been possible.

The author feels proud to express her deepest respect, sincere appreciation and immense gratitude to her Co-supervisor Dr. A. K. M. Ruhul Amin, Professor, Department of Agronomy, Sher-e-Bangla Agricultural University (SAU), Dhaka, for his scholastic and continuous guidance, constructive criticism and valuable suggestions during the entire period of course and research work and preparation of this thesis.

The author expresses her sincere respect and sence of gratitude to Dr. Md. Shahidul Islam, Honorable Chairman and Professor, Departement of Agronomy, SAU, Dhaka for valuable suggestions and cooperation during the study period. Honarable honour

The author also expresses her heartfelt thanks to all the teachers of the Department of Agronomy, SAU, for their valuable teaching, suggestions and encouragement during the period of study.

The author expresses her sincere appreciation to her relatives, well wishers and friends for their inspiration, help and encouragement throughout the study.

The Author

## INFLUENCE OF ZINC ON YIELD AND QUALITY OF AROMATIC RICE

## ABSTRACT

The experiment was conducted at the experimental field of Sher-e-Bangla Agricultural University, Sher-e-Bangla Nagar, Dhaka during the period of June to December 2017 to find out the influence of zinc on yield and quality of aromatic rice. Aromatic rice cultivars Dulhabhog, Chinigura, Khoisanne and Chiniatab were used in this experiment. The experiment consisted of two factors viz., Factor A: Four levels of zinc (Zn) such as-Zn<sub>1</sub>: 2.5 kg Zn ha<sup>-1</sup>, Zn<sub>2</sub>: 3.0 kg Zn ha<sup>-1</sup>, Zn<sub>3</sub>: 3.5 kg Zn ha<sup>-1</sup>, Zn<sub>4</sub>: 4.0 kg Zn ha<sup>-1</sup>; and Factor B: Four cultivars of aromatic rice such as- V1: Dulhabhog, V2: Chinigura, V3: Khoisanne and V4: Chiniatab. The two factors experiment was laid out in a split-plot design with three replications. Zn level were assigned to main plot and variety to sub plot. Data were recorded on yield attributes, yield and quality of aromatic rice. The result revealed that zinc level had no significant effect on grain yield. Results revealed that supplementation of zinc and/or different varieties had significant effect on most of the yield and quality contributing parameters. Effective tillers, filled grains, weight of milled rice, protein content, proline content and grain 2-Acetyl-1-pyrroline (2-AP) content increased with increasing zinc level. But Zn level had no significant effect on 1000 grains weight, grain yield, harvest index and amylose content among the four aromatic rice varieties. The highest grain yield was observed from  $V_1$ , highest proline content was found from  $V_2$  and maximum grain 2-AP content was found from V<sub>3</sub>. Among the 16 treatment combinations, the highest plant height (54.77, 87.76, 120.78, 127.49 and 130.79 cm, respectively) was observed from  $Zn_4V_1$  at different date, respectively. The highest grain yield (2.94 ha<sup>-1</sup>) was found from  $Zn_4V_1$ . The highest proline content (26.74 mg  $g^{-1}$ ) was recorded from Zn<sub>4</sub>V<sub>2</sub> on dry weight (DW) basis. The highest grain-2AP content (1.41  $\mu$ g g<sup>-1</sup>) was recorded from Zn<sub>4</sub>V<sub>3</sub> on dry weight (DW) basis. So it may be concluded that applications 4.0 kg Zn ha<sup>-1</sup> on aromatic rice variety Dulhabhog showed the superior characters among the other treatments in consideration of yield and quality. On the other hand, application of 4 kg Zn ha<sup>-1</sup> and aromatic rice variety Khoisanne showed the best performance in case of protein, amylose and 2-AP content but not on proline.

## TABLE OF CONTENTS

CHAI	PTER TITLE	Page
	ACKNOWLEDGEMENTS	i
	ABSTRACT	ii
	TABLE OF CONTENTS	iii
	LIST OF TABLES	vi
	LIST OF FIGURES	vii
	LIST OF APPENDICES	viii
1.	INTRODUCTION	01
2.	<b>REVIEW OF LITERATURE</b>	04
	2.1 Effect of zinc on yield and yield attributes of rice	04
	2.2. Effect of varieties on yield and yield attributes of rice	08
	2.2.1 Plant height of different rice varieties	08
	2.2.2 Tillering pattern of different rice varieties	10
	2.2.3 Dry matter content of different rice varieties	12
	2.2.4 Yield attributes of different rice varieties	13
	2.2.5 Yield of different rice varieties	18
3.	MATERIALS AND METHODS	22
	3.1 Description of the experimental site	22
	3.1.1 Experimental period	22
	3.1.2 Experimental location	22
	3.1.3 Climatic condition	22
	3.1.4 Soil characteristics	23
	3.2 Experimental details	23
	3.2.1 Planting material	23

	3.2.2 Treatment of the experiment	23
	3.2.3 Experimental design and layout	24
	3.3 Growing of crops	24
	3.3.1 Seed collection and sprouting	24
	3.3.2 Raising of seedlings	24
	3.3.3 Land preparation	24
	3.3.4 Fertilizers and manure application	26
	3.3.5 Transplanting of seedling	26
	3.3.6 Intercultural operations	26
	3.4 Harvesting, threshing and cleaning	27
	3.5 Data recording	27
	3.6 Statistical Analysis	31
4.	<b>RESULTS AND DISCUSSION</b>	32
	4.1 Yield attributes and yield of aromatic rice	32
	<ul><li>4.1 Yield attributes and yield of aromatic rice</li><li>4.1.1 Plant height</li></ul>	32 32
	4.1.1 Plant height	32
	<ul> <li>4.1.1 Plant height</li> <li>4.1.2 Number of tillers hill<sup>-1</sup></li> </ul>	32 34
	<ul> <li>4.1.1 Plant height</li> <li>4.1.2 Number of tillers hill<sup>-1</sup></li> <li>4.1.3 Chlorophyll content in flag leaf</li> </ul>	32 34 37
	<ul> <li>4.1.1 Plant height</li> <li>4.1.2 Number of tillers hill<sup>-1</sup></li> <li>4.1.3 Chlorophyll content in flag leaf</li> <li>4.1.4 Effective tillers hill<sup>-1</sup></li> </ul>	<ul> <li>32</li> <li>34</li> <li>37</li> <li>41</li> </ul>
	<ul> <li>4.1.1 Plant height</li> <li>4.1.2 Number of tillers hill<sup>-1</sup></li> <li>4.1.3 Chlorophyll content in flag leaf</li> <li>4.1.4 Effective tillers hill<sup>-1</sup></li> <li>4.1.5 Non-effective tillers hill<sup>-1</sup></li> </ul>	<ul> <li>32</li> <li>34</li> <li>37</li> <li>41</li> <li>41</li> </ul>
	<ul> <li>4.1.1 Plant height</li> <li>4.1.2 Number of tillers hill<sup>-1</sup></li> <li>4.1.3 Chlorophyll content in flag leaf</li> <li>4.1.4 Effective tillers hill<sup>-1</sup></li> <li>4.1.5 Non-effective tillers hill<sup>-1</sup></li> <li>4.1.6 Panicle length</li> </ul>	<ul> <li>32</li> <li>34</li> <li>37</li> <li>41</li> <li>41</li> <li>42</li> </ul>
	<ul> <li>4.1.1 Plant height</li> <li>4.1.2 Number of tillers hill<sup>-1</sup></li> <li>4.1.3 Chlorophyll content in flag leaf</li> <li>4.1.4 Effective tillers hill<sup>-1</sup></li> <li>4.1.5 Non-effective tillers hill<sup>-1</sup></li> <li>4.1.6 Panicle length</li> <li>4.1.7 Filled grains panicle<sup>-1</sup></li> </ul>	<ul> <li>32</li> <li>34</li> <li>37</li> <li>41</li> <li>41</li> <li>42</li> <li>43</li> </ul>

	4.1.11 Grain yield	47
	4.1.12 Straw yield	50
	4.1.13 Biological yield	50
	4.1.14 Harvest index	51
	4.2 Grain quality of aromatic rice	51
	4.2.1 Length of grain rice	51
	4.2.2 Breadth of grain rice	54
	4.2.3 Weight of milled rice	54
	4.2.4 Weight of head rice	57
	4.2.5 Weight of broken rice	57
	4.2.6 Rice and husk ratio	60
	4.2.7 Protein content in rice	60
	4.2.8 Amylose content in rice	63
	4.2.9 Zn content in rice	63
	4.2.10 Proline content in rice	64
	4.2.11 Grain-2AP content in rice	64
5.	SUMMARY, CONCLUSIONS AND RECOMMENDATIONS	65
	REFERENCES	71
	APPENDICES	81

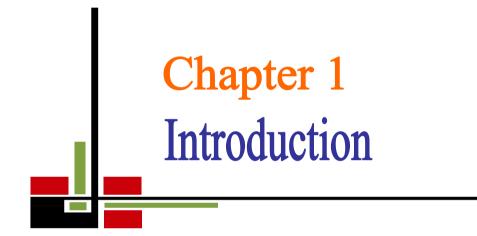
## LIST OF TABLES

	Title	Page
Table 1.	Effect of supplementation of zinc and different aromatic rice varieties on plant height at different days after transplanting (DAT) and harvest	33
Table 2.	Combined effect of supplementation of zinc and different aromatic rice varieties on plant height at different days after transplanting (DAT) and harvest	35
Table 3.	Combined effect of supplementation of zinc and different aromatic rice varieties on number of tillers hill <sup>-1</sup> at different days after transplanting (DAT) and harvest	38
Table 4.	Effect of supplementation of zinc and different aromatic rice varieties on chlorophyll content in flag leaf, effective and non-effective tillers hill <sup>-1</sup> and panicle length	39
Table 5.	Combined effect of supplementation of zinc and different aromatic rice varieties on chlorophyll content in flag leaf, effective and non-effective tillers hill <sup>-1</sup> and panicle length	40
Table 6.	Effect of supplementation of zinc and different aromatic rice varieties on filled, unfilled and total grains panicle <sup>-1</sup> and weight of 1000-grains	44
Table 7.	Combined effect of supplementation of zinc and different aromatic rice varieties on filled, unfilled and total grains panicle <sup>-1</sup> and weight of 1000-grains	45
Table 8.	Effect of supplementation of zinc and different aromatic rice varieties on grain, straw and biological yield and harvest index	48
Table 9.	Combined effect of supplementation of zinc and different aromatic rice varieties on grain, straw and biological yield and harvest index	49
Table 10.	Effect of supplementation of zinc and different aromatic rice varieties on length of grain rice, weight of milled and broken rice and rice and husk ratio	52
Table 11.	Combined effect of supplementation of zinc and different aromatic rice varieties on length of grain rice, weight of milled and broken rice and rice and husk ratio	53
Table 12.	Effect of supplementation of zinc and different aromatic rice varieties on protein, amylose, Zn, proline and 2-AP content in grain	61
Table 13.	Combined effect of supplementation of zinc and different aromatic rice varieties on protein, amylose, Zn, proline and 2- AP content in grain	62

	Title	Page
Figure 1.	Layout of the experimental plot	25
Figure 2.	Effect of different levels of Zn on tillers hill <sup>-1</sup> of aromatic rice	36
Figure 3.	Effect of different variety on tillers hill-1 of aromatic rice	36
Figure 4.	Effect of different levels of Zn on breadth of grain rice of aromatic rice	55
Figure 5.	Effect of different variety on breadth of grain rice of aromatic rice	55
Figure 6.	Combined effect of different levels of Zn and variety on breadth of grain rice of aromatic rice	56
Figure 7.	Effect of different levels of Zn on weight of head rice of aromatic rice	58
Figure 8.	Effect of different variety on weight of head rice of aromatic rice	58
Figure 9.	Combined effect of different levels of Zn and variety on weight of head rice of aromatic rice	59

## LIST OF APPENDICES

	Title	Page
Appendix I.	The Map of the experimental site	81
Appendix II.	Monthly record of air temperature, relative humidity, rainfall, and sunshine (average) of the experimental site during the period from June to December 2017	82
Appendix III.	Soil characteristics of experimental field as analyzed by Soil Resources Development Institute (SRDI), Khamarbari, Farmgate, Dhaka	82
Appendix IV.	Analysis of variance of the data on plant height at different days after transplanting (DAT) and harvest as influenced by supplementation of zinc and different aromatic rice varieties	83
Appendix V.	Analysis of variance of the data on number of tillers hill <sup>-1</sup> at different days after transplanting (DAT) and harvest as influenced by supplementation of zinc and different aromatic rice varieties	83
Appendix VI.	Analysis of variance of the data on chlorophyll content in flag leaf, effective and non-effective tillers hill <sup>-1</sup> and panicle length as influenced by supplementation of zinc and different aromatic rice varieties	84
Appendix VII.	Analysis of variance of the data on filled, unfilled and total grains panicle <sup>-1</sup> and weight of 1000-grains as influenced by supplementation of zinc and different aromatic rice varieties	84
Appendix VIII.	Analysis of variance of the data on grain, straw and biological yield and harvest index as influenced by supplementation of zinc and different aromatic rice varieties	85
Appendix IX.	Analysis of variance of the data on length and breadth of grain rice, weight of milled, head and broken rice and rice and husk ratio as influenced by supplementation of zinc and different aromatic rice varieties	85
Appendix X.	Analysis of variance of the data on protein, amylose, Zn, proline and 2-AP content as influenced by supplementation of zinc and different aromatic rice varieties	86
Appendix XI.	Photographs of the experiment	87



## **CHAPTER I**

## **INTRODUCTION**

Rice (*Oryza sativa* L.), belongs to the family Poaceae, is the most important cereal crop in tropical and subtropical regions (Singh *et al.*, 2012). It is the staple food for more than 50% of the world's population (Jahan *et al.*, 2017) and is grown in more than a hundred of countries across the world. A total of 474.86 million metric tons was produced from 159.64 million hectares of land in 2014-15 (USDA, 2015). Rice provides for 21% of the calorific intake of the world and 76% of the calorific intake of the total population of south-east Asian region countries (Fitzgerald *et al.*, 2009). Above 90% of total produced rice is consumed in Asia (FAO, 2014). Rice grain has shaped the culture and economy of billions of world people (Farooq *et al.*, 2009). Bangladesh ranks 4<sup>th</sup> in both area and production and 6<sup>th</sup> in per hectare production of rice (Sarkar *et al.*, 2016).

In Bangladesh, rice covers an area of about 11,420,725 ha and total production is about 34,710,417 metric tons (BBS, 2015). According to FAO (2014) the average yield of rice of Bangladesh is about 2.92 t ha<sup>-1</sup> which is very low compared to other rice growing countries like Korea (6.30 t ha<sup>-1</sup>), China (6.30 t ha<sup>-1</sup>) and Japan (6.60 t ha<sup>-1</sup>). About two millions of people are adding every year which will be 30 million over the next 20 years and thus, to meet up the food supply for this over population, Bangladesh needs 37.26 million tons of rice for the year 2020 (BRRI, 2011). Population growth in Bangladesh demand a continuous increase of rice production and the highest priority has been given for this (Bhuiyan, 2004). World food security become challenged for increasing food demand and estimated that about 114 million tonnes of additional rice will be needed by 2035 which is equivalent to overall increase of 26% for next 25 years (Kumar and Ladha, 2011). Rice production has to be increased at least 60% by 2020 to meet up food requirement of the increasing population (Masum, 2009). Thus, the population by the year 2030 will swell progressively to 223 million which will demand additional 48 million tons of food grains (Julfiquar et al., 2008).

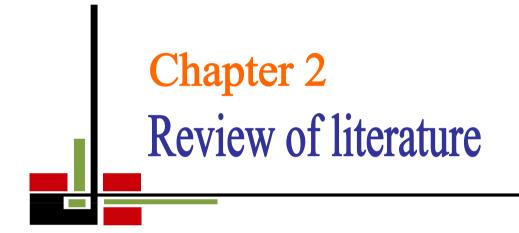
Rice yields are either stagnating or declining in post green revolution era mainly due to different factors that are related to crop production (Prakash, 2010). The reasons for low productivity of rice includes numerous factors but the major reason attributed to prevalence of local varieties instead of high yielding varieties and without practicing proper management and fertlization (Mandira et al., 2016). Micronutrients, though needed in smaller amounts, play a major role in the production and productivity of rice. Zinc (Zn) is the fourth most deficient nutrient element in soils and its deficiency causes severe yield reduction in rice (Suman and Sheeja, 2018; Alam et al., 2012). Depending on the aroma and fineness, two types of rice varieties viz. aromatic (fine) and nonaromatic (coarse) rice are producing in Bangladesh. The most important aromatic rice varieties in Bangladesh are Chinisagara, Badshabhog, Kataribhog, Kalizira, Tulsimla, Dulabhog, Basmati, Banglamoti (BRRI dhan50), BRRI dhan34, BRRI dhan37 and BRRI dhan38 (Sarkar et al., 2014). Aromatic rice is precious for its special aroma, unique flavor, fineness, taste good quality etc. and the market price of these rice is much higher than non-aromatic rice.

Zn is one of the vital nutrients which is required for various biochemical and metabolic process in rice such as synthesis of cytochromes and nucleotides, auxin metabolism, production of chlorophyll, activation of several enzymes, membrane integrity, metabolism of carbohydrate, cell wall development, gene expression and respiration (Broadley *et al.*, 2007). Among the essential nutrient, Zn plays a major role in the growth and development of rice (Chaudhary *et al.*, 2007). Zn deficiency is considered to be the most important nutritional stresses limiting rice production in Asia (Rehman *et al.*, 2012). Zinc deficiency decreases the tillering, increases the spikelet sterility and delay the crop maturity (Tian *et al.*, 2009; IRRI, 2000). Leaf chlorosis, shortened internodes, stunted growth and tiny leaves are the deficiency symptoms of zinc (Cakmak, 2002). Tang and Wu (2006) found that Zn application could improve the growth and quality of aromatic rice. Except growth and yield, Zn could also improve rice aroma by enhancing the biosynthesis of 2-Acetyl-1-pyrroline (2-AP) in rice plants (Lie *et al.*, 2017).

Aromatic rice is precious for its special aroma, unique flavor and good quality (Baradi and Martinez, 2015; Ashraf *et al.*, 2017). Thai 'jasmine' and Pak-Indian 'basmati' varieties are highly valued by consumers globally and gaining popularities in international markets (Huang *et al.*, 2012), while the sale-price of aromatic rice is higher than non-aromatic rice (You *et al.*, 2012). The production of aromatic rice in Bangladesh during 2013 is approximately 0.30 million tons from 0.16 million ha of land which is so far from the national average, and hence the yield needs to be increased by 53.3% (Mahamud *et al.*, 2013). The demand for scented fine grain rice has been increased due to economic development of the people of Bangladesh (Ali *et al.*, 2016). Most of the well-off people preferred long, slender scented fine rice (Mannan *et al.*, 2012; Sarkar *et al.*, 2014). Despite a huge market demand at present area of aromatic rice cultivation is less than 2% of the national rice coverage of Bangladesh (Ashrafuzzaman *et al.*, 2009).

Production of aromatic rice can be increased by the selection of appropriate variety and nutrient management. It was revealed that chemical fertilizer (N:P<sub>2</sub>O<sub>5</sub>:K<sub>2</sub>O @ 125:62.5:62.5) produced equivalent yield with good quality grain compared to the highest level of fertilizer (N: P<sub>2</sub>O<sub>5</sub>:K<sub>2</sub>O @ 150:75:75) alone showing the reduction of 25% cost on chemical fertilizer (Murali and Setty, 2004). The 2-Acetyl-1-pyrroline (2-AP), popcorn like flavor compound and a main active flavor component of aromatic rice (Buttery and Ling, 1982) and its characteristics in sensory evaluation showed the strong correlation with its contents (Ishitani and Fushimi, 1994). It is important to preserve the content and maintain flavor of aromatic rice. From the above content the experiment was conducted with the following objectives-

- 1. To study the effect of zinc on yield and quality of aromatic rice.
- 2. To find out the optimum level of zinc and suitable variety for producing good quality aromatic rice.



#### **CHAPTER II**

## **REVIEW OF LITERATURE**

Rice is the staple food more than three billion people in the world and around 90% of rice is grown and consumed in south and Southeast Asia, the highly populated area. Bangladesh produces different high yielding rice varieties and most of them have excellent production. Most of the rice varieties of Bangladesh have been developed by IRRI, BRRI and BINA. Variety itself is the genetical factor which contributes on yield and yield components and it can be classified as aromatic and non-aromatic rice by aroma. Different researcher reported the effect of rice varieties on yield contributing component and grain yield both aromatic and non-aromatic rice. Application of Zn either as foliar spray or soil application caused significant improvement in growth and yield attributes and yield of rice. Some of the important and informative works and research findings related to the morpho-physiological attributes, yield contributing characters and yield of aromatic and non-aromatic rice, and effect of Zn so far been done at home and abroad, reviewed in this chapter under the following headings-

#### 2.1 Effect of zinc on yield and yield attributes of rice

Khatun *et al.* (2018) conducted a field experiment was at the Agronomy Research Field, Department of the Agronomy, Hajee Mohammad Danesh Science and Technology University, Dinajpur, Bangladesh during Aman season to evaluate the growth, yield and yield attributes of aromatic rice (cv. Tulshimala) under the fertilization of cow dung (organic manure) and zinc (micronutrient). The application of different levels of cow dung and zinc fertilizers considerably increased the number of total tillers hill<sup>-1</sup>, number of productive tillers hill<sup>-1</sup>, panicle length, test weight (g), grain yield hill<sup>-1</sup> (g), straw yield hill<sup>-1</sup> (g), grain yield (t ha<sup>-1</sup>), straw yield (t ha<sup>-1</sup>), and biological yields over control. However, the treatment combination of CD<sub>1</sub>Zn<sub>2</sub> i.e. 10 t ha<sup>-1</sup> cowdung and 12 kg ha<sup>-1</sup> ZnSO<sub>4</sub> along with other recommended doses of inorganic fertilizers produced the highest grain yield (2.79 t ha<sup>-1</sup>) and straw yield (5.80 t ha<sup>-1</sup>) over other treatments.

Ghasal *et al.* (2018) carried out a two-year field study to assess the effect of Zn application on Zn content and uptake at several growth stages and in several parts of the rice kernel: hull, bran, and the white rice kernel. Variety 'PB 1509' with 1.25 kg Zn ha<sup>-1</sup> as Zn-EDTA + 0.5% foliar spray at maximum tillering (MT) and panicle initiation (PI) stage registered the highest Zn content hull, bran, and the white rice kernel. The variety 'PB 1401' showed the highest Zn uptake in rice straw, while 'PB 1509' showed the highest Zn uptake in hull and white rice kernel. Application of 1.25 kg Zn ha<sup>-1</sup> (Zn-EDTA) + 0.5% foliar application at MT and PI and 2.5 kg Zn ha<sup>-1</sup> ZnSO<sub>4</sub>.7H<sub>2</sub>O (Zn-SHH) + 0.5% foliar application at MT and PI resulted in higher Zn uptake than other treatments. Zn-EDTA along with 0.5% FS, despite the application of a lower quantity of Zn leading to the highest Zn mobilization efficiency index and Zn-induced nitrogen recover efficiency, produced the highest kernel yield.

Lei *et al.* (2017) carried out a study to investigate the exogenous mixed application of micro-nutrients on yield quality, 2-acetyle-1-pyrroline (2-AP) and mineral content accumulation in the grains of two aromatic rice cultivars i.e., Xiangyaxiangzhan and Guixiangzhan. Two mixtures containing different proportions of micro-nutrients i.e., mixture-1 (40% zinc sulfate, 6% manganese sulfate, 1% ferric chloride, 50% proline, and 3% sodium selenite) and mixture-II (containing 1% gibberellic acid, 8% zinc sulfate, potassium 76% di-hydrogen phosphate, 8% manganese sulfate, and 7% copper sulfate) were exogenous applied at full heading stage at 1.5 kg ha<sup>-2</sup> (T<sub>1</sub>) and 3 kg ha<sup>-2</sup> (T<sub>2</sub>) diluted in 750 L water while plots with only water application were served as control (CK). Results revealed that exogenous application of micro-nutrients notably increased yield in terms of improved grain numbers panicle<sup>-1</sup>, filled grain (%), 1000-grain weight, grain yield, grain 2-AP and zinc (Zn) contents.

Kabeya and Shankar (2013) reported that rice is the worlds' most important cereal and potentially an important source of zinc (Zn) and Zn deficiency being a major constraint to reduce the potential yield of rice. To improve Zn delivery by rice, plant Zn uptake and internal allocation need to be better investigated. The highest effect was observed when treated with 30 kg ZnSO<sub>4</sub> ha<sup>-1</sup> irrespective of zinc groups. However, high zinc groups showed better uptake ability in zinc content and overall performance in growth characteristics.

A field experiment was conducted by Dixit *et al.* (2012) to study the effect of sulphur and zinc on yield, quality and nutrient uptake by hybrid rice grown in sodic soil and that positive response of hybrid rice to zinc application was noticed significantly up to the zinc dose @  $10 \text{ kg ha}^{-1}$ .

An experiment was carried out by Singh *et al.* (2012) at Sari, Mazandaran, Iran and reported that the maximum panicle number  $m^{-2}$  and harvest index were observed with 4 kg Zn ha<sup>-1</sup> and the least of those was obtained in control treatment. The highest zinc content in grain, zinc uptake in grain and straw, and nitrogen uptake in grain were observed with 4 kg Zn ha<sup>-1</sup>, as the most zinc content in straw, nitrogen, potassium, phosphorus and sulphur content in grain and straw were observed highest with application of 4 and 2 kg Zn ha<sup>-1</sup>.

Muthukumararaja and Sriramachandrasekhara (2012) reported that zinc deficiency in flooded soil is impediment to obtain higher rice yield. Zinc deficiency is corrected by application of suitable zinc fertilizer. The results revealed that rice responded significantly to graded dose of zinc. The highest grain (37.53 g pot<sup>-1</sup>) and straw yield (48.54 g pot<sup>-1</sup>) was noticed at 5 mg Zn kg<sup>-1</sup>, which was about 100% and 86% greater than control (no zinc) respectively. The highest zinc concentration and uptake in grain and straw and DTPA-Zn at all stages was noticed at 7.5 mg Zn kg<sup>-1</sup>.

The study was conducted by Mustafa *et al.* (2011) at agronomic research area, University of Agriculture, Faisalabad, to evaluate the effect of different methods and timing of zinc application on growth and yield of rice. Experiment was comprised of eight treatments viz., control, rice nursery root dipping in 0.5% Zn solution, ZnSO<sub>4</sub> application at the rate of 25 kg ha<sup>-1</sup> as basal dose, foliar application of 0.5% Zn solution at 15, 30, 45, 60 and 75 days after transplanting. Maximum productive tillers per m<sup>2</sup> (249.80) were noted with basal application at the rate 25 kg ha<sup>-1</sup> of ZnSO<sub>4</sub> (21% Zn) and minimum (220.28) were recorded with foliar application at 60 DAT @ 0.5% Zn solution. Maximum paddy yield (5.21 t ha<sup>-1</sup>) was achieved in treatment Zn<sub>2</sub> (Basal application at the rate of 25 kg ha<sup>-1</sup> of ZnSO<sub>4</sub>.7H<sub>2</sub>O) and minimum paddy yield (4.17 t ha<sup>-1</sup>) was noted in Zn<sub>7</sub> (foliar application at 75 DAT @ 0.5% Zn solution).

Naik and Das (2007) carried out an experiment with Zn fertilization and reported that the soil application of Zn at 1.0 kg ha<sup>-1</sup> as Zn-EDTA (T<sub>7</sub>) recorded highest grain yield of 5.42 t ha<sup>-1</sup>, filled grain percentage of 90.2%, 1000-grain weight of 25.41 g and number of panicles m<sup>-2</sup> of 452. The Zn content of grain and straw were also found to be maximum in the treatment T<sub>7</sub> i.e. 38.19 and 18.27 mg Zn kg<sup>-1</sup>, respectively.

A study was carried out by Cheema *et al.* (2006) to evaluate the effect of four zinc levels on the growth and yield of coarse rice cv. IR-6 at Faisalabad, Pakistan. Four zinc levels viz., 2.5, 5.0, 7.5 and 10.kg ZnSO<sub>4</sub> ha<sup>-1</sup> increased yield and yield component as compared with control. Plant height, number of tillers hill<sup>-1</sup>, panicle bearing tillers, number of primary and secondary spikelets, panicle size, 1000 grain weight, paddy and straw yield and harvest index showed positive correlation with the increase in ZnSO<sub>4</sub> levels from 2.5 to 10 kg ha<sup>-1</sup>.

A field experiment was conducted by Ullah *et al.* (2001) in Mymensingh, Bangladesh, to study the effect of zinc sulfate (0, 10, and 20 kg ha<sup>-1</sup>) on rice cv. BR30. Plant height; tiller number; 1000-grain weight; grain and straw yields; and grain, straw, and soil Zn contents increased with zinc sulfate application. The tallest plants (75.667 cm) and the highest number of tillers (10.60 hill<sup>-1</sup>), 1000grain weight (28.700 g), and the concentration of Zn in straw (101.93 ppm) and grain (73.33 ppm) were obtained with 20 kg zinc sulfate ha<sup>-1</sup>.

## 2.2. Effect of varieties on yield and yield attributes of rice

### 2.2.1 Plant height of different rice varieties

Sumon *et al.* (2018) conducted a study to evaluate the growth, yield and proximate composition of aromatic rice varieties in Aman season at the research farm of Sher-e-Bangla Agricultural University, Dhaka, Bangladesh with three aromatic rice varieties in main plots and six fertilizer levels in subplots. From the findings they sated that 'Raniselute' variety produced the highest plant height.

Jisan *et al.* (2014) carried out and experiment at Bangladesh Agricultural University, Mymensingh with a view to examine the yield performance of some transplant *Aman* rice varieties. The experiment consisted of four varieties viz. BRRI dhan49, BRRI dhan52, BRRI dhan56, BRRI dhan57 and four levels of nitrogen. Data revealed that among the varieties, BRRI dhan52 produced the tallest plant (117.20 cm), whereas the lowest plant height by BRRI dhan57.

Sarkar *et al.* (2014) conducted an experiment at Bangladesh Agricultural University, Mymensingh, to study the yield and quality of aromatic fine rice. The experiment comprised three aromatic fine rice varieties viz. BRRI dhan34, BRRI dhan37 and BRRI dhan38 and eight nutrient managements. Results revealed that the tallest plant (142.7 cm) were recorded in BRRI dhan34.

An experiment was conducted by Haque and Biswash (2014) with five varieties of hybrid rice and one hybrid and two checks from Bangladesh Rice Research Institute (BRRI). Varieties was Sonarbangla-1, Jagoron, Hira, Aloron, Richer, BRRI hybrid dhan1 and two checks was BRRI dhan28 and BRRI dhan29 and the highest plant height was 101.5 cm was recorded from BRRI dhan28 and the lowest plant height from Richer (82.5 cm).

Bhuiyan *et al.* (2014) carried out an experiment with aimed to determine the adaptability and performance of different hybrid rice varieties and to identify the best hybrid rice variety. Based on the findings of the study it was revealed that the different hybrid rice varieties had significant effects on plant height at maturity.

To study the effect of nitrogen fertilizer and seedling age on Giza 178, H1 and Sakha 101 field experiments was conducted by Salem *et al.* (2011) at the Rice Research and Training Center (RRTC), Sakha, Kafr-El Sheikh Governorate, Egypt during summer seasons. The results indicated that Sakha 101 variety surpassed than other varieties in terms of plant height.

Khalifa (2009) conducted a field experiment at the experimental farm of Rice research and training centre (RRTC), Sakha, Kafr-El sheikh governorate, Egypt rice season for physiological evaluation of some hybrid rice varieties under different sowing dates. Four hybrid rice H<sub>1</sub>, H<sub>2</sub>, GZ 6522 and GZ 6903 was evaluated at six different sowing dates. Results indicated that H<sub>1</sub> hybrid rice variety surpassed other varieties in terms of plant height.

Masum *et al.* (2008) observed that plant height of rice affected by varieties in *Aman* season where Nizershail produced the taller plant height than BRRI dhan44 at different days after transplanting (DAT).

Mandavi *et al.* (2004) found from their experiment that plant height was negatively correlated with grain yield. Thus, in improved genotypes, plant height was not a limiting factor for grain yield because of reduced lodging and conducted better translocation of assimilates.

Murthy *et al.* (2004) conducted an experiment with six varieties of rice genotypes namely Mangala, Madhu, J-13, Sattari, CR 666-16 and Mukti, and the findings revealed that the variety Mukti gave the longest plant compared to the others of their experiment.

Ghosh (2001) carried out an experiment with four rice hybrids and four high yielding rice cultivars and concluded that hybrids have higher plant height as compared with high yielding varieties. Pruneddu and Spanu (2001) conducted an experiment and found that plant height ranged from less than 65 cm to 80-85 cm in Mirto, Tejo, Gladio, Lamone and Timo.

#### 2.2.2 Tillering pattern of different rice varieties

Sumon *et al.* (2018) conducted a study was conducted to evaluate the growth, yield and proximate composition of aromatic rice varieties in Aman season at the research farm of Sher-e-Bangla Agricultural University, Dhaka, Bangladesh with three aromatic rice varieties in main plots and six fertilizer levels in subplots. From the findings they sated that 'BRRI dhan34' gave the maximum number of effective tillers hill<sup>-1</sup> (12.74).

Sarkar *et al.* (2016) carried out an experiment to evaluate the performance of five hybrid rice varieties namely Shakti 2, Suborna 8, Tia, Aloron and BRRI hybrid dhan 2 in *Aman* season with an inbred BRRI dhan33 as checked. The result showed that the hybrid varieties exhibited superiority in respect of tillers hill<sup>-1</sup> and these hybrid varieties showed higher effective tillers hill<sup>-1</sup>.

Haque and Biswash (2014) experimented with five varieties of hybrid rice which was collected from different private seed companies and one hybrid and two checks from BRRI. Varieties were Sonarbangla-1, Jagoron, Hira, Aloron, Richer, BRRI hybrid dhan1 and two checks was BRRI dhan28 and BRRI dhan29. In case of no. of effective tillers, Hira showed the best performance (17.7) and Sonarbangla-1 showed the least performance (13.3).

Bhuiyan *et al.* (2014) conducted an experiment with aimed to determine the adaptability and performance of different hybrid rice varieties and to identify the best hybrid rice variety. Based on the findings of the study, the different hybrid rice varieties evaluated had significant effects on number of tillers, number of productive tillers. RGBU010A  $\times$  SL8R is therefore recommended as planting material among hybrid rice varieties because it produced more productive tillers.

Sarkar *et al.* (2014) conducted an experiment at Bangladesh Agricultural University, Mymensingh, to study the yield and quality of aromatic fine rice as affected by variety and nutrient management. The experiment comprised three aromatic fine rice varieties viz. BRRI dhan34, BRRI dhan37 and BRRI dhan38

and eight nutrient managements. Results revealed that the highest number of effective tillers hill<sup>-1</sup> (10.02) was recorded in BRRI dhan34.

Jisan *et al.* (2014) carried out and experiment at Bangladesh Agricultural University, Mymensingh with a view to examine the yield performance of some transplant *Aman* rice varieties. The experiment consisted of four varieties viz. BRRI dhan49, BRRI dhan52, BRRI dhan56, BRRI dhan57 and four levels of N. Among the varieties, BRRI dhan52 produced the highest number of effective tillers hill<sup>-1</sup> (11.28), while the lowest were produced by BRRI dhan57.

A field experiment was conducted by Khalifa (2009) at the experimental farm of Rice research and training centre (RRTC), Sakha, kafr-El sheikh governorate, Egypt for physiological evaluation of some hybrid rice varieties under different sowing dates. Four hybrid rice H<sub>1</sub>, H<sub>2</sub>, GZ 6522 and GZ 6903 was evaluated at six different sowing dates. Results indicated that H<sub>1</sub> hybrid rice variety surpassed other varieties in consideration of effective and total tillers hill<sup>-1</sup>.

Masum *et al.* (2008) stated that number of total tillers hill<sup>-1</sup> was significantly influenced by cultivars at all crop growth stages. Nizersail was achieved maximum (25.63) tiller at 45 DAT, whereas BRRI dhan44 gave the maximum tillers (18.92) around panicle initiation stage at 60 DAT from.

Murthy *et al.* (2004) conducted an experiment with six varieties of rice genotypes Mangala, Madhu, J-13, Sattari, CR 666-16 and Mukti, and observed that Mukti gave the highest tillers hill<sup>-1</sup> compared to the others. Song *et al.* (2004) found that hybrids produced a significantly higher number of tillers than their parental species and Minghui-63 had the least number of tillers.

Bhowmick and Nayak (2000) conducted an experiment with two hybrids (CNHR2 and CNHR3) and two high yielding varieties (IR36 and IR64) of rice and five levels of nitrogenous fertilizers. They observed that CNHR2 produced more number of productive tillers (413.4/m<sup>2</sup>) than other tested varieties.

#### **2.2.3 Dry matter content of different rice varieties**

Sumon *et al.* (2018) conducted a study to evaluate the growth, yield and proximate composition of aromatic rice varieties in Aman season at the research farm of Sher-e-Bangla Agricultural University, Dhaka, Bangladesh with three aromatic rice varieties in main plots and six fertilizer levels in subplots. From the findings they sated that 'Raniselute' variety produced the highest dry matter weight hill<sup>-1</sup> compared to the other rice varieties.

Sarkar *et al.* (2016) carried out an experiment to evaluate the performance of five hybrid rice varieties namely Shakti 2, Suborna 8, Tia, Aloron and BRRI hybrid dhan 2 in *Aman* season with an inbred BRRI dhan33 as checked. The result showed that the hybrid varieties exhibited superiority in respect of total dry matter (TMD) hill<sup>-1</sup> and the highest TDM hill<sup>-1</sup> (84.0 g) was observed Tia and lowest TDM hill<sup>-1</sup> (70.10 g) was observed in BRRI dhan33.

Field experiments were conducted by Haque *et al.* (2015) including two popular indica hybrids (BRRI hybrid dhan2 and Heera2) and one elite inbred (BRRI dhan45) rice varieties. Both hybrids accumulated higher amount of biomass before heading and exhibited greater remobilization of assimilates to the grain in early plantings compared to the inbred variety.

In order to evaluate the response to planting date in rice hybrids line dry method of working, was carried out by Shaloie *et al.* (2014) at the Agricultural Research Station, Agriculture and Natural Resources Research Center of Khuzestan Shavuor. Hybrid rice Hb2 and Hb1 was used in the sub plots. Results showed traits was significantly affected in terms of dry matter and mentioned trait was more in hybrid Hb<sub>2</sub> than Hb<sub>1</sub>.

Xie *et al.* (2007) found that Shanyou-63 variety gave the higher yield (12 t ha<sup>-1</sup>) compared to Xieyou46 variety (10 t ha<sup>-1</sup>). Masum *et al.* (2008) found that total dry matter production differed due to varieties. Total dry matter of BRRI dhan44 Nizershail significantly varied at different sampling dates.

Amin *et al.* (2006) conducted a field experiment to find out the influence of variable doses of N fertilizer on growth, tillering and yield of three traditional rice varieties (*viz.* Jharapajam, Lalmota, Bansful Chikon) was compared with that of a modern rice variety (*viz.* KK-4) and reported that traditional varieties accumulated higher amount of vegetative dry matter content in different growth stages than the modern variety.

Amin *et al.* (2006) conducted a field experiment to find out the influence of variable doses of N fertilizer on growth, tillering and yield of three traditional rice varieties (Jharapajam, Lalmota, Bansful Chikon) was compared with that of a modern variety (KK-4). The findings of the study revealed that traditional varieties accumulated higher amount of vegetative dry matter content than the modern rice variety.

Mandavi *et al.* (2004) carried out an experiment to study on the morphological and physiological indicators of rice genotypes, a field experiment was conducted at the Rice Research Institute of Iran. In that study, Onda had the greater total dry matter (TDM) among other genotypes (this genotype also had the highest grain yield). Higher TDM was obtained from improved genotype than traditional genotypes (1445 and 1626 GDD, respectively). At flowering the dry matter weight was higher for Jasesh and was lower for Ramazan Ali Tarom (923.93 g m<sup>-2</sup> and 429 g m<sup>-2</sup>, respectively). So the photosynthetic potential of improved genotypes was higher as reflected by their TDM which had positive correlation with the grain yield of these varieties.

Sharma and Haloi (2001) conducted an experiment in Assam during the kharif season with 12 varieties of scented rice cultivars to assess the yield attributes and yield and observed that cv. Kunkuni Joha consistently maintained a higher rate of dry matter production in compared to the other varieties of this experiment at all the growth stages and the highest dry matter accumulation was observed in cv. Kunkuni Joha at the panicle initiation stage.

#### 2.2.4 Yield attributes of different rice varieties

Sumon *et al.* (2018) conducted a study to evaluate the growth, yield and proximate composition of aromatic rice varieties in Aman season at the research farm of Sher-e-Bangla Agricultural University, Dhaka, Bangladesh with three aromatic rice varieties and six fertilizer levels. From the findings they sated that 'BRRI dhan34' produced the highest panicle length (27.93 cm), number of filled grains panicle<sup>-1</sup> (192.5), 1,000-grain weight (17.22 g) and grain yield (2.26 t ha<sup>-1</sup>).

Sarkar *et al.* (2016) carried out an experiment to evaluate the performance of five hybrid rice varieties namely Shakti 2, Suborna 8, Tia, Aloron and BRRI hybrid dhan2 in *Aman* season with an inbred BRRI dhan33 as checked and these hybrid varieties also showed higher 1000-grain over the inbred.

Dou *et al.* (2016) carried out an experiment with the objective to determine the effects of water regime/soil condition, cultivar ('Cocodrie' and 'Rondo'), and soil texture on rice grain yield, yield components and water productivity using a greenhouse trial. The spikelet number of Cocodrie was 29% greater than that of Rondo, indicating that rice cultivar had greater effect on spikelet number.

An experiment was conducted by Hosain *et al.* (2014) at the research farm of Sher-e-Bangla Agricultural University (SAU), Dhaka during *Aus* season to observe the effect of transplanting dates on the yield and yield attributes of exotic hybrid rice varieties. The experiment comprised of three rice varieties (two hybrids-Heera2, Aloron and one inbred- BRRI dhan48). Hybrid varieties Heera2 (3.03 t ha<sup>-1</sup>) and Aloron (2.77 t ha<sup>-1</sup>) gave the higher spikelet sterility.

Sarkar *et al.* (2014) conducted an experiment at Bangladesh Agricultural University, Mymensingh, to study the yield and quality of aromatic fine rice as affected by variety and nutrient management. The experiment comprised three aromatic fine rice varieties viz. BRRI dhan34, BRRI dhan37 and BRRI dhan38 and eight nutrient managements. Results revealed that the number of grains

panicle<sup>-1</sup> (152.3), panicle length (22.71 cm) and 1000-grain weight (15.55 g) were recorded in BRRI dhan34.

Haque and Biswash (2014) experimented with five varieties of hybrid rice which was collected from different private seed companies and one hybrid and two checks from Bangladesh Rice Research Institute (BRRI). Varieties were Sonarbangla-1, Jagoron, Hira, Aloron, Richer, BRRI hybrid dhan1 and two checks were BRRI dhan28 and BRRI dhan29. In panicle length status, Richer showed the best performance (27.7 cm) while BRRI dhan28 showed the least performance (26 cm). Number of filled grains panicle<sup>-1</sup> was the highest for BRRI dhan29 (163.3), whereas, Jagoron only 118. Number of total grains was highest in BRRI dhan29 (201.7) and for Jagoron it was only 133.7. On the other hand, for 1000-grain weight, Aloron was the best than other hybrids.

Bhuiyan *et al.* (2014) conducted an experiment with aimed to determine the adaptability and performance of different hybrid rice varieties and to identify the best hybrid rice variety in terms of yield and recommend it to rice farmers. Based on the findings of the study, the different hybrid rice varieties evaluated had significant effects on number of filled and unfilled grains, length of panicle and yield. RGBU010A × SL8R is therefore recommended as planting material among hybrid rice varieties because it produced longer panicles and heavy seeds. In the absence of this variety, RGBU02A × SL8R, RGBU003A × SL8R and RGBU0132A × SL8R may also be used as planting material.

In order to evaluate the response to planting date in rice hybrids Line dry method of working, was carried out by Shaloie *et al.* (2014) at the Agricultural Research Station, Agriculture and Natural Resources Research Center of Khuzestan Shavuor. Hybrid rice Hb2 and Hb1 was used in the sub plots. Results showed traits was significantly affected in terms of panicle length, fertility percentage, and mentioned traits was more in hybrid Hb<sub>2</sub> than Hb<sub>1</sub>. Jisan *et al.* (2014) carried out and experiment at Bangladesh Agricultural University, Mymensingh with a view to examine the yield performance of some transplant *Aman* rice varieties as influenced by different levels of nitrogen. The experiment consisted of four varieties viz. BRRI dhan49, BRRI dhan52, BRRI dhan56, BRRI dhan57 and four levels of N. Among the varieties, BRRI dhan52 produced the grains panicle<sup>-1</sup> (121.5) and 1000-grain weight (23.65 g), whereas the lowest values of these parameters was produced by BRRI dhan57.

Forty five aromatic rice genotypes were evaluated by Fatema *et al.* (2011) to assess the genetic variability and diversity on the basis of nine characters. Significant variations were observed among the genotypes for all the characters. Thousand grain weight have been found to contribute maximum towards genetic diversity in 45 genotypes of aromatic rice.

Two field experiments was conducted by Salem *et al.* (2011) at the Rice Research and Training Center (RRTC), Sakha, Kafr-El Sheikh Governorate, Egypt during summer seasons to study the effect of nitrogen fertilizer and seedling age on Giza 178, H1 and Sakha 101. The results indicated that Sakha 101 variety surpassed than other varieties in terms of 1000 seeds weight.

Islam *et al.* (2010) studied yield potential of 16 rice genotypes including 12 hybrids, 3 inbreds and 1 New Plant Type (NPT) at the International Rice Research Institute (IRRI) farm under optimum crop management to achieve maximum attainable yield during the wet season (WS) of 2004 and dry season (DS) of 2005. Yield and yield components was determined at maturity. Hybrid produced higher spikelets panicle<sup>-1</sup> and 1000-grain weight than inbred rice. Spikelet filling percent was higher in inbred than hybrid rice. The NPT rice genotype had the lowest spikelet filling percent, but the highest 1000-grain weight across the season.

A field experiment was conducted by Khalifa (2009) at the experimental farm of Rice research and training centre (RRTC), Sakha, kafr-El sheikh governorate, Egypt rice season for physiological evaluation of some hybrid rice varieties under

different sowing dates. Four hybrid rice  $H_1$ ,  $H_2$ , GZ 6522 and GZ 6903 was evaluated at six different sowing dates. Results indicated that  $H_1$  hybrid rice variety surpassed other varieties for studied characters except for number of days to panicle initiation and heading date.

Islam *et al.* (2009) conducted pot experiments during T. *Aman* season in net house at Bangladesh Rice Research Institute (BRRI). Hybrid variety Sonarbangla-1 and inbred modern variety BRRI dhan31 was used in both the seasons. BRRI dhan31 had higher panicles plant<sup>-1</sup> than Sonarbangla-1, but Sonarbangla-1 had higher number of grains panicle<sup>-1</sup>, 1000-grain weight.

Wang *et al.* (2006) studied the effects of plant density and row spacing (equal row spacing and one seedling hill<sup>-1</sup>, equal row spacing and 3 seedlings hill<sup>-1</sup>, wide-narrow row spacing and one seedling hill<sup>-1</sup>, and wide-narrow row spacing and 3 seedlings hill<sup>-1</sup> on the yield and yield components of hybrids and conventional cultivars of rice. Compared with conventional cultivars, the hybrids had larger panicles, highest total grains, resulting in an average yield increase of 7.27%.

Chaturvedi *et al.* (2004) evaluated newly released commercial rice hybrids (DRRH 1, PHB 71, Pro-Agro 6201, KHR 2, ADTHR 1, UPHR 1010 and Pant Sankar Dhan 1) and two high yielding varieties as checks (Pant Dhan 4 and Pant Dhan 12) for their agronomic and morpho-physiological traits in a field experiment. Hybrids although could not excel the best HYV owing to high percentage of spikelet sterility but they showed potential for higher yield as these produced large sink (higher number of spikelets m<sup>-2</sup>).

Guilani *et al.* (2003) carried out an experiment on crop yield and yield components of rice cultivars (Anboori, Champa and LD183) in Khusestan, Iran. They observed that grain number panicle<sup>-1</sup> was not significantly different among cultivars. The highest grain number panicle<sup>-1</sup> was obtained with Anboori. Grain fertility percentages were different among cultivars. Among cultivars, LD183 had the highest grain weight.

#### 2.2.5 Yield of different rice varieties

Sumon *et al.* (2018) conducted a study to evaluate the growth, yield and proximate composition of aromatic rice varieties in Aman season at the research farm of Sher-e-Bangla Agricultural University, Dhaka, Bangladesh with three aromatic rice varieties and six fertilizer levels. From the findings they sated that 'Raniselute' variety produced the highest straw yield (7.81 t ha<sup>-1</sup>), biological yield (9.05 t ha<sup>-1</sup>) and 'BRRI dhan34' gave the maximum grain yield (2.26 t ha<sup>-1</sup>).

Chowdhury *et al.* (2016) conducted an experiment was at Bangladesh Agricultural University, Mymensingh with a view to finding out the effect of variety and level of nitrogen on the yield performance of fine aromatic rice. The experiment consisted of three varieties viz. Kalizira, Binadhan-13 and BRRI dhan34, and six levels of nitrogen. The highest grain yield (3.33 t ha<sup>-1</sup>) was obtained from Binadhan-13 followed by BRRI dhan34 (3.16 t ha<sup>-1</sup>) and the lowest grain yield was found in Kalizira (2.11 t ha<sup>-1</sup>).

Yield test of 41 entries, 32 new hybrids, 8 male parents restore lines and 1 inbred variety, was conducted by Huang and Yan (2016) on the farm of University of Arkansas at Pine Bluff (UAPB). Results showed that the yields of 7 hybrids were 25.7%-30.7% higher than check Francis. Hybrid 28s/BP23R had the highest yield, 10846.6 kg/hectare and over check by 30.7%. The yield of hybrid 28s/PB-24, was 10628.9 kg/hectare and over check by 28.1%. The yields of hybrid 28s/PB-22 and 33A/PB24 were 10549.8 and 10539.8 kg/hectare and over check by 27.1% and 27.0%, respectively.

Sarkar *et al.* (2016) carried out an experiment to evaluate the performance of five hybrid rice varieties namely Shakti 2, Suborna 8, Tia, Aloron and BRRI hybrid dhan 2 in *Aman* season with an inbred BRRI dhan33 as checked. The highest grain yield was achieved from Tia (7.82 t ha<sup>-1</sup>), which was closely followed by Shakti 2 (7.65 t ha<sup>-1</sup>). These two hybrid varieties produced 24.0% higher yield over the inbred BRRI dhan33.

A study was conducted by Mandira *et al.* (2016) in South Tripura district of Tripura for three consecutive kharif seasons to evaluate the performance of rice variety gomati at farmers field under rainfed conditions. The gomati variety of rice was found superior over farmers' existing practices with local varieties. Rice variety gomati with improved production technologies followed in FLDs, increased mean grain yield by 41.62% over farmers' existing practices with only Rs. 1817 ha<sup>-1</sup> extra expenditure on inputs.

A study was design by Wagan *et al.* (2015) to compare the economic performance of hybrid and conventional rice production and reported that total costs per hectare of hybrid rice was 148992.23 Rs per hectare which was more then conventional rice was 140661.68 Rs ha<sup>-1</sup>. On an average higher yield (196.14 monds ha<sup>-1</sup>) was obtained from hybrid rice while conventional rice yield (140.14 monds ha<sup>-1</sup>) was less then hybrid rice. There was 16.64 percent increase in hybrid rice yield comparing with conventional rice which gives additional income to poor farmers.

Field experiments were conducted by Haque *et al.* (2015) including two popular indica hybrids (BRRI hybrid dhan2 and Heera2) and one elite inbred (BRRI dhan45) rice varieties. Both hybrid varieties out yielded the inbred. However, the hybrids and inbred varieties exhibited statistically identical yield in late planting. Results suggest that greater remobilization of shoot reserves to the grain rendered higher yield of hybrid rice varieties.

Sarkar *et al.* (2014) conducted an experiment at Bangladesh Agricultural University, Mymensingh, to study the yield and quality of aromatic fine rice as affected by variety and nutrient management. The experiment comprised three aromatic fine rice varieties viz. BRRI dhan34, BRRI dhan37 and BRRI dhan38 and eight nutrient managements. Results revealed that the highest grain yield (3.71 t ha<sup>-1</sup>) were recorded in BRRI dhan34.

Kanfany *et al.* (2014) conducted an experiment by at the Africa Rice Sahel Regional Station during two wet seasons with the aim of assessing the performances of introduced hybrid cultivars along with an inbred check cultivar under low input fertilizer levels. There were significant cultivar effects for all traits. The grain yield of rice hybrids (bred by the International Rice Research Institute) was not significantly higher than that of the check cultivar widely grown in Senegal.

An experiment was conducted by Hosain *et al.* (2014) at the research farm of Sher-e-Bangla Agricultural University (SAU), Dhaka during *Aus* season (March to July 2010) to observe the effect of transplanting dates on the yield and yield attributes of exotic hybrid rice varieties. The experiment comprised of three rice varieties (two hybrids-Heera2, Aloron and one inbred- BRRI dhan48). BRRI dhan48 produced the highest grain yield (3.51 t ha<sup>-1</sup>).

Jisan *et al.* (2014) carried out and experiment at, Bangladesh Agricultural University, Mymensingh with a view to examine the yield performance of some transplant *Aman* rice varieties as influenced by different levels of nitrogen. The experiment consisted of four varieties viz. BRRI dhan49, BRRI dhan52, BRRI dhan56, BRRI dhan57 and four levels of N. Data revealed that highest grain yield (5.69 t ha<sup>-1</sup>) was obtained from BRRI dhan52 followed by BRRI dhan49 (5.15 t ha<sup>-1</sup>) and the lowest one (4.25 t ha<sup>-1</sup>) was obtained from BRRI dhan57.

Bhuiyan *et al.* (2014) conducted an experiment with aimed to determine the adaptability and performance of different hybrid rice varieties and to identify the best hybrid rice variety in terms of yield and recommend it to rice farmers. Findings revealed that different hybrid rice varieties had significant effects on yield. RGBU010A  $\times$  SL8R is therefore recommended as planting material among hybrid rice varieties because it produced favorable yield.

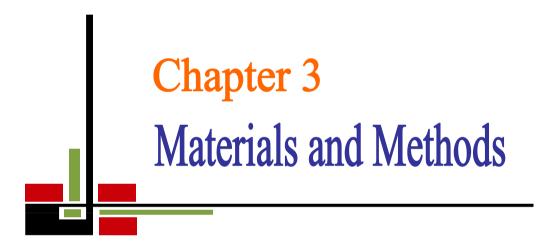
Haque and Biswash (2014) experimented with five varieties of hybrid rice which was collected from different private seed companies and one hybrid and two checks from Bangladesh Rice Research Institute (BRRI). Varieties were Sonarbangla-1, Jagoron, Hira, Aloron, Richer, BRRI hybrid dhan1 and two checks were BRRI dhan28 and BRRI dhan29. In case of biological yield (g), BRRI dhan29 showed highest yield (49.6 g) and Hira only 18 g.

An experiment was carried out by Alam *et al.* (2012) at Agronomy Field Laboratory, Department of Agronomy and Agricultural Extension, University of Rajshahi to study the effect of variety, spacing and number of seedlings hill<sup>-1</sup> on the yield potentials of transplant *Aman* rice. The experiment consisted of three high yielding varieties viz. BRRI dhan32, BRRI dhan33 and BR11, four levels of spacing and four levels of number of seedlings hill<sup>-1</sup>. Variety had significant effects on almost all the yield component characters and yield. Variety BR11 produced the highest grain yield (5.92 t ha<sup>-1</sup>).

Samonte *et al.* (2011) reported that the two elite lines recommended for release are high yielding in Texas. RU0703190 is also very early maturing conventional long grain rice. The high yield potential of these new releases will impact grain production of rice farmers and their income.

Roy (2006) screened and evaluated several *indica/japonica* (I/J) lines was by for higher grain yield in the *Boro* season. The highest grain yield of 9.2 t ha<sup>-1</sup> was obtained from selected I/J line IR58565-2B-12-2-2, which was equal to that of indica hybrid CNHR3 and significantly higher than that of modern variety IR36.

Above cited reviews revealed that application Zn and different rice variety significantly influences the growth, yield attributes and as well as yield of rice. The literature revealed that the effects of Zn on rice and comparative study of different aromatic rice variety have not been studied well and have no definite conclusion in this aspects for the production of aromatic rice in the agro climatic condition of Bangladesh.



#### **CHAPTER III**

#### MATERIALS AND METHODS

The experiment was conducted to find out the influence of zinc on yield and quality of aromatic rice. The details of the materials and methods i.e. experimental period, location, soil and climatic condition of the experimental site, experimental treatment and design, growing of crops, data collection and analysis procedure that followed for the conduction of this experiment has been presented below under the following headings and sub-headings:

#### 3.1 Description of the experimental site

#### **3.1.1 Experimental period**

The experiment was conducted during the period of June to December 2017.

#### **3.1.2 Experimental location**

The present experiment was conducted in the experimental field of Sher-e-Bangla Agricultural University, Sher-e-Bangla Nagar, Dhaka. The location of the site is 23<sup>0</sup>74<sup>/</sup>N latitude and 90<sup>0</sup>35<sup>/</sup>E longitude with an elevation of 8.2 meter from sea level. Experimental location presented in Appendix I.

#### **3.1.3 Climatic condition**

The geographical location of the experimental site was under the subtropical climate and its climatic conditions is characterized by three distinct seasons, namely winter season from the month of November to February, the pre-monsoon period or hot season from the month of March to April and monsoon period from the month of May to October (Edris *et al.*, 1979). During the experimental period the maximum temperature (36.8°C), highest relative humidity (87%) and highest rainfall (573 mm) was recorded for the month of July, 2017, whereas the minimum temperature (22.6°C), minimum relative humidity (74%) and no rainfall was recorded for the month of December, 2017. Details of the meteorological data of air temperature, relative humidity, rainfall and sunshine hour during study period has been presented in Appendix II.

#### 3.1.4 Soil characteristics

The soil of the experimental field belonged to "The Modhupur Tract", AEZ-28 (FAO, 1988). Top soil was Silty Clay in texture, olive-gray with common fine to medium distinct dark yellowish brown mottles. The experimental area having available irrigation and drainage system and situated above flood level. The soil having a texture of sandy loam organic matter 1.15% and composed of 26% sand, 43% silt and 31% clay. Details morphological, physical and chemical properties of the experimental field soil are presented in Appendix III.

#### 3.2 Experimental details

#### 3.2.1 Planting material

Aromatic rice cultivars Dulhabhog, Chinigura, Khoisanne and Chiniatab were used as the test crops in this experiment.

#### 3.2.2 Treatment of the experiment

The experiment consisted of two factors:

Factor A: Levels of Zn (4 levels) as

- i. Zn<sub>1</sub>: 2.5 kg Zn ha<sup>-1</sup> (Receommended Dose)
- ii. Zn<sub>2</sub>: 3.0 kg Zn ha<sup>-1</sup>
- iii. Zn<sub>3</sub>: 3.5 kg Zn ha<sup>-1</sup>
- iv. Zn<sub>4</sub>: 4.0 kg Zn ha<sup>-1</sup>

Factor B: Aromatic rice variety (4 varieties) as

- i V<sub>1</sub>: Dulhabhog
- ii. V<sub>2</sub>: Chinigura
- iii. V<sub>3</sub>: Khoisanne
- iv. V<sub>4</sub>: Chiniatab

There were total 16 (4×4) combination as a whole viz.,  $Zn_1V_1$ ,  $Zn_1V_2$ ,  $Zn_1V_3$ ,  $Zn_1V_4$ ,  $Zn_2V_1$ ,  $Zn_2V_2$ ,  $Zn_2V_3$ ,  $Zn_2V_4$ ,  $Zn_3V_1$ ,  $Zn_3V_2$ ,  $Zn_3V_3$ ,  $Zn_3V_4$ ,  $Zn_4V_1$ ,  $Zn_4V_2$ ,  $Zn_4V_3$  and  $Zn_4V_4$ .

#### 3.2.3 Experimental design and layout

The two factors experiment was laid out in split-plot design with three replications. An area of 443.45 m<sup>2</sup> (24.5 m  $\times$  18.1 m) was divided into 3 blocks. The four levels of Zn were assigned in the main plot and 4 aromatic rice varieties in the sub-plot. The size of the each unit plot was 2.0 m  $\times$  1.6 m. The space between two blocks, main and two plots and sub plots were 1.0 m, 0.75 m and 0.5 m, respectively. Each plot and sub-plot were separated by raised border. The layout of the experiment presented in Figure 1.

## 3.3 Growing of crops

## 3.3.1 Seed collection and sprouting

Seeds of different aromatic rice varieties were collected from BRRI (Bangladesh Rice Research Institute), Gazipur and local market just 20 days ahead of the sowing of seeds in seed bed. For seedlings clean seeds were immersed in water in a bucket for 24 hours. The imbibed seeds were then taken out of water and kept in gunny bags. The seeds started sprouting after 48 hours which were suitable for sowing in the seed bed in 72 hours.

## 3.3.2 Raising of seedlings

The nursery bed was prepared by puddling with repeated ploughing followed by laddering. The sprouted seeds were sown on beds as uniformly as possible at 18<sup>th</sup> June, 2017. Irrigation was gently provided to the bed when needed. No fertilizer was used in the nursery bed.

## 3.3.3 Land preparation

The plot selected for conducting the experiment was opened in the 15<sup>th</sup> June 2017 with a power tiller, and left exposed to the sun for a week. After one week the land was harrowed, ploughed and cross-ploughed several times followed by laddering to obtain good puddle condition. Weeds and stubbles were removed. The experimental plot was partitioned into unit plots in accordance with the experimental design at 23<sup>th</sup> June, 2017. Organic and inorganic manures as indicated 3.3.4 were mixed with the soil of each unit plot.



Plot size =  $2.0 \text{ m} \times 1.6 \text{ m}$ Sub-plot to Sub-plot: 0.5 mPlot to plot: 0.75 mReplication to replication: 1.0 m Factor A: Levels of Zn (4) as

i. Zn1: 2.5 kg Zn ha-1

iv. Zn4: 4.0 kg Zn ha-1

- ii. Zn<sub>2</sub>: 3.0 kg Zn ha<sup>-1</sup> iii. Zn<sub>3</sub>: 3.5 kg Zn ha<sup>-1</sup>
- Factor B: Aromatic rice variety (4) as i V<sub>1</sub>: Dulhabhog
  - ii. V<sub>2</sub>: Chinigura
  - iii. V<sub>3</sub>: Khoisanne
  - iv. V4: Chiniatab




Figure 1. Layout of the experimental plot

## **3.3.4 Fertilizers and manure application**

The fertilizers N, P, K, S, Zn and B in the form of urea, TSP, MoP, Gypsum, zinc sulphate and borax, respectively. Urea, TSP, MoP, Gypsum and borax were applied @ 80, 60, 90, 12 and 10 kg ha<sup>-1</sup> (BRRI, 2016). Vermocompost were applied @ 76.8 kg ha<sup>-1</sup> in each plot. Zn were applied as per treatment. The entire amount of Vermocompost, TSP, MoP, gypsum, zinc sulphate and borax were applied during final land preparation. Urea was applied in three equal installments as top dressing at early and maximum tillering and panicle initiation stages.

# 3.3.5 Transplanting of seedling

Seedlings were carefully uprooted from the nursery bed and transplanted on  $26^{\text{th}}$  July, 2017 in well puddled plot with spacing of  $20 \times 15$  cm. Two seedlings was transplanted in each hill. After one week of transplanting all plots were checked for any missing hill, which was filled up with extra seedlings of the same source whenever required.

# **3.3.6 Intercultural operations**

Intercultural operations were done to ensure normal growth of the crop. Plant protection measures were followed as and when necessary. The following intercultural operations were done.

# 3.3.6.1 Irrigation and drainage

In the early stages to establishment of the seedlings irrigation was provided to maintain a constant level of standing water upto 6 cm and then maintained the amount drying and wetting system throughout the entire vegetative phase. No water stress was encountered in reproductive and ripening phase. The plot was finally dried out at 15 days before harvesting.

# 3.3.6.2 Weeding

Weeding was done to keep the plots free from weeds, which ultimately ensured better growth and development of the seedlings. The weeds were uprooted carefully at 20 DAT (days after transplanting) and 40 DAT by mechanical means.

# **3.3.6.3 Insect and pest control**

Furadan were applied at 15 DAT in the plot. Leaf roller (*Chaphalocrosis medinalis*) was found and used Malathion @ 1.12 L ha<sup>-1</sup> at 25 DAT using sprayer but no diseases infection was observed in the field.

# 3.4 Harvesting, threshing and cleaning

The crop was harvested at full maturity based on variety when 80-90% of the grains were turned into straw color. The harvested crop was bundled separately, properly tagged and brought to threshing floor. The grains were dried, cleaned and weighed for individual plot. The weight was adjusted to 12% moisture content. Yields of rice grain and straw were recorded from each plot.

# 3.5 Data recording

# 3.5.1 Plant height

The height of plant was measured in centimeter (cm) from the ground level to the tip of the plant at 20, 40, 60, 80 DAT and at harvest. Data were recorded as the average of 5 plants selected at random from the inner rows of each plot.

# 3.5.2 Number of tillers hill<sup>-1</sup>

Number of tillers hill<sup>1</sup> was recorded at 20, 40, 60, 80 DAT and at harvest as the average of randomly selected 5 plants from the inner rows of each plot.

# 3.5.3 Chlorophyll content in flag leaf

Flag leaves were sampled from 5 plants at flowering stage and a segment of 20 mg from middle portion of flag leaf was used for chlorophyll content estimation on fresh weight basis extracting with 80% acetone and for that double beam spectrophotometer (Model: U-2001, Hitachi, Japan) were used according to Witham *et al.* (1986).

# 3.5.4 Effective tillers hill<sup>-1</sup>

The total number of effective tillers hill<sup>-1</sup> was counted as the number of panicle bearing tillers during harvesting. Data on effective tillers hill<sup>-1</sup> were counted from 5 selected hills and average value was recorded.

## 3.5.5 Non-effective tillers hill<sup>-1</sup>

The total number of non-effective tillers hill<sup>-1</sup> was counted as the number of nonpanicle bearing tillers during harvesting. Data on non-effective tillers hill<sup>-1</sup> were counted from 5 selected hills and average value was recorded.

# 3.5.6 Panicle length

The length of panicle was measured with a meter scale from 5 selected panicle and the average length was recorded as per panicle in cm.

# 3.5.7 Filled grains panicle<sup>-1</sup>

The total numbers of filled grains were collected randomly from selected 5 panicle of a plot on the basis of grain in the spikelet and then average numbers of filled grains panicle<sup>-1</sup> was recorded.

# 3.5.8 Unfilled grains panicle<sup>-1</sup>

The total numbers of unfilled grains was collected randomly from selected 5 plants of a plot on the basis of not grain in the spikelet and then average numbers of unfilled grains panicle<sup>-1</sup> was recorded.

# 3.5.9 Total grains panicle<sup>-1</sup>

The total numbers of grains was calculated by adding filled and unfilled grain selected 5 plants of a plot and average numbers of grains panicle<sup>-1</sup> was recorded.

# 3.5.10 Weight of 1000-grains

One thousand grains were counted randomly from the total cleaned harvested grains and then weighed in grams and recorded.

# 3.5.11 Grain yield

Grains obtained from each unit plot were sun-dried and weighed carefully. Dry weight of grains of each plot were taken and converted to ton hectare<sup>-1</sup> (t ha<sup>-1</sup>).

# 3.5.12 Straw yield

Straw obtained from each unit plot were sun-dried and weighed carefully. Dry weight of straw of each plot were taken and converted to ton hectare<sup>-1</sup> (t ha<sup>-1</sup>).

## 3.5.13 Biological yield

Grain yield and straw yield together were regarded as biological yield. The biological yield was calculated with the following formula:

Biological yield = Grain yield + Straw yield.

## 3.5.14 Harvest index

Harvest index was calculated from the grain and straw yield of rice for each plot and expressed in percentage.

 $HI = \frac{\text{Economic yield (grain weight)}}{\text{Biological yield (total dry weight)}} \times 100$ 

## 3.5.15 Length of grain rice

Ten (10) milled grain rice was selected from the bulk sample after milling of each entry were measured for their length by slide calipers.

# 3.5.16 Breadth of grain rice

Ten (10) milled grain rice was selected from the bulk sample after milling of each entry were measured for their breadth by slide calipers.

# 3.5.17 Weight of milled rice

After milling of 100 g brown rice milled rice were weighted by digital weighing machine and recorded in gram (g).

# 3.5.18 Weight of head rice

Unbroken head rice were identified after milling of 100 g brown rice of each entry and weighted by digital weighing machine and recorded in gram (g).

# 3.5.19 Weight of broken rice

Broken head rice were identified after milling of 100 g brown rice of each entry and weighted by digital weighing machine and recorded in gram (g).

## 3.5.20 Rice and husk ratio

After milling of 100 g brown rice weight of husk was taken and ratio of rick and husk was estimated.

#### 3.5.21 Protein content

The protein content of rice grains was determined by the Micro-Kjeldahl method using automated nitrogen determination system (AOAC, 1990).

#### 3.5.22 Amylose content

The amylose content of the rice samples was carried out using method by Juliano (1971). Hundred mg of the powdered rice sample was taken in a volumetric flask and added 1 ml of 95% ethanol and 9 ml of 1 NaOH then heated in boiling water bath to gelatinize starch. 5 ml of the starch extract was taken in 100 ml volumetric flask. 1 ml of 1N acetic acid and 2 ml iodide solution was added to the starch extract and the volume was made up to 100 ml. The solution was shaken and allowed to stand for 20 min. Then the absorbance was measured at 620 nm using Agilent Technologies Cary 60 UV-VIS spectrophotometer and amylose content was determined with reference to the standard curve of potato amylose and expressed in per cent basis.

#### 3.5.23 Zn content

The samples of rice grains were ground for Zn analyses with a milling machine and sieved. Thereafter, the samples were digested using a di-acid [perchloric acid (HClO<sub>4</sub>) + nitric acid (HNO<sub>3</sub>) in 3:10 ratio]. After digestion in the aliquot of samples, Zn was estimated with the help of atomic absorption spectrophotometer (Perkin Elmer; Model-A. Analyst 100) as described by Prasad *et al.* (2006).

#### **3.5.24 Proline content**

The proline content of rice grains were measured according to the method established by Bates *et al.* (1973). Grains in which the weight was almost 0.3 g, were homogenized in a 4 ml solution of 3% sulfosalicylic acid and cooled after bringing to a boil for 10 min. Samples were filtered and 2 ml of the filtrate was mixed with 3 ml ninhydrin reagent (2.5 g ninhydrin in 60 ml glacial acetic acid and 40 mL 6 M phosphoric acid) and 2 ml glacial acetic acid. For the extraction of proline, the mixture was boiled for 30 min and 4 ml toluene was added to the cooled liquid. The extract was centrifuged at 4000 rpm for 5 min, and proline absorbance was detected at 520 nm and concentration expressed as  $\mu g g^{-1}$ .

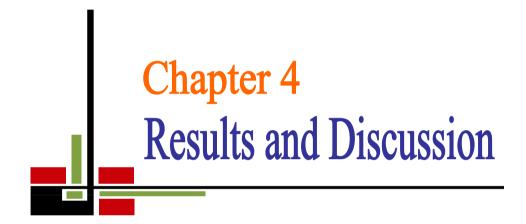
## 3.5.25 Grain-2AP content

The 2-AP content in grain was estimated using the method described by Huang et al. (2012), prior to analysis, grains were ground by mortar and pestle. Approximately 10 g grains were mixed homogeneously with 150 ml purified water into a 500 ml round-bottom flask attached to a continuous steam distillation extraction head. The mixture was boiled at 150°C in an oil pot. A 30 ml aliquot of dichloromethane was used as the extraction solvent and was added to a 500 ml round-bottom flask attached the other head of the continuous steam distillation apparatus, and this flask was boiled in a water pot at 53<sup>o</sup>C. The continuous steam distillation extraction was linked with a cold water circulation machine in order to keep temperature at 10°C. After approximately 35 min, the extraction was complete. Anhydrous sodium sulfite was added to the extract to absorb the water. The dried extract was filtered by organic needle filter and analyzed for 2-AP content by GCMS-QP 2010 Plus. High purity helium gas was used as the carrier gas at flow rate of 2 ml/min. The temperature gradient of the GC oven was as follows: 40°C (1 min), increased at 2°C min<sup>-1</sup> to 65°C and held at 65°C for 1 min, and then increased to 220°C at 10°C min<sup>-1</sup>, and held at 220°C for 10 min. The retention time of 2-AP was confirmed at 7.5 min. Each sample had three replicates, and 2-AP was expressed as  $\mu g g^{-1}$ .

Protein, amylose, zinc, proline and grain 2-AP content were measured at Bangladesh Rice Research Institute (BRRI) and Bangladesh Council of Scientific and Industrial Research (BCSIR), Dhaka.

#### **3.6 Statistical Analysis**

The data obtained for different characters were statistically analyzed to observe the significant difference among different treatments. The analysis of variance of all the recorded parameters performed using MSTAT-C software. The difference of the means value was separated by Duncan's Multiple Range Test (DMRT) at 5% level of probability (Gomez and Gomez, 1984).



#### **CHAPTER IV**

#### **RESULTS AND DISCUSSION**

The experiment was conducted to find out the influence of zinc on yield and quality of aromatic rice. The analyses of variance (ANOVA) of the data on yield attributes, yield and quality of aromatic rice are presented in Appendix IV-X. The results of this experiment have been presented and discusses with the help of different table and graphs with possible interpretations under the following headings and sub-headings:

#### 4.1 Yield attributes and yield of aromatic rice

#### 4.1.1 Plant height

Plant height of aromatic rice at 20, 40, 60 and 80 DAT (days after transplanting) and harvest showed statistically significant differences due to different levels of zinc (Table 1). At 20, 40, 60, 80 DAT and harvest, the tallest plant (50.27, 81.00, 110.59, 116.54 and 119.42 cm, respectively) was recorded from Zn<sub>4</sub> (4.0 kg Zn ha<sup>-1</sup>) which was statistically similar (49.30, 80.30, 109.30, 115.45 and 118.54 cm, respectively) to Zn<sub>3</sub> (3.5 kg Zn ha<sup>-1</sup>) and followed (46.26, 76.06, 104.98, 109.98 and 113.64 cm, respectively) by Zn<sub>2</sub> (3.0 kg Zn ha<sup>-1</sup>), whereas the shortest plant (41.97, 70.29, 97.59, 102.35 and 105.67 cm, respectively) was observed from Zn<sub>1</sub> (2.5 kg Zn ha<sup>-1</sup>). Cheema *et al.* (2006) observed that plant height showed positive correlation with the increase in ZnSO<sub>4</sub> levels from 2.5 to 10 kg ha<sup>-1</sup>.

Statistically significant variation was recorded in terms of plant height of aromatic rice at 20, 40, 60 and 80 DAT and harvest for different rice varieties (Table 1). At 20, 40, 60, 80 DAT and harvest, the tallest plant (49.44, 81.64, 110.34, 117.37 and 121.05 cm, respectively) was found from V<sub>1</sub> (Dulhabhog) which was followed (47.34, 77.67, 107.18, 110.85 and 113.78 cm, respectively) by V<sub>4</sub> (Chiniatab) and also (46.93, 76.74, 105.63, 110.04 and 113.22 cm, respectively) by V<sub>2</sub> (Chinigura), while the shortest plant (44.09, 71.61, 99.32, 106.04 and 109.22 cm, respectively) was recorded from V<sub>3</sub> (Khoisanne). Cultivars is the key component

# Table 1. Effect of supplementation of zinc and different aromatic rice varieties on plant height at different days after transplanting (DAT) and harvest

Treatments	Plant height (cm) at					
Treatments	20 DAT	40 DAT	60 DAT	80 DAT	Harvest	
Levels of Zn	Levels of Zn					
Zn <sub>1</sub>	41.97 c	70.29 c	97.59 c	102.35 c	105.67 c	
Zn <sub>2</sub>	46.26 b	76.06 b	104.98 b	109.98 b	113.64 b	
Zn <sub>3</sub>	49.30 a	80.30 a	109.30 a	115.45 a	118.54 a	
$Zn_4$	50.27 a	81.00 a	110.59 a	116.54 a	119.42 a	
SE value	0.654	0.770	1.985	1.273	1.331	
Level of significance	**	**	**	**	**	
CV(%)	4.83	3.47	6.51	3.97	4.03	
Rice varieties						
$V_1$	49.44 a	81.64 a	110.34 a	117.37 a	121.05 a	
$V_2$	46.93 a	76.74 b	105.63 a	110.04 b	113.22 b	
V <sub>3</sub>	44.09 b	71.61 c	99.32 b	106.04 b	109.22 b	
V4	47.34 a	77.67 b	107.18 a	110.85 b	113.78 b	
SE value	0.858	0.967	2.042	1.825	1.507	
Level of significance	**	**	**	**	**	
CV(%)	6.33	4.35	6.70	5.69	4.57	

In a column means having similar letter(s) are statistically similar and those having dissimilar letter(s) differ significantly as per DMRT at 0.05 level of probability

Zn <sub>1</sub> : 2.5 kg Zn ha <sup>-1</sup>	V <sub>1</sub> : Dulhabhog
Zn <sub>2</sub> : 3.0 kg Zn ha <sup>-1</sup>	V <sub>2</sub> : Chinigura
Zn <sub>3</sub> : 3.5 kg Zn ha <sup>-1</sup>	V <sub>3</sub> : Khoisanne
Zn4: 4.0 kg Zn ha <sup>-1</sup>	V <sub>4</sub> : Chiniatab

for producing plant height based on their genotypic characters and off course the prevailing environmental conditions of growing season. Sarkar *et al.* (2014) recorded the tallest plant (142.7 cm) from BRRI dhan34 compared with aromatic rice BRRI dhan37 and BRRI dhan38. Similarly different researchers recorded different size of plant in earlier for different rice cultivars (Sumon *et al.*, 2018; Haque and Biswash, 2014; Khalifa, 2009).

Combined effect of different levels of zinc and rice varieties showed significant differences on plant height of aromatic rice at 20, 40, 60 and 80 DAT and harvest (Table 2). At 20, 40, 60, 80 DAT and harvest, the tallest plant (54.77, 87.76, 120.78, 127.49 and 130.79 cm, respectively) was observed from  $Zn_4V_1$  (4.0 kg Zn ha<sup>-1</sup> and Dulhabhog) treatment combination, whereas the shortest plant (41.50, 63.35, 94.11, 100.47 and 101.13 cm, respectively) was found from  $Zn_1V_3$  (2.5 kg Zn ha<sup>-1</sup> and Khoisanne) treatment combination.

# 4.1.2 Number of tillers hill<sup>-1</sup>

Different levels of zinc varied in terms of number of tillers hill<sup>-1</sup> of aromatic rice at 20, 40, 60 and 80 DAT and harvest (Figure 2). At 20, 40, 60, 80 DAT and harvest, the highest number of tillers hill<sup>-1</sup> (4.60, 8.12, 13.65, 14.57 and 15.17, respectively) was found from Zn<sub>4</sub> which was statistically similar (4.55, 8.03, 13.38, 14.32 and 14.98, respectively) to Zn<sub>3</sub> and followed (4.37, 7.40, 12.55, 13.75 and 14.38, respectively) by Zn<sub>2</sub>, while the lowest number (4.02, 6.52, 11.57, 12.58 and 13.23, respectively) was recorded from Zn<sub>1</sub>. Cheema *et al.* (2006) observed that number of tillers hill<sup>-1</sup> showed positive correlation with the increase in ZnSO<sub>4</sub> levels from 2.5 to 10 kg ha<sup>-1</sup>.

Number of tillers hill<sup>-1</sup> of aromatic rice at 20, 40, 60 and 80 DAT and harvest showed statistically significant differences in terms of for different rice varieties (Figure 3). At 20, 40, 60, 80 DAT and harvest, the highest number of tillers hill<sup>-1</sup> (4.58, 7.85, 13.68, 14.98 and 15.87, respectively) was observed from V<sub>1</sub> which was followed (4.48, 7.60, 13.13, 13.87 and 14.78, respectively) by V<sub>4</sub> and also (4.37, 7.53, 13.00, 14.07 and 14.43, respectively) by V<sub>2</sub>, whereas the lowest

Treatmonte	Plant height (cm) at				
Treatments	20 DAT	40 DAT	60 DAT	80 DAT	Harvest
$Zn_1V_1$	41.81 fg	73.94 de	96.79 ef	100.64 e	105.97 de
$Zn_1V_2$	42.08 fg	69.73 e	95.21 ef	100.51 e	104.50 de
$Zn_1V_3$	41.50 g	63.35 f	94.11 f	100.47 e	101.13 e
$Zn_1V_4$	42.49 e-g	74.14 de	104.25 c-f	107.77 de	111.09 с-е
Zn <sub>2</sub> V <sub>1</sub>	47.49 c-f	79.02 cd	105.46 b-f	115.07 b-d	119.06 bc
Zn <sub>2</sub> V <sub>2</sub>	45.16 d-g	77.86 cd	104.12 c-f	107.39 de	111.05 с-е
$Zn_2V_3$	46.93 c-g	69.83 e	108.88 a-e	115.19 b-d	120.52 bc
$Zn_2V_4$	45.47 d-g	77.54 cd	101.48 d-f	102.27 e	103.93 de
$Zn_3V_1$	53.68 ab	85.82 ab	118.32 ab	126.30 ab	128.39 ab
$Zn_3V_2$	48.23 b-e	75.77 de	107.36 a-f	110.87 с-е	113.30 cd
Zn <sub>3</sub> V <sub>3</sub>	43.49 e-g	79.15 cd	99.38 d-f	108.04 de	111.80 cd
$Zn_3V_4$	51.78 а-с	80.46 b-d	112.15 a-d	116.57 a-d	120.67 bc
$Zn_4V_1$	54.77 a	87.76 a	120.78 a	127.49 a	130.79 a
$Zn_4V_2$	52.27 а-с	83.60 a-c	115.83 а-с	121.40 a-c	124.03 ab
Zn <sub>4</sub> V <sub>3</sub>	44.44 d-g	74.12 de	94.90 f	100.45 e	103.42 de
Zn <sub>4</sub> V <sub>4</sub>	49.61 a-d	78.54 cd	110.85 a-d	116.81 a-d	119.45 bc
SE value	1.717	1.934	4.084	3.649	3.014
Level of significance	*	*	*	**	**
CV(%)	6.33	4.35	6.70	5.69	4.57

Table 2. Combined effect of supplementation of zinc and different aromaticrice varieties on plant height at different days after transplanting(DAT) and harvest

Zn <sub>1</sub> : 2.5 kg Zn ha <sup>-1</sup>	V <sub>1</sub> : Dulhabhog
Zn <sub>2</sub> : 3.0 kg Zn ha <sup>-1</sup>	V <sub>2</sub> : Chinigura
Zn <sub>3</sub> : 3.5 kg Zn ha <sup>-1</sup>	V <sub>3</sub> : Khoisanne
Zn <sub>4</sub> : 4.0 kg Zn ha <sup>-1</sup>	V <sub>4</sub> : Chiniatab

\* = Significant at 5% level and

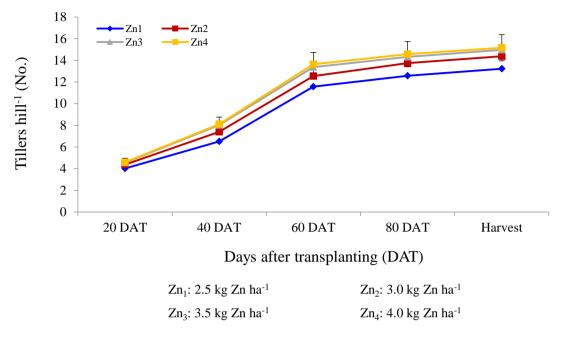


Figure 2. Effect of different levels of Zn on tillers hill<sup>-1</sup> of aromatic rice. (Vertical bars represent SE value at 5% level of probability)

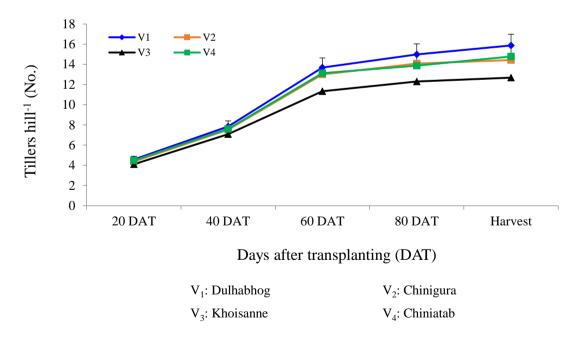


Figure 3. Effect of different variety on tillers hill<sup>-1</sup> of aromatic rice. (Vertical bars represent SE value at 5% level of probability)

number (4.10, 7.08, 11.33, 12.30 and 12.68, respectively) was found from V<sub>3</sub>. Masum *et al.* (2008) reported maximum (25.63) tiller at 45 DAT, then with advancement to age it declined up to maturity, whereas, in the case of BRRI dhan44, maximum (18.92) tiller production was observed around panicle initiation stage at 60 DAT. Khalifa (2009) reported that modern rice variety surpassed other varieties in case of tillers hill<sup>-1</sup>. Sumon *et al.* (2018) sated that 'BRRI dhan34' gave the maximum number of effective tillers hill<sup>-1</sup> (12.74).

Statistically significant variation was recorded due to the combined effect of different levels of zinc and rice varieties in terms of number of tillers hill<sup>-1</sup> of aromatic rice at 20, 40, 60 and 80 DAT and harvest (Table 3). At 20, 40, 60, 80 DAT and harvest, the highest number of tillers hill<sup>-1</sup> (5.00, 8.60, 15.13, 16.53 and 17.33, respectively) was recorded from  $Zn_4V_1$  treatment combination, while the lowest number (3.67, 6.13, 11.07, 11.80 and 12.13, respectively) was observed from  $Zn_1V_3$  treatment combination.

## 4.1.3 Chlorophyll content in flag leaf

Statistically significant variation was recorded in terms of chlorophyll content in flag leaf of aromatic rice due to different levels of zinc (Table 4). The highest chlorophyll content in flag leaf (42.22 mg g<sup>-1</sup>) was found from Zn<sub>4</sub> which was statistically similar (41.77 mg g<sup>-1</sup>) to Zn<sub>3</sub> and followed (41.06 mg g<sup>-1</sup>) by Zn<sub>2</sub> and the lowest (39.33 mg g<sup>-1</sup>) was recorded from Zn<sub>1</sub>.

Chlorophyll content in flag leaf showed statistically significant variation due to different rice varieties (Table 4). The highest chlorophyll content in flag leaf (42.54 mg g<sup>-1</sup>) was observed from V<sub>1</sub> which was statistically similar (41.60 mg g<sup>-1</sup> and 40.84 mg g<sup>-1</sup>) to V<sub>2</sub> and V<sub>4</sub>, while the lowest (39.40 mg g<sup>-1</sup>) from V<sub>3</sub>.

Combined effect of different levels of zinc and rice varieties showed significant differences on chlorophyll content in flag leaf (Table 5). The highest chlorophyll content in flag leaf (47.30 mg g<sup>-1</sup>) was found from  $Zn_3V_1$  treatment combination and the lowest (35.88 mg g<sup>-1</sup>) was recorded from  $Zn_1V_3$  treatment combination.

Treatments	Tillers hill <sup>-1</sup> (No.) at				
	20 DAT	40 DAT	60 DAT	80 DAT	Harvest
$Zn_1V_1$	4.27 de	6.87 ef	11.73 e-g	13.67 d-f	14.53 d-f
$Zn_1V_2$	3.73 f	6.20 f	11.60 e-g	12.13 h	12.67 gh
$Zn_1V_3$	3.67 f	6.13 f	11.07 g	11.80 h	12.13 h
$Zn_1V_4$	4.40 b-е	6.87 ef	11.87 e-g	12.73 f-h	13.60 fg
$Zn_2V_1$	4.33 с-е	7.47 с-е	13.07 с-е	14.00 с-е	14.73 c-f
$Zn_2V_2$	4.47 b-е	7.53 b-е	12.60 d-f	14.33 с-е	14.60 d-f
$Zn_2V_3$	4.13 e	7.07 d-f	11.87 e-g	13.33 e-g	13.87 e-g
$Zn_2V_4$	4.53 b-e	7.53 b-е	12.67 d-f	13.33 e-g	14.33 d-f
$Zn_3V_1$	4.73 a-c	8.47 ab	14.80 ab	15.73 ab	16.87 ab
$Zn_3V_2$	4.53 b-е	7.93 a-d	13.40 b-d	14.67 b-d	15.00 с-е
$Zn_3V_3$	4.33 с-е	7.53 b-е	11.07 g	11.73 h	12.07 h
$Zn_3V_4$	4.60 a-d	8.20 a-c	14.27 a-c	15.13 bc	16.00 bc
$Zn_4V_1$	5.00 a	8.60 a	15.13 a	16.53 a	17.33 a
$Zn_4V_2$	4.80 ab	8.47 ab	14.40 a-c	15.13 bc	15.47 cd
Zn <sub>4</sub> V <sub>3</sub>	4.20 de	7.60 b-е	11.33 fg	12.33 gh	12.67 gh
Zn <sub>4</sub> V <sub>4</sub>	4.40 b-e	7.80 а-е	13.73 a-d	14.27 с-е	15.20 cd
SE value	0.136	0.293	0.453	0.365	0.396
Level of significance	*	**	*	**	**
CV(%)	5.38	6.75	6.14	4.58	4.75

Table 3. Combined effect of supplementation of zinc and different aromatic rice varieties on number of tillers hill<sup>-1</sup> at different days after transplanting (DAT) and harvest

Zn <sub>1</sub> : 2.5 kg Zn ha <sup>-1</sup>	V <sub>1</sub> : Dulhabhog
Zn <sub>2</sub> : 3.0 kg Zn ha <sup>-1</sup>	V <sub>2</sub> : Chinigura
Zn <sub>3</sub> : 3.5 kg Zn ha <sup>-1</sup>	V <sub>3</sub> : Khoisanne
Zn <sub>4</sub> : 4.0 kg Zn ha <sup>-1</sup>	V <sub>4</sub> : Chiniatab

\* = Significant at 5% level and

Table 4. Effect of supplementation of zinc an	nd different aromatic rice
varieties on chlorophyll content in fla	ag leaf, effective and non-
effective tillers hill <sup>-1</sup> and panicle length	

Treatments	Chlorophyll content in flag leaf (mg g <sup>-1</sup> ) fresh weight basis	Effective tillers hill <sup>-1</sup> (No.)	Non-effective tillers hill <sup>-1</sup> (No.)	Panicle length (cm)
Levels of Zn				
Zn <sub>1</sub>	39.33 c	9.88 c	3.35 a	22.00 b
Zn <sub>2</sub>	41.06 b	11.27 b	3.12 b	23.18 ab
Zn <sub>3</sub>	41.77 a	12.07 ab	2.92 c	24.13 a
Zn <sub>4</sub>	42.22 a	12.37 a	2.80 c	24.30 a
SE value	0.191	0.251	0.046	0.409
Level of significance	**	**	**	*
CV(%)	1.61	7.63	5.19	6.05
<u>Rice varieties</u>				
$V_1$	42.54 a	13.10 a	2.77 c	25.43 a
$V_2$	41.60 a	11.42 b	3.02 b	22.81 bc
V <sub>3</sub>	39.40 b	9.18 c	3.50 a	21.84 c
V4	40.84 ab	11.88 b	2.90 bc	23.55 b
SE value	0.600	0.184	0.047	0.365
Level of significance	**	**	**	**
CV(%)	5.06	5.58	6.39	5.40

$Zn_1$ : 2.5 kg Zn ha <sup>-1</sup>	V <sub>1</sub> : Dulhabhog
Zn <sub>2</sub> : 3.0 kg Zn ha <sup>-1</sup>	V <sub>2</sub> : Chinigura
Zn <sub>3</sub> : 3.5 kg Zn ha <sup>-1</sup>	V <sub>3</sub> : Khoisanne
Zn <sub>4</sub> : 4.0 kg Zn ha <sup>-1</sup>	V <sub>4</sub> : Chiniatab
* = Significant at 5% level and	** = Significant at 1% level

Treatments	Chlorophyll content in flag leaf (mg g <sup>-1</sup> ) fresh weight basis	Effective tillers hill <sup>-1</sup> (No.)	Non-effective tillers hill <sup>-1</sup> (No.)	Panicle length (cm)
$Zn_1V_1$	36.30 g	11.53 cd	3.00 de	22.40 d-g
$Zn_1V_2$	39.67 e-g	9.33 fg	3.33 bc	20.99 g
Zn <sub>1</sub> V <sub>3</sub>	35.88 g	8.40 g	3.73 a	20.33 g
$Zn_1V_4$	45.47 ab	10.27 ef	3.33 bc	23.50 c-f
Zn <sub>2</sub> V <sub>1</sub>	42.70 b-e	12.00 b-d	2.73 e-g	24.94 bc
Zn <sub>2</sub> V <sub>2</sub>	39.80 d-g	11.33 de	3.27 cd	22.41 d-g
Zn <sub>2</sub> V <sub>3</sub>	43.63 a-d	10.27 ef	3.60 ab	23.82 с-е
$Zn_2V_4$	38.10 fg	11.47 d	2.87 ef	21.55 e-g
Zn <sub>3</sub> V <sub>1</sub>	47.30 a	14.20 a	2.67 fg	26.97 ab
Zn <sub>3</sub> V <sub>2</sub>	41.10 c-f	12.33 b-d	2.67 fg	22.50 d-g
Zn <sub>3</sub> V <sub>3</sub>	39.30 e-g	8.67 g	3.40 bc	22.08 d-g
Zn <sub>3</sub> V <sub>4</sub>	39.37 e-g	13.07 b	2.93 ef	24.96 bc
$Zn_4V_1$	44.28 а-с	14.67 a	2.67 fg	27.39 a
Zn <sub>4</sub> V <sub>2</sub>	45.85 ab	12.67 bc	2.80 ef	25.32 а-с
Zn <sub>4</sub> V <sub>3</sub>	38.35 fg	9.40 fg	3.27 cd	21.11 fg
Zn <sub>4</sub> V <sub>4</sub>	40.41 c-f	12.73 b	2.47 g	24.17 cd
SE value	1.201	0.367	0.095	0.730
Level of significance	**	**	*	**
CV(%)	5.06	5.58	6.39	5.40

Table 5. Combined effect of supplementation of zinc and different aromatic rice varieties on chlorophyll content in flag leaf, effective and non-effective tillers hill<sup>-1</sup> and panicle length

$Zn_1$ : 2.5 kg Zn ha <sup>-1</sup>	V <sub>1</sub> : Dulhabhog
Zn <sub>2</sub> : 3.0 kg Zn ha <sup>-1</sup>	V <sub>2</sub> : Chinigura
Zn <sub>3</sub> : 3.5 kg Zn ha <sup>-1</sup>	V <sub>3</sub> : Khoisanne
Zn <sub>4</sub> : 4.0 kg Zn ha <sup>-1</sup>	V <sub>4</sub> : Chiniatab

\* = Significant at 5% level and

#### 4.1.4 Effective tillers hill<sup>-1</sup>

Effective tillers hill<sup>-1</sup> of aromatic rice showed statistically significant differences due to different levels of zinc (Table 4). The highest number of effective tillers hill<sup>-1</sup> (12.37) was found from Zn<sub>4</sub> which was statistically similar (12.07) to Zn<sub>3</sub> and followed (11.27) by Zn<sub>2</sub>, while the lowest number (9.88) was recorded from Zn<sub>1</sub>. Mustafa *et al.* (2011) reported maximum productive tillers per m<sup>2</sup> (249.80) were noted with basal application at the rate 25 kg ha<sup>-1</sup> of ZnSO<sub>4</sub> (21% Zn) and minimum (220.28) were recorded with foliar application at 60 DAT @ 0.5% Zn solution.

Statistically significant variation was recorded in terms of effective tillers hill<sup>-1</sup> for different rice varieties (Table 4). The highest number of effective tillers hill<sup>-1</sup> (13.10) was recorded from V<sub>1</sub> which was followed (11.88 and 11.42) by V<sub>4</sub> and V<sub>2</sub> and they were statistically similar, whereas the lowest number (9.18) was found from V<sub>3</sub>. Generally different cultivars produced different number of effective tillers hill<sup>-1</sup> although different biotic and abiotic factors also influenced it. Khalifa (2009) reported that H<sub>1</sub> hybrid rice variety surpassed other varieties in consideration of effective tillers hill<sup>-1</sup>.

Combined effect of different levels of zinc and rice varieties showed significant differences on effective tillers hill<sup>-1</sup> (Table 5). The highest number of effective tillers hill<sup>-1</sup> (14.67) was recorded from  $Zn_4V_1$  treatment combination, while the lowest number (8.40) was observed from  $Zn_1V_3$  treatment combination.

## 4.1.5 Non-effective tillers hill<sup>-1</sup>

Non-effective tillers hill<sup>-1</sup> of aromatic rice showed statistically significant differences due to different levels of zinc (Table 4). The lowest number of non-effective tillers hill<sup>-1</sup> (2.80) was recorded from Zn<sub>4</sub> which was statistically similar (2.92) to Zn<sub>3</sub> and followed (3.12) by Zn<sub>2</sub> and the highest number (3.35) was observed from Zn<sub>1</sub>.

Statistically significant differences was recorded in terms of non-effective tillers hill<sup>-1</sup> for different rice varieties (Table 4). The lowest number of non-effective tillers hill<sup>-1</sup> (2.77) was found from V<sub>1</sub> which was followed (2.90 and 3.02) by V<sub>4</sub> and V<sub>2</sub> and they were statistically similar whereas the highest number (3.50) was recorded from V<sub>3</sub>.

Combined effect of different levels of zinc and rice varieties showed significant differences in terms of on non-effective tillers hill<sup>-1</sup> (Table 5). The lowest number of non-effective tillers hill<sup>-1</sup> (2.47) was observed from  $Zn_4V_4$  treatment combination, while the highest number (3.73) was found from  $Zn_1V_3$  treatment combination.

## 4.1.6 Panicle length

Panicle length of aromatic rice showed statistically significant differences due to different levels of zinc (Table 4). The longest panicle (24.30 cm) was found from Zn<sub>4</sub> which was statistically similar (24.13 cm and 23.18 cm) to Zn<sub>3</sub> and Zn<sub>2</sub>, whereas the shortest panicle (22.00 cm) was recorded from Zn<sub>1</sub>. Cheema *et al.* (2006) observed that panicle size showed positive correlation with the increase in ZnSO<sub>4</sub> levels from 2.5 to 10 kg ha<sup>-1</sup>.

Statistically significant variation was recorded in terms of panicle length for different rice varieties (Table 4). The longest panicle (25.43 cm) was observed from V<sub>1</sub> which was followed (23.55 cm and 22.81 cm) by V<sub>4</sub> and V<sub>2</sub> and they were statistically similar, while the shortest panicle (21.84 cm) was found from V<sub>3</sub>. Sumon *et al.* (2018) reported from earlier experiment that BRRI dhan34 gave the longest panicle (27.93 cm).

Combined effect of different levels of zinc and rice varieties showed significant differences on panicle length (Table 5). The longest panicle (27.39 cm) was recorded from  $Zn_4V_1$  treatment combination, whereas the shortest panicle (20.33 cm) was observed from  $Zn_1V_3$  treatment combination.

## 4.1.7 Filled grains panicle<sup>-1</sup>

Filled grains panicle<sup>-1</sup> of aromatic rice showed statistically significant differences due to different levels of zinc (Table 6). The highest number of filled grains panicle<sup>-1</sup> (185.52) was found from Zn<sub>4</sub> which was statistically similar (182.17) to Zn<sub>3</sub> and closely followed (173.67) by Zn<sub>2</sub>, while the lowest number (163.37) was recorded from Zn<sub>1</sub>. Lei *et al.* (2017) reported that exogenous application of mixed micro-nutrients Zn notably increased filled grains.

Statistically significant variation was recorded in terms of filled grains panicle<sup>-1</sup> for different rice varieties (Table 6). The highest number of filled grains panicle<sup>-1</sup> (185.30) was observed from V<sub>1</sub> which was statistically similar (179.47) to V<sub>4</sub> and closely followed (176.33) by V<sub>2</sub>, whereas the lowest number (163.62) was found from V<sub>3</sub>. Sarkar *et al.* (2014) revealed that the number of grains panicle<sup>-1</sup> (152.3) in BRRI dhan34.

Combined effect of different levels of zinc and rice varieties showed significant differences on filled grains panicle<sup>-1</sup> (Table 7). The highest number of filled grains panicle<sup>-1</sup> (202.13) was recorded from  $Zn_4V_1$  treatment combination and the lowest number (152.00) was observed from  $Zn_1V_3$  treatment combination.

# 4.1.8 Unfilled grains panicle<sup>-1</sup>

Unfilled grains panicle<sup>-1</sup> of aromatic rice showed statistically significant differences due to different levels of zinc (Table 6). The lowest number of unfilled grains panicle<sup>-1</sup> (22.35) was recorded from Zn<sub>4</sub> which was statistically similar (22.95) to Zn<sub>3</sub>. On the other hand, the highest number (26.28) was observed from Zn<sub>1</sub> which was statistically similar (25.55) to Zn<sub>2</sub>.

Statistically significant variation was recorded in terms of unfilled grains panicle<sup>-1</sup> for different rice varieties (Table 6). The lowest number of unfilled grains panicle<sup>-1</sup> (21.82) was found from V<sub>1</sub> which was followed (23.55 and 24.10) by V<sub>4</sub> and V<sub>2</sub> and they were statistically similar, whereas the highest number (27.67) was recorded from V<sub>3</sub>.

# Table 6. Effect of supplementation of zinc and different aromatic rice varieties on filled, unfilled and total grains panicle<sup>-1</sup> and weight of 1000-grains

Treatments	Filled grains panicle <sup>-1</sup> (No.)	Unfilled grains panicle <sup>-1</sup> (No.)	Total grains panicle <sup>-1</sup> (No.)	Weight of 1000-grains (g)		
Levels of Zn						
Zn <sub>1</sub>	163.37 c	26.28 a	189.65 b	13.16		
Zn <sub>2</sub>	173.67 b	25.55 a	199.22 ab	13.22		
Zn <sub>3</sub>	182.17 ab	22.95 b	205.12 a	13.41		
Zn <sub>4</sub>	185.52 a	22.35 b	207.87 a	13.53		
SE value	2.688	0.745	3.130	0.114		
Level of significance	**	*	*	NS		
CV(%)	5.28	10.62	5.41	2.95		
<u>Rice varieties</u>						
$V_1$	185.30 a	21.82 c	207.12 a	13.87 a		
V2	176.33 b	24.10 b	200.43 a	13.06 b		
V <sub>3</sub>	163.62 c	27.67 a	191.28 b	13.16 b		
V4	179.47 ab	23.55 b	203.02 a	13.24 b		
SE value	2.759	0.443	2.879	0.119		
Level of significance	**	**	**	**		
CV(%)	5.43	6.32	4.97	3.11		

In a column means having similar letter(s) are statistically similar and those having dissimilar letter(s) differ significantly as per DMRT at 0.05 level of probability

* = Significant at 5% level;	** = Significant at 1% level and	NS = Non significant
Zn <sub>4</sub> : 4.0 kg Zn ha <sup>-1</sup>	V <sub>4</sub> : Chiniatab	
Zn <sub>3</sub> : 3.5 kg Zn ha <sup>-1</sup>	V <sub>3</sub> : Khoisanne	
Zn <sub>2</sub> : 3.0 kg Zn ha <sup>-1</sup>	V <sub>2</sub> : Chinigura	
Zn <sub>1</sub> : 2.5 kg Zn ha <sup>-1</sup>	V <sub>1</sub> : Dulhabhog	

of 1000-grains				
Treatments	Filled grains panicle <sup>-1</sup> (No.)	Unfilled grains panicle <sup>-1</sup> (No.)	Total grains panicle <sup>-1</sup> (No.)	Weight of 1000-grains (g)
$Zn_1V_1$	164.13 d-f	23.07 с-е	187.20 de	13.57 bc
$Zn_1V_2$	162.07 d-f	24.87 bc	186.93 de	12.74 d
Zn <sub>1</sub> V <sub>3</sub>	152.00 f	30.80 a	182.80 de	12.88 cd
$Zn_1V_4$	175.27 с-е	26.40 b	201.67 b-d	13.46 b-d
$Zn_2V_1$	177.87 b-d	21.47 de	199.33 с-е	13.40 b-d
Zn <sub>2</sub> V <sub>2</sub>	172.13 с-е	26.40 b	198.53 с-е	13.20 cd
Zn <sub>2</sub> V <sub>3</sub>	177.60 b-d	32.73 a	210.33 а-с	13.09 cd
Zn <sub>2</sub> V <sub>4</sub>	167.07 d-f	21.60 de	188.67 de	13.19 cd
$Zn_3V_1$	197.07 a	22.13 с-е	219.20 ab	14.09 ab
Zn <sub>3</sub> V <sub>2</sub>	177.07 b-d	22.00 с-е	199.07 с-е	12.65 d
Zn <sub>3</sub> V <sub>3</sub>	166.60 d-f	24.40 b-d	191.00 de	13.59 bc
Zn <sub>3</sub> V <sub>4</sub>	187.93 a-c	23.27 с-е	211.20 а-с	13.30 b-d
$Zn_4V_1$	202.13 a	20.60 e	222.73 a	14.40 a
Zn <sub>4</sub> V <sub>2</sub>	194.07 ab	23.13 с-е	217.20 а-с	13.65 bc

Table 7. Combined effect of supplementation of zinc and different aromatic rice varieties on filled, unfilled and total grains panicle<sup>-1</sup> and weight of 1000-grains

22.73 с-е

22.93 с-е

0.886

\*\*

6.32

181.00 e

210.53 а-с

5.758

\*\*

4.97

13.07 cd

13.01 cd

0.239

3.11

\*

Zn <sub>1</sub> : 2.5 kg Zn ha <sup>-1</sup>	V <sub>1</sub> : Dulhabhog
Zn <sub>2</sub> : 3.0 kg Zn ha <sup>-1</sup>	V <sub>2</sub> : Chinigura
Zn <sub>3</sub> : 3.5 kg Zn ha <sup>-1</sup>	V <sub>3</sub> : Khoisanne
Zn <sub>4</sub> : 4.0 kg Zn ha <sup>-1</sup>	V <sub>4</sub> : Chiniatab

158.27 ef

187.60 a-c

5.518

\*\*

5.43

\* = Significant at 5% level and

 $Zn_4V_3$ 

 $Zn_4V_4$ 

Level of significance

SE value

CV(%)

Combined effect of different levels of zinc and rice varieties showed significant differences on unfilled grains panicle<sup>-1</sup> (Table 7). The lowest number of unfilled grains panicle<sup>-1</sup> (20.60) was observed from  $Zn_4V_1$  treatment combination and the highest number (30.80) was found from  $Zn_1V_3$  treatment combination.

## 4.1.9 Total grains panicle<sup>-1</sup>

Total grains panicle<sup>-1</sup> of aromatic rice showed statistically significant differences due to different levels of zinc (Table 6). The highest number of total grains panicle<sup>-1</sup> (207.87) was found from Zn<sub>4</sub> which was statistically similar (205.12 and 199.22) to Zn<sub>3</sub> and Zn<sub>2</sub> while the lowest number (189.65) was recorded from Zn<sub>1</sub>. Lei *et al.* (2017) reported that exogenous application of mixed micro-nutrients Zn notably increased yield in terms of improved grain numbers panic.

Statistically significant variation was recorded in terms of total grains panicle<sup>-1</sup> for different rice varieties (Table 6). The highest number of total grains panicle<sup>-1</sup> (207.12) was observed from  $V_1$  which was statistically similar (203.02 and 200.43) to  $V_4$  and  $V_2$ , whereas the lowest number (191.28) was recorded from  $V_3$ .

Combined effect of different levels of zinc and rice varieties showed significant differences on total grains panicle<sup>-1</sup> (Table 7). The highest number of total grains panicle<sup>-1</sup> (222.73) was recorded from  $Zn_4V_1$  treatment combination and the lowest number (181.00) was observed from  $Zn_4V_3$  treatment combination.

#### 4.1.10 Weight of 1000-grains

Weight of 1000-grains of aromatic rice showed statistically non-significant differences due to different levels of zinc (Table 6). The highest weight of 1000-grains (13.53 g) was recorded from Zn<sub>4</sub>, whereas the lowest weight (13.16 g) was observed from Zn<sub>1</sub>. Cheema *et al.* (2006) observed from earlier experiment that 1000 grain weight showed positive correlation with the increase in ZnSO<sub>4</sub> levels from 2.5 to 10 kg ha<sup>-1</sup>.

Statistically significant variation was recorded in terms of weight of 1000-grains for different rice varieties (Table 6). The highest weight of 1000-grains (13.87 g)

was found from V<sub>1</sub>, while the lowest weight (13.06 g) was recorded from V<sub>2</sub> which was statistically similar (13.16 g and 13.24 g) to V<sub>3</sub> and V<sub>4</sub>. Sumon *et al.* (2018) sated that 'BRRI dhan34' gave the highest 1,000-grain weight (17.22 g).

Combined effect of different levels of zinc and rice varieties showed significant differences on weight of 1000-grains (Table 7). The highest weight of 1000-grains (14.40 g) was observed from  $Zn_4V_1$  treatment combination, whereas the lowest weight (12.74 g) was found from  $Zn_1V_2$  treatment combination.

#### 4.1.11 Grain yield

Grain yield of aromatic rice showed statistically non-significant differences due to different levels of zinc (Table 8). The highest grain yield (2.56 t ha<sup>-1</sup>) was found from Zn<sub>4</sub> and the lowest (2.35 t ha<sup>-1</sup>) was recorded from Zn<sub>1</sub>. Mustafa *et al.* (2011) reported maximum paddy yield (5.21 t ha<sup>-1</sup>) from basal application at the rate of 25 kg ha<sup>-1</sup> of ZnSO<sub>4</sub>.7H<sub>2</sub>O and minimum paddy yield (4.17 t ha<sup>-1</sup>) @ 0.5% Zn solution. Cheema *et al.* (2006) observed that paddy yield showed positive correlation with the increase in ZnSO<sub>4</sub> levels from 2.5 to 10 kg ha<sup>-1</sup>.

Statistically significant variation was recorded in terms of grain yield for different rice varieties (Table 8). The highest grain yield (2.73 t ha<sup>-1</sup>) was observed from V<sub>1</sub> which was followed (2.52 t ha<sup>-1</sup> and 2.46 t ha<sup>-1</sup>) to V<sub>4</sub> and V<sub>2</sub> and they were statistically similar, whereas the lowest (2.18 t ha<sup>-1</sup>) was found from V<sub>3</sub>. Chowdhury *et al.* (2016) obtained the highest grain yield (3.33 t ha<sup>-1</sup>) from Binadhan-13 followed by BRRI dhan34 (3.16 t ha<sup>-1</sup>) and the lowest grain yield in Kalizira (2.11 t ha<sup>-1</sup>).

Combined effect of different levels of zinc and rice varieties showed significant differences on grain yield (Table 9). The highest grain yield (2.94 t ha<sup>-1</sup>) was found from  $Zn_4V_1$  treatment combination, while the lowest (2.05 t ha<sup>-1</sup>) was recorded from  $Zn_1V_3$  treatment combination.

Treatments	Grain yield (t ha <sup>-1</sup> )	Straw yield (t ha <sup>-1</sup> )	Biological yield (t ha <sup>-1</sup> )	Harvest index (%)
Levels of Zn				
Zn <sub>1</sub>	2.35	3.53 c	5.88 c	39.87
Zn <sub>2</sub>	2.44	3.79 b	6.24 b	39.12
Zn <sub>3</sub>	2.53	3.94 ab	6.47 ab	38.93
Zn <sub>4</sub>	2.56	4.01 a	6.57 a	38.78
SE value	0.047	0.046	0.084	0.383
Level of significance	NS	**	**	NS
CV(%)	6.66	4.14	4.61	3.39
<u>Rice varieties</u>				
$V_1$	2.73 a	4.00 a	6.73 a	40.45 a
V2	2.46 b	3.79 bc	6.24 b	39.30 a
V_3	2.18 c	3.65 c	5.82 c	37.37 b
V4	2.52 b	3.84 ab	6.36 b	39.58 a
SE value	0.063	0.061	0.116	0.409
Level of significance	**	**	**	**
CV(%)	8.74	5.54	6.35	3.62

# Table 8. Effect of supplementation of zinc and different aromatic rice varieties on grain, straw and biological yield and harvest index

In a column means having similar letter(s) are statistically similar and those having dissimilar letter(s) differ significantly as per DMRT at 0.05 level of probability

Zn <sub>1</sub> : 2.5 kg Zn ha <sup>-1</sup>	V <sub>1</sub> : Dulhabhog
Zn <sub>2</sub> : 3.0 kg Zn ha <sup>-1</sup>	V <sub>2</sub> : Chinigura
Zn <sub>3</sub> : 3.5 kg Zn ha <sup>-1</sup>	V <sub>3</sub> : Khoisanne
Zn <sub>4</sub> : 4.0 kg Zn ha <sup>-1</sup>	V <sub>4</sub> : Chiniatab

\*\* = Significant at 1% level and NS = Non significant

Treatments	Grain yield (t ha <sup>-1</sup> )	Straw yield (t ha <sup>-1</sup> )	Biological yield (t ha <sup>-1</sup> )	Harvest index (%)
$Zn_1V_1$	2.44 c-f	3.61 d-f	6.05 b-f	40.17 ab
$Zn_1V_2$	2.38 c-f	3.49 ef	5.87 d-f	40.46 ab
$Zn_1V_3$	2.05 f	3.32 f	5.37 f	38.28 bc
$Zn_1V_4$	2.53 b-d	3.70 c-f	6.23 b-e	40.57 ab
$Zn_2V_1$	2.61 a-c	3.95 a-d	6.56 a-d	39.80 ab
Zn <sub>2</sub> V <sub>2</sub>	2.36 c-f	3.78 b-e	6.14 b-e	38.29 bc
$Zn_2V_3$	2.47 с-е	3.80 b-e	6.28 b-e	39.40 ab
$Zn_2V_4$	2.33 c-f	3.65 d-f	5.98 c-f	38.99 ab
Zn <sub>3</sub> V <sub>1</sub>	2.92 ab	4.15 ab	7.07 a	41.21 a
Zn <sub>3</sub> V <sub>2</sub>	2.38 c-f	3.78 b-e	6.16 b-f	38.59 a-c
Zn <sub>3</sub> V <sub>3</sub>	2.12 d-f	3.83 b-e	5.95 c-f	35.63 d
Zn <sub>3</sub> V <sub>4</sub>	2.70 а-с	4.01 a-d	6.71 a-c	40.29 ab
$Zn_4V_1$	2.94 a	4.30 a	7.24 a	40.62 ab
Zn <sub>4</sub> V <sub>2</sub>	2.72 а-с	4.09 a-c	6.81 ab	39.87 ab
Zn <sub>4</sub> V <sub>3</sub>	2.06 ef	3.64 d-f	5.70 ef	36.17 cd
Zn <sub>4</sub> V <sub>4</sub>	2.51 b-d	4.01 a-d	6.51 a-d	38.46 a-c
SE value	0.125	0.123	0.231	0.818
Level of significance	-			-
CV(%)	8.74	5.54	6.35	3.62

 Table 9. Combined effect of supplementation of zinc and different aromatic rice varieties on grain, straw and biological yield and harvest index

$Zn_1$ : 2.5 kg Zn ha <sup>-1</sup>	V <sub>1</sub> : Dulhabhog
Zn <sub>2</sub> : 3.0 kg Zn ha <sup>-1</sup>	V <sub>2</sub> : Chinigura
Zn <sub>3</sub> : 3.5 kg Zn ha <sup>-1</sup>	V <sub>3</sub> : Khoisanne
Zn4: 4.0 kg Zn ha <sup>-1</sup>	V <sub>4</sub> : Chiniatab

#### 4.1.12 Straw yield

Straw yield of aromatic rice showed statistically significant differences due to different levels of zinc (Table 8). The highest straw yield (4.01 t ha<sup>-1</sup>) was recorded from Zn<sub>4</sub> which was statistically similar (3.94 t ha<sup>-1</sup>) to Zn<sub>3</sub> and closely followed (3.79 t ha<sup>-1</sup>) by Zn<sub>2</sub> whereas the lowest (3.53 t ha<sup>-1</sup>) was observed from Zn<sub>1</sub>. Cheema *et al.* (2006) observed that straw yield showed positive correlation with the increase in ZnSO<sub>4</sub> levels from 2.5 to 10 kg ha<sup>-1</sup>.

Statistically significant variation was recorded in terms of straw yield for different rice varieties (Table 8). The highest straw yield (4.00 t ha<sup>-1</sup>) was found from V<sub>1</sub> which was statistically similar (3.84 ha<sup>-1</sup>) to V<sub>4</sub> and followed (3.79 t ha<sup>-1</sup>) by V<sub>2</sub>, while the lowest (3.65 t ha<sup>-1</sup>) was recorded from V<sub>3</sub>.

Combined effect of different levels of zinc and rice varieties showed significant differences on straw yield (Table 9). The highest straw yield (4.30 ha<sup>-1</sup>) was observed from  $Zn_4V_1$  treatment combination, whereas the lowest (3.32 t ha<sup>-1</sup>) was found from  $Zn_1V_3$  treatment combination.

## 4.1.13 Biological yield

Biological yield of aromatic rice showed statistically significant differences due to different levels of zinc (Table 8). The highest biological yield (6.57 t ha<sup>-1</sup>) was found from  $Zn_4$  which was statistically similar (6.47 t ha<sup>-1</sup>) to  $Zn_3$  and closely followed (6.24 t ha<sup>-1</sup>) by  $Zn_2$ , while the lowest biological yield (5.88 t ha<sup>-1</sup>) was observed from  $Zn_1$ .

Statistically significant variation was recorded in terms of biological yield for different rice varieties (Table 8). The highest biological yield (6.73 t ha<sup>-1</sup>) was found from V<sub>1</sub> which was closely followed (6.36 ha<sup>-1</sup> and 6.24 t ha<sup>-1</sup>) by V<sub>4</sub> and V<sub>2</sub> and they were statistically similar, whereas the lowest (5.82 t ha<sup>-1</sup>) was observed from V<sub>3</sub>. Sumon *et al.* (2018) revealed that 'Raniselute' variety produced the highest biological yield (9.05 t ha<sup>-1</sup>).

Combined effect of different levels of zinc and rice varieties showed significant differences on biological yield (Table 9). The highest biological yield (7.24 ha<sup>-1</sup>) was recorded from  $Zn_4V_1$  treatment combination and the lowest (5.37 t ha<sup>-1</sup>) was observed from  $Zn_1V_3$  treatment combination.

## 4.1.14 Harvest index

Harvest index of aromatic rice showed statistically non-significant differences due to different levels of zinc (Table 8). The highest harvest index (39.87%) was recorded from  $Zn_1$  and the lowest (38.78%) was observed from  $Zn_4$ . Cheema *et al.* (2006) observed that harvest index showed positive correlation with the increase in  $ZnSO_4$  levels from 2.5 to 10 kg ha<sup>-1</sup>.

Statistically significant variation was recorded in terms of harvest index for different rice varieties (Table 8). The highest harvest index (40.45%) was found from V<sub>1</sub> which was statistically similar (39.58% and 39.30%) to V<sub>4</sub> and V<sub>2</sub>, while the lowest (37.37%) was recorded from V<sub>3</sub>.

Combined effect of different levels of zinc and rice varieties showed significant differences on harvest index (Table 9). The highest harvest index (41.21%) was recorded from  $Zn_3V_1$  treatment combination and the lowest (35.63%) was found from  $Zn_3V_3$  treatment combination.

# 4.2 Grain quality of aromatic rice

# 4.2.1 Length of grain rice

Length of grain rice showed statistically non-significant differences due to different levels of zinc (Table 10). The highest length of grain (5.28 mm) was found from  $Zn_4$  and the lowest length (5.12 mm) was recorded from  $Zn_1$ .

Statistically significant variation was recorded in terms of length of grain rice for different rice varieties (Table 10). The highest length of grain (6.18 mm) was observed from  $V_3$  which was followed (5.03 mm) by  $V_2$ . On the other hnad, the lowest length (4.76 mm) was found from  $V_1$  which was statistically similar (4.88 mm) to  $V_4$ .

# Table 10. Effect of supplementation of zinc and different aromatic ricevarieties on length of grain rice, weight of milled and broken riceand rice and husk ratio

Treatments	Length of grain rice (mm)	Weight of milled rice (%)	Weight of broken rice (%)	Rice and husk ratio	
Levels of Zn					
Zn <sub>1</sub>	5.12	70.10 b	3.76 a	3.60	
Zn <sub>2</sub>	5.20	70.74 ab	3.17 b	3.69	
Zn <sub>3</sub>	5.25	71.24 ab	3.08 b	3.85	
Zn <sub>4</sub>	5.28	71.66 a	3.12 b	4.13	
SE value	0.052	0.390	0.107	0.189	
Level of significance	NS	**	**	NS	
CV(%)	3.49	1.91	11.23	17.18	
<u>Rice varieties</u>	<u>Rice varieties</u>				
$V_1$	4.76 c	69.42 b	2.69 c	3.37 b	
$V_2$	5.03 b	69.71 b	2.24 c	3.48 b	
V3	6.18 a	71.55 a	4.67 a	4.02 a	
V4	4.88 c	73.06 a	3.54 b	4.40 a	
SE value	0.047	0.563	0.205	0.174	
Level of significance	**	**	**	**	
CV(%)	3.09	2.75	11.62	15.77	

In a column means having similar letter(s) are statistically similar and those having dissimilar letter(s) differ significantly as per DMRT at 0.05 level of probability

Zn <sub>1</sub> : 2.5 kg Zn ha <sup>-1</sup>	V <sub>1</sub> : Dulhabhog
Zn <sub>2</sub> : 3.0 kg Zn ha <sup>-1</sup>	V <sub>2</sub> : Chinigura
Zn <sub>3</sub> : 3.5 kg Zn ha <sup>-1</sup>	V <sub>3</sub> : Khoisanne
Zn <sub>4</sub> : 4.0 kg Zn ha <sup>-1</sup>	V <sub>4</sub> : Chiniatab

\* = Significant at 5% level; \*\* = Significant at 1% level and

NS = Non significant

Treatments	Length of grain rice (mm)	Weight of milled rice (%)	Weight of broken rice (%)	Rice and husk ratio
$Zn_1V_1$	4.59 d	67.78 ef	2.60 de	2.98 de
$Zn_1V_2$	4.94 bc	71.59 b-d	3.14 cd	3.76 b-е
$Zn_1V_3$	6.06 a	71.01 b-e	4.97 a	4.16 a-d
$Zn_1V_4$	4.88 b-d	70.02 b-е	4.35 a-c	3.48 b-е
$Zn_2V_1$	4.63 d	69.28 с-е	2.59 de	3.34 с-е
Zn <sub>2</sub> V <sub>2</sub>	5.02 bc	69.57 с-е	2.15 de	3.38 с-е
$Zn_2V_3$	6.17 a	71.18 b-e	4.52 ab	3.77 b-е
$Zn_2V_4$	4.96 bc	72.92 a-c	3.44 b-d	4.25 а-с
Zn <sub>3</sub> V <sub>1</sub>	4.85 b-d	68.68 d-f	3.43 b-d	3.23 с-е
Zn <sub>3</sub> V <sub>2</sub>	5.02 bc	72.24 a-d	1.58 e	4.04 b-d
Zn <sub>3</sub> V <sub>3</sub>	6.19 a	70.30 b-e	4.18 a-c	3.56 b-e
$Zn_3V_4$	4.94 bc	73.76 ab	3.14 cd	4.58 ab
$Zn_4V_1$	4.95 bc	71.95 a-d	2.13 de	3.93 b-d
$Zn_4V_2$	5.14 b	65.45 f	2.11 de	2.73 e
Zn <sub>4</sub> V <sub>3</sub>	6.30 a	73.70 ab	5.03 a	4.60 ab
Zn <sub>4</sub> V <sub>4</sub>	4.73 cd	75.55 a	3.22 b-d	5.27 a
SE value	0.093	1.126	0.410	0.347
Level of significance	**	**	**	*
CV(%)	3.09	2.75	11.62	15.77

Table 11. Combined effect of supplementation of zinc and different aromaticrice varieties on length of grain rice, weight of milled and brokenrice and rice and husk ratio

Zn <sub>1</sub> : 2.5 kg Zn ha <sup>-1</sup>	V <sub>1</sub> : Dulhabhog
Zn <sub>2</sub> : 3.0 kg Zn ha <sup>-1</sup>	V <sub>2</sub> : Chinigura
Zn <sub>3</sub> : 3.5 kg Zn ha <sup>-1</sup>	V <sub>3</sub> : Khoisanne
Zn <sub>4</sub> : 4.0 kg Zn ha <sup>-1</sup>	V <sub>4</sub> : Chiniatab

\* = Significant at 5% level and

Combined effect of different levels of zinc and rice varieties showed significant differences on length of grain rice (Table 11). The highest length of grain rice (6.30 mm) was recorded from  $Zn_4V_3$  treatment combination, while the lowest length (4.59 mm) was observed from  $Zn_1V_1$  treatment combination.

#### 4.2.2 Breadth of grain rice

Breadth of grain rice showed statistically non-significant differences due to different levels of zinc (Figure 4). The highest breadth of grain (2.30 mm) was recorded from Zn<sub>4</sub>, while the lowest breadth (2.20 mm) was observed from Zn<sub>1</sub>.

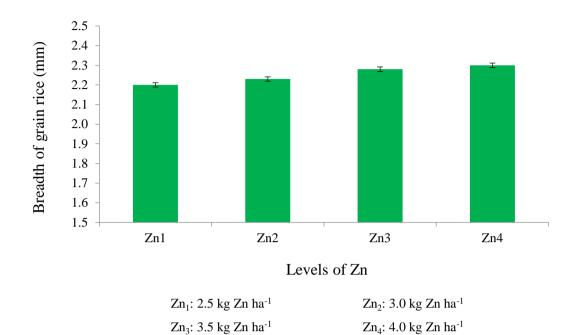
Statistically significant variation was recorded in terms of breadth of grain rice for different rice varieties (Figure 5). The highest breadth of grain (2.42 mm) was found from  $V_3$  which was followed (2.29 mm) by  $V_1$ , whereas the lowest breadth (2.14 mm) was recorded from  $V_4$  which was statistically similar (2.15 mm) to  $V_2$ .

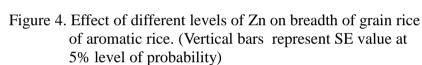
Combined effect of different levels of zinc and rice varieties showed significant differences on breadth of grain rice (Figure 6). The highest breadth of grain rice (2.42 mm) was observed from  $Zn_2V_3$  treatment combination, while the lowest breadth (2.03 mm) was found from  $Zn_1V_2$  treatment combination.

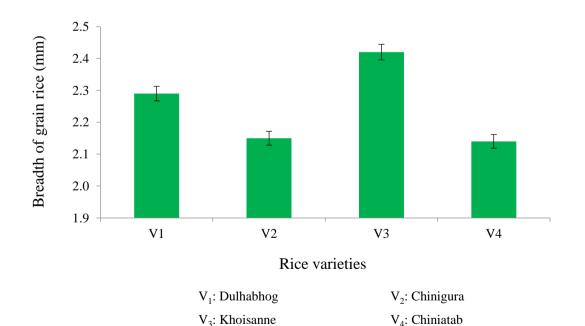
#### 4.2.3 Weight of milled rice

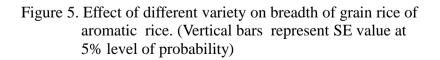
Weight of milled rice showed statistically significant differences due to different levels of zinc (Table 10). The highest weight of milled rice (71.66%) was recorded from  $Zn_4$  which was statistically similar (71.24% and 70.74%) to  $Zn_3$  and  $Zn_2$ , while the lowest weight (70.10%) was found from  $Zn_1$ .

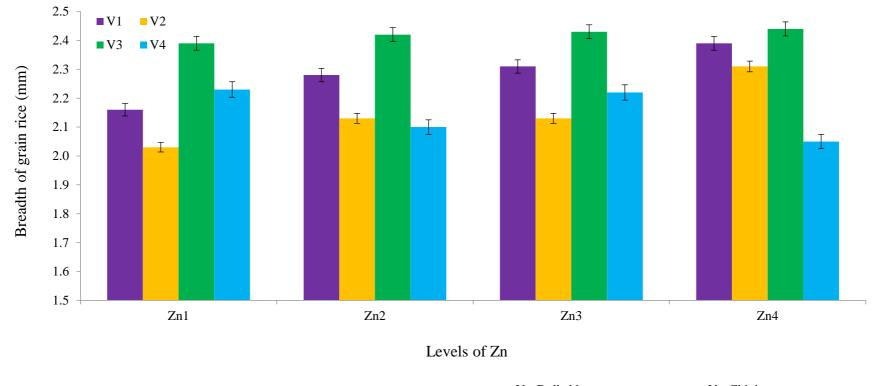
Statistically significant variation was recorded in terms of weight of milled rice for different rice varieties (Table 10). The highest weight of milled rice (73.06%) was observed from V<sub>4</sub> which was statistically similar (71.55%) to V<sub>3</sub>. On the other hand, the lowest weight (69.42%) was found from V<sub>1</sub> which was statistically similar (69.71%) to V<sub>2</sub>.











$Zn_1$ : 2.5 kg Zn ha <sup>-1</sup>	$Zn_2$ : 3.0 kg Zn ha <sup>-1</sup>	V <sub>1</sub> : Dulhabhog	V <sub>2</sub> : Chinigura
Zn <sub>3</sub> : 3.5 kg Zn ha <sup>-1</sup>	$Zn_4$ : 4.0 kg Zn ha <sup>-1</sup>	V <sub>3</sub> : Khoisanne	V <sub>4</sub> : Chiniatab

Figure 6. Combined effect of different levels of Zn and variety on breadth of grain rice of aromatic rice. (Vertical bars represent SE value at 5% level of probability

Combined effect of different levels of zinc and rice varieties showed significant differences on weight of milled rice (Table 11). The highest weight of milled rice (75.55%) was recorded from  $Zn_4V_4$  treatment combination and the lowest weight (65.45%) was observed from  $Zn_4V_2$  treatment combination.

## 4.2.4 Weight of head rice

Weight of head rice showed statistically significant differences due to different levels of zinc (Figure 7). The highest weight of head rice (68.54%) was recorded from  $Zn_4$  which was statistically similar (68.16% and 67.58%) to  $Zn_3$  and  $Zn_2$ , whereas the lowest weight (66.34%) was observed from  $Zn_1$ .

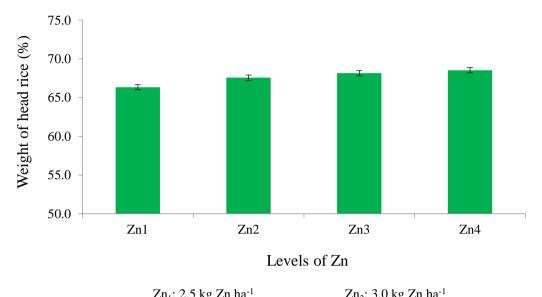
Statistically significant variation was recorded in terms of weight of head rice for different rice varieties (Figure 8). The highest weight of head rice (69.53%) was found from V<sub>4</sub>, while the lowest weight (66.74%) was recorded from V<sub>1</sub> which was statistically similar (66.88% and 67.47%) to V<sub>3</sub> and V<sub>2</sub>.

Combined effect of different levels of zinc and rice varieties showed significant differences on weight of head rice (Figure 9). The highest weight of head rice (72.33%) was recorded from  $Zn_4V_4$  treatment combination, whereas the lowest weight (63.34%) was found from  $Zn_4V_2$  treatment combination.

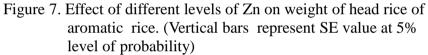
# 4.2.5 Weight of broken rice

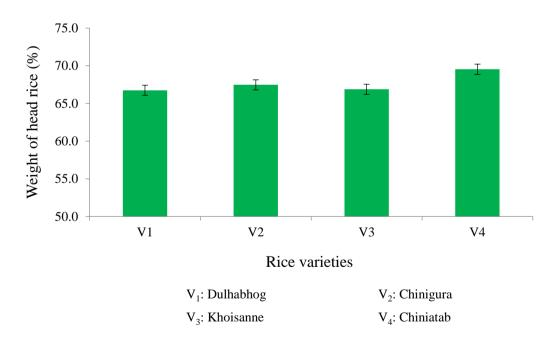
Weight of broken rice showed statistically significant differences due to different levels of zinc (Table 10). The highest weight of broken rice (3.76%) was observed from  $Zn_1$ , while the lowest weight (3.08%) was found from  $Zn_3$  which was statistically similar (3.12% and 3.17%) to  $Zn_4$  and  $Zn_2$ .

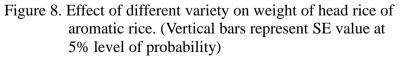
Statistically significant variation was recorded in terms of weight of broken rice for different rice varieties under the present study (Table 10). The highest weight of broken rice (4.67%) was recorded from V<sub>3</sub> which was followed (3.54%) by V<sub>4</sub>, whereas the lowest weight (2.24%) was found from V<sub>2</sub> which was statistically similar (2.69%) to V<sub>1</sub>.



$\mathbf{z}_{\mathbf{n}_{1}}$ .	2.5 Kg ZII II	u		<b>Z</b> m <sub>2</sub> .	5.0 Kg	Zii iiu	
Zn <sub>3</sub> :	3.5 kg Zn h	a <sup>-1</sup>		Zn <sub>4</sub> :	4.0 kg	Zn ha <sup>-1</sup>	
			<u> </u>				







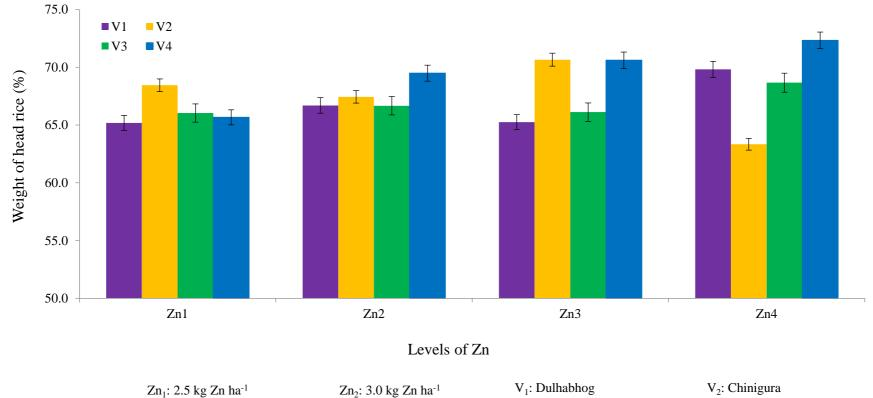




Figure 9. Combined effect of different levels of Zn and variety on weight of head rice of aromatic rice. (Vertical bars represent SE value at 5% level of probability

Weight of broken rice varied significantly due to combined effect of different levels of zinc and rice varieties (Table 11). The highest weight (5.03%) was found from  $Zn_4V_3$  and the lowest (1.58%) from  $Zn_3V_2$  treatment combination.

## 4.2.6 Rice and husk ratio

Rice and husk ratio showed statistically non-significant differences due to different levels of zinc (Table 10). The highest rice and husk ratio (4.13) was recorded from  $Zn_4$  and the lowest (3.60) was observed from  $Zn_1$ .

Statistically significant variation was recorded in terms of rice and husk ratio for different rice varieties (Table 10). The highest rice and husk ratio (4.40) was found from  $V_4$  which was statistically similar (4.02) to  $V_3$ , while the lowest (3.37) was recorded from  $V_1$  which was statistically similar (3.48) to  $V_2$ .

Combined effect of different levels of zinc and rice varieties showed significant differences on rice and husk ratio (Table 11). The highest rice and husk ratio (5.27) was observed from  $Zn_4V_4$  treatment combination, whereas the lowest (2.73) was found from  $Zn_4V_3$  treatment combination.

## 4.2.7 Protein content in rice

Protein content in rice showed statistically significant differences due to different levels of zinc (Table 12). The highest protein content (8.94%) was recorded from  $Zn_4$  which was statistically similar (8.89% and 8.83%) to  $Zn_3$  and  $Zn_2$ , while the lowest (8.72%) was found from  $Zn_1$ .

Statistically significant variation was recorded in terms of protein content in different rice varieties (Table 12). The highest protein content (9.12%) was found from  $V_3$  which was statistically similar (8.91%) to  $V_2$ , whereas the lowest (8.61%) was observed from  $V_4$  which was statistically similar (8.74%) to  $V_1$ .

Combined effect of different levels of zinc and rice varieties showed significant differences on protein content in rice (Table 13). The highest protein content (9.25%) was observed from  $Zn_1V_3$  treatment combination, while the lowest (8.37%) was found from  $Zn_1V_4$  treatment combination.

# Table 12. Effect of supplementation of zinc and different aromatic rice varieties on protein, amylose, Zn, proline and 2-AP content in grain

Treatments	Protein content (%)	Amylose content (%)	Zn content (mg g <sup>-1</sup> ) on dry weight basis	Proline content (mg g <sup>-1</sup> ) on dry weight basis	Grain-2AP (µg g <sup>-1</sup> ) on dry weight basis
Levels of Zn					
$Zn_1$	8.72 b	22.18	0.107 c	18.62 b	0.65 c
Zn <sub>2</sub>	8.83 ab	22.62	0.151 a	19.66 a	0.67 bc
Zn <sub>3</sub>	8.89 a	23.02	0.132 b	19.88 a	0.69 ab
Zn <sub>4</sub>	8.94 a	23.35	0.136 b	20.31 a	0.72 a
SE value	0.043	0.482	0.003	0.182	0.009
Level of significance	*	NS	**	**	*
CV(%)	1.68	7.32	7.63	3.22	4.64
Rice varieties					
$\mathbf{V}_1$	8.74 bc	21.93 b	0.114 c	15.35 d	0.54 d
$V_2$	8.91 ab	22.28 b	0.129 b	23.31 a	0.57 c
V <sub>3</sub>	9.12 a	24.99 a	0.142 a	21.59 b	0.94 a
V4	8.61 c	21.97 b	0.141 a	18.22 c	0.69 b
SE value	0.095	0.281	0.003	0.327	0.009
Level of significance	**	**	**	**	**
CV(%)	3.73	4.26	4.76	5.76	4.70

In a column means having similar letter(s) are statistically similar and those having dissimilar letter(s) differ significantly as per DMRT at 0.05 level of probability

Zn <sub>1</sub> : 2.5 kg Zn ha <sup>-1</sup>	V <sub>1</sub> : Dulhabhog
Zn <sub>2</sub> : 3.0 kg Zn ha <sup>-1</sup>	V <sub>2</sub> : Chinigura
Zn <sub>3</sub> : 3.5 kg Zn ha <sup>-1</sup>	V <sub>3</sub> : Khoisanne
Zn <sub>4</sub> : 4.0 kg Zn ha <sup>-1</sup>	V <sub>4</sub> : Chiniatab

\* = Significant at 5% level; \*\* = Significant at 1% level and

NS = Non significant

Table 13. Combined effect of supplementation of zinc and different<br/>aromatic rice varieties on protein, amylose, Zn, proline and 2-AP<br/>content in grain

Treatments	Protein content (%)	Amylose content (%)	Zn content (mg g <sup>-1</sup> ) on dry weight basis	Proline content (mg g <sup>-1</sup> ) on dry weight basis	Grain-2AP (µg g <sup>-1</sup> ) on dry weight basis
$Zn_1V_1$	8.75 a-d	21.26 f	0.095 g	11.71 h	0.52 f
$Zn_1V_2$	8.50 cd	20.86 f	0.103 fg	24.70 b	0.62 e
Zn <sub>1</sub> V <sub>3</sub>	9.25 a	25.71 ab	0.112 e-g	23.13 b-d	0.63 e
Zn <sub>1</sub> V <sub>4</sub>	8.37 d	20.91 f	0.117 ef	14.93 g	0.82 d
Zn <sub>2</sub> V <sub>1</sub>	8.75 a-d	21.93 ef	0.141 b-d	16.05 g	0.36 g
Zn <sub>2</sub> V <sub>2</sub>	8.92 a-d	22.28 d-f	0.144 a-c	21.73 de	0.48 f
Zn <sub>2</sub> V <sub>3</sub>	9.01 a-d	24.32 bc	0.161 a	21.12 de	0.92 c
Zn <sub>2</sub> V <sub>4</sub>	8.63 a-d	21.96 ef	0.157 ab	19.75 ef	0.93 c
Zn <sub>3</sub> V <sub>1</sub>	8.90 a-d	22.35 d-f	0.096 g	18.91 f	1.01 b
Zn <sub>3</sub> V <sub>2</sub>	9.00 a-d	22.60 c-f	0.141 b-d	20.07 ef	0.38 g
Zn <sub>3</sub> V <sub>3</sub>	9.10 a-c	23.90 cd	0.146 ab	18.03 f	0.78 d
Zn <sub>3</sub> V <sub>4</sub>	8.55 b-d	23.25 с-е	0.145 a-c	22.50 cd	0.61 e
Zn <sub>4</sub> V <sub>1</sub>	8.55 b-d	22.20 d-f	0.123 de	14.72 g	0.25 h
Zn <sub>4</sub> V <sub>2</sub>	9.20 ab	23.40 с-е	0.127 c-f	26.74 a	0.80 d
Zn <sub>4</sub> V <sub>3</sub>	9.10 a-c	26.05 a	0.148 ab	24.10 bc	1.41 a
Zn <sub>4</sub> V <sub>4</sub>	8.90 a-d	21.75 ef	0.147 ab	15.69 g	0.40 g
SE value	0.191	0.561	0.006	0.653	0.018
Level of significance	**	*	**	**	**
CV(%)	3.73	4.26	4.76	5.76	4.70

In a column means having similar letter(s) are statistically similar and those having dissimilar letter(s) differ significantly as per DMRT at 0.05 level of probability

Zn <sub>1</sub> : 2.5 kg Zn ha <sup>-1</sup>	V <sub>1</sub> : Dulhabhog
Zn <sub>2</sub> : 3.0 kg Zn ha <sup>-1</sup>	V <sub>2</sub> : Chinigura
Zn <sub>3</sub> : 3.5 kg Zn ha <sup>-1</sup>	V <sub>3</sub> : Khoisanne
Zn <sub>4</sub> : 4.0 kg Zn ha <sup>-1</sup>	V <sub>4</sub> : Chiniatab
* = Significant at 5% level and	** = Significant at 1% level

### 4.2.8 Amylose content in rice

Amylose content in rice showed statistically non-significant differences due to different levels of zinc (Table 12). The highest amylose content (23.35%) was recorded from  $Zn_4$  and the lowest (22.18%) was observed from  $Zn_1$ .

Statistically significant variation was recorded in terms of amylose content in different rice varieties (Table 12). The highest amylose content (24.99%) was observed from  $V_3$ , while the lowest (21.93%) was found from  $V_1$  which was statistically similar (21.97% and 22.28%) to  $V_4$  and  $V_2$ .

Combined effect of different levels of zinc and rice varieties showed significant differences on amylose content in rice (Table 13). The highest amylose content (26.05%) was recorded from  $Zn_4V_3$  treatment combination, whereas the lowest (20.86%) was observed from  $Zn_1V_2$  treatment combination.

## 4.2.9 Zn content in rice

Zn content in rice showed statistically non-significant differences due to different levels of zinc (Table 12). The highest Zn content (0.151 mg g<sup>-1</sup>) was found from Zn<sub>2</sub> which was statistically similar (0.136 mg g<sup>-1</sup> and 0.132 mg g<sup>-1</sup>) to Zn<sub>4</sub> and Zn<sub>3</sub>, while the lowest (0.107 mg g<sup>-1</sup>) was observed from Zn<sub>1</sub>. Kabeya and Shankar (2013) reported that high zinc groups showed better uptake ability in zinc content.

Statistically significant variation was recorded in terms of Zn content in different rice varieties (Table 12). The highest Zn content (0.142 mg g<sup>-1</sup>) was observed from V<sub>3</sub> which was statistically similar (0.141 mg g<sup>-1</sup>) to V<sub>4</sub> and followed (0.129 mg g<sup>-1</sup>) by V<sub>2</sub>, whereas the lowest (0.114 mg g<sup>-1</sup>) was found from V<sub>1</sub>.

Combined effect of different levels of zinc and rice varieties showed significant differences on Zn content in rice (Table 13). The highest Zn content (0.161 mg  $g^{-1}$ ) was observed from  $Zn_2V_3$  treatment combination and the lowest (0.095 mg  $g^{-1}$ ) was found from  $Zn_1V_1$  treatment combination.

## 4.2.10 Proline content in rice

Proline content in rice showed statistically non-significant differences due to different levels of zinc (Table 12). The highest proline content (20.31 mg g<sup>-1</sup>) was found from Zn<sub>4</sub> which was statistically similar (19.36 mg g<sup>-1</sup> and 19.66 mg g<sup>-1</sup>) to Zn<sub>3</sub> and Zn<sub>2</sub>, while the lowest (18.62 mg g<sup>-1</sup>) was recorded from Zn<sub>1</sub>.

Statistically significant variation was recorded in terms of proline content in different rice varieties (Table 12). The highest proline content (23.31 mg g<sup>-1</sup>) was found from V<sub>2</sub> which was followed (21.59 mg g<sup>-1</sup>) by V<sub>3</sub>, whereas the lowest (15.35 mg g<sup>-1</sup>) was observed from V<sub>1</sub> which was followed (18.22 mg g<sup>-1</sup>) by V<sub>4</sub>.

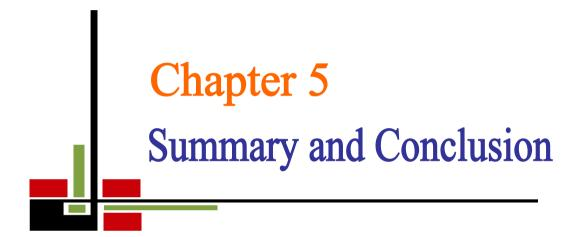
Combined effect of different levels of zinc and rice varieties showed significant differences on proline content in rice (Table 13). The highest proline content (26.74 mg g<sup>-1</sup>) was recorded from  $Zn_4V_2$  treatment combination and the lowest (11.71 mg g<sup>-1</sup>) was observed from  $Zn_1V_1$  treatment combination.

## 4.2.11 Grain-2AP content in rice

Grain 2-AP content in rice showed statistically non-significant differences due to different levels of zinc (Table 12). The highest grain-2AP content (0.72  $\mu$ g g<sup>-1</sup>) was observed from Zn<sub>4</sub> which was statistically similar (0.69  $\mu$ g g<sup>-1</sup>) to Zn<sub>3</sub>, whereas the lowest (0.65  $\mu$ g g<sup>-1</sup>) was recorded from Zn<sub>1</sub> which was statistically similar (0.67  $\mu$ g g<sup>-1</sup>) to Zn<sub>2</sub>.

Statistically significant variation was recorded in terms of grain-2AP content in different rice varieties (Table 12). The highest grain-2AP content (0.94  $\mu$ g g<sup>-1</sup>) was found from V<sub>3</sub> which was followed (0.69  $\mu$ g g<sup>-1</sup>) by V<sub>4</sub>, while the lowest (0.54  $\mu$ g g<sup>-1</sup>) was recorded from V<sub>1</sub> which was followed (0.57  $\mu$ g g<sup>-1</sup>) by V<sub>4</sub>.

Combined effect of different levels of zinc and rice varieties showed significant differences on grain-2AP content in rice (Table 13). The highest grain-2AP content (1.41  $\mu$ g g<sup>-1</sup>) was recorded from Zn<sub>4</sub>V<sub>3</sub> treatment combination, whereas the lowest (0.36  $\mu$ g g<sup>-1</sup>) was observed from Zn<sub>2</sub>V<sub>1</sub> treatment combination.



#### **CHAPTER V**

## SUMMARY AND CONCLUSION

The experiment was conducted in the experimental field of Sher-e-Bangla Agricultural University, Sher-e-Bangla Nagar, Dhaka during the period of June to December 2017 to find out the influence of zinc on yield and quality of aromatic rice. Aromatic rice cultivars Dulhabhog, Chinigura, Khoisanne and Chiniatab were used as the test crops in this experiment. The experiment consisted of two factors: Factor A: Levels of Zn (4 levels) as- Zn<sub>1</sub>: 2.5 kg Zn ha<sup>-1</sup>, Zn<sub>2</sub>: 3.0 kg Zn ha<sup>-1</sup>, Zn<sub>3</sub>: 3.5 kg Zn ha<sup>-1</sup>, Zn<sub>4</sub>: 4.0 kg Zn ha<sup>-1</sup>; and Factor B: Aromatic rice variety (4 varieties) as-V<sub>1</sub>: Dulhabhog, V<sub>2</sub>: Chinigura, V<sub>3</sub>: Khoisanne and V<sub>4</sub>: Chiniatab. The two factors experiment was laid out in splitplot design with three replications. Data were recorded on yield attributes, yield and quality of aromatic rice and significant variation was observed for most of the studied characters.

In case of different levels of zinc, at 20, 40, 60, 80 DAT and harvest, the tallest plant (50.27, 81.00, 110.59, 116.54 and 119.42 cm, respectively) was recorded from Zn<sub>4</sub>, whereas the shortest plant (41.97, 70.29, 97.59, 102.35 and 105.67 cm, respectively) was observed from Zn<sub>1</sub>. At 20, 40, 60, 80 DAT and harvest, the highest number of tillers hill<sup>-1</sup> (4.60, 8.12, 13.65, 14.57 and 15.17, respectively) was found from Zn<sub>4</sub>, while the lowest number (4.02, 6.52, 11.57, 12.58 and 13.23, respectively) was recorded from Zn<sub>1</sub>. The highest chlorophyll content in flag leaf (42.22 mg g<sup>-1</sup>) was found from Zn<sub>4</sub> and the lowest (39.33 mg g<sup>-1</sup>) was recorded from Zn<sub>1</sub>. The highest number of effective tillers hill<sup>-1</sup> (12.37) was found from Zn<sub>4</sub>, while the lowest number (9.88) was recorded from Zn<sub>1</sub>. The lowest number (3.35) was observed from Zn<sub>1</sub>. The longest panicle (24.30 cm) was found from Zn<sub>4</sub>, whereas the shortest panicle (22.00 cm) was recorded from Zn<sub>1</sub>. The highest number of filled grains panicle<sup>-1</sup> (185.52) was found from Zn<sub>4</sub>, while the lowest number of 2.00 cm) was found from Zn<sub>4</sub>, whereas the shortest panicle (21.00 cm) was recorded from Zn<sub>4</sub>, while the lowest number of 2.00 cm) was recorded from Zn<sub>4</sub>, while the lowest number of 2.00 cm) was recorded from Zn<sub>4</sub>, while the lowest number of 2.00 cm) was recorded from Zn<sub>4</sub>, while the lowest number of 2.00 cm) was recorded from Zn<sub>4</sub>, while the lowest number of 2.00 cm) was recorded from Zn<sub>4</sub>, while the lowest number of 2.00 cm) was recorded from Zn<sub>4</sub>, while the lowest number of 2.00 cm) was found from Zn<sub>4</sub>, whereas the shortest panicle (22.00 cm) was recorded from Zn<sub>4</sub>, while the lowest number of 5.00 cm) was recorded from Zn<sub>4</sub>, while the lowest number of 5.00 cm) was found from Zn<sub>4</sub>, whereas the shortest panicle (22.00 cm) was found from Zn<sub>4</sub>, while the lowest number of 5.00 cm Zn<sub>1</sub>. The lowest nu

unfilled grains panicle<sup>-1</sup> (22.35) was recorded from Zn<sub>4</sub> and the highest number (26.28) was observed from Zn<sub>1</sub>. The highest number of total grains panicle<sup>-1</sup> (207.87) was found from Zn<sub>4</sub>, while the lowest number (189.65) was recorded from Zn<sub>1</sub>. The highest weight of 1000-grains (13.53 g) was recorded from Zn<sub>4</sub>, whereas the lowest weight (13.16 g) was observed from Zn<sub>1</sub>. The highest grain yield (2.56 t ha<sup>-1</sup>) was found from Zn<sub>4</sub> and the lowest (2.35 t ha<sup>-1</sup>) from Zn<sub>1</sub>. The highest straw yield (4.01 t ha<sup>-1</sup>) was recorded from Zn<sub>4</sub>, whereas the lowest (3.53 t ha<sup>-1</sup>) was observed from Zn<sub>1</sub>. The highest biological yield (6.57 t ha<sup>-1</sup>) was found from Zn<sub>4</sub>.

The highest length of grain (5.28 mm) was found from Zn<sub>4</sub> and the lowest length (5.12 mm) was recorded from Zn<sub>1</sub>. The highest breadth of grain (2.30 mm) was recorded from Zn<sub>4</sub>, while the lowest breadth (2.20 mm) was observed from Zn<sub>1</sub>. The highest weight of milled rice (71.66%) was recorded from Zn<sub>4</sub>, while the lowest weight (70.10%) was found from  $Zn_1$ . The highest weight of head rice (68.54%) was recorded from Zn<sub>4</sub>, whereas the lowest weight (66.34%) was observed from  $Zn_1$ . The highest weight of broken rice (3.76%) was observed from  $Zn_1$ , while the lowest weight (3.08%) from  $Zn_3$ . The highest rice and husk ratio (4.13) was recorded from  $Zn_4$  and the lowest (3.60) was observed from  $Zn_1$ . The highest protein content (8.94%) was recorded from Zn<sub>4</sub>, while the lowest (8.72%) from Zn<sub>1</sub>. The highest amylose content (23.35%) was recorded from Zn<sub>4</sub> and the lowest (22.18%) was observed from Zn<sub>1</sub>. The highest Zn content  $(0.151 \text{ mg g}^{-1})$  was found from Zn<sub>2</sub>, while the lowest  $(0.107 \text{ mg g}^{-1})$  was observed from Zn<sub>1</sub>. The highest proline content (20.31 mg  $g^{-1}$ ) was found from Zn<sub>4</sub>, while the lowest (18.62 mg  $g^{-1}$ ) was recorded from Zn<sub>1</sub>. The highest grain-2AP content (0.72  $\mu$ g g<sup>-1</sup>) was observed from Zn<sub>4</sub> whereas the lowest (0.65  $\mu$ g  $g^{-1}$ ) from Zn<sub>1</sub>.

For different rice varieties, at 20, 40, 60, 80 DAT and harvest, the tallest plant (49.44, 81.64, 110.34, 117.37 and 121.05 cm, respectively) was found from V<sub>1</sub>, while the shortest plant (44.09, 71.61, 99.32, 106.04 and 109.22 cm, respectively) was recorded from V<sub>3</sub>. At 20, 40, 60, 80 DAT and harvest, the highest number of tillers hill<sup>-1</sup> (4.58, 7.85, 13.68, 14.98 and 15.87, respectively) was observed from V<sub>1</sub>, whereas the lowest number (4.10, 7.08, 11.33, 12.30 and 12.68, respectively) was found from  $V_3$ . The highest chlorophyll content in flag leaf (42.54 mg  $g^{-1}$ ) was observed from V<sub>1</sub>, while the lowest (39.40 mg  $g^{-1}$ ) was recorded from  $V_3$ . The highest number of effective tillers hill<sup>-1</sup> (13.10) was recorded from  $V_1$ , whereas the lowest number (9.18) was found from  $V_3$ . The lowest number of non-effective tillers hill<sup>-1</sup> (2.77) was found from  $V_1$ , whereas the highest number (3.50) was recorded from V<sub>3</sub>. The longest panicle (25.43 cm)was observed from  $V_1$ , while the shortest panicle (21.84 cm) was found from  $V_3$ . The highest number of filled grains panicle<sup>-1</sup> (185.30) was observed from  $V_1$ , whereas the lowest number (163.62) was found from V<sub>3</sub>. The lowest number of unfilled grains panicle<sup>-1</sup> (21.82) was found from  $V_1$ , whereas the highest number (27.67) was recorded from V<sub>3</sub>. The highest number of total grains panicle<sup>-1</sup> (207.12) was observed from V<sub>1</sub>, whereas the lowest number (191.28) was recorded from V<sub>3</sub>. The highest weight of 1000-grains (13.87 g) was found from  $V_1$ , while the lowest weight (13.06 g) was recorded from  $V_2$ . The highest grain yield (2.73 t ha<sup>-1</sup>) was observed from V<sub>1</sub>, whereas the lowest (2.18 t ha<sup>-1</sup>) was found from V<sub>3</sub>. The highest straw yield (4.00 t ha<sup>-1</sup>) was found from V<sub>1</sub>, while the lowest (3.65 t ha<sup>-1</sup>) was recorded from V<sub>3</sub>. The highest biological yield (6.73) t ha<sup>-1</sup>) was found from V<sub>1</sub>, whereas the lowest (5.82 t ha<sup>-1</sup>) was observed from  $V_3$ . The highest harvest index (40.45%) was found from  $V_1$ , while the lowest (37.37%) was recorded from V<sub>3</sub>.

The highest length of grain (6.18 mm) was observed from  $V_3$ , the lowest length (4.76 mm) was found from  $V_1$ . The highest breadth of grain (2.42 mm) was found from  $V_3$ , whereas the lowest breadth (2.14 mm) was recorded from  $V_4$ . The highest weight of milled rice (73.06%) was observed from  $V_4$  and the lowest

weight (69.42%) was found from V<sub>1</sub>. The highest weight of head rice (69.53%) was found from V<sub>4</sub>, while the lowest weight (66.74%) was recorded from V<sub>1</sub>. The highest weight of broken rice (4.67%) was recorded from V<sub>3</sub>, whereas the lowest weight (2.24%) was observed from V<sub>2</sub>. The highest rice and husk ratio (4.40) was found from V<sub>4</sub>, while the lowest (3.37) was recorded from V<sub>1</sub>. The highest protein content (9.12%) was found from V<sub>3</sub>, whereas the lowest (8.61%) was observed from V<sub>4</sub>. The highest amylose content (24.99%) was observed from V<sub>3</sub>, while the lowest (21.93%) was found from V<sub>1</sub>. The highest Zn content (0.142 mg g<sup>-1</sup>) was observed from V<sub>3</sub>, whereas the lowest (0.114 mg g<sup>-1</sup>) was found from V<sub>1</sub>. The highest proline content (23.31 mg g<sup>-1</sup>) was found from V<sub>2</sub>, whereas the lowest (15.35 mg g<sup>-1</sup>) was observed from V<sub>3</sub>, while the lowest (0.54 µg g<sup>-1</sup>) was recorded from V<sub>1</sub>.

Due to the combined effect of different levels of zinc and rice varieties, at 20, 40, 60, 80 DAT and harvest, the tallest plant (54.77, 87.76, 120.78, 127.49 and 130.79 cm, respectively) was observed from  $Zn_4V_1$ , whereas the shortest plant (41.50, 63.35, 94.11, 100.47 and 101.13 cm, respectively) was found from  $Zn_1V_3$ treatment combination. At 20, 40, 60, 80 DAT and harvest, the highest number of tillers hill<sup>-1</sup> (5.00, 8.60, 15.13, 16.53 and 17.33, respectively) was recorded from  $Zn_4V_1$  treatment combination, while the lowest number (3.67, 6.13, 11.07, 11.80 and 12.13, respectively) was observed from  $Zn_1V_3$  treatment combination. The highest chlorophyll content in flag leaf (47.30 mg g<sup>-1</sup>) was found from  $Zn_3V_1$  treatment combination and the lowest (35.88 mg g<sup>-1</sup>) was recorded from  $Zn_1V_3$  treatment combination. The highest number of effective tillers hill<sup>-1</sup> (14.67) was recorded from  $Zn_4V_1$  treatment combination, while the lowest number (8.40) was observed from  $Zn_1V_3$  treatment combination. The lowest number of non-effective tillers hill<sup>-1</sup> (2.47) was observed from Zn<sub>4</sub>V<sub>4</sub> treatment combination, while the highest number (3.73) was found from  $Zn_1V_3$  treatment combination. The longest panicle (27.39 cm) was recorded from Zn<sub>4</sub>V<sub>1</sub> treatment combination, whereas the shortest panicle (20.33 cm) was observed from Zn<sub>1</sub>V<sub>3</sub>

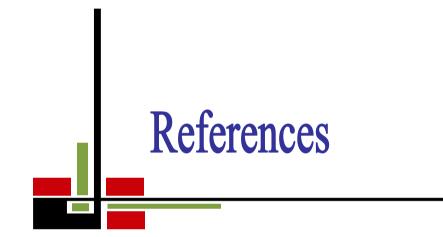
treatment combination. The highest number of filled grains panicle<sup>-1</sup> (202.13) was recorded from  $Zn_4V_1$  treatment combination and the lowest number (152.00) was observed from Zn<sub>1</sub>V<sub>3</sub> treatment combination. The lowest number of unfilled grains panicle<sup>-1</sup> (20.60) was observed from  $Zn_4V_1$  treatment combination and the highest number (30.80) was found from  $Zn_1V_3$  treatment combination. The highest number of total grains panicle<sup>-1</sup> (222.73) was recorded from  $Zn_4V_1$ treatment combination and the lowest number (181.00) was observed from Zn<sub>4</sub>V<sub>3</sub> treatment combination. The highest weight of 1000-grains (14.40 g) was observed from  $Zn_4V_1$  treatment combination, whereas the lowest weight (12.74) g) was found from  $Zn_1V_2$  treatment combination. The highest grain yield (2.94 ha<sup>-1</sup>) was found from  $Zn_4V_1$  treatment combination, while the lowest (2.05 t ha<sup>-1</sup>) was recorded from Zn<sub>1</sub>V<sub>3</sub> treatment combination. The highest straw yield (4.30 ha<sup>-1</sup>) was observed from  $Zn_4V_1$  treatment combination, whereas the lowest (3.32) t ha<sup>-1</sup>) was found from Zn<sub>1</sub>V<sub>3</sub> treatment combination. The highest biological yield (7.24 ha<sup>-1</sup>) was recorded from  $Zn_4V_1$  treatment combination and the lowest  $(5.37 \text{ t ha}^{-1})$  was observed from  $Zn_1V_3$  treatment combination. The highest harvest index (41.21%) was recorded from  $Zn_3V_1$  treatment combination and the lowest (35.63%) was found from Zn<sub>3</sub>V<sub>3</sub> treatment combination.

The highest length of grain rice (6.30 mm) was recorded from  $Zn_4V_3$  treatment combination, while the lowest length (4.59 mm) was observed from  $Zn_1V_1$ treatment combination. The highest breadth of grain rice (2.42 mm) was observed from  $Zn_2V_3$  treatment combination, while the lowest breadth (2.03 mm) was found from  $Zn_1V_2$  treatment combination. The highest weight of milled rice (75.55%) was recorded from  $Zn_4V_4$  treatment combination and the lowest weight (65.45%) was observed from  $Zn_4V_2$  treatment combination. The highest weight of head rice (72.33%) was recorded from  $Zn_4V_4$  treatment combination, whereas the lowest weight (63.34%) was found from  $Zn_4V_2$ treatment combination. The highest weight of broken rice (5.03%) was observed from  $Zn_4V_3$  treatment combination, while the lowest weight (1.58%) was found from  $Zn_3V_2$  treatment combination. The highest rice and husk ratio (5.27) was observed from Zn<sub>4</sub>V<sub>4</sub> treatment combination, whereas the lowest (2.73) was found from Zn<sub>4</sub>V<sub>3</sub> treatment combination. The highest protein content (9.25%) was observed from Zn<sub>1</sub>V<sub>3</sub> treatment combination, while the lowest (8.37%) was found from Zn<sub>1</sub>V<sub>4</sub> treatment combination. The highest amylose content (26.05%) was recorded from Zn<sub>4</sub>V<sub>3</sub> treatment combination, whereas the lowest (20.86%) was observed from Zn<sub>1</sub>V<sub>2</sub> treatment combination. The highest Zn content (0.161 mg g<sup>-1</sup>) was observed from Zn<sub>2</sub>V<sub>3</sub> treatment combination and the lowest (0.095 mg g<sup>-1</sup>) was found from Zn<sub>1</sub>V<sub>1</sub> treatment combination. The highest proline content (26.74 mg g<sup>-1</sup>) was recorded from Zn<sub>4</sub>V<sub>2</sub> treatment combination and the lowest (11.71 mg g<sup>-1</sup>) was observed from Zn<sub>1</sub>V<sub>1</sub> treatment combination. The highest grain-2AP content (1.41 µg g<sup>-1</sup>) was recorded from Zn<sub>4</sub>V<sub>3</sub> treatment combination, whereas the lowest (0.36 µg g<sup>-1</sup>) was observed from Zn<sub>2</sub>V<sub>1</sub> treatment combination.

But 4.0 kg Zn ha<sup>-1</sup> and aromatic rice variety Khoisanne showed best performance when considered yield with protein, amylose, zinc and 2-AP content but not on proline.

Considering the results of the present experiment, further studies in the following areas may be suggested:

- Such study is needed to be repeated in different agro-ecological zones (AEZ) of Bangladesh for the evaluation of regional adaptability,
- 2. Other management practices may be used for further study, and
- 3. Other combination of organic manures and chemicals fertilizer may be used for further study to specify the specific combination.



#### REFERENCES

- Alam, M.S., Biswas, B.K., Gaffer, M.A. and Hossain, M.K. (2012). Efficiency of weeding at different stages of seedling emergence in direct-seeded aus rice. *Bangladesh J. Sci. Ind. Res.* **30**(4): 155-167.
- Ali, H., Sawar, N., Hasnain, Z., Ahmad, S. and Hussain, A. (2016). Zinc fertilization under optimum soil moisture condition improved the aromatic rice productivity. *Philippine J. Crop Sci.* 41(2): 71-78.
- Amin, M.R., Hamid, A., Choudhury, R.U., Raquibullah, S.M. and Asaduzzaman M. (2006). Nitrogen fertilizer effect on tillering, dry matter production and yield of traditional varieties of rice. *Intl. J. Suatain. Crop Prod.* 1(1): 17-20.
- AOAC-Association of official Analytical Chemist. (1990). Official methods of analysis. Association of official Analytical Chemist (15th edn.), AOAC, Washington, DC, USA.
- Ashraf, U., Kanu, A.S., Deng, Q., Mo, Z., Pan, S., Tian, H., Tang, X. (2017). Lead (Pb) toxicity; physio-biochemical mechanisms, grain yield, quality, and pb distribution proportions in scented rice. *Frontiers in Plant Sci.* 8: 1-17.
- Ashrafuzzaman, M., Islam, M.R., Ismail, M.R., Shahidullah, S.M. and Hanafi, M. (2009). Evaluation of six aromatic rice varieties for yield and yield contributing characters. *Intl. J. Agril. Biol.* **11**: 616-620.
- Baradi, M.A.U. and Martinez, N.G.T. (2015). 2-Acetyl-1-pyrroline levels in fragrant rice as affected by storage condition and packaging. *Philippine Agril. Sci.* 98(2): 142-147.
- Bates, L., Waldren, R., Teare, I. (1973). Rapid determination of free proline for water-stress studies. *Plant Soil*. **39**(1): 205-207.

- BBS (Bangladesh Bureau of Statistics). (2015). The Yearbook of Agricultural Statistics of Bangladesh. Statistics Div., Minis. Plan. Govt. peoples Repub. Bangladesh, Dhaka, p. 129.
- Bhowmick, N. and Nayak, R.L. (2000). Response of hybrid rice (*Oryza sativa*) varieties to nitrogen, phosphorus and potassium fertilizers during dry (Boro) season in West Bengal. *Indian J. Agron.* **45**(2): 323-326.
- Bhuiyan, M.S.H., Zahan, A., Khatun, H., Iqbal, M., Alam, F. and Manir, M.R. (2014). Yield performance of newly developed test crossed hybrid rice variety. *Intl. J. Agron. Agril. Res.* 5(4): 48-54.
- Bhuiyan, N.I. (2004). The hybrid rice program for Bangladesh. In: 'Hybrid Rice in Bangladesh: Progress and Future Strategies'. pp. 3-5. Bangladesh Rice Res. Inst. Publication No. 138.
- Broadley, M.R., White, P.J., Hammond, J.P., Zelko, I., and Lux, A. (2007). Zinc in plants. *New Phytol.* **173**: 677-702.
- BRRI (Bangladesh Rice Research Institute). (2011). Annual Report for 2009-10.Bangladesh Rice Research Institute, Joydebpur, Gazipur, Bangladesh.
- BRRI. (2016). Adhunik Dhaner Chash, Joydevpur, Gazipur. P. 34.
- Buttery, R.G. and Ling, L.C. (1982). The 2-Acetyl-1-pyrroline, an important aroma component of cooked rice. *Chem Ind. (Lond)*. **12**(4): 958-963.
- Cakmak. I., Kalayci, M., Ekiz, H., Braun, H. and Kiline, J. (2002). Effect of foliar spray and sources of zinc on yield, zinc content and uptake by rice grown in a vertisol of central India. *Intl. J. Chem. Stud.* 5(2): 35-38.
- Chaturvedi, S., Lal, P., Singh, A.P. and Tripathi, M.K. (2004). Agronomic and morpho-physiological analysis of growth and productivity in hybrid rice (*Oryza sativa* L.). Ann. Biol. 20(2): 233-238.

- Chaudhary, S.K., Thakur, S.K., and Pandey, A.K. (2007). Response of wet land rice to nitrogen and zinc. *Oryza*. **44**(1): 31-34.
- Cheema, N.M., Ullah, N. and Khan, N.U. (2006). Effect of zinc on the panicle structure and yield of coarse Rice IR-6. *Pak. J. Agril. Res.* **19**(4): 34-37.
- Chowdhury, S.A., Paul, S.K. and Sarkar, M.A.R. (2016). Yield performance of fine aromatic rice in response to variety and level of nitrogen. J. Env. Sci. Natural Resour. 9(1): 41-45.
- Dixit, V., Parihar, A.K.S. and Shukla, G. (2012). Effect of sulphur and zinc on yield quality and nutrient uptake of hybrid rice in sodic soil. J. Agril. Sci. Tech. 1(2): 74-79.
- Dou, F., Soriano, J., Tabien, R.E., Chen, K. (2016). Soil texture and cultivar effects on rice (*Oryza sativa*, L.) grain yield, yield components and water productivity in three water regimes. *Plos One*. **11**(3): 15-21.
- Edris, K.M., Islam, A.T.M.T., Chowdhury, M.S. and Haque, A.K.M.M. (1979). Detailed Soil Survey of Bangladesh, Dept. Soil Survey, Govt. People's Republic of Bangladesh. p. 112.
- FAO (Food and Agriculture Organization). (1988). Production Yearbook for 1998.FAO, UN. Rome, Italy. p. 118.
- FAO (Food and Agriculture Organization). (2014). FAO Production Yearbook,Food and Agriculture Organization, Rome, Italy. pp. 59-78.
- Farooq, M., Abdul, W., Kobayashi, N., Daisuke, F. and Basra, Shahzad, B. (2009). Plant drought stress: effects, mechanisms and management. *Agron. Sust. Dev.* 29(10): 1051-1061.

- Fatema, K., Rasul, M.G., Mian M.A.K. and Rahman, M.M. (2011). Genetic Variability for grain quality traits in aromatic rice (*Oryza sativa* L). *Bangladesh J. Pl. Breed. Genet.* 24(2): 19-24.
- Fitzgerald, M.A., McCouch, S.R. and Hall, R.D. (2009). Not just a grain of rice: The quest for quality. *Cell Press.* 3: 133-39.
- Ghasal, P.C., Shivay, Y.S., Pooniya, V., Choudhary, M. and Verma, R.K. (2018). Zinc partitioning in basmati rice varieties as influenced by Zn fertilization. *The Crop J.* 6: 136-147.
- Ghosh, M. (2001). Performance of hybrid and high-yielding rice varieties in Teraj region of West Bengal. *J. Intl. Academicians*. **5**(4): 578-581.
- Gomez, K.A. and Gomez, A.A. (1984). Statistically procedures for agricultural research. 2<sup>nd</sup> edition. An International Rice Research Institute Book. A wiley-Inter science Publication, New York, 28. 1984. pp. 442-443.
- Guilani, A.A., Siadat, S.A. and Fathi, G. (2003). Effect of plant density and seedling age on yield and yield components in 3 rice cultivars in Khusestan growth conditions. *Iranian J. Agril. Sci.* 34(2): 427-438.
- Haque, M. and Biswash, M.R. (2014). Characterization of commercially cultivated hybrid rice in Bangladesh. *World J. Agril. Sci.* **10**(5): 300-307.
- Haque, M.M., Pramanik, H.R., Biswas, J.K., Iftekharuddaula, K.M. and Mirza Hasanuzzaman, M. (2015). Comparative performance of hybrid and elite inbred rice varieties with respect to their source-sink relationship. *The Scientific World J.* 15: 1-11.
- Hosain, M.T., Ahamed, M.T., Haque, K.U., Islam, M.M., Fazle Bari, M.M. and Mahmud, J.A. (2014). Performance of hybrid rice (*Oryza sativa* L.) varieties at different transplanting dates in *aus* season. *App. Sci. Report.* 1(1): 1-4.

- Huang, M. and Yan, K. (2016). Leaf photosynthetic performance related higher radiation use efficiency and grain yield in hybrid rice. *Field Crops Res.* 193: 87-93.
- Huang, Z.L., Tang, X.R., Wang, Y.L., Chen, M.J., Zhao, Z.K., Duan, M.Y. (2012). Effects of increasing aroma cultivation on aroma and grain yield of aromatic rice and their mechanism. *Sci. Agril. Res.* 45(6): 1054-1065.
- IRRI [International Rice Research Institute] (2000). Nutritional disorders and nutrient management in rice. International Rice Research Institute, Manila, Philippines.
- Ishitani, K. and Fushimi, C. (1994). Influence of pre and post-harvest condition on 2-Acetyl-1-pyrroline concentration in aromatic rice. *The Koryo*, **183**: 73-80.
- Islam, M.S., Bhuiya, M.S.U., Rahman, S. and Hussain, M.M. (2010). Evaluation of SPAD and LCc based nitrogen management in rice (*Oryza sativa* L.)," *Bangladesh J. Agril. Res.* 34(4): 661-672.
- Islam, M.S.H., Bhuiyan, M.S.U., Gomosta, A.R., Sarkar, A.R. and Hussain, M.M. (2009). Evaluation of growth and yield of selected hybrid and inbred rice varieties grown in net house during transplanted aman season. *Bangladesh J. Agril. Res.* 34(1): 67-73.
- Jahan, S., Sarkar, M.A.R. and Paul, S.K. (2017). Variations of growth parameters in transplanted Aman rice (cv. BRRI dhan39) in response to plant spacing and fertilizer management. *Archives Agril. Env. Sci.* 2(1): 1-5.
- Jisan, M.T., Paul, S.K. and Salim, M. (2014). Yield performance of some transplant aman rice varieties as influenced by different levels of nitrogen. *J. Bangladesh Agril. Univ.* 12(2): 321-324.


- Julfiquar, A.W., Haque, M.M., Haque, A.K.G.M.E. and Rashid, M.A. (2008). Current status of hybrid rice research and future program in Bangladesh. Proc. Workshop on use and development of hybrid rice in Bangladesh, held at BARC, 18-19, May, 2008.
- Juliano. (1971). A simplified assay for milled rice amylose. *Cereal Sci. Today*. **16**: 334-338.
- Kabeya, M.J. and Shankar, A.G. (2013). Effect of different levels of zinc on growth and uptake ability in rice zinc contrast lines (*Oryza Sativa* L.). *Asian J. Plant Sci. Res.* 3(3): 112-116.
- Kanfany, G., El-Namaky, R., Ndiaye, K., Traore, K. and Ortiz, R. (2014). Assessment of rice inbred lines and hybrids under low fertilizer levels in Senegal. *Sustainability*. 6: 1153-1162.
- Khalifa, A.A.B.A. (2009). Physiological evaluation of some hybrid rice varieties under different sowing dates. *Australian J. Crop Sci.* **3**(3): 178-183.
- Khatun, M.K., Hasan, M.K., Rumi, M.S., Sabagh, A.E.L. and Islam, M.S. (2018). Response of growth and yield attributes of aromatic rice to cow dung and zinc fertilization. *Azarian J. Agril.* 5(5): 151-159.
- Kumar, V. and Ladha, J.K. (2011). Direct seeding of rice: recent developments and future research needs. In: Donald, L.S. (Ed.), Advances in Agronomy. Academic Press. p. 297-413.
- Lei, S., Wang, C.C., Ashraf, U., Mo, Z.W., Nawaz, M., Ashraf, I., Muzaffar, W., Liu, S.J. and Tang, X.R. (2017). Exogenous application of mixed micronutrients improves yield, quality, and 2-Acetyl-1-Pyrroline contents in fragrant rice. *Appl. Ecol. Env. Res.* **15**(3): 1097-1109.

- Mahamud J.A., Haque, M.M. and Hasanuzzaman, M. (2013). Growth, dry matter production and yield performance of transplanted aman rice varieties influenced by seedling densities per hill. *Intl. J. Sustain. Agril.* 5(1): 16-24.
- Mandavi, F., Eamaili, M.A., Pirdashti, H. and Fallah, A. (2004). Study on the physiological and morphological indices among the modern and old rice (*Oryza sativa* L.) genotypes: New directions for a diverse planet. Proc. 4th Int. Crop Sci. Congress; Brisbane, Australia.
- Mandira, B., Kumar, S., Chakraborty, D., Kapil, A.C. and Nath, D.J. (2016). Performance of rice variety Gomati in front line demonstration under rainfed condition of south Tripura district. *Intl. J. Agril. Sci.* 8(63): 3555-3556.
- Mannan, M.A., Bhuiya, M.S.U., Akand, M.M. and Rana, M.M. (2012).
  Influence of date of planting on the growth and yield of locally popular traditional aromatic rice varieties in *Boro* season. *J. Sci. Foundation*. **10**(1): 20-28.
- Masum, M. (2009). Impact of hybrid rice on Bangladesh. In: 'The Guardian''. pp. 56-58.
- Masum, S.M., Ali, M.H. and Ullah, J. (2008). Growth and yield of two T. aman rice varieties as affected by seedling number per hill and urea supper granules. *J. Agril. Educ. Technol.* **11**(1&2): 51-58.
- Murali, M.K. and Setty, R.A. (2004). Effect of fertilizer, vermicompost and triacontanol on growth and yield of scented rice. *Oryza*. **41**(1&2): 57-59.
- Murthy, K.N.K., Shankaranarayana, V., Murali, K. and Jayakumar, B.V. (2004). Effect of different dates of planting on spikelet sterility in rice genotypes (*Oryza sativa* L.). *Res. Crops.* 5(2/3): 143-147.

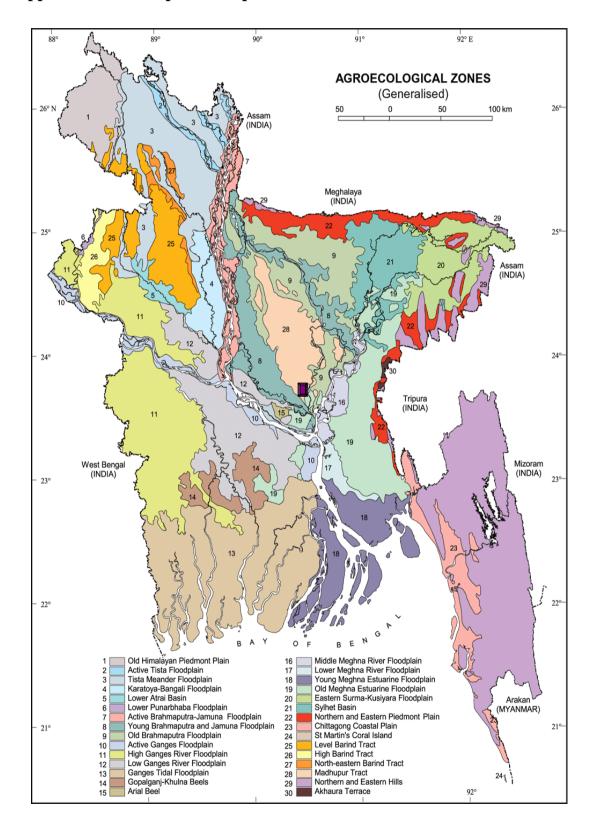
- Mustafa, G., Enshanullah., Akbar, N., Qaisrani, S.A., Iqbal, A., Khan, Z.H., Jabran, K., Chattha, A.A., Trethowan, R., Chattha, T., and Atta, B.M. (2011). Effect of zinc application on growth and yield of rice. *Intl. J. Agro Vet. Med. Sci.* 5(6): 530-535.
- Muthukumararaja, T.M. and Sriramachandrasekharan, M.V. (2012). Effect of zinc on yield, zinc nutrition and zinc use efficiency of lowland rice. J. Agril. Technol. 8(2): 551-561.
- Naik, S.K. and Das, D.K. (2007). Effect of split application of zinc on yield of rice (*Oryza sativa* L.) in an inceptisol. *Arch. Agron. Soil Sci.* 53: 305-313.
- Prakash, N.B. (2010). Different sources of silicon for rice farming in Karnataka. Paper presented in Indo-US workshop on silicon in agriculture, held at University of Agricultural Sciences, Bangalore, India, 25-27<sup>th</sup> February 2010, p. 14.
- Prasad, R. (2006). Zinc in soils and in plants, human & animal nutrition. *Indian J Fertil.* **2**(9): 103-119.
- Pruneddu, G. and Spanu, A. (2001). Varietal comparison of rice in Sardinia. *Informatore Agrario.* **57**(5): 47-49.
- Rehman, H., Tariq, A., Muhammad, F.W. and Rengel, A. (2012). Zinc nutrition in rice production systems: a review. *Plant and Soil*. p. 65.
- Roy, D. and Bandyopadhyay, A.K. (2014). Factors contributing towards adoption of aromatic rice production technology in Nadia district of West Bengal. J. Crop Weed. 10(2): 166-169.
- Roy, S.K.B. (2006). Increasing yield in irrigated boro rice through indica/japonica improved lines in West Bengal, India. Proc. Int. Rice Res. Conf. Rice research for food security and poverty alleviation. 22 July, 2006.

- Salem, A.K.M., Elkhoby, W.M., Abou-Khalifa, A.B. and Ceesay, M. (2011). Effect of nitrogen fertilizer and seedling age on inbred and hybrid rice varieties. *American-Eurasian J. Agril. Env. Sci.* 11(5): 640-646.
- Samonte, S.O.P.B., Tabien, R.E. and Wilson, L.T. (2011). Variation in yield related traits within variety in large rice yield trials. *Texas Rice*. 11(5): 9-11.
- Sarkar, S.C., Akter, M., Islam, M.R. Haque, M.M. (2016). Performance of five selected hybrid rice varieties in *Aman* season. *J. Plant Sci.* **4**(2): 72-79.
- Sarkar, S.K., Sarkar, M.A.R., Islam, N. and Paul, S.K. (2014). Yield and quality of aromatic fine rice as affected by variety and nutrient management. J. Bangladesh Agril. Univ. 12(2): 279-284.
- Shaloie, M., Gilani, A. and Siadat, S.A. (2014). Evaluation of sowing date effect on hybrid rice lines production in dry-bed of Khuzestan. *Intl. Res. J. Appl. Basic Sci.* 8(7): 775-779.
- Sharma, S.K. and Haloi, B. (2001). Characterization of crop growth variables in some selected rice cultivars of Assam. *Indian J. Plant Physiol.* 6(2): 166-171.
- Singh, A.K., Manibhushan. K., Meena, M.K., and Upadhyaya, A. (2012). Effect of sulphur and zinc on rice performance and nutrient dynamics in plants and soils of Indo gangetic plains. J. Agril. Sci. 4(11): 162
- Suman, B.M. and Sheeja, K.R. (2018). A review on zinc and boron nutrition in rice. *J. Appl. Natural Sci.* **10**(4): 1180 -1186.
- Sumon, M.J.I., Roy, T.S., Haque, M.N., Ahmed, S. and Mondal, K. (2018). Growth, yield and proximate composition of aromatic rice as influenced by inorganic and organic fertilizer management. *Not Sci. Biol.* 10(2): 211-219.

- Tang, X.R. and Wu, L. (2006). Effect of application of Zinc, Iron and Lanthanum on contents of aroma in brown rice and proline in flag leaf of aromatic rice. *Hybrid Rice*. 21(6): 69-72.
- Tian, H., Li, G.X., Yuan, H.M., Zhong, K.Y., Duan, M.Y., Wu, L., Tang, X.R. (2009). Studies on the cultivation techniques characterized by enhancing source, activating sink and improving quality for double-cropping super rice II. Effects of a rice quality promoter on source, sink and grain quality. *Hybrid Rice*. 24(1): 78-81.
- Ullah, K.M.I.I., Sarken, A.K. and Faruk-E-Alam. A.K.M. (2001). Zinc sulphate on the yield and quality of *aman* rice (BRRI dhan11). *Bangladesh J. Agril. Dev.* 14(1-2): 25-30.
- USDA (United States Department of Agriculture). (2015). World agricultural production, foreign agricultural service, circular series wap. p. 9.
- Wagan, S.A., Mustafa, T., Noonari, S., Memon, Q.U. and Wagan, T.A. (2015). Performance of hybrid and conventional rice varieties in Sindh, *Pakistan. J. Econ. Sustain. Dev.* 6: 114-117.
- Wang, J.L., Xu, Z.J. and Yi, X.Z. (2006). Effects of seedling quantity and row spacing on the yields and yield components of hybrid and conventional rice in northern China. *Chinese J. Rice Sci.* 20(6): 631-637.
- Witham, H., Blaydes, D.F. and Devlin, R.M. (1986). Exercises in plant physiology. 2<sup>nd</sup> edition. PWS Publishers, Boston. USA. p. 128-131.
- Xie, W., Wang, G. and Zhang, Q. (2007). Potential production simulation and optimal nutrient management of two hybrid rice varieties in Jinhua, Zhejiang Province. J. Zhejiang Univ. Sci. 8(7): 486-492.
- You Z.L., Xiao, Y., Mei, E. and Qing, S.Z. (2012). Effects of lodging at different filling stages on rice yield and grain quality. *Rice Sci.* **19**(4): 315-319.



#### **APPENDICES**



Appendix I. The Map of the experimental site

Appendix II.	Monthly record of air temperature, relative humidity,
	rainfall, and sunshine (average) of the experimental site
	during the period from June to December 2017

Month (2017)	Air tempe	rature ( <sup>0</sup> C)	Relative	Rainfall	Sunshine
Wonun (2017)	Maximum	Minimum	humidity (%)	(mm)	(hr)
June	32.4	25.5	81	228	5.7
July	36.8	24.9	87	573	5.5
August	35.2	23.3	85	303	6.2
September	33.7	22.6	82	234	6.8
October	26.6	19.5	79	34	6.5
November	25.1	16.2	77	07	6.7
December	22.6	13.4	74	00	6.6

Source: Bangladesh Meteorological Department (Climate & weather division) Agargoan, Dhaka-1207

# Appendix III. Soil characteristics of experimental field as analyzed by Soil Resources Development Institute (SRDI), Khamarbari, Farmgate, Dhaka

# A. Morphological characteristics of the experimental field

Morphological features	Characteristics
Location	Experimental field, SAU, Dhaka
AEZ	Madhupur Tract (28)
General Soil Type	Shallow red brown terrace soil
Land type	High land
Soil series	Tejgaon
Topography	Fairly leveled

## B. Physical and chemical properties of the initial soil

Characteristics	Value
% Sand	26
% Silt	43
% clay	31
Textural class	Sandy loam
pH	5.9
Catayan exchange capacity	2.64 meq 100 g/soil
Organic matter (%)	1.15
Total N (%)	0.03
Available P (ppm)	20.00
Exchangeable K (me/100 g soil)	0.10
Available S (ppm)	45

Appendix IV. Analysis of variance of the data on plant height at different days after transplanting (DAT) and harvest as influenced by supplementation of zinc and different aromatic rice varieties

Source	Degrees		Mean square					
of	of			Plant height (cm) at				
variation	freedom	20 DAT	40 DAT	60 DAT	80 DAT	Harvest		
Replication	2	0.156	1.275	4.769	4.829	7.787		
Levels of Zn (A)	3	167.248**	291.056**	412.479**	505.266**	476.296**		
Error	6	5.136	7.113	47.263	19.446	21.246		
Rice varieties (B)	3	58.102**	203.951**	257.409**	264.612**	291.415**		
Interaction (A×B)	9	21.708*	27.934*	134.223*	163.694**	172.980**		
Error	24	8.840	11.219	50.046	39.952	27.243		

\*\*: Significant at 0.01 level of significance; \*: Significant at 0.05 level of significance

Appendix V. Analysis of variance of the data on number of tillers hill<sup>-1</sup> at different days after transplanting (DAT) and harvest as influenced by supplementation of zinc and different aromatic rice varieties

Source	Degrees		Mean square					
of	of			Tillers hill <sup>-1</sup> (No.) at				
variation	freedom	20 DAT	40 DAT	60 DAT	80 DAT	Harvest		
Replication	2	0.006	0.026	0.092	0.413	0.676		
Levels of Zn (A)	3	0.838**	6.562**	10.585**	9.350**	9.130**		
Error	6	0.007	0.145	0.391	0.576	0.819		
Rice varieties (B)	3	0.522**	1.224**	12.329**	14.903**	20.957**		
Interaction (A×B)	9	0.156*	2.408**	1.694*	2.199**	2.320**		
Error	24	0.056	0.257	0.617	0.401	0.471		

\*\*: Significant at 0.01 level of significance; \*: Significant at 0.05 level of significance

Appendix VI. Analysis of variance of the data on chlorophyll content in flag leaf, effective and non-effective tillers hill<sup>-1</sup> and panicle length as influenced by supplementation of zinc and different aromatic rice varieties

Source	Degrees	Mean square						
of	of	Chlorophyll content in	Effective tillers	Non-effective tillers hill <sup>-1</sup>	Panicle length			
variation	freedom	flag leaf (mg $g^{-1}$ )	hill <sup>-1</sup> (No.)	(No.)	(cm)			
Replication	2	0.322	0.646	0.001	0.445			
Levels of Zn (A)	3	19.360**	14.789**	0.699**	13.397*			
Error	6	0.438	0.757	0.025	2.003			
Rice varieties (B)	3	21.222**	32.151**	1.226**	27.724**			
Interaction (A×B)	9	45.280**	2.101**	0.072*	8.420**			
Error	24	4.324	0.404	0.027	1.598			

\*\*: Significant at 0.01 level of significance; \*: Significant at 0.05 level of significance

Appendix VII. Analysis of variance of the data on filled, unfilled and total grains panicle<sup>-1</sup> and weight of 1000-grains as influenced by supplementation of zinc and different aromatic rice varieties

Source	Degrees	Mean square					
of	of	Filled grains panicle <sup>-1</sup>	Unfilled grains panicle <sup>-1</sup>	Total grains panicle <sup>-1</sup>	Weight of 1000-grains		
variation	freedom	(No.)	(No.)	(No.)	(g)		
Replication	2	2.526	0.606	5.072	0.003		
Levels of Zn (A)	3	1174.046**	44.480*	779.779*	0.350 <sup>NS</sup>		
Error	6	86.692	6.653	117.562	0.155		
Rice varieties (B)	3	1007.349**	72.411**	540.238**	1.585**		
Interaction (A×B)	9	321.492**	17.630**	469.373**	0.436*		
Error	24	91.353	2.353	99.453	0.171		

\*\*: Significant at 0.01 level of significance; \*: Significant at 0.05 level of significance

supplementation of zinc and different aromatic rice varieties Source Degrees Mean square of of Grain yield Straw yield **Biological yield** Harvest index  $(t ha^{-1})$ variation  $(t ha^{-1})$ freedom  $(t ha^{-1})$ (%)

0.017

0.025

0.538\*\*

0.256\*\*

0.395\*\*

0.045

Appendix VIII. Analysis of variance of the data on grain, straw and biological yield and harvest index as influenced by

\*\*: Significant at 0.01 level of significance;

2

3

6

3 9

24

Replication

Error

Error

Levels of Zn (A)

Rice varieties (B)

Interaction (A×B)

\*: Significant at 0.05 level of significance;

NS: Non significant

0.027

0.084

1.127\*\*

1.661\*\*

0.326\*

0.160

0.378

1.761

2.801<sup>NS</sup>

20.264\*\*

4.685\*

2.006

Appendix IX. Analysis of variance of the data on length and breadth of grain rice, weight of milled, head and broken rice and rice and husk ratio as influenced by supplementation of zinc and different aromatic rice varieties

Source	Degrees	Mean square					
of	of	Length of grain	Breadth of	Weight of	Weight of head	Weight of	Rice and husk
variation	freedom	rice (mm)	grain rice (mm)	milled rice (%)	rice (%)	broken rice (%)	ratio
Replication	2	0.013	0.0001	0.169	3.208	2.972	0.014
Levels of Zn (A)	3	$0.062^{NS}$	0.022**	5.449**	11.149*	1.238**	0.662 <sup>NS</sup>
Error	6	0.033	0.010	1.829	1.867	0.136	0.430
Rice varieties (B)	3	5.163**	0.197**	34.767**	19.980**	13.740**	2.762**
Interaction (A×B)	9	0.371**	0.025*	18.279**	19.874**	6.328**	1.018*
Error	24	0.026	0.009	3.805	4.092	0.504	0.362

\*\*: Significant at 0.01 level of significance; \*: Significant at 0.05 level of significance; NS: Non significant

0.003

0.027

 $0.108^{\overline{\mathrm{NS}}}$ 

0.617\*\*

0.118\*

0.047

Source	Degrees	Mean square					
of	of	Protein content	Amylose content	Zn content (mg $g^{-1}$ )	Proline content (mg $g^{-1}$ )	Grain-2AP ( $\mu g g^{-1}$ )	
variation	freedom	(%)	(%)	on dry weight basis	on dry weight basis	on dry weight basis	
Replication	2	0.006	1.469	0.0001	0.020	0.0001	
Levels of Zn (A)	3	0.108*	3.053 <sup>NS</sup>	0.004**	6.211**	0.010*	
Error	6	0.022	2.785	0.0001	0.399	0.001	
Rice varieties (B)	3	0.573**	26.107**	0.002**	150.952**	0.393**	
Interaction (A×B)	9	1.019**	2.369*	0.0001**	35.580**	0.312**	
Error	24	0.109	0.945	0.0001	1.279	0.001	

Appendix X. Analysis of variance of the data on protein, amylose, Zn, proline and 2-AP content as influenced by supplementation of zinc and different aromatic rice varieties

\*\*: Significant at 0.01 level of significance; \*: Significant at 0.05 level of significance;

NS: Non significant

Appendix XI. Photographs of the experiment



Plate 1. Experimental plot at tillering stage



Plate 2. Experimental Plot at Panicle Initiation Stage



Plate 3. Length of panicle of different aromatic rice variety



Plate 4. Length of grain of different aromatic rice variety