## EFFECTIVENESS OF SOME INSECTICIDES FOR CONTROLLING ONION THRIPS (*Thrips tabaci* Lindeman) IN ONION

## **MD. MIZANUR RAHAMAN**



## DEPARTMENT OF ENTOMOLOGY SHER-E-BANGLA AGRICULTURAL UNIVERSITY DHAKA 1207

**JUNE, 2015** 

## EFFECTIVENESS OF SOME INSECTICIDES FOR CONTROLLING ONION THRIPS (*Thrips tabaci* Lindeman) IN ONION

BY

#### **MD. MIZANUR RAHAMAN**

#### **REGISTRATION NUMBER: 09-03555**

A thesis Submitted to the Faculty of Agriculture, Sher-e-Bangla Agricultural University, Dhaka in partial fulfillment of the requirements for the degree of

## MASTER OF SCIENCE (MS) IN ENTOMOLOGY

**SEMESTER: JANUARY-JUNE, 2015** 

**Approved by:** 

(Dr. Md. Mizanur Rahman) Supervisor & Professor Department of Entomology SAU, Dhaka (Dr. S.M. Mizanur Rahman) Co-supervisor & Associate Professor Department of Entomology SAU, Dhaka

Dr. Mohammed Sakhawat Hossain Associate Professor & Chairman Department of Entomology & Examination Committee

# Dedicated To

# My Beloved Parents



Memo No: SAU/Entomology/

## CERTIFICATE

This is to certify that thesis entitled, "Effectiveness of Some Insecticides for Controlling Onion Thrips (*Thrips tabaci* Lindeman) in Onion" submitted to the Faculty of Agriculture, Sher-e-Bangla Agricultural University, Dhaka, in partial fulfillment of the requirements for the degree of Master of Science in Entomology, embodies the result of a piece of bona fide research work carried out by Md. Mizanur Rahaman, Registration No. 09-03555 under my supervision and guidance. No part of the thesis has been submitted for any other degree or diploma.

I further certify that any help or source of information, as has been availed of during the course of this investigation has duly been acknowledged.

Dated: Place: Dhaka, Bangladesh

Dr. Md. Mizanur Rahman Supervisor & Professor Department of Entomology SAU, Dhaka

#### **ACKNOWLEDGEMENTS**

The author first wants to articulate his enormous wisdom of kindness to the Almighty Allah for His never ending blessing, protection, regulation, perception and assent to successfully complete the Master of Science in Entomology.

The author like to express his deepest sense of gratitude and sincere appreciation to his honorable supervisor Dr. Md. Mizanur Rahman, Professor, Department of Entomology, Sher-e-Bangla Agricultural University (SAU), Dhaka, Bangladesh, for his continued supervision, support, encouragement, practical criticism and invaluable suggestions throughout the study period and gratuitous labor in conducting and successfully completing the research work and the preparation of the manuscript.

The author also expresses his gratefulness and best regards to respected Co-Supervisor, Dr. S.M. Mizanur Rahman, Associate Professor, Department of Entomology, Sher-e- Bangla Agricultural University, Dhaka for his pedagogic guidance, helpful comments and constant inspiration throughout the research work and preparation of the thesis.

The author expresses his sincere respect to the Chairman Department of Entomology, Sher-e-Bangla Agricultural University, Dhaka for valuable suggestions and pleasant cooperation during the study period. The author also expresses heartfelt thanks to all the teachers of the Department of Entomology, SAU, for their valuable suggestions, instructions, cordial help and encouragement during the period of the study.

The author expresses his sincere appreciation to his brother, sisters, relatives, well wishers and friends for their inspiration, help and encouragement throughout the study period.

Dated: Place: SAU, DHAKA The Author

## EFFECTIVENESS OF SOME INSECTICIDES FOR CONTROLLING ONION THRIPS (*Thrips tabaci* Lindeman) IN ONION

#### BY

#### **MD. MIZANUR RAHAMAN**

#### ABSTRACT

The experiment was conducted at the Farm of Sher-e-Bangla Agricultural University, Sher-e-Bangla Nagar, Dhaka, Bangladesh to study the effectiveness of some insecticides for controlling thrips during the period from November 2014 to March 2015. The experiment consists of the following management practices: T<sub>1</sub>: Actara 25 WG @ 0.2g/L of water ; T<sub>2</sub>: Nitro 505 EC @ 2ml/L of water; T<sub>3</sub>: Admire 200SL @ 0.5ml/L of water; T<sub>4</sub>: Neem Oil @ 4ml/L of water; T<sub>5</sub>: Malathion 57EC @ 2ml/L of water; T<sub>6</sub>: Tapnor 40 EC @ 2ml/L of water and  $T_7$ : Untreated control. All the treatments were applied at 7 days intervals. The plants treated with T<sub>1</sub> treated plot of onion (Actara 25 WG @ 0.2g/L of water), resulted significantly the lowest percentage of infested leaf compared to those of other treatments during vegetative stage, bulb formation stage and bulb filling stage. The tallest plant (41.26 cm) was recorded from T<sub>1</sub> treatment (Actara 25 WG @ 0.2g/L of water), while the shortest plant was found from control (29.30 cm). Significantly the highest yield was obtained in plant under the treatment  $T_1$ . The treatments  $\rm T_2$  (Nitro 505 EC @ 2ml/L of water) and  $\rm T_3$  (Admire 200SL @ 0.5ml/L of water) also gave more or less similar result as treatment  $T_1$ . The yield contributing characters have found the highest in  $T_1$  treatment for girth of bulb, weight of individual bulb and yield per hectare. The highest benefit cost ratio (4.64) was also found in  $T_1$  may be due to the minimum infestation and cost compared to the other treatments.

## **TABLE OF CONTENTS**

CHAP	TER TITLE	PAGE NO.
	ACKNOWLEDGEMENTS	i
	ABSTRACT	ii
	LIST OF CONTENTS	iii
	LIST OF TABLES	v
	LIST OF FIGURES	V
	LIST OF PLATES	vi
	LIST OF APPENDICES	vi
1.	INTRODUCTION	01
2.	<b>REVIEW OF LITERATURE</b>	04
	2.1 Origin and distribution of onion thrips	04
	2.2 Bionomics of thrips	05
	2.3 Host range	06
	2.4 Onion thrips damage to plant	07
	2.5 Monitoring	09
	2.6 Action threshholds	10
	2.7 Management tactics	11
3.	MATERIALS AND METHODS	14
	3.1 Experimental site	14
	3.2 Soil	14
	3.3 Climatic	14
	3.4 Planting material	14
	3.5 Land preparation	15
	3.6 Manures and fertilizers application	15
	3.7 Treatments of the experiment	16
	3.8 Experimental layout and design	16
	3.9 Raising of seedlings and transplanting	16
	3.10 Intercultural operations	17
	3.10.1 Irrigation	17

CHAP	FER TITLE	PAGE NO.
	3. 10.2 Gap filling	17
	3. 10.3 Weeding and mulching	17
	3. 11 Crop sampling and data collection	17
	3. 12 Monitoring and data collection	17
	3. 13 Determination of leaves damage	18
	3.14 Harvesting and recording data on yield	18
	3. 15.1 Individual bulb weight	18
	3. 15.2 Bulb yield plot <sup>-1</sup>	19
	3.15.3 Bulb yield hectare <sup>-1</sup>	19
	3.16 Preparation of neem oil	19
	3.17 Statistical analyses	19
4.	<b>RESULTS AND DISCUSSION</b>	20
	4.1 Insect pest incidence	20
	4.1.1 Vegetative stage	20
	4.1.2 Bulb formation stage	21
	4.1.3 Bulb filling stage	22
	4.2 Effect of different treatments on leaf infestation of oni	on 22
	4.2.1 Vegetative stage	22
	4.2.2 Bulb formation stage	24
	4.2.3 Bulb filling stage	26
	4.3 Plant height	28
	4. 4 Girth of bulb	28
	4. 5 Individual bulb weight	29
	4. 6 Yield hectare <sup>-1</sup>	30
	4. 7 Economic Analysis	30
	4. 8 Relationship between individual bulb weight and yiel ha <sup>-1</sup>	ld 33
	4. 9 Relationship between individual bulb girth and yield ha <sup>-1</sup>	33
5.	SUMMARY AND CONCLUSION	36

## iv

CHAPTER TITLE	PAGE NO.
REFERENCES	39
APPENDICES	48

## LIST OF TABLES

	TITLE	PAGE NO.
Table 1.	Dose of fertilize and manure in onion field	15
Table 2.	Effect of different treatment on number of thrips per plant of onion	21
Table 3.	Infestation of onion leaf caused by the onion thrips in different treatments at vegetative stage	24
Table 4.	Infestation of onion leaf caused by the onion thrips in different treatments at bulb formation stage	25
Table 5.	Infestation of onion leaf caused by the onion thrips in different treatments at bulb filling stage	27
Table 6.	Effect of some insecticides against onion thrips in terms of plant height and girth of onion bulb	29
Table 7.	Effect of some insecticides against onion thrips in terms of individual bulb weight and yield.	31
Table 8.	Cost of production of onion for against onion thrips management practices	32

## LIST OF FIGURES

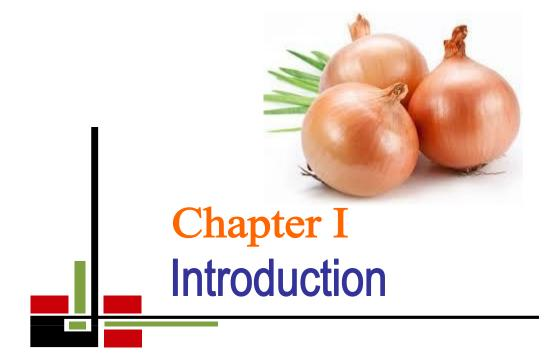
	TITLE	PAGE NO.
Figure 1.	Relationship between individual bulb weight and yield ha <sup>-1</sup>	33
Figure 2.	Relationship between individual bulb girth and yield ha <sup>-1</sup>	34

## LIST OF PLATES

	TITLE	PAGE NO.
Figure 1.	Field view of vegetative stage of onion	35
Figure 2.	Field view of bulb formation stage of onion	35
Figure 3.	Onion thrips after opening neck of the onion	36
Figure 4.	Infested onion plant by thrips	36

## LIST OF APPENDICES

	TITLE	PAGE NO.
Appendix I.	Experimental location in the map of Agro- Ecological Zones of Bangladesh	49
Appendix II.	Characteristics of experimental field soil is analyzed by Soil Resources Development Institute (SRDI), Khamarbari, Farmgate, Dhaka	50
Appendix III.	Monthly record of air temperature, rainfall and relative humidity of the experimental site during the period from November 2014 to March 2015	50
Appendix IV.	Analysis of variance of the data on onion thrips per plant by number as influenced by some insecticides in controlling thrips at different stage	51
Appendix V.	Analysis of variance of the data on leaves per plant by number as influenced by some insecticides in controlling onion thrips at different growth stage	51
Appendix VI.	Analysis of variance of the data on plant height and individual bulb girth as influenced by some insecticides	52
Appendix VII.	Analysis of variance of the data on individual bulb weight and yield/ha as influenced by some insecticides	52



#### **CHAPTER I**

#### **INTRODUCTION**

Onion belongs to the genus Allium and family Alliaceae (Hanelt, 1990). There are more than 500 species within the genus Allium, of these most are bulbous plants. Onion (Allium cepa L.) is an important herbaceous bulb crop in the world. In Bangladesh, it ranks first in production (989000 MT) and second in area (125101 ha) among the spices (BBS, 2013). It covers almost 36% of the total areas under spices. The mean yield of onion in Bangladesh is very low (5 t/ha) compared to world average of 17.27 t/ha. In world production onion ranks third (46,750 thousand MT) only after tomato (1,50,259 thousand MT) and cabbage (54,503 thousand MT) in terms of annual world production in the year 2012. According to Vavilov (1951) the primary center of origin of onion lies in central Asia. It originated in an area which includes Iran, Pakistan and its northern mountains region. The major onion producing countries in respect of total production are China, India, USA, Japan, Turkey, Brazil and Egypt. During winter, onion is widely cultivated all over Bangladesh. And its cultivation is concentrated in the greater districts of Faridpur, Pabna, Rajshahi, Jessor, Mymensingh, Comilla and Rangpur. Farmers generally follow traditional method for cultivating onion in Bangladesh. Although production of onion is increasing day by day, but in a land hungry country like Bangladesh it may not be possible to meet the domestic demand due to increase in population. There is an acute shortage of onion in relation to its requirement. Bangladesh has to import a big amount of onion from neighbouring and other countries to meet up its demand every year.

Onion contains protein, fat, vit.-A, vit.-B, iron and calcium. It is relished for its pungency which is due to presence of a volatile oily substance known as allyl propyl disulphide . Onion is a multipurpose crop. The edible portion of an onion plant are fleshy scale leaves and flower stalk. The bulb is a modified organ consisting of thickened leaf sheaths and the stem plates. It has manifold uses such as spices, vegetable, salad, dressing etc. It is used in cooking (soups, sauces, dried fish, sandwich, meat etc.) as much for flavoring materials. It has

many medicinal properties and is applied on bruises and wounds. It also relieves head sensation and insect bites.

The high demand of onion can only be met by increasing its production vertically. Efficient use of resources can provide the farmers to have higher production from the available resources. The situation is particularly critical in a country like Bangladesh where per hectare recommended amount is seldom used in production. As a result, farm level yield of onion is very low compared to their recommended yield. Besides fertilizer management now-a-days insecticidal management is most important to control pest. Insecticide has a great effect to kill insect pest.

Onion thrips is the most important and injurious insect pest of onions. This insect causes significant economic losses, by reducing yields by 30-50% (Nault et al., 2012). In Kenya, thrips are present in all onion growing areas and can cause up to 59% loss in yield (Waiganjo et al., 2011). Moderate to severe thrips feeding causes reduced bulb size. Immature and adult thrips prefer to feed on young leaves in the inner neck of plants. Thrips damage to young onions is more devastating than on larger plants late in the growing season; however, thrips feeding opens up the onion to secondary infections. Therefore it is important to protect the onions from thrips damage throughout the entire growing season. Onion thrips is difficult to control because the mobile stages of this insect are found mainly in the narrow spaces between the inner leaves where spray coverage is difficult to accomplish. In addition, the eggs are laid into the leaf tissues where they may escape control. Re-infestation of fields can occur from surrounding non-crop vegetation and immigration of thrips from nearby fields. Insecticides are a major tool for their control, but thrips are prone to develop resistance. Long term sustainable management of thrips includes crop cultural practices, onion varietal resistance, biological control and insecticides resistance management.

Currently, the most important tool for commercial onion growers is the judicious use of insecticides. It's important to use different classes of

insecticides within a season because the more often a particular class is used, the higher the chances are of onion thrips becoming resistant to insecticides has been a key problem. The main reasons lay in the life history characteristics of onion thrips: reproduction by parthenogenesis, high reproductive potential and short generation time. To prolong the effectiveness of insecticide, it is important to limit the number and frequency of insecticide application. Insecticides vary in their toxicity to thrips life stages. Most insecticides are effective in killing the early larval stage (Instar I and II) because the young stages are small and actively feeding. Some insecticides are active against adults and only a few have ovicidal (egg) activity. Insecticides are lethal to most, but not all individual and those that survive are able to pass on this ability to their offspring. Insecticides grouped by class (i.e.mode of action) that are effective in reducing thrips on onions.

Considering the present situation it is necessary to identify suitable management practices of onion thrips. Therefore, the present experiment was conducted with the following objectives:

- 1. To identify the incidence of onion thrips in different stages of crop growth.
- 2. To evaluate the infestation of thrips on onion production against different treatment.
- 3. To findout the most effective insecticide against onion thrips.



## Chapter II Review of Literature

#### **CHAPTER II**

#### **RIVIEW OF LITERATURE**

Onion is one of the important major spice crops in Bangladesh as well as many as countries of the world. Onion thrips is the most destructive pest of onion. For controlling onion thrips it is necessary to have a concept of the origin and distribution, bionomics of thrips, host range, onion thrips damage to onion, monitoring, action thresholds, management tactics of the pest. Farmers mainly control onion thrips through use of different chemicals. But the concept of management of pest employing eco-friendly materials gained momentum as mankind become more safely about environment. Use of botanicals is the recent approaches for pest control that was commonly practiced. Nevertheless, some of the important and informative works and research findings related to the control through chemicals and botanicals so far been done at home and abroad have been reviewed in this chapter.

#### 2.1 Origin and Distribution of Onion Thrips

Onion thrips is a global pest of onion grown between sea level and 2000 m (Lewis, 1973). Onion thrips is a native of the Mediterranean region but has become a major pest of agricultural crops throughout most of the world (Mound and Walker 1982; Mound, 1997). Severe damage to various crops has been reported in Africa, Asia, Europe, North and South America, and Australasia (Mound, 1997, Boateng *et al.*, 2014). Hot and dry weather can lead to an increase in onion thrips populations and the severity of thrips injury to onion. The reason behind this is likely a combination of factors including a shorter generation time and a reduction in mortality from rain and plant pathogens. Heavy rains have been shown to wash onion thrips from plants (Harris *et al.*, 1935, North and Shelton, 1986). Additionally, water stress may impact the nutritional quality of onion plants and also increases the attractiveness of the plants to thrips (Lewis, 1973).

#### 2.2 Bionomics of Thrips

Onion thrips can reproduce asexually (parthenogenesis) and sexually. The most common reproductive mode is thelytoky, a parthenogenesis in which females are produced from unfertilized eggs. Onion thrips also reproduce via arrhenotoky, a parthenogenesis in which males are produced from unfertilized eggs; females are produced from fertilized eggs. Onion thrips that reproduce via thelytoky differ genetically from those that reproduce via arrhenotoky (Toda and Murai, 2007, Kobayashi and Hasegawa, 2012). In the United States and Japan, both arrhenotokous and thelytokous populations of onion thrips have been collected from onion (Nault *et al.*, 2006, Kobayashi and Hasegawa 2012, Jacobson *et al.* 2013). In some instances, arrhenotokous and thelytokous onion thrips populations can occur in the same field (Nault *et al.*, 2006).

The adult stage overwinters in the soil in onion fields (Larentzaki *et al.*, 2007), in small grain and hay fields. Adults are more mobile than immature and pupal stages because they can fly. Adults often fly to and land on clothes or exposed skin because of the thrips attraction to white and yellow colors. Adults are elongated with body color varying with temperature from yellow to brown (Murai and Toda 2002). The forewings and hind wings are fringed and pale in color. Mouthparts are piercing-sucking, antennae are 7-segmented, and eyes are gray (Patel *et al.*, 2013). Generally, adult females are 1.0–1.3 mm in length, and males are 0.7 mm in length. Adult longevity varies from 16–42 d on garlic (Changela 1993) and 28–30 d on onion (Patel *et al.*, 2013). Females exhibit a 1 week pre oviposition period and can lay eggs up to 3 week.

Onion thrips adults emerge from overwintering sites in the spring and may fly to colonize weed hosts and volunteer onion plants before subsequent generations infest onion crops (Larentzaki *et al.*, 2007, Hsu *et al.*, 2010). Winged adults are weak fliers but can fly from plant to plant or be carried long distances via wind (Carter and Sorenson, 2013). There are six to eight generations per season (Hoffmann *et al.*, 1996). In Kentucky, development time from egg to adult is estimated to be 20 d, with six to

eight generations per year. Carter and Sorenson (2013) reported five to eight generations per year. Females lay eggs singly by inserting them into leaf tissue. Only one end of the egg is in proximity to the tissue surface to allow emergence of immatures. Eggs are microscopic, white or yellow, and kidney-shaped. As eggs mature, they develop an orange tinge and eventually reddish eye spots become evident. On onion, the average length and width of eggs are 0.23 mm and 0.08 mm, respectively (Patel *et al.*, 2013). Incubation period is 4–5 d on onion (Fekrat *et al.*, 2009). Hatching occurs in 2–3 d under laboratory conditions (Pourian *et al.*, 2009), while it may take 5–10 d under cooler field conditions as reported in Utah. The first and second instars are active feeding stages. The first instar is small, 0.35–0.38 mm in length, semitransparent and dull white, changing later to yellowish white. The second instar is larger and yellow (Patel *et al.*, 2013). Larvae are 0.7–0.9 mm in length with red eyes. The abdomen is divided into eight distinct segments and has a large posterior segment that is conical in shape. Duration of the first instar varies from 2 to 3 d, and the second instar can range from 3 to 4 d (Pourian *et al.*, 2009).

The prepupa and pupa (1.0-1.2 mm in length) are relatively inactive, nonfeeding stages. Pupation normally takes place at the base of the onion's apical meristem or within the soil (Rueda and Shelton 1995). The average length of the prepupa is 0.9 mm and the width is 0.23 mm. The prepupa is whitish-yellow and lasts for 1–3 d. In completely formed pupae, the antennae are folded back over the head and wing pads are well developed. The pupae are yellowish white, changing to yellow before adult emergence. The pupal period varies from 3–10 d among different geographical regions (Patel *et al.*, 2013).

#### 2.3 Host Range

Onion thrips have an extremely wide host range compared with other thrips species. Reports of their host range vary from more than 140 plant species in over 40 families (Ananthakrishnan, 1973) to more than 355 species of flowering plants. Some onion thrips populations exclusively utilize a single plant species like tobacco (Brunner *et al.*, 2004), while other populations may establish on hosts from multiple plant families

(Nault *et al.*, 2014). Onion thrips also can reproduce on cultivated crops and weedy plants (Diaz-Montano *et al.*, 2011). Notably, the extent and frequency by which onion thrips damage crops varies across plant species. Onion is its preferred host and onion is one of the crops it damages the most. In contrast, onion thrips attack potato, sweet potato, and mustard, but none are damaged to a level that would routinely cause economic damage. 25 weed species supported reproductive populations of onion thrips, especially Brassica weed species such as Barbarea vulgaris Ait. f., Sinapis arvensis L.,and Thalspi arvense L. (Smith *et al.*, 2011).

#### 2.4 Onion Thrips Damage to Onion

#### Feeding Injury

Onion thrips have very distinctive feeding behaviors by punching through the leaf surface and then extracting sap from plant cells. During this process, thrips release substances that help predigest the tissue. After this, they siphon off the plant contents and consume mesophyll cells, which eventually results in a loss of chlorophyll and reduced photosynthetic efficiency (Boateng *et al.*, 2014). Damage appears as silvery patches or streaks on the leaves (Rueda and Shelton 1995). Severe feeding injury by onion thrips is also associated with tiny black "tar" spots, which is excrement from thrips). Feeding on leaves also can create an entry point for plant pathogens.

#### Plant and Bulb Damage

Generally, onion is most sensitive to thrips feeding injury when plants are young and when bulbs are rapidly enlarging. Water loss from damaged leaf surfaces may cause stress and reduce plant growth and may accelerate leaf senescence, both of which may shorten the period bulbs enlarge. In New York, a 30–50% reduction in bulb yield (smaller bulb sizes) can occur due to severe thrips damage (Nault and Shelton, 2008); Thrips also may feed on onion bulbs following harvest and during storage, and this can cause scars that reduce the aesthetic appearance and quality of bulbs (Mayer *et al.*, 1987).

The characteristic symptom of attack is a silvery sheen of the attacked plant tissue, and white or silvery patches and streaks on leaves. Affected tissue will dry up when the damage is severe. Damaged leaves may become papery and distorted. Infested terminals lose their colour, roll, and drop leaves prematurely. Moreover, T. tabaci has been identified as the main vector of an emerging tospovirus, the Iris Yellow Spot Virus (IYSV), which is correlated to bulb size reduction in western states (Gent et al., 2004). Thrips damage incidence and severity were determined every 7 days with damage severity being estimated on a scale of 1-5. Total and marketable bulb yield were determined at physiological maturity (Gachu et al., 2012). Damage evident as blotching, expanding leaves at their worst in when cold and dry. Cosmetic damage to pods silvering effect. Only a problem if selling spotted peas. Also giving the leaves aleathery' look. Feeding by thrips causes tiny scars on leaves and fruit, called stippling, and can stunt growth. Damaged leaves may become papery and distorted. Infested terminals may discolour, become rolled, and drop leaves prematurely. Petals may exhibit "color break," which is pale or dark discolouring of petal tissue that was killed by thrips feeding before buds opened. Avocado, citrus, and greenhouse thrips silvery to brownish, scabby scarring on the avocado and citrus fruit surface, but this cosmetic damage does not harm the internal fruit quality. Faeces may remain on leaves or fruit long after thrips have left. Where thrips lay eggs on grapes, dark scars surrounded by lighter "halos" may be found on the fruit. Thrips feeding on raspberries, apples, and nectarines can deform or scar developing fruit; sugar pea pods may be scarred or deformed.

Onion thrips may serve as a vector of Alternaria porri, the fungus that causes purple blotch. A. porritypically enters onion leaves through stomata and the epidermal cell layer, but fungal penetration becomes easier when the leaf surface has been damaged by onion thrips. Therefore, measures against onion thrips should also be considered while planning control of A. porri (Thind and Jhooty, 1982). Recently, onion thrips was shown to transmit a bacterial pathogen, Pantoea ananatis, to onion (Dutta *et al.*, 2014). P. ananatis causes center rot in onion and has caused substantial economic losses in the United States. Feeding by onion thrips did not result in the increased incidences of the fungal pathogen Botrytis allii Munn in stored onions (Mayer *et al.*, 1987).

#### 2.5 Monitoring

Early detection of a pest problem is a key element for designing integrated pest management strategies. In many cases, infestation of onion thrips begins along field edges rather than other parts of the field (Nault and Shelton, 2012). The density of onion thrips in onion fields can be assessed in multiple ways.

#### Field Inspection

To make management decisions for onion thrips, in situ examination of the onion plant is required. Onion thrips adults and larvae can be visually identified and counted more easily after opening the neck of the onion plants (Shelton *et al.*, 1987). Inspection should primarily be concentrated on the youngest leaves in the lowest center part of the neck, which is a preferred feeding site for thrips (Rueda and Shelton, 1995). Older leaves that have been folded over may also be a preferred feeding site for the pest. Scouting onion fields for onion thrips should start at an early phenological stage such as the 4–5 leaf stage, as the thrips population may increase rapidly at this time under ideal weather conditions (Rueda and Shelton, 1995).

Recommended number of sampling sites within an onion field varies in accordance with field size. For large onion fields (>2 ha), 10 sampling sites with five plants per site (total of 50 plants per field) has been recommended (Rueda and Shelton, 1995). Additionally, thrips infestations tend to be higher near the field borders early to mid-season, and then they eventually disperse within the field. Early in the season, control measures can target crop borders, which may slow spread of the pest to the entire field and save money because the entire field is not treated (Shelton *et al.*, 1987).

#### Laboratory-Based Methods

Thrips activity can be monitored using sticky cards (Kuepper, 2004; Trdan *et al.*, 2005). Sticky cards are collected from the field after a certain period and then

examined under a microscope to assess the presence and species of thrips (Mo, 2006). Thrips densities on onion plants can be determined by removing plants from the field and taking them to the laboratory where plants can be immersed in ethanol or soapy water for a few minutes followed by filtering the contents through a fine mesh sieve. Thrips on the mesh are visualized using a hand lens or a microscope and then counted. Alternatively, the onion leaves can be cut into pieces and then placed in a funnel connected with a collection vial (Mo, 2006). A cotton wick containing a few drops of turpentine can be placed on the top of plant material (Mo, 2006). Turpentine will repel the thrips into the collection vial, where they can be counted. These methods are more accurate for determining the number of immatures in a sample because adults may have flown away during collection.

#### **2.6 Action Thresholds**

An action threshold for onion thrips is defined as the average thrips number per plant that will cause economic yield loss if the infestation is not controlled (Nault and Shelton, 2010). Knowledge of action thresholds for onion thrips can help onion growers optimize insecticide applications and other management tactics. Benefits include making fewer applications, saving time and money, and potentially mitigating insecticide resistance development. Action thresholds for onion thrips may vary depending on geographic region, cultivar, plant stage, plant architecture, and insecticide efficacy. For example, an action threshold of 13 thrips per plant during mid-season has been effective in California for dry bulb, fresh-market onion (Kuepper, 2004). This threshold value is adjusted based on plant age in that fewer thrips are tolerated on young plants and more thrips are tolerated on mature plants (Kuepper, 2004). The recommended action threshold is higher for tolerant varieties as compared with susceptible ones. For instance, an action threshold level of 20 or more thrips per plant is suggested for the thrips-tolerant varieties, whereas a lower level of 15–30 thrips per plant is suggested for susceptible cultivars (Cranshaw, 1989). Plant architecture (e.g., cultivars with flat sided leaves and compact growth habits harbor more thrips as compared with cultivars with openly spaced leaves) may also impact thresholds.

Action thresholds for onion thrips on onion vary from one to three thrips larvae per leaf depending on insecticide efficacy (Nault and Shelton, 2010). For example, spinetoram (Radiant SC) can effectively manage onion thrips using a threshold level of three thrips larvae per leaf. In contrast spirotetramat (Movento), methomyl (Lannate LV), and abamectin (Agri-Mek SC) need to be applied at one thrips larva per leaf (a more conservative threshold) to manage infestations (Nault and Shelton, 2010, 2012). Thus, it is important to consider all influential factors before selecting an action threshold to use in making onion thrips control decisions.

#### **2.7 Management Tactics**

The use of insecticides is the most common management tactic for onion thrips infestations in commercial onion production. Host plant resistance is another tactic that has received attention, but no onion cultivars that have a high level of thrips resistance are commercially available. Cultural and biological control practices have been examined in commercial onion fields to manage thrips, but many are not used because they may be less effective than insecticides and are more expensive and labor intensive. Below we describe tactics that have been evaluated for thrips management in commercial onion fields.

#### Insecticides

Insecticides vary in their toxicity to different life stages of thrips. Larvae are often more likely to be killed by insecticides compared with other stages. Spirotetramat (Movento) is a good example of an insecticide that is effective against larvae, but much less so against adults (Guillen *et al.*, 2014). Adults can fly quickly when disturbed and also have a thicker cuticle (external covering) than larvae, which makes them more difficult to kill. Prepupae and pupae seek protection in the soil or at the base of onion plants, escaping contact by most insecticides.

Despite their availability and ease of use, insecticide resistance has been a historical problem (Gill and Garg, 2014). The inability to control onion thrips infestations in onion using organophosphate (e.g., azinphosmethyl, diazinon, and methyl parathion)

and synthetic pyrethroid (e.g., cypermethrin, and permethrin) insecticides has been observed across the United States (Cranshaw, 1989, Shelton *et al.*, 2006). Onion thrips collected from commercial onion fields were shown to be resistant to methomyl (Lannate LV) and  $\lambda$ -cyhalothrin (Shelton *et al.*, 2003, 2006). In Ontario (Canada), insecticide resistance in onion thrips populations from onion fields was reported for  $\lambda$ cyhalothrin, deltamethrin, and diazinon (MacIntyre-Allen *et al.*, 2005b). In Auckland (New Zealand), onion thrips tested resistant to diazinon, deltamethrin, and dichlorvos (Martin *et al.*, 2003). In Australia, onion thrips from onion fields were resistant to  $\alpha$ cypermethrin (164-fold),  $\lambda$ -cyhalothrin (606-fold), diazinon (27-fold), dimethoate (5.2-fold), although no resistance was reported to omethoate, malathion, and methidathion (Herron *et al.*, 2008).

Managing resistance to insecticides is critical given that this is the principal tactic used to manage thrips. Resistance can be mitigated by limiting the frequency of insecticide applications, rotating insecticides used in a sequence (based on groups or modes of action), and maintaining thorough coverage to prolong the effectiveness of insecticides (Gill and Garg 2014). Applying insecticides to onion using a high spray volume will provide better coverage of the foliage and better thrips control. Inclusion of a penetrating surfactant is critical for improving the efficacy of insecticides that have systemic and translaminar movement within onion plants to control onion thrips (Nault *et al.*, 2013).

#### Synthetics

A number of synthetic insecticides are registered for control of onion thrips in the United States. Of these products, only five active ingredients have consistently demonstrated excellent onion thrips control in New York field trials: abamectin, cyantraniliprole, spinetoram, spinosad, and spirotetramat (Nault and Hessney, 2010).

Spinetoram is highly effective against larvae and adults with residual activity of more than seven days. Spinosad is similar to spinetoram except the residual activity is shorter. Abamectin and cyantraniliprole have provided moderate to excellent control of onion thrips larvae and adults, and had a residual activity of 5-7 d. Spirotetramat is systemic with a residual activity of >10 d, but it does not work well against adult onion thrips or late in the season when plants are maturing. Spirotetramat is suggested for use early in the season when it can easily move systematically in the plant and also adult populations are often lower than they are in late season. Abamectin, cyantraniliprole, spinetoram, and spirotetramat must penetrate the leaves for maximum effectiveness (Nault and Shelton 2012).

#### Botanicals

Botanicals may offer protection against onion thrips, especially when combined with other management tactics. Efficacy of some botanical products tends to be lower than efficacy of synthetic products (Nault and Hessney, 2010), so their use may be more practical in situations where onion thrips infestations are low to moderate. In a field experiment in India, efficacy of neem seed powder extract, neem soap, essential oils from basil or tulsi (Ocimum tenuiflorum syn. O. sanctum), and scented Geranium (Pelargonium graveolens) was compared with the efficacy of commonly used synthetic insecticides such as dimethoate, acephate, and fipronil for onion thrips control (Krishna Moorthy *et al.*, 2013). The lowest mean thrips population and the highest marketable yield were achieved by applying fipronil, while neem-based formulations were less effective relative to untreated control (Pandey *et al.*, 2013).



## CHAPTER III MATERIALS AND METHODS

The experiment was conducted to study the effectiveness of some insecticides against onion thrips in onion during the period from November 2014 to March 2015. The details materials and methods of this experiment are presented below:

#### **3.1 Experimental site**

The experiment was conducted at the Farm of Sher-e-Bangla Agricultural University, Sher-e-Bangla Nagar, Dhaka, Bangladesh, which is situated in  $23^{0}74'$ N latitude and  $90^{0}35'$ E longitude (Appendix I.).

#### **3.2 Soil**

The soil of the experimental area belongs to the Modhupur Tract (UNDP, 1988) corresponding AEZ No. 28 and is shallow red brown terrace soil. The characteristics of the soil under the experimental plot were analyzed in the Soil Testing Laboratory, SRDI, Dhaka and has been presented in Appendix II.

#### 3.3 Climate

The climate of experimental site was subtropical, characterized by the winter season from November to February and the pre-monsoon period or hot season from March to April and the monsoon period from May to October (Edris *et al.*, 1979). Meteorological data related to the temperature, relative humidity and rainfall during the experimental period was collected from Bangladesh Meteorological Department (Climate Division), Sher-e-Bangla Nagar and has been presented in Appendix III.

#### **3.4 Planting material**

Onion (Taherpuri) was used as the test crop of this experiment. This onion variety is most popular in Bangladesh and its quality is more standard than

other local or high yielding varieties. The seeds were collected from Manikgonj, Bangladesh.

### **3.5 Land preparation**

The land was first opened with the tractor drawn disc plough. Then the soil was ploughed and cross ploughed. Ploughed soil was then brought into desirable fine tilth by the operations of ploughing, harrowing and laddering. The stubble and weeds were removed. Experimental land was divided into unit plots following the design of experiment. The plots were spaded one day before seed sowing and the basal dose of fertilizers was incorporated thoroughly with the soil.

### 3.6 Manures and Fertilizers application

Urea, Triple Super Phosphate (TSP) and Muriate of Potash (MP) were used as a source of nitrogen, phosphorous, and potassium, respectively. Manures and fertilizers that were applied to the experimental plot presented in Table 1. The total amount of cowdung, Urea, TSP and MP was applied as basal dose at the time of land preparation.

## Table1: Fertilizer was applied as per recommended doses (BARC, 1997).Doses of fertilizer and manure were as follows:

Name of	Name of	Fertilizer	Fertilizer applied during	Rest	installn	nents
the nutrient	the	dose	final land preparation	(Urea)	(kg/84n	n <sup>2</sup> land)
element	Fertilizer	(kg/ha)	$(kg/84 m^2 land)$	$1^{st}$	$2^{nd}$	3 <sup>rd</sup>
Ν	Urea	320	0.67	0.67	0.67	0.67
Р	TSP	415	3.49	-	-	-
K	MP	168	1.41	-	-	-
S	Gypsum	100	0.84	-	-	-
Zn	ZnO	5	0.12	-	-	-
В	Boric powder	5	0.12	-	-	-
	Manure	10000	84			

#### **3.7 Treatments of the experiment**

The experiment consists of the following management practices: T<sub>1</sub>=Actara 25 WG @ 0.2g/L of water at 7 days intervals. T<sub>2</sub>= Nitro 505 EC @ 2ml/L of water at 7 days intervals. T<sub>3</sub>= Admire 200SL @ 0.5ml/L of water at 7 days intervals. T<sub>4</sub>= Neem Oil @ 4ml/L of water at 7 days intervals. T<sub>5</sub>= Malathion 57EC @ 2ml/L of water at 7 days intervals. T<sub>6</sub>=Tapnor 40 EC @ 2ml/L of water at 7 days intervals. T<sub>7</sub>=Untreated control

Application of insecticides: All the insecticides used as treatments were applied at 7 days interval.

#### **3.8 Experimental layout and design**

The experiment was laid out in Randomized Complete Block Design (RCBD) with three replications. An area of 19 m  $\times$  10 m was divided into three equal blocks. Each block was divided into 7 plots, where 7 treatment combinations were allocated at random. There were 21 unit plots altogether in the experiment. The size of the each unit plot was 2 m  $\times$  2 m. The distance maintained between two blocks and two plots were 1.0 m and 0.5 m, respectively.

#### **3.9 Raising of seedlings and transplanting**

Onion seeds of taherpuri variety were sown directly in the Nursery bed. The beds were lightly irrigated regularly for ensuring proper growth and development of the seedlings. Fourty day old healthy seedlings were transplanted in the experimental plots. Before transplantation, the top of seedling's leaves, at length of 10 to 12 cm from the base was cut with a sharp knife, the roots were also cut at 2 cm from the base (a usual practice followed by farmers which may help decreased transplanted, as per design and spacing in the evening and watered on the next following days up to

establishment of seedling. A good number of seedlings were transplanted at the border for later use as gap fillers.

#### **3.10 Intercultural operations**

#### 3.10.1 Irrigation

Irrigation was given as per requirement of the land with regular intervals. First irrigation was given after a days of transplanting and continued up to harvesting of crop. Water cane with perforated mouth piece was used for soft discharged of water. Irrigation was generally followed the each weeding of the crops.

#### 3.10.2 Gap filling

The dead or sick seedlings were replaced by healthy seedlings within a week after transplantation. The damaged plants were also replaced by border plant through gap filling.

#### 3.10.3 Weeding and mulching

Weeding and mulching were done when required to keep the crop free from weeds, for better soil aeration and conserve soil moisture. The common weeds were *Cynodon dactylon* L. (Durba grass), *Cyperus rotundus* L. (Mutha) etc. Weeding was done carefully keeping the delicate plants undisturbed.

#### **3.11 Crop sampling and data collection**

Five plants from each treatment were randomly marked inside the central row of each plot with the help of sample card.

#### **3.12 Monitoring and data collection**

The onion plants of different treatment were closely examined at regular intervals commencing from germination to harvest. The following data were collected during the course of the experiment-

•Number of healthy leaves per plant

- •Number of infested leaves
- •Leaves infestation in number (%)
- •Number of thrips per plant
- •Number of infested bulbs
- •Girth of bulb
- •Weight (g) of healthy bulb
- •Weight (g) of infested bulb
- •Plant height at harvest (cm)
- •Individual bulb weight (g)
- •Bulb yield per plot (kg)
- •Bulb yield per hectare (ton)

#### **3.13 Determination of leaves damage**

All the healthy and infested leaves were counted from 10 randomly selected plants from middle rows of each plot and examined. The healthy and damaged leaves were counted and the percent leaves damage was calculated using the following formula:

% Leaves damage = 
$$\frac{\text{Number of damaged leaves}}{\text{Total number of leaves}} \times 100$$

#### 3.14 Harvesting and recording data on yield

Onion bulbs were harvested on 24<sup>th</sup> March, 2015, at which the plant have been showing the sign of drying out most of the leaves. Onion bulbs were carefully lifted with the help of khupry. To avoid injury, care was taken during harvesting. Then the stalks were cut at 2cm above bulbs and dried in the sun and later weight was taken.

#### 3.15.1 Individual bulb weight

Healthy bulb were collected from the five randomly selected plants and were weighted by a digital electronic balance. The weight was expressed plant<sup>-1</sup> basis in gram (g).

## 3.15.2 Bulb yield plot<sup>-1</sup>

The bulb were collected from 10 each plot in each harvest and weighted. The weight of bulb per plot was expressed in kilogram (kg).

## 3.15.3 Bulb yield hectare<sup>-1</sup>

Bulb per plot were converted into hectare and the weight of bulb per hectare was calculated and expressed in ton.

### 3.16 Preparation of neem oil

The fresh neem oil was collected from chawkbazar, Dhaka and the trix liquid detergent which was collected from local market of Agargaon bazar. 4 ml neem oil was mixed with 1 litre of water and 10 ml of trix detergent was added to prepare the treatment neem oil 4 ml/litre of water.

#### 3.17 Statistical analyses

The data on different parameters as well as yield of onion were statistically analyzed to find out the significant differences among the effects of different management against onion thrips. The mean values of all the characters were calculated and analyses of variance were performed by the 'F' (variance ratio) test. The significance of the differences among the mean values of treatment in respect of different parameters was estimated by the Duncan's Multiple Range Test (DMRT) at 5% level of probability (Gomez and Gomez, 1984).



## CHAPTER IV RESULTS AND DISCUSSION

The study was conducted to find out the effect of some insecticides for controlling onion thrips in onion in the central farm of Sher-e-Bangla Agricultural University, Sher-e-Bangla Nagar, Dhaka, Bangladesh during the period from November 2014 to March 2015. The analysis of variance (ANOVA) of the data on leaves and different yield contributing characters and yield are given in Appendix IV- VII. The results of comparative effectiveness of treatments consisting of various control measures in reducing the infestation of onion thrips was evaluated. Influence of these treatments on yield, extent of damage were presented and discussed under the following headings and sub headings.

#### **4.1 Insect pest incidence**

Incidence of onion thrips was recorded for the entire cropping season. Data were taken from each plant at vegetative stage, bulb formation stage and bulb filling stage to investigate the onion thrips incidence.

#### **4.1.1 Vegetative stage**

Statistically significant variation was recorded at vegetative stage for thrips due to different management practices (Table 2). The lowest number of thrips per plant (3.13) was found from T<sub>1</sub> (Actara 25 WG @ 0.2g/L of water at 7 days intervals.) and closely followed (5.70 and 5.80) by T<sub>2</sub> (Nitro 505 EC @ 2ml/L of water at 7 days interval) and T<sub>3</sub> (Admire 200SL @ 0.5ml/L of water at 7 days intervals.) respectively whereas the highest number (13.57) was observed from T<sub>7</sub> (control).

#### **4.1.2 Bulb formation stage**

At bulb formation stage, the number of thrips showed statistically significant

	Number of onion thrips plant <sup>-1</sup> at different stage			
Treatments	Vegetative stage	Bulb formation stage	Bulb filling	
			Stage	
T <sub>1</sub>	3.13 e	3.00 d	2.53 g	
T <sub>2</sub>	5.70 d	5.73 c	3.33 f	
T <sub>3</sub>	5.80 d	5.63 c	4.80 e	
$T_4$	6.53 cd	6.86 b	5.10 d	
T <sub>5</sub>	7.23 bc	5.86 c	6.40 c	
T <sub>6</sub>	8.10 b	6.83 b	7.26 b	
T <sub>7</sub>	13.57 a	11.20 a	9.06 a	
LSD(0.05)	0.89	0.59	0.23	
CV(%)	7.02	5.16	2.35	

## Table 2. Effect of different treatments on number of thrips plant<sup>-1</sup> of onion

In a column, numeric data represents the mean value of 3 replications; each replication is derived from 5 plants per treatment

In a column means having similar letter(s) did not differ significantly and those having dissimilar letter(s) differed significantly as per 0.05 level of probability

 $T_1$ =Actara 25 WG @ 0.2g/L of water.

 $T_2$ = Nitro 505 EC @ 2ml/L of water.

 $T_3$ = Admire 200SL @ 0.5ml/L of water.

 $T_4$ = Neem Oil @ 4ml/L of water.

 $T_5$ = Malathion 57EC @ 2ml/L of water.

 $T_6$ =Tapnor 40 EC @ 2ml/L of water.

T<sub>7</sub>=Untreated control

variation due to different treatment or management practices (Table 2). The lowest number of thrips (3.00) per plant was recorded from  $T_1$  closely followed (5.73, 5.80 and 5.86) by  $T_2$ ,  $T_3$  and  $T_5$ , whereas the highest number (11.20) was observed from  $T_7$  (control).

#### 4.1.3 Bulb filling stage

At bulb filling stage, the number of thrips showed statistically significant variation due to different treatment or management practices (Table 2). The lowest number (2.53) of thrips per plant was recorded from  $T_1$  closely followed (3.33) by  $T_2$ , whereas the highest number (9.06) was observed from  $T_7$  (control) followed (7.26) by  $T_6$ .

Nault and Shelton (2010) reported that onion thrips on onion vary from one to three thrips larvae per leaf depending on insecticide efficacy. Onion thrips adults and larvae can be visually identified and counted more easily after opening the neck of the onion plants (Shelton *et al.*, 1987). Significant leaf infestation occurred in vegetative stage.

Pandey *et al.*, (2013) reported that the lowest mean thrips population found by applying fipronil, while neem-based formulations were less effective relative to untreated control.

#### 4.2 Effect of different treatments on leaf infestation of onion

Number of healthy leaves plant<sup>-1</sup>, number of infested leaves plant<sup>-1</sup> and percent infestation of leaves plant<sup>-1</sup> at vegetative stage, bulb formation stage and bulb filling stage in controlling onion thrips showed statistically significant difference for some insecticides (Table 3-5).

#### **4.2.1 Vegetative stage**

The results revealed that the highest number of healthy leaves plant<sup>-1</sup> (7.93) was recorded in  $T_1$  treatment followed (7.47 and 7.13) by  $T_3$  and  $T_4$  respectively. Again, the lowest number of healthy leaves plant<sup>-1</sup>(5.40) was

recorded in  $T_7$  (untreated control) treatment followed by (6.53 and 6.67) by  $T_2$  and  $T_6$  respectively.

The highest number of infested leaves (1.07) was recorded in  $T_7$  treatment followed (0.80) by  $T_5$ , while the lowest number of infested leaves (0.27) in  $T_1$ which was statistically similar (0.33) with  $T_3$ . The percentage of leaves infestation was highest by number (16.49) was recorded in  $T_7$  treatment which was closely followed by (11.51)  $T_5$  treatment. On the other hand, the percentage of leaves infestation was lowest by number (3.30) in  $T_1$  treatment which was followed by (4.27)  $T_3$ . The percent of leaves infestation reduction over control in onion was estimated for different management practices and the highest percentage (79.98) was recorded for the treatment  $T_1$  and the lowest (30.16) from  $T_5$  treatment.

From the above findings it was revealed that  $T_1$  (Actara 25 WG) performed as the best treatment in control of thrips among different treatment followed by  $T_3$ (Admire 200SL). Khaliq *et al.* (2014) reported that, a) all the botanicals and chemical insecticides tested caused significant reductions (45-70%) in thrips populations; b) the botanicals gave more than 60% control of thrips compared to the chemical insecticides where acephate was found to be the most effective followed by spirotetramat and spinetoram; and c) the insecticides gave better control than the botanicals.

	Number of leaves plant <sup>-1</sup>						
Treatment	Healthy	Infested	% infestation	Reduction over			
				control (%)			
T <sub>1</sub>	7.93 a	0.27 f	3.30 g	79.98			
T <sub>2</sub>	6.53 d	0.47 d	6.73 d	59.16			
T <sub>3</sub>	7.47 b	0.33 ef	4.27 f	74.09			
T <sub>4</sub>	7.13 c	0.40 de	5.31 e	67.78			
T <sub>5</sub>	6.13 e	0.80 b	11.51 b	30.16			
T <sub>6</sub>	6.67 d	0.67 c	9.06 c	45.02			
T <sub>7</sub>	5.40 f	1.07 a	16.49 a				
LSD <sub>(0.05)</sub>	0.1591	0.0795	0.4284				
CV(%)	5.32	7.77	2.99				

## Table 3. Infestation of onion leaf caused by the onion thrips underdifferent treatments at vegetative stage

In a column, numeric data represents the mean value of 3 replications; each replication is derived from 5 plants per treatment

In a column means having similar letter(s) did not differ significantly and those having dissimilar letter(s) differed significantly as per 0.05 level of probability

T<sub>1</sub>=Actara 25 WG @ 0.5g/L of water.

 $T_2$ = Nitro 505 EC @ 2ml/L of water.

 $T_3$ = Admire 200SL @ 0.5ml/L of water.

 $T_4$ = Neem Oil @ 4ml/L of water.

 $T_5$ = Malathion 57EC @ 2ml/L of water.

 $T_6$ =Tapnor 40 EC @ 2ml/L of water.

T<sub>7</sub>=Untreated control

#### 4.2.2 Bulb formation stage

The highest number of healthy leaves plant<sup>-1</sup> (7.72) was recorded in  $T_1$  treatment which was statistically similar with (7.07)  $T_2$ . On the other hand the lowest (5.53) number of healthy leaves plant<sup>-1</sup> was recorded in  $T_7$  treatment which was statistically similar with (5.66 and 6.08)  $T_6$  and  $T_4$ , respectively. The highest number of infested leaves by thrips (1.27) was recorded in  $T_7$  treatment, whereas the lowest number of infested leaves (0.28) was

recorded in  $T_1$  treatment which was statistically similar with (0.33)  $T_2$  (Table 4).

	Number of leaves plant <sup>-1</sup>							
Treatment	Healthy	Infested	% infestation	Reduction over control (%)				
T <sub>1</sub>	7.72 a	0.28 c	3.29 d	82.20				
T <sub>2</sub>	7.07 ab	0.33 bc	4.54 cd	75.63				
T <sub>3</sub>	6.61 bc	0.48 b	6.55 bc	64.73				
T <sub>4</sub>	6.08 cde	0.53 b	8.04 b	56.91				
T <sub>5</sub>	6.47 bcd	0.55 b	7.66 b	58.94				
T <sub>6</sub>	5.66 de	0.54 b	8.67 b	54.35				
T <sub>7</sub>	5.53 e	1.27 a	18.63 a					
LSD(0.05)	0.812	0.186	2.921					
CV(%)	7.07	19.01	10.01					

## Table 4. Infestation of onion leaf caused by the onion thrips under different treatments at bulb formation stage

In a column, numeric data represents the mean value of 3 replications; each replication is derived from 5 plants per treatment

In a column means having similar letter(s) did not differ significantly and those having dissimilar letter(s) differed significantly as per 0.05 level of probability

 $T_1$ =Actara 25 WG @ 0.5g/L of water.

 $T_2$ = Nitro 505 EC @ 2ml/L of water.

 $T_3$ = Admire 200SL @ 0.5ml/L of water.

 $T_4$ = Neem Oil @ 4ml/L of water.

 $T_5$ = Malathion 57EC @ 2ml/L of water.

T<sub>6</sub>=Tapnor 40 EC @ 2ml/L of water.

The highest percentage of infested leaves in number (18.63) was recorded in  $T_7$  treatment, while the lowest percentage of thrips infested leaves by number (3.29) was recorded in  $T_1$  treatment which was statistically similar (4.54) with  $T_2$  and closely followed (6.55) by  $T_3$ . Onion leaf infestation percentage reduction over control at bulb formation stage in number was estimated for some insecticides and the highest percentage (82.20) of reduction was recorded for the treatment  $T_1$ , while the lowest percentage (54.35) from  $T_6$  treatment (Table 4).

Jianhua (2004) reported that Karate was the best performing insecticide shortly after spraying and in a separate trial comparing the relative effectiveness of Karate and dimethoate, Karate was four times more effective than dimethoate on adults and 14 times more effective on juveniles. Thoeming *et al.* (2003) have also investigated in a similar way on the systemic effects of neem against western flower thrips larvae on primary bean leaves and observed with maximum corrected mortality of 50.6%.

#### 4.2.3 Bulb filling stage

The healthy leaves plant<sup>-1</sup> was highest (7.01) in  $T_1$  treatment which was statistically similar (6.54 and 6.22) with  $T_2$  and  $T_3$  respectively, while the lowest (4.60) number was recorded in  $T_7$  treatment which was statistically similar with (4.66, 5.07 and 5.53)  $T_6$ ,  $T_4$  and  $T_5$ , respectively. The highest number of infested leaves plant<sup>-1</sup> (0.63) was recorded in  $T_7$  treatment, whereas the lowest number of infested leaves (0.13) was recorded in  $T_1$  treatment which was statistically similar with (0.18)  $T_2$  (Table 5).

The highest percentage of infested leaves (13.69) was recorded in  $T_7$  treatment. Again, the lowest percentage of infested leaves (1.85) was recorded in  $T_1$  treatment which was closely followed by (2.75, 3.37)  $T_2$  and  $T_3$  respectively. Reduction of leaf infestation percentage over control at bulb filling stage was calculated for some insecticides and the highest percentage (86.49) was recorded for the treatment  $T_1$  and the lowest percentage (38.93) from  $T_6$  treatment (Table 5).

	Number of leaves plant <sup>-1</sup>						
Treatment	Healthy	Infested	% infestation	Infestation reduction over control (%)			
T <sub>1</sub>	7.01 a	0.13 e	1.85 g	86.49			
T <sub>2</sub>	6.54 a	0.18 de	2.75 f	79.91			
T <sub>3</sub>	6.22 ab	0.21 d	3.37 e	75.38			
T <sub>4</sub>	5.07 c	0.27 c	5.32 d	61.14			
T <sub>5</sub>	5.53 bc	0.35 b	6.33 c	53.76			
T <sub>6</sub>	4.66 c	0.39 b	8.36 b	38.93			
T <sub>7</sub>	4.60 c	0.63 a	13.69 a				
LSD(0.05)	0.934	0.056	0.4937				
CV(%)	9.26	7.76	4.67				

Table 5. Infestation of onion leaf caused by the onion thrips in differenttreatments at bulb filling stage

In a column, numeric data represents the mean value of 3 replications; each replication is derived from 5 plants per treatment

In a column means having similar letter(s) did not differ significantly and those having dissimilar letter(s) differed significantly as per 0.05 level of probability

T<sub>1</sub>=Actara 25 WG @ 0.5ml/L of water.

 $T_2$ = Nitro 505 EC @ 2ml/L of water.

 $T_3$ = Admire 200SL @ 0.5ml/L of water.

 $T_4$ = Neem Oil @ 4ml/L of water.

 $T_5$ = Malathion 57EC @ 2ml/L of water.

 $T_6$ =Tapnor 40 EC @ 2ml/L of water.

#### 4.3 Plant height (cm) of onion

Plant height at harvest of onion showed a statistically significant difference under different treatments (Table 6). The tallest plant of onion (41.26 cm) was found in T<sub>1</sub> treatment which was followed (35.49 cm and 34.88 cm) by T<sub>2</sub> and T<sub>3</sub> treatment respectively. On the other hand, the shortest plant (29.30 cm) was recorded in T<sub>7</sub> treatment which was closely followed (31.51 cm and 32.34 cm) with T<sub>6</sub> and T<sub>4</sub> treatment (Table 6) respectively. Plant height increased with the decrease of leaf infestation level. Probably infestation hinders the normal growth of onion bulb. Plant height of onion increase over control was estimated for some insecticides and the highest percentage (40.82) was recorded for the treatment T<sub>1</sub> and the lowest percentage (7.54) was recorded from T<sub>6</sub> treatment.

Ibrahim *et al.* (2013) reported that significant difference in plant height among the different treatments with Karate treated plants which reached 49 cm in height followed by *N. glauca* and neem leaf compared to the control.

#### 4.4 Girth of bulb (cm)

A statistically significant difference was recorded in terms of girth of onion bulb for some insecticides (Table 6). The maximum girth of onion bulb (13.15 cm) was found in  $T_1$  treatment which was closely followed (12.14 cm and 11.62 cm) by  $T_2$  and  $T_3$  treatment respectively. On the other hand, the minimum girth of bulb (9.73 cm) was recorded in  $T_7$  treatment which was statistically similar (10.32 cm) with  $T_6$  treatment (Table 6) respectively.

Girth of onion bulb increase over control was estimated for some insecticides and the highest percentage (35.11) was recorded for the treatment  $T_1$  and the lowest percentage (6.03) was recorded from  $T_6$  treatment (Table 6).

## Table 6. Effect of some insecticides against onion thrips in terms of plantheight and girth of onion bulb

Treatments	Individual plant height (cm)	Increase of height over control (%)	Individual bulb girth (cm)	Increase of girth over control (%)
T1	41.26 a	40.82	13.15 a	35.11
T <sub>2</sub>	35.49 b	21.13	12.14 b	24.73
T <sub>3</sub>	34.88 bc	19.04	11.62 bc	19.89
T <sub>4</sub>	32.34 d	10.38	10.97 cd	12.71
T <sub>5</sub>	33.33 cd	13.75	10.78 cd	10.75
T <sub>6</sub>	31.51 d	7.54	10.32 de	6.03
T <sub>7</sub>	29.30 e	_	9.73 e	-
LSD(0.05)	2.065	_	0.8788	-
CV(%)	3.41	_	4.39	_

In a column, numeric data represents the mean value of 3 replications; each replication is derived from 5 plants per treatment

In a column means having similar letter(s) did not differ significantly and those having dissimilar letter(s) differed significantly as per 0.05 level of probability

T<sub>1</sub>=Actara 25 WG @ 0.5g/L of water.

 $T_2$ = Nitro 505 EC @ 2ml/L of water.

 $T_3$ = Admire 200SL @ 0.5ml/L of water.

 $T_4$ = Neem Oil @ 4ml/L of water.

 $T_5$ = Malathion 57EC @ 2ml/L of water.

 $T_6$ =Tapnor 40 EC @ 2ml/L of water.

T<sub>7</sub>=Untreated control

#### 4.5 Individual bulb weight (g)

A statistically significant difference was recorded in terms of individual bulb weight of onion for some insecticides (Table 7). The highest weight of individual bulb weight (27.45 g) was obtained in  $T_1$  treatment. On the other hand, the lowest weight (15.26 g) was recorded in  $T_7$  treatment (Table 7).

Individual bulb weight of onion increase over control was estimated for some insecticides and the highest percentage (79.88) was recorded for the treatment

 $T_1$  and the lowest percentage (22.08) was recorded from  $T_6$  treatment (Table 7).

Ibrahim *et al.* (2013) reported that Dimethoate and Karate treated ones had significantly higher bulb weight than all other treatments, followed by the tree tobacco treated ones which had better bulb weight than other botanicals except the neem leaf.

## 4.6 Yield hectare<sup>-1</sup> (Kg)

Insecticides showed significant difference in terms of yield hectare<sup>-1</sup> of onion (Table 7). The highest yield per hectare (6576.50 Kg) was found in  $T_1$  treatment which was closely followed (6047.58 Kg and 6276.73 Kg) by  $T_2$  and  $T_3$  treatment respectively, whereas the lowest yield per hectare (3755.64 Kg) was recorded in  $T_7$  treatment (Table 7).

Bulb yield per hectare of onion increase over control was estimated for some insecticides and the highest value (75.10%) was recorded for the treatment  $T_1$  and the lowest value (28.13%) from  $T_6$  treatment (Table 7).

Malik *et al.* (2003) indicated thrips population densities have an indirect effect on yield. Yield losses due to onion thrips also calculated and resulted 41.07 and 33.6% at Ambo and Guder, respectively.

#### **4.7 Economic Analysis**

The analysis was done in order to find out the most profitable insecticides based on cost and benefit of various components. The results of economic analysis of onion showed that the highest net benefit of Tk. 182280 ha<sup>-1</sup> was obtained in T<sub>1</sub> treatment and the second highest net benefit was found Tk.174280 ha<sup>-1</sup> in T<sub>3</sub>. The highest benefit cost ratio (BCR)(4.64) was estimated for T<sub>1</sub> treatment and the lowest (2.02) benefit cost ratio for T<sub>5</sub> treatment under the trial (Table 8). The highest BCR was found in the treatment T<sub>1</sub> may be due to the minimum infestation compared to the other treatment and the highest yield.

Treatment	Individual bulb weight (gm)	Increase of weight over control (%)	Yield/ha (Kg)	Increase of yield over control (%)
T <sub>1</sub>	27.45 a	79.88	6576.50 a	75.10
T <sub>2</sub>	22.80 c	49.41	6047.58 b	61.02
T <sub>3</sub>	24.88 b	63.04	6276.73 b	67.12
T <sub>4</sub>	21.28 cd	39.44	5650.90 c	50.46
T <sub>5</sub>	20.30 d	33.02	5156.07 d	37.28
T <sub>6</sub>	18.63 e	22.08	4812.46 e	28.13
T <sub>7</sub>	15.26 f	_	3755.64 f	-
LSD(0.05)	1.549	_	255	-
CV(%)	4.05	_	2.62	-

Table 7. Effect of some insecticides on onion thrips in terms ofindividual bulb weight and yield.

In a column, numeric data represents the mean value of 3 replications; each replication is derived from 5 plants per treatment

In a column means having similar letter(s) did not differ significantly and those having dissimilar letter(s) differed significantly as per 0.05 level of probability

 $T_1$ =Actara 25 WG @ 0.5g/L of water.

 $T_2$ = Nitro 505 EC @ 2ml/L of water.

 $T_3$ = Admire 200SL @ 0.5ml/L of water.

 $T_4$ = Neem Oil @ 4ml/L of water.

 $T_5$ = Malathion 57EC @ 2ml/L of water.

T<sub>6</sub>=Tapnor 40 EC @ 2ml/L of water.

Treatments	Cost of pest	Total	Gross	Net Return	Adjusted net	Benefit cost
	Management	Yield	return	(Tk.)	return	ratio
	(Tk.)	(t/ha)	(Tk.)		(Tk.)	
T <sub>1</sub>	15000	6.576	197280	182280	69630	4.64
$T_2$	15000	6.047	181410	166410	53760	3.58
T <sub>3</sub>	14000	6.276	188280	174280	61630	4.40
$T_4$	12000	5.650	169500	157500	44850	3.73
T <sub>5</sub>	14000	5.156	154680	140680	28030	2.02
T <sub>6</sub>	10000	4.812	144360	134360	21710	2.17
T <sub>7</sub>	0	3.755	112650	112650	0	-

Table 8. Cost benefit ratio for different treatments

In a column, numeric data represents the mean value of 3 replications; each replication is derived from 5 plants per treatment

In a column means having similar letter(s) did not differ significantly and those having dissimilar letter(s) differed significantly as per 0.05 level of probability

 $T_1$ =Actara 25 WG @ 0.5g/L of water.

 $T_2$ = Nitro 505 EC @ 2ml/L of water.

 $T_3$ = Admire 200SL @ 0.5ml/L of water.

 $T_4$ = Neem Oil @ 4ml/L of water.

 $T_5$ = Malathion 57EC @ 2ml/L of water.

 $T_6$ =Tapnor 40 EC @ 2ml/L of water.

## 4.8 Relationship between individual bulb weight and yield ha<sup>-1</sup>

When the data of individual bulb weight and yield hectare<sup>-1</sup> were regressed a positive relationship was obtained between these two characters. Here the equation y = 0.233x + 0.441 gave a good fit to the data, and the value of the co-efficient of determination ( $R^2 = 0.950$ ) showed that the fitted regression line had a significant regression coefficient. From the figure 1, it was observed that the lowest weight of individual bulb (15.26 gm) gaves the yield (3.75 t/ha) and the highest weight of individual bulb (27.45 gm) gaves the yield (6.57 t/ha). So the increase of weight of individual bulb weight (12.19 gm) increased the yield (2.85 t/ha) which was produced by using Actara 25 WG treatment. From the figure, it may be concluded that increase the yield hectare<sup>-1</sup> due to the increase of individual bulb weight of onion.

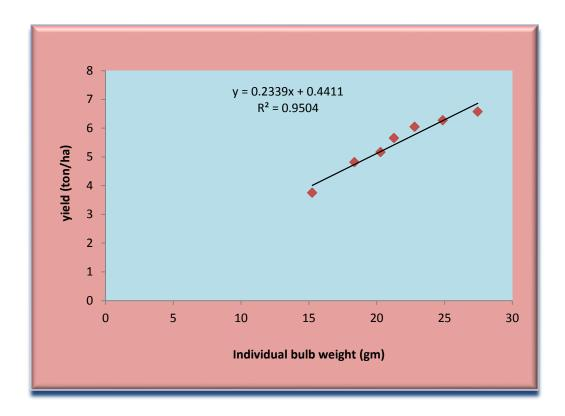


Figure 1: Relationship between individual bulb weight (gm) and yield hectare<sup>-1</sup>

## 4.9 Relationship between individual bulb girth and yield ha<sup>-1</sup>

When the data of individual bulb girth and yield hectare<sup>-1</sup> were regressed a positive relationship was obtained between these two characters. Here the equation y = 0.7758x-3.2587 gave a good fit to the data, and the value of the co-efficient of determination ( $R^2 = 0.8465$ ) showed that the fitted regression line had a significant regression coefficient. From the figure 2, it was observed that the lowest girth of individual bulb (9.73 cm) gaves the yield (3.75 t/ha) and the highest girth of individual bulb (13.15 cm) gaves the yield (6.57 t/ha). So the increase of individual bulb girth (3.42 cm) increased the yield (2.85 t/ha) which was produced by Actara 25 WG treatment. From the figure, it may be concluded that increase of yield per hectare due to the increase of individual bulb girth of onion.

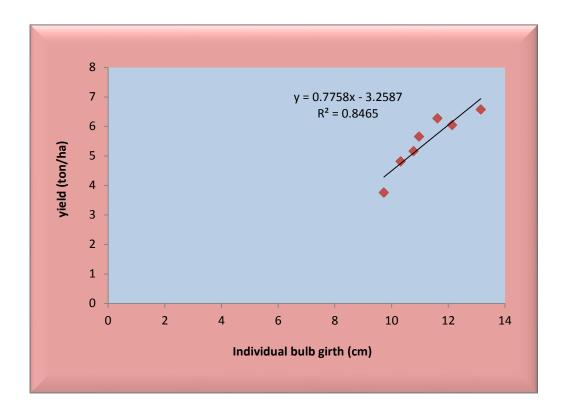


Figure 2: Relationship between individual bulb girth (cm) and yield hectare<sup>-1</sup>



Plate 1. Field view of vegetative stage of onion



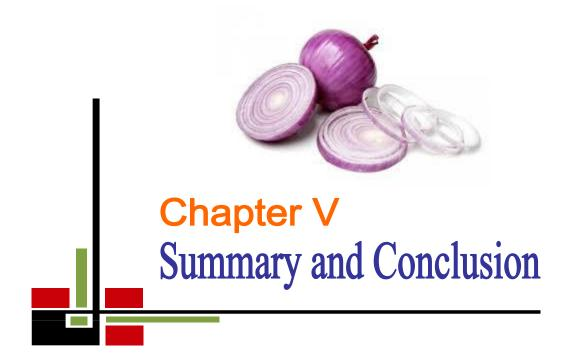
Plate 2. Field view of bulb formation stage of onion



Plate 3: Onion thrips after opening neck of the onion plant



Plate 4: Infested and healthy onion plant by thrips



#### **CHAPTER V**

### SUMMARY AND CONCLUSION

The study was conducted to find out the effectiveness of some insecticides for controlling thrips in the central farm of Sher-e-Bangla Agricultural University, Sher-e-Bangla Nagar, Dhaka, Bangladesh during the period from November 2014 to March 2015. Onion (Taherpuri) was used as the test crop of this experiment. The experiment consists of the following management practices: T1: Actara 25 WG @ 0.2g/L of water; T2: Nitro 505 EC @ 2ml/L of water; T3: Admire 200SL @ 0.5ml/L of water; T4: Neem Oil @ 4ml/L of water; T5: Malathion 57EC @ 2ml/L of water; T6: Tapnor 40 EC @ 2ml/L of water and T7:Untreated control. The experiment was laid out in Randomized Complete Block Design (RCBD) with three replications.

Significant difference was observed on the number of thrips plant<sup>-1</sup> and healthy leaves at vegetative stage, bulb formation stage and bulb filling stage in controlling onion thrips by using some insecticides. At vegetative stage, the lowest number of thrips plant<sup>-1</sup> (3.13) was found from T<sub>1</sub>, whereas the highest number (13.57) was observed from T<sub>7</sub>. At bulb formation stage, the lowest number of thrips plant<sup>-1</sup> was recorded from T<sub>1</sub> (3.00) and the highest number was found from T<sub>7</sub> (11.20). At bulb filling stage, the lowest number of thrips plant<sup>-1</sup> was obtained from T<sub>1</sub> (2.53) and the highest number was found from T<sub>7</sub> (9.06). At vegetative stage, the lowest (5.40) number in T<sub>7</sub>. The highest number of infested leaf (1.07) was recorded in T<sub>7</sub> treatment, while the lowest number (0.27) in T<sub>1</sub> treatment. The highest percentage of infested leaf (16.49) was recorded in T<sub>7</sub> treatment, again the lowest (3.30) in T<sub>1</sub> treatment. Percent onion leaves infestation reduction over control was estimated for different management practices and the highest percent (79.98) reduction over control was recorded for the treatment T<sub>1</sub> and the lowest

percent (45.02) from T<sub>6</sub> treatment. At bulb formation stage, the highest number of healthy leaf per plant (7.72) was recorded in T<sub>1</sub>, whereas the lowest (5.53) in T<sub>7</sub> treatment. The highest number of infested leaf (1.27) was recorded in T7 treatment, again the lowest number (0.28) was recorded in T<sub>1</sub> treatment. The highest percentage of infested leaf (18.63) was recorded in T7 treatment, while the lowest (3.29) in T<sub>1</sub> treatment. Percent onion leaf infestation reduction over control was estimated for different management practices and the highest percentage (82.20) was recorded for the treatment T<sub>1</sub> and the lowest (54.35) from T<sub>6</sub> treatment. At bulb filling stage, the highest number of healthy leaf plant<sup>-1</sup> (7.01) was recorded in T<sub>1</sub> treatment and the lowest (4.60) in T<sub>7</sub> treatment. The highest number of infested leaf (0.63) was recorded in T7 treatment, whereas the lowest number (0.13) in T1 treatment. The highest percentage of infested leaf in number (13.69) was recorded in T7 treatment, while the lowest (1.85) in T<sub>1</sub> treatment. Percent onion leaf infestation reduction over control was estimated for different management practices and the highest percent (86.49) was recorded for the treatment  $T_1$  and the lowest value (38.93) from  $T_6$ treatment.

Yield contributing characters and yield of onion showed a statistically significant difference by using some insecticides. The tallest plant (41.26 cm) was observed in T<sub>1</sub> treatment and the shortest plant (29.30 cm) in T<sub>7</sub> treatment. The maximum girth of bulb (13.15 cm) was found in T<sub>1</sub> treatment and the minimum girth (9.73 cm) in T<sub>7</sub> treatment. The highest weight of individual fruit weight (27.45 g) was obtained in T<sub>1</sub> treatment and the lowest weight (15.26 g) in T<sub>7</sub> treatment. The highest yield hectare<sup>-1</sup> (6.576 ton) was obtained in T<sub>1</sub> treatment and the lowest yield hectare<sup>-1</sup> (3.755 ton) was recorded in T<sub>7</sub> treatment. The highest benefit cost ratio (4.64) was estimated for T<sub>1</sub> treatment and the lowest (2.02) benefit cost ration for T<sub>5</sub> treatment.


## Conclusion

Among the treatment Actara 25 WG @ 0.2g/L of water at 7 days intervals was more effective for controlling the onion thrips as well as the highest yield contributing character (girth-13.75 cm, individual bulb weight- 27.45 gm) and yield (6.57 t/ha) of onion. Treatment T<sub>3</sub> consisted of Admire 200SL @ 0.5ml/L of water at 7 days intervals might be chosen as the alternative approach.

## Recommendations

Due to some limitations a little number of insecticides were used in this experiment. So, more varieties can be included with more pesticides treatments for the further studies to find out the more profitable yield of onion. Considering the situation of the present experiment, further studies in the following areas may be suggested:

- 1. Such study is needed in different agro-ecological zones (AEZ) of Bangladesh for regional adaptability.
- 2. Other management practices may be included in the future study.



#### REFERENCES

- Anantkrishnan T. N.(1973). Thrips: Biology and control. MacMillan, New Delhi, India.Morison G. D.1957. A review of British glasshouse anoptera. *Trans. Entomol. Soc. Lond.* **109**: 467–520.
- BBS. (2013). Bangladesh Bureau of Statistics, Statistics Division, Ministry of Planning,Government of the People's Republic of Bangladesh, Dhaka, Bangladesh.
- Boateng C. O., Schwartz H. F., Havey M. J., Otto K. (2014). Evaluation of onion germplasm for resistance to Iris Yellow Spot Virus (*Iris yellow spot virus*) and onion thrips, *Thrips tabaci. Southwest. Entomol.* **39**: 237–260.
- Brunner P.C., Chatzivassiliou E.K., Katis N. I., Frey J.E. (2004). Host-associated genetic differentiation in *Thrips tabaci* (Insecta: Thysanoptera), as determined from mtDNA sequence data. Heredity **93**: 364–370.
- Carter C.C., Sorenson K.A. (2013). Insect and related pests of vegetables. Onionthrips. Center for Integrated Pest Management. North Carolina State University, Raleigh.
- Changela N. B. (1993). Bionomics, population dynamics and chemical control of thrips (*Thrips tabaci* Lindeman) on garlic, pp. 82–83. MS thesis, Sardarkrushinagar, India.
- Cranshaw W. S. (1989). Control of organophosphate resistant onion thrips, 1986. Insect. Acaricide Tests **14**: 128.

- Diaz-Montano J., Fuchs M., Nault B.A., Fail J., Shelton A.M. (2011). OnionThysanoptera: Thripidae): A global pest of increasing concern in onion. *J.Econ. Entomol.* 104: 1–13.
- Dutta B., Barman A. K., Srinivasan R., Avci U., Ullman D. E., Langston D. B., Gitaitis R. D. (2014). Transmission of Pantoea ananatis and Pantoea agglomerans, causal agents of center rot of onion (*Allium cepa* L.), by onion thrips (*Thrips tabaci* Lindeman) through feces. Phytopathology **104**: 812–819.
- Edris, K. M., Islam, A. T. M. T., Chowdhury, M. S. and Haque, A. K. M. M. (1979). Detailed Soil Survey of Bangladesh, Dept. Soil Survey, BAU and Govt. People's Republic of Bangladesh. 118 p.
- FAO. (2013). FAO Yearbook, Production 1998. Food and Agriculture Organization of United Nations, Rome, Italy. 51: 135-136.
- Fekrat L., Shishehbor P., Manzari S., Soleiman Nejadian E.(2009). Comparative development, reproduction and life table parameters of three population of *Thrips tabaci* (Thysanoptera: Thripidae) on onion and tobacco. J. *Entomol. Soc. Iran* 29:11–23.
- Gachu, S.M., Muthomi J.W., Narla R.D., Nderitu J.H., Olubayo F.M. and Wagacha J.M. (2012). Management of thrips (*Thrips tabaci*) in bulb onion by use of vegetable intercrops. *Intrl. J. Agric. Sci.* 2(5): 393-402.
- Gent, D.H., Schwartz, H.R. and Khosla, R. (2004). Distribution and incidence of IYSV in Colorado and its relation to onion plant population and yield. *Plant Disease*. 88: 446-452.

- Gill H. K., Garg H. (2014). Pesticide: Environmental impacts and management strategies, pp. 187–230.
- Guillen J., Navarro M., Bielza P. (2014). Cross-resistance and baseline susceptibility of spirotetramat in Frankliniella occidentalis (Thysanoptera: Thripidae). J. Econ. Entomol. 107: 1239–1244.
- Hanlet, P. (1990). Taxonomy, evaluation and history. In Rabinowitch H D andJ.l.Brewster(eds), onion and Allied crops, CRC press, Boca Ratan, Florida1:1-26
- Harris H. M., Drake C. J., Tate H. D. (1935). Observation on the onion thrips (*Thrips tabaci* Lind.). Iowa State Coll. J. Sci. 10: 155–171.
- Herron G., James T. M., Rophail J., Mo J. (2008). Australian population of onion thrips, *Thrips tabaci* Lindeman (Thysanoptera: Thripidae), are resistant to some insecticides used for their control. Aust. J. Entomol. 47: 361–364.
- Hoffmann M.P., Petzoldt C.H., Frodsham A.C. (1996). Integrated pest management for onions, pp.78.
- Hsu C.L., Hoepting C.A., Fuchs M., Shelton A.M., Nault B. A. (2010). Temporal dynamics of *Iris yellow spot virus* and its vector *Thrips tabaci* (Thysanoptera: Thripidae), in seeded and transplanted onion fields. *EnvironEntomol.* 39: 266–277.
- Ibrahim F., Abraha G. and Kiros-M.A. (2013). Evaluation of botanicals for onion thrips, *Thrips tabaci* Lindeman, (Thysanoptera: Thripidae) control at Gum Selassa, South Tigray, Ethiopia.**7**(1):32-45

- Jabbar, M. A. and M. F. Alam. (1979). An economic study of fertilizer distribution and utilization in selected areas of Mymensingh District. Research Report, Dept. of Agricultural Finance, BAU, Mymensingh. pp-20-32.
- Jabbar, M. A. and M. F. Alam. (1981). Elasticity Demand for Fertilizer and its implication for subsidy. *Bangladesh J. Agricultural Economics* IV(1): 30-35.
- Jianhua, M. (2005). Karate and new product show promise for thrips control in bulb onions. YancoAgricultural Institute NSW Department of Primary Industries, *Onions Australia*, 22: 27-28.
- Khaliq, A., Khan, A. A., Afzal.M, Tahir, H. M., Raza, A. M & Khan, A. M. (2014). Field evaluation of selected botanicals and commercial synthetic insecticides against *Thrips tabaci* Lindeman (Thysanoptera: Thripidae) populations and predators in onion field plots. *Crop Protection*, 62:10-15.
- Kobayashi, K., Hasegawa E. (2012). Discrimination of reproductive forms of *Thrips tabaci* (Thysanoptera: Thripidae) by PCR with sequence specific primers. J. Econ. Entomol.105: 555–559.
- Krishna Moorthy P. N., Shivaramu K., Krishna Kumar N. K., Ranganath H. R., Saroja S. (2013). Comparative efficacy of neem products, essential oils and synthetic insecticides for the management of onion thrips, *Thrips tabaci* Lindeman. Pest Manag. Hortic. Ecosyst. **19**: 23–26.
- Kuepper, G. (2004). Thrips management alternatives in the field. NationalCenter for Appropriate Technology (NCAT), ATTRA -NationalSustainable Agriculture Information Service Publication #IP132, USA.

- Larentzaki E., Shelton A.M., Musser F. Nault B.A., Plate J.(2007). Overwinterin g locations and hosts for onion thrips (Thysanoptera: Thripidae) in the onion cropping ecosystem in New York. *J. Econ. Entomol.* **100**: 1194–1200.
- Lewis T. (1973). Thrips: Their biology, ecology and economic importance. Academic London, United Kingdom.
- MacIntyre-Allen J. K., Scott-Dupree C. D., Tolman J. H., Harris C. R. (2005b). Resistance of Thrips tabaci to pyrethroid and organophosphorus insecticides in Ontario, Canada. *Pest Manag. Sci.* 61: 809–815.
- Malik, M.F., Nawaz, M. Hafeez, Z.(2003). Inter and intra row spacing effects on Thrips (Thrips spp) population in onion (*Allium cepa*). *Asian J. Plant Sci.*, 2(9): 713-715
- Martin N. A., Workman P. J., Butler R. C. (2003). Insecticide resistance in onion thrips (*Thrips tabaci*) (Thysanoptera: Thripidae). N Z J. Crop Hortic. Sci. **31**: 99–106.
- Mayer D. F., Lunden D., Rathbone L. 1987. Evaluation of insecticides for *Thrips tabaci*(Thysanoptera: Thripidae) and effects of thrips on bulb onions. J. *Econ. Entomol.* 80: 930–932.
- Mound L. A., Walker A. K.(1982). Terebrantia (Insecta: Thysanoptera). Fauna of New Zealand No. 1. DSIR, Wellington, NewZealand
- Mound L. A. 1997. Biological diversity, pp. 197–215. In Lewis T. (ed.), Thrips as crop pests. CAB International, New York, NY.

- Murai T., Toda S. (2002). Variation of *Thrips tabaci* in colour and size, pp. 377–378. *In*Marullo R., Mound L.A. (eds.), *Thripsand Tospoviruses: oceedings of the 7th International Symposium on Thysanoptera*. Australian National Insect Collection, Canberra, Australia.
- Mo J.(2006). Onion thrips in onion- identification and monitoring, New South Wales (NSW) Department of Primary Industries, Australia.
- Nault B. A., Hessney M. L.(2010). Onion thrips control in onion-2009. Arthropod Manag. Trials **35**: E13.
- Nault B. A., Hsu C., Hoepting C.(2013). Consequences of co-applying insecticides and fungicides for managing *Thrips tabaci* (Thysanoptera: Thripidae) on onion. *Pest Manag. Sci.* 69: 841–849.
- Nault B. A., Shelton A. M.. 2010. Impact of insecticide efficacy on developing action thresholds for pest management: A case study of onion thrips (Thysanoptera: Thripidae) on onion. J. Econ. Entomol. 103: 1315–1326.
- Nault B. A., Shelton A. M.(2012). Guidelines for managing onion thrips on onion.Veg Edge. Cornell University, Cooperative Extension, Regional Vegetable Programs 8: 14–17.
- Nault .A., Kain W.C., Wang P. (2014). Seasonal change in *Thrips tabaci* population tructure in two cultivated hosts. PloS ONE **9**: e10179.
- Nault B.A., Shelton A.M., Gangloff-Kaufmann J.L., Clark M.E., Werren J. L., Cabrera-La Rosa J. C., Kennedy G. G. (2006). Reproductive modes in onion thrips (Thysanoptera: Thripidae) populations from New York onion fields. *Environ. Entomol.***35**: 1264–1271.

- Nault B. A., Shelton A. M.(2008). Insecticide efficacy and timing of sprays for onion thrips control, pp. 52–56.
- North R. C., Shelton A. M.(1986). Ecology of Thysanoptera within cabbage fields. *Environ. Entomol.* **15**: 520–526
- Pandey S., Singh B. K., Gupta R. P.(2013). Effect of neem based botanicals, chemicals and bio-insecticides for the management of thrips in onion. Indian J. Agric. Res. 47: 545–548.
- Patel N. V., Pathak D. M., Joshi N. S., Siddhapara M. R.(2013). Biology of onion thrips, *Thrips tabaci* (Lind.) (Thysanoptera: Thripidae) on onion Allium cepa (Linnaeus). J. Chem. Biol. Phys. Sci. 3: 370–377.
- Pourian H. R., Mirab-balou M., Alizadeh M., Orosz S. (2009). Study on biology of onion thrips, *Thrips tabaci* Lindeman (Thysanoptera: Thripidae) on cucumber (var. Sultan) in laboratory conditions. *J. Plant Prot. Res.* **49**: 390–394.
- Rueda A., Shelton A. M.(1995). Onion Thrips. Global Crop Pests. Cornell International Institute for Food, Agriculture and Development, Cornell University, Ithaca, NY.
- Shelton A. M., Zhao J. -Z., Nault B. A., Plate J., Musser F. R., Larentzaki E.(2006). Patterns of insecticide resistance in onion thrips (Thysanoptera: Thripidae) in onion fields in New York. J. Econ. Entomol. 99: 1798–1804.
- Shelton, A. M., Nault B. A., Plate J., Zhao J. -Z. (2003). Regional and temporal variation in susceptibility to λ-cyhalothrin in onion thrips, *Thrips tabaci* (Thysanoptera:Thripidae), in onion fields in New York. J. Econ. Entomol. **96**: 1843–1848.

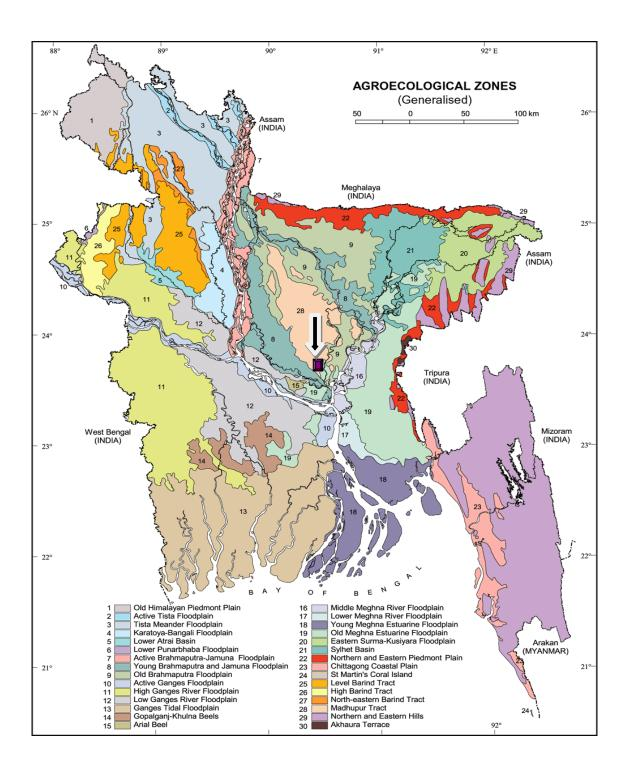
- Shelton A.M., Nyrop J.P., NorthR., Petzoldt C., Foster R.(1987). Development and use of a dynamic sequential sampling for onion thrips, *Thrips tabaci*, on onions. J. Econ. Entomol. 80: 1051–1056.
- Smith E. A., Ditommaso A., Fuchs M., Shelton A. M., Nault B. A.(2011). Weed hosts for onion thrips (Thysanoptera: Thripidae) and their potential role in the epidemiology of Iris yellow spot virus in an onion ecosystem. *Environ. Entomol.* **40**: 194–203.
- Thind T. S., Jhooty J. S.(1982). Association of thrips with purple blotch infection on onions plants caused by *Alternaria porri*. Indian Phytopathol. **35**: 696– 698.
- Thoeming, G., Borgemeister, C., Sétamou, M & Poehling, H.M. (2003).
  Systemic Effects of Neem on Western Flower Thrips, Frankliniella occidentalis (Thysanoptera: Thripidae). J. Economic Entomology, 96(3): 817-825
- Toda S., Murai T.(2007). Phylogenetic analysis based on mitochondrial COI gene sequences in *Thrips tabaci* (Thysanoptera: Thripidae) in relation to reproductive forms and geographic distribution. Appl. *Entomol. Zool.* 42: 309–316.
- Trdan S., Valic N.,Zezlina I., Bergant K., Znidarcic D.(2005). Light blue sticky boards for mass trapping of onion thrips, *Thrips tabaci* Lindeman (Thysanoptera: Thripidae), in onion crops: fact or fantasy? J. Plant Dis. Prot. 112: 173–180.
- Vavilov, (1951). The origin, variation, immunity and breeding of cultivated plants. Chronica Botanica Waltham, Mass, (USA).

- UNDP. (1988). Land Resource Apprisal of Bangladesh for Agricultural Development Report 2: Agro-ecological Regions of Bangladesh, FAO, Rome, Italy, 577p.
- Waiganjo, M.M., Mueke, J.M. and Gitonga, L.M. (2011). Susceptible onion growth stages for selective and economic protection from onion thrips infestation. *Acta. Hort.* 767: 193-200.



## **APPENDICES**

## Appendix I: Experimental location in the map of Agro-Ecological Zones of Bangladesh



## Appendix II. Characteristics of experimental field soil is analyzed by Soil Resources Development Institute (SRDI), Khamarbari, Farmgate, Dhaka

A. Morphological characteristics of the experimental field 2014.

Morphological features	Characteristics
Location	Central Farm, SAU, Dhaka
AEZ	Madhupur Tract (28)
General Soil Type	Shallow red brown terrace soil
Land type	High land
Soil series	Tejgaon
Topography	Fairly leveled
Flood level	Above flood level
Drainage	Well drained

## B. Physical and chemical properties of the initial soil

Characteristics	Value
% Sand	27
% Silt	43
% clay	30
pH	5.6
Organic carbon (%)	0.45
Organic matter (%)	0.78
Total N (%)	0.03
Available P (ppm)	20.00
Exchangeable K (me/100 g soil)	0.10
Available S (ppm)	45

Source: SRDI

## Appendix III. Monthly record of air temperature, rainfall and relative humidity of the experimental site during the period from November 2014 to March 2015

Year	Month	Air temperature $(0^0)$		Relative Humidity	Rainfall (mm)	Wind Speed	
		Max.	Min.	Average	(%)		(km/hr)
2014	November	31.2	17.3	23.4	66.6	0.00	0.6
	December	25	15.7	19.5	68	0.00	1.3
2015	January	24.4	16.4	19.6	72.2	1.27	1.2
	February	29.5	16.9	22.4	51.3	0.00	1.4
	March	32.5	20.4	26.45	66.4	0.00	1.45

Source: Bangladesh Meteorological Department (Climate Division) Agargoan, Sher-e-Bangla Nagar, Dhaka-1207

# Appendix IV. Analysis of variance of the data on onion thrips per plant by number as influenced by some insecticides in controlling thrips at different growth stage

Source of variation	Degrees of freedom	Mean square				
		Number of onion thrips plant <sup>-1</sup>				
		Vegetative stage	Bulb formation stage	Bulb filling stagee		
Replication	2	0.072	0.172	0.023		
Treatment	6	31.566**	18.153**	15.399**		
Error	12	0.252	0.111	0.017		

\*\*: Significant at 0.01 level of probability

\*: Significant at 0.05 level of probability

## Appendix V. Analysis of variance of the data on leaves per plant by number as influenced by some insecticides in

#### controlling onion thrips at different growth stage

Source	Degrees of freedom	-								
of variation	needom	Onion le	Onion leaves at vegetative stage			Onion leaves at bulb formation stage		Onion leaves at bulb filling stage		
variation		Healthy	Infested	% infestation	Healthy	Infested	% infestation	Healthy	Infested	% infestation
Replication										
	2	0.011	0.001	3.134	0.311	0.025	2.272	0.040	0.002	0.166
Treatment	6	2.158**	0.250**	75.657**	1.822**	0.323**	74.658**	2.664**	0.086**	49.982**
Error	12	0.008	0.002	2.598	0.207	0.012	2.693	0.267	0.001	0.077

\*\*: Significant at 0.01 level of probability \*: Significant at 0.05 level of probability

## Appendix VI. Analysis of variance of the data on plant height and individual bulb girth as influenced by some insecticides

Source of variation	Degrees of freedom	Mean Square		
	needom	Plant height	Individual bulb girth	
Replication	2	1.612	0.343	
Treatment	6	43.592 **	4.014**	
Error	12	1.348	0.244	

\*\*: Significant at 0.0 level of probability \*: Significant at 0.05 level of probability

## Appendix VII. Analysis of variance of the data on individual bulb weight and Yield/ha as influenced by some insecticides

Source of variation	Degrees of freedom	Mean Square	
		Individual bulb weight	Yield/ha (kg)
Replication	2	8.227	8464.266
Treatment	6	48.649**	2854734.664**
Error	12	0.758	20541.979

\*\*: Significant at 0.01 level of probability \*: Significant at 0.05 level of probability