# INFLUENCE OF ORGANIC LEACHATES ON GROWTH AND YIELD OF BLACK CHERRY TOMATO

# MD. RAKIBUL HASSAN



# DEPARTMENT OF HORTICULTURE SHER-E-BANGLA AGRICULTURAL UNIVERSITY DHAKA-1207

**JUNE, 2017** 

# **INFLUENCE OF ORGANIC LEACHATES ON GROWTH** AND YIELD OF BLACK CHERRY TOMATO

# BY

# **MD. RAKIBUL HASSAN**

# **REG. NO. 11-04466**

A Thesis

Submitted to The Department of Horticulture, Faculty of Agriculture Sher-e-Bangla Agricultural University, Dhaka in partial fulfillment of the requirements for the degree of

# **MASTERS OF SCIENCE (MS)** IN HORTICULTURE

**SEMESTER: JANUARY-JUNE, 2017** 

# **APPROVED BY:**

Dr. A. F. M. Jamal Uddin Professor Department of Horticulture Dhaka-1207 **Supervisor** 

Dr. Khaleda Khatun Associate Professor Department of Horticulture Dhaka-1207 **Co-Supervisor** 

Prof. Dr. Mohammad Humayun Kabir Chairman **Examination Committee** 



Department of Horticulture Sher-e-Bangla Agricultural University Sher-e -Bangla Nagar, Dhaka-1207

Memo no:

Date

# CERTIFICATE

This is to certify that the thesis entitled "INFLUENCE OF ORGANIC LEACHATES ON GROWTH AND YIELD OF BLACK CHERRY TOMATO" submitted to the Department of Horticulture, Sher-e-Bangla Agricultural University, Dhaka, in partial fulfillment of the requirements for the degree of MASTER OF SCIENCE in HORTICULTURE, embodies the result of a piece of bona fide research work carried out by MD. RAKIBUL HASSAN, Registration No. 11-04466 under my supervision and guidance. No part of the thesis has been submitted for any other degree or diploma.

I further certify that any help or source of information received during the course of this investigation has been duly acknowledged.

Date: June, 2017 Dhaka-1207, Bangladesh.

Dr. A. F. M. Jamal Uddin Professor Department of Horticulture Sher-e-Bangla Agricultural University Dhaka-1207, Bangladesh Supervisor "A single tear caused by the remembrance of ALLAH brings a comfort to the heart that nothing in the Dunya can match"

# DEDICATED TO My Beloved Father & Mother

The person who taught me "Always Trust Your Struggle"

#### ACKNOWLEDGEMENTS

All praise is due to Allah, the Lord of the Worlds, for giving me the strength and courage to successfully complete the research work.

I would like to express my sincere gratitude to respected supervisor, cosupervisor, chairman, teachers and other stuffs of the Department of Horticulture, Sher-e-Bangla Agricultural University for co-operation, suggestions and encouragement to research work.

I am grateful to my parents for their sacrifices, blessings and inspirations in every step of life.

Thankful to my fellow 2a biotech lab members and classmates for assisting me during the whole execution period.

Author

# INFLUENCE OF ORGANIC LEACHATES ON GROWTH AND YIELD OF BLACK CHERRY TOMATO

#### BY

#### **MD. RAKIBUL HASSAN**

#### ABSTRACT

The experiment was performed at Horticulture Farm, Sher-e-Bangla Agricultural University, Dhaka, during the period from October 2015 to March 2016. Five treatments *viz.* only cowdung (CD) as basal dose ( $T_1$ ), cowdung with BARI fertilizer dose (basal) + cowdung leachate as top dressing ( $T_2$ ), cowdung with BARI fertilizer dose (basal) + vermicompost leachate as top dressing ( $T_4$ ), cowdung with BARI fertilizer dose (basal) + MOC leachate top dressing ( $T_4$ ), cowdung with BARI fertilizer dose (basal) ( $T_5$ ) were studied in this experiment. These treatments were arranged in Randomized Complete Block Design with three replications. Significant variation was observed at different growth and yield parameters with different treatments. Maximum fruit number (117.0/plant), fruit weight (9.80 g), yield/plant (1.12 kg) and total yield (46.77 t/ha) were found from  $T_3$  whereas minimum (108.0/plant, 8.50 g/fruit, 0.92 kg/plant and 38.20 t/ha respectively) from  $T_1$  treatment. This study suggests that  $T_3$  treatment acts as a potential source of plant nutrients for suitable black cherry tomato production.

	CONTENTS	
CHAPTER	TITLE	PAGE NO.
	ACKNOWLEDGEMENTS	Ι
	ABSTRACT	II
	CONTENTS	III-IV
	LIST OF TABLE	V
	LIST OF FIGURE	V
	LIST OF PLATES	V
	LIST OF APPENDICES	VI
	LIST OF ABBREVIATION	VII
Ι	INTRODUCTION	1-3
II	<b>RIVIEW OF LITERATURE</b>	4-17
III	MATERIALS AND METHODS	18-23
	3.1 Study area	18
	3.2 Climatic conditions	18
	3.3 Geology and soil	18
	3.4 Experimental material	19
	3.5 Leachate preparation	19
	3.6 Experimental design and layout	19
	3.7 Treatments of the experiment	19
	3.8 Cultivation procedure	20
	3.8.1 Seedbed preparation and raising seedling	g 20
	3.8.2 Preparation of the main field	20
	3.8.3 Application of manure and fertilizer	20
	3.8.4 Transplanting of seedling	20
	3.8.5 Intercultural operation	21
	3.9 Parameters of data recording	21
	3.9.1 Plant height (cm)	21
	3.9.2 Number of leaves per plant	21
	3.9.3 Leaf area $(cm^2)$	21
	3.9.4 Chlorophyll %	21
	3.9.5 Days to 1 <sup>st</sup> flowering	22
	3.9.6 Number of flower per plant	22
	3.9.7 Days to 1 <sup>st</sup> fruiting	22
	3.9.8 Number of fruit per plant	22
	3.9.9 Fruit length and diameter	22
	3.9.10 Fruit weight (g)	22
	3.9.11 Brix%	22
	3.9.12 Days to fruit maturity	23
	3.9.13 Yield/Plant (kg)	23
	3.9.14 Yield/ha (t)	23
	3.10 Statistical analysis	23
IV	<b>RESULT AND DISCUSSION</b>	26-38
	4.1 Plant height (cm)	26-27
	4.2 Number of leaves	27-28
	4.3 Leaf area $(cm^2)$	28-29

CHAPTER		TITLE	PAGE NO.
	4.4	Chlorophll %	29-30
	4.5	Days to 1 <sup>st</sup> flowering	30
	4.6	Number of flower cluster/plant	31
	4.7	Number of flower/cluster	31
	4.8	Days to 1 <sup>st</sup> fruit setting	32
	4.9	Number of fruit/cluster	32
	4.10	Number of fruit/plant	32-33
	4.11	Fruit length (mm)	35
	4.12	Fruit diameter (mm)	35
	4.13	Single fruit weight (g)	35-36
	4.14	Brix %	37
	4.15	Days to fruit maturity	37
	4.16	Yield/plant (kg)	37
	4.17	Yield/ha (t)	37-38
$\mathbf{V}$	SUMN	MARY AND CONCLUSION	39-40
	5.1	SUMMARY	40
	5.2	CONCLUSION	40
	REFE	RENCES	41-49
	APPE	NDICES	50-52

	List of Table	
Table No.	Title	Page No.
1	Influence of organic leachate on black cherry tomato related to days to 1 <sup>st</sup> flowering, flower cluster per plant and number of flower per cluster	32
2	Performance of organic matter on black cherry tomato related to days 1 <sup>st</sup> fruiting, number of Fruit/cluster and fruit/plant	33
3	Influence of organic leachate on black cherry tomato related to fruit length, Fruit diameter and Fruit weight	36
4	Effect of organic fertilizer on black cherry tomato related to brix percentage, Days of fruit maturity, Yield/plant and Yield/ha	38

List of Plate			
Plate No.	Title	Page No.	
1	Different instrument used in data collection	25	
2	Pictorial view of fruit of different treatments	34	

List of Figure			
Figure No.	Title	Page No.	
1	Performance of different organic leachates on plant height at different days after transplanting	27	
2	Performance of different organic leachates on number of leaf at different days after transplanting	28	
3	Leaf area (cm <sup>2</sup> ) of black cherry tomato at different treatments	29	
4	SPAD value (%) of black cherry tomato at different treatments	30	

Appen No.	Title	Page No.
1	Analysis of variance on plant height of Black cherry tomato at different days after transplanting	50
2	Analysis of variance on leaf number of Black cherry tomato at different days after transplanting	50
3	Analysis of variance on leaf area (cm <sup>2</sup> ), chlorophyll % and days to 1 <sup>st</sup> flowering of black cherry tomato at different treatments	50
4	Analysis of variance on Flower cluster/plant, Flower/cluster and Days to 1st fruiting of black cherry tomato at different treatments	51
5	Analysis of variance on no. of fruit/cluster, no. of fruit/plant and Fruit length of black cherry tomato at different treatments	51
6	Analysis of variance on fruit diameter, fruit weight and brix% of black cherry tomato at different treatments	51
7	Analysis of variance on Days to fruit maturity, Yield/plant and Yield/ha of black cherry tomato at different treatments	52

# ABBREVIATIONS AND ACRONYMS

SAU	 Sher-e-Bangla Agricultural University
SAURES	 Sher-e-Bangla Agricultural University Research System
TSS	 Total Soluble Solid
SG	 SAU Germplasm
CD	 Cowdung
PM	 Poultry Manure
VC	 Vermicompost
CF	 Chemical Fertilizer
FYM	 Farmyard Manure
FCD	 Farm Cowdung
FVW	 Farm Vegetable Waste
FCVW	 Farm Cow Dung and Vegetable Waste
NAA	 Naphthalene Acetic acid
IAA	 Indole Acetic Acid
GA <sub>3</sub>	 Gibbrellic Acid
pН	 Negative logarithm of hydrogen ions concentration
ppm	 parts per million
DM	 Dry matter
cv.	 Cultivars
EC	 Electrical Conductivity
AEZ	 Agro-Ecological Zone
ANOVA	 Analysis of Variance
df	 Degrees of freedom
CV(%)	 Percentage of Coefficient of Variation
FAO	 Food and Agriculture Organization
r	 Linear correlation
EC	 Emulsifiable Concentrates
LSD	 Least Significant Difference
MSTATC	 Computer based statistical software package

#### **CHAPTER I**

#### **INTRODUCTION**

Tomato (*Solanum lycopersicum* L.) comes from Aztec word "tomatl" which belongs to the family Solanaceae. Due to its versatile species this family is also known as nightshade. Tomato was first originated in Peru and Northern-Chile (Salunkhe *et al.*, 1987). It is the world's largest vegetable category, representing 16%. Global tomato production is currently around 130 million tons, of which 88 million are destined for the fresh market and 42 million are processed. Top 5 largest tomato producing countries are: China, EU, India, US and Turkey. They account for 70% of global production. In Bangladesh, about 1,26,648 MT tomatoes produced from 17721 acres land (BBS, 2005) and it is considered as the second consumed vegetable next to potato in Bangladesh (FAOSTAT, 2011).

Cherry tomato (Lycopersicon esculentum var. cerasiforme) is regarded as a botanical variety of the cultivated tomato which is round in shape, similar to a cherry juicy and meaty berry, bigger than 1.5 cm in diameter (Silva & Giordano, 2000). Various colorful cherry tomatoes were found like Red, Black, Green, Bi-Color, White, Stripped, Yellow-Orange and Pink cherry tomato. Black cherry tomatoes are preferred for eating fresh or in salad, though they also lend themselves to being flash grilled or roasted. In addition, market value of the black cherry tomato is, on average, two to three times higher than other varieties (Araujo et al., 2013), which causes great interest from greenhouse producers (Soares et al., 2005) being a growing and promising market in Brazil (Pinheiro, 2016). The color of black cherry tomato is an indicator of the fruit's stage of maturity. At its first sign of ripeness, the tomato will have a signature mahogany-brown coloring with green shoulders and it will be firm to touch, with a blend of sweet and tart flavors. As it ripens, the green deepens to brown, the flesh becomes slightly tender, and the flavor richens. At the peak of their maturity, black cherry tomatoes are low in acidity and they develop a smoky and sweet flavor. It produces large clusters of the one-inch round tomatoes on vigorous, tall, indeterminate plants that are easy to grow and can be grown in the greenhouse or outdoors in a sunny spot. Black cherry tomato fruits have good post-harvest life 10-14 days in room temperature. It has an excellent consumer acceptance due to its high sweetness (Preczenhak et al., 2014) among other organoleptic characteristics superior to the traditional tomato fruits (Pinheiro, 2016). Black cherry tomatoes are good source for providing disease resistance and adaptability to fruit set even at high temperature (Prema et al., 2011). In conventional agriculture, heavy doses of inorganic fertilizers are often used to improve the yield black cherry tomato to meet out the increasing higher demand. Inorganic fertilizers have high nutrient contents and are rapidly taken up by plants. However, the use of excess fertilizer can result in a number of problems, such as nutrient loss, surface water and groundwater contamination, soil acidification or basification, reductions in useful microbial communities, and increased sensitivity to harmful insects. In addition, usage of inorganic fertilizer causes health hazard to the person who handle it. Moreover, chemical fertilizers are relatively inexpensive that they are out of reach of small and marginal farmers. In this regard, to reduce and eliminate the adverse effects of inorganic fertilizers, new agricultural practices have been developed in the so- called organic agriculture, ecological agriculture or sustainable agriculture. As the mode of release of essential nutrients from organic fertilizer is quite slow, suitable substitute or technique to improve the efficacy is required. Use of organic leachate from the same sources can be the answer. The application of organic leachate from cowdung, vermicompost and mustard oil cake results in higher growth, yield and quality of black cherry tomato. They supplies essential macro and micro nutrients, many vitamins, essential amino acids, growth promoting factors like IAA, GA and beneficial microorganisms (Palekar, 2006). Overall, application of organic leachate in crop production is a new technique in Bangladesh and in case of cherry tomato production it would be promising one independent of inorganic fertilizer use.

Keeping above points in view, present investigation has been undertaken with the objectives to study the influence of different organic leachate on growth and yield of black cherry tomato.

#### CHAPTER II

#### **REVIEW OF LITERATURES**

Tomato is one of the most frequently consumed vegetable around the world as well as in Bangladesh. A wide range of cultivars present in Bangladesh, among them black Cherry Tomato also known as "Table Tomato" is the most promising one. Consumer interest for Organic Fruits and vegetables are rising from last several consecutive decades. Some of significant research work which have been done in home or abroad related to this experiment have been presented (yearly wise) in this chapter.

An experiment was conducted by Álvarez-Solís et al. (2016) to evaluate the effect of Bokashi and Bokashi amended with Vermicompost Leachate (VL) on the growth, yield and quality of jalapeño pepper (Capsicum annuum L.) and onion (Allium cepa L.) in monoculture and intercropping cultures. Bokashi significantly increased the number of leaves and plant height in onion (37 and 62%) and jalapeño pepper pepper (133 and 94%) compared with the control plants. In jalapeño pepper and onion, the content of capsaicin and soluble solids was 41 and 42% higher with the application of Bokashi plus VL, respectively. In onion, Bokashi increased the polar and equatorial diameters and bulb weight by 28, 69 and 269%, respectively and its yield increased from 6.4 to  $21.0 \text{ t ha}^{-1}$ . Ávila-Juárez et al. (2015) conducted an experiment with tomato and the objective of this research was to incorporate vermicompost leachates (VCLs) into an irrigation system during tomato (Solanum lycopersicum cv. Rafaello) cultivation to evaluate their effects on the lycopene,  $\beta$ -carotene, and phenolic content of tomatoes and on the physical and chemical soil variables. They used three types of substrates to create VCLs: mushroom waste (MSHW), leafcutting ant waste (LCAW), and cow compost (CC). A total of 0.1 L of leachate per plant was added as a supplement to a nutrient solution (NS) and applied once weekly, twice weekly, or every fifteen days to three different treatments for each leachate. Results revealed that all VCLs had a positive effect on the production of lycopene; the best results were obtained by the application of the

MSHW (78 mg kg<sup>-1</sup> fresh weight). The VCL decreased the presence of ions phytotoxic to plants by 99% and improved the soil structure by increasing the amount of organic matter and the hydraulic conductivity. However, the VCL had no effect on the physiological variables.

Four combinations of two solid organic fertilizers (Monterra Malt and chicken manure) were applied before planting strawberry and two liquid organic fertilizers (broad bean and Pioner Hi-Fruit/K-Max) given through drip irrigation (fertigation) and was compared with inorganic fertilization regarding growth, yield, nutrient concentration, and fruit quality of strawberries. Broad bean fertigation combined with Monterra Malt resulted in a similar fruit yield as inorganic fertilizer and a higher yield than Monterra Malt combined with Pioner; however, total soluble solids, firmness, and titratable acid were improved with Pioner fertigation, although these parameters were more affected by harvest time than the applied fertilizers. The concentrations of most nutrients in fruits and leaves were higher in inorganically fertigated plants. The reductions in fruit yield in three of four treatments and fruit weight in all organic treatments may be due to a combination of the following conditions in the root zone: (1) high pH and high  $NH_4^+/NO_3^-$  ratio; (2) high EC and/or high NaCl concentration; (3) cation imbalance; and (4) nutrient deficiency (Pokhrel et al., 2015).

Pot experiment was conducted by Kumar *et al.* (2015) to evaluate the effect organic manure (Farm Yard Manure, vermicompost and press mud) and biofertilizers (*Azotobacter*, phosphate solubilizing bacteria and *Azospirillum*) on growth and quality parameters of strawberry. The experiment was tested in Complete Randomized Design (CRD) with three replications and consisted of ten treatments namely  $T_1$  (FYM + Azotobacter),  $T_2$  (FYM + PSB),  $T_3$  (FYM + Azospirillum),  $T_4$  (Vermicompost + Azotobacter),  $T_5$  (Vermicompost + PSB),  $T_6$  (Vermicompost + Azospirillum),  $T_7$  (Pressmud + Azotobacter),  $T_8$ (Pressmud + PSB),  $T_9$  (Pressmud + Azospirillum) and  $T_{10}$  (Control). Each treatment combination has shown significant effects on most of the parameters, but the combination of vermicompost and PSB showed highest plant height (23.59 cm), leaves plant<sup>-1</sup> (12.67), primary branches plant<sup>-1</sup> (10.50), secondary branches plant<sup>-1</sup> (27.35), first flowering (61.06 days), flowers plant-1 (15.33), first fruit setting (72.80 days) and fruits plant<sup>-1</sup> (8.33). Similarly, the treatments combination of vermicompost and PSB significantly affected the Total Soluble Solids (TSS) (10.75° Brix), titrable acidity (0.82), vitamin C (57.24 mg/100gm fruit), total sugars (5.95 %) and juice content (79.50 %).

The best quality lettuce is assured by adequate fertilizing, steady supply of water and cool temperature. Most of the farmers are using inorganic fertilizers for lettuce in open fields and in hydroponics. However, there is an increasing demand for organically produced fruits and vegetables. Peiris et al. (2015) found fresh weight in T<sub>3</sub> (Glliricidia leaf extract) where the average EC and average pH were maintained at 0.43 dS/m and 5.85, respectively throughout the growing period. The highest NL and LA were also found in T<sub>3</sub>, resulting a higher production of photosynthetic tissues; where the lowest NL and LA were observed in  $T_1$  (Compost tea liquid). The highest DW, partitioned to leaves (LDW) and roots (RDW) were recorded in  $T_3$ .  $T_1$  and  $T_2$  (Poultry manure liquid) showed significantly lower dry matter partition to leaves and roots even though the highest EC (0.77 dS/m) during the study period was recorded in T<sub>2</sub>. The study revealed that *Glliricidia* leaf extract as the most favorable organic based liquid fertilizer for best growth performance of leaf lettuce while Compost tea liquid was the lowest. Poultry manure was an intermediate performer in case of vegetative growth in leaf lettuce.

Ali *et al.* (2014) observed the potential of vermicompost and mustard oil cake leachate as foliar organic fertilizer with reference to the growth, yield and TSS status of BARI hybrid tomato 8 and then examined their effects on different parameters. Treatments of the experiment were: No foliar application; foliar application of leachate from vermicompost and foliar application of leachate from 1 2 mustard oil cake. The experimental data revealed significant increase in growth; yield and TSS on BARI hybrid tomato 8 due to foliar application of vermicompost and mustard oil cake. All parameters performed better results with the foliar application of the leachate from vermicompost which was very close the mustard oil cake. However, maximum number of fruits (30.9/ plant), yield (14.3 kg plot<sup>-1</sup>) and TSS (4.7%) were found from the foliar application of leachate from vermicompost which was followed by mustard oil cake (28.4 plant<sup>-1</sup>, 12.7 kg /plot and 4.2% respectively) whereas minimum from control.

In a study, organic and conventional fertilizer was tested on yield and nitrate reductase activity in saladette tomato. Tomato plants were grown under controlled greenhouse conditions and treated with either organic or conventional fertilizer. There were five treatments:  $F_1$ , sand + inorganic fertilizer;  $F_2$ , sand + vermicompost tea;  $F_3$ , 1:1 mixture of sand: compost + vermicompost tea;  $F_4$ , 1:1 mixture of sand: vermicompost + vermicompost tea; and  $F_5$ , 2:1:1 mixture of sand: compost: vermicompost + vermicompost tea. The evaluated variables were yield, fruit size, number of fruits, fruit quality, chlorophyll content, and in vivo nitrate reductase enzyme activity. Fertilizer type strongly influenced the yield, fruit size, and fruit quality. The best organic fertilizer for tomatoes was sand + vermicompost tea. Tomatoes in this treatment group produced the second highest yield, the best NO3- assimilation, the greatest nitrate reductase enzyme activity and the second highest organic foliar nitrogen content. (Márquez-Quiroz *et al.*, 2014).

Melek Ekinci *et al.* (2014) carried out an experiment to determine the effects of nanotechnology liquid fertilizer on the plant growth and yield of cucumber (*Cucumis sativus* L.). The doses of 2.0, 3.0 and 4.0 L ha<sup>-1</sup> of Nanonat and Ferbanat were used as fertilizer source. The plant leaves were sprayed with Nanonat and Ferbanat suspension until becoming wet at ten day intervals for three times during plant growth. The results showed that the fertilizer treatments significantly improved the yield compared to control. The highest yield (149.17 t ha<sup>-1</sup>) occurred in Ferbanat 4.0 L ha<sup>-1</sup> application. As a result,

this study suggested that the foliar applications of liquid fertilizer could improve the plant growth and yield of cucumbers.

Mehdizadeh *et al.* (2013) conducted an experiment to evaluate the vegetative growth yield quantity of tomatoes as affected by different organic fertilizers. The results showed that addition of organic fertilizers at rate of 20 ton ha<sup>-1</sup> significantly increased tomato growth and yield compared to control (no fertilizer application). Also obtained results proved that tested treatments could be arranged in decreasing order as follows: municipal waste compost>poultry manure>cow manure>sheep manure>no fertilizer. Compost and poultry manure had a synergistic effect on both fresh and dry weights of tomato shoots and roots and compared to other treatments. As a general result using of organic fertilizers especially in composted form had positive effect on soil health and fertility, which consequent increase yield in long term can be expected.

*Hibiscus esculentus* was allowed to grow in the medium of vermicompost and urea to evaluate the effect of vermicompost and urea on the growth and yield. There were 3 treatments viz., control, vermicompost (T<sub>1</sub>) and urea (T<sub>2</sub>). The germination percentage, shoot length and yield of the plant were recorded on 20th, 40th and 60th days. From the study, maximum plant height (19.8  $\pm$  2.9 cm), number of flower (21.3 $\pm$ 0.36), number of fruit (15.0), fruit weight (10.3 g), total fruit weight (185.0 g) and fruit length (12.3 cm) was observed from application of vermicompost on *Hibiscus esculentus*. This study revealed that vermicompost seems to be maintained the soil which is ideal for growth of the plant. The highest yield of *Hibiscus esculentus* was found in vermicompost treatment (T<sub>1</sub>) followed by urea (T<sub>2</sub>) and lowest in control. Application of vermicompost increased the vegetative growth and yield of *Hibiscus esculentus* (Vanmathi and Selvakumari, 2012).

An experiment was carried out by Lamo et al. (2012) to find the effect of

different organic nutrient sources on seed quality and yield characters of radish. Thirteen treatments comprising of organic manures, bio-fertilizers, inorganic and control (no treatment) were used. The observations were recorded on pod length (cm), number of seeds per pod, seed yield per plant and per plot (g), 1000-seed weight (g), seed germination (%) and vigor index. Analysis of variance showed highly significant difference among treatments. Among organic manures vermicompost was found comparatively better.

The potential of vermicompost was investigated as one of the substrate constituent on yield indexes of three strawberry cultivars. For this, four substrates consisted of (0%, 5%, 15% and 25% vermicompost indicated by  $S_1$ ,  $S_2$ ,  $S_3$  and  $S_4$  respectively) and three cultivars (Camarosa, Mrak and Selva) were used. The results of the experiment indicated that highest of diameter of crown, fruit length and yield were obtained in interaction of Mrak and  $S_2$  (19.45 mm, 4.47 cm and 264.143 g respectively). The interaction of Selva and  $S_3$  had more fruit number (26.63) than other treatments. Selva cultivar in  $S_4$  had the highest of mean of fruit weight (12.33 g) also Mrak in  $S_4$  had 44 more number of inflorescence than other treatments. Camarosa in  $S_1$  had lower fruit length (2.66 cm) and mean of fruit weight (8.27 g) than other treatments also Selva in this substrate had the lowest of yield (140.79 g). The lowest of inflorescence number was observed in interaction of Camarosa and  $S_3$ . Selva in  $S_4$  had the lowest of new diameter crown (13.47 mm) and fruit number (13.34 g) (Atefe *et al.*, 2012).

An investigation was accomplished by Attarde *et al.* (2012) on growth and nutrient status of *Abelmoschus esculentus*(okra plant). Various combinations of fertilizers such as Vermicompost (VC), Chemical Fertilizer (CF) and Farmyard Manure (FYM) were applied by followings, T<sub>1</sub>: Control, T<sub>2</sub>: (FYM 100%), T<sub>3</sub>: (VC 100%), T<sub>4</sub>: (CF 100%), T5: (VC 75% + CF 25%), T<sub>6</sub>: (VC 75% + FYM 25%), T<sub>7</sub>: (VC 50% +FYM 50%) and T<sub>8</sub>: (VC 50% + CF 50%). The study indicated that that with the use of inorganic fertilizers plants physical

characteristics were enhanced compared to other treatments whereas nutrient status of okra fruit was recorded maximum in treatment  $T_3$  (VC 100%) and followed by  $T_6$  (VC 75% + FYM 25%). Although, treatment  $T_4$  has shown high potential for rapid growth of plant comparatively similar results in the growth of plant were observed in treatment  $T_5$  (VC 75% + CF 25%). Thus combination of organic fertilizer along with inorganic fertilizer is beneficial for the physical growth of okra plant while nutrient content of okra fruit are dependent only on organic fertilizer dose.

An experiment was executed by Lamo *et al.* (2012) to find the effect of different organic nutrient sources on seed quality and yield characters of radish. 13 treatments consist of bio-fertilizers, organic manures, control (no treatment) and inorganic were used. The observations were recorded on pod length (cm), number of seeds per pod, seed yield per plant and per plot (g), 1000-seed weight (g), seed germination (%) and vigor index. Analysis of variance revealed highly significant differences among treatments. Among all organic manures vermicompost was found comparatively better.

Okra fruit production can be alternatively supported with application of organic manures, to reduce the use of chemical fertilizers. Experiments were conducted to assess the growth and yield of okra (Variety: NH47-4) with cowdung (CD) and poultry manure (PM). Plants were generally taller at 6 and 8 weeks after planting (WAP) with PM and CD. Application of the treatments provided the tallest plants of 34 cm with CD and 83 cm with PM at 8 WAP. Okra pod yields were lower with PM relative to CD. 10 tha<sup>-1</sup> PM gave the highest yield of 640 kg ha-1while the highest of 1297 kg ha<sup>-1</sup>, with 15 t ha-1 was got with CD. Poultry manure supports more of vegetative growth of okra while cowdung gives higher fruit yields have been traced by Makinde and Ayoola (2012).

Uddin *et al.* (2015) stated the performance of strawberry as affected by different organic manure. The experiment was conducted with 13 treatments

and 3 replications. The treatment  $T_4$  (RDF + Vermicompost 5 t/ha + Neem Cake 4 t/ha) was found significantly superior compared to other treatment combinations, which recorded highest mean value of plant height (21.20cm), plant spread (26.62 cm<sup>2</sup>), number of leaves per plant (16.23), petiole length (13.93cm), number of fruits per plant (4.20) and average fruit weight (19.51g). The highest yield per plant (286.56g) and yield per hectare (17.19 t/ha) were also obtained from treatment  $T_4$  (RDF + Vermicompost 5 t/ha + Neem Cake 4 t/ha) followed by  $T_3$  (RDF + Vermicompost 5 t/ha + Neem Cake 2 t/ha) and lowest yield was obtained from  $T_0$  (control).

An experiment was carried out to determine the effects of vermicompost on growth and productivity of cymbidium plants (Cymbidium sp.). Cymbidium was grown in a container medium including 50% pumice, 30% charcoal, 10% vermiculite and 10% peat moss, which was basic plant growth medium substituted with 10%, 20%, 30% and 40% (by volume) vermicompost besides control consisted of container medium alone without vermicompost. Greatest vegetative growth was recorded from substitution of container medium with 30% and 40% vermicompost and lowest growth was in potting mixtures containing 0% vermicompost. Most flower buds and inflorescences occurred in potting mixture containing 30% and 40% vermicompost and also causes most and greatest number of flower, greatest length of inflorescences in 30% vermicompost. Some of cymbidium growth and productivity enhancement, resulting from substitution of container medium with vermicompost, may be explained by nutritional factors; however, other factors, such as plant-growth regulators and humus might have also been involved since all plants were supplied regularly with all required nutrients (Hatamzadeh and Masouleh, 2011).

Vermicompost is a very important biofertilizer produced through the artificial cultivation of worms i.e., vermiculture. Vermicompost is enriched with all beneficial soil bacteria and also contain many of the essential plant nutrients like N, P, K and micronutrients. It increases soil aeration, texture and tilt. Plant grown in vermicompost pretreated soil exhibited maximum increase in all morphological parameters such as root length, shoot length, number of root branches, number of stem branches, number of leaves, number of flowers, number of pods and number of root nodules in four months sampling in comparison to untreated, FYM treated and DAP treated soils in *Pisum sp.* and *Cicer sp.* (Sinha *et al.*, 2010). Furthermore, in vermicompost pretreated soil, number of N<sub>2</sub> fixing bacterial colony were maximum and showed highest diversity indices (1.6 and 0.99 and 2.0 and 0.99 for *Cicer sp.* and *Pisum sp.* respectively) than FYM, DAP and untreated control.

The pot experiments were carried out by Deore *et al.* (2010) with five doses (1% - 5%) of novel organic leachate along with untreated control plants. Observation of growth performance of capsicum revealed the consistent and significant results due to application of novel organic liquid fertilizer. Out of five different treatments, the 3% treatment resulted in maximum plant height; number of branches per plant; leaf number; leaf area; fresh and dry weight of the plant; number of fruits per plant and total yield compared to other doses.

Though organic fertilizers release nutrients slowly than mineral fertilizer results in decreased S and P concentration in plants leaves, which in turn limits growth and yield. However, leachates treatment easily accesses their nutrient composition for the plants. Nileema and Sreenivasa (2010) evaluated the influence of liquid organic manures viz., panchagavya, jeevamruth and beejamruth on the growth, nutrient content and yield of tomato in the sterilized soil. Significantly highest plant growth and root length was recorded with the application of RDF + Beejamruth+Jeevamruth+Panchagavya and it was found to be significantly superior over other treatments. The application of Beejamruth+ Jeevamruth + Panchagavya was next best treatment and resulted significantly RDF in highest vield as compared to alone. The N, P and K concentration of plants was significantly highest in the treatment given RDF + Beejamruth + Jeevamruth + Panchagavya.

11

Rakesh and Adarsh (2010) reported that soil and 45% cowdung + vermicompost increase various growth and yield parameters of tomato like mean stem diameter, mean plant height, yield/plant, marketable yield/plant, mean leaf number, total plant biomass were recorded for each treatment. The efficacy of Seaweed leachate of different concentrations obtained from green seaweed *Ulva lactuca* was assessed on the growth, pigments, total chlorophyll, total protein, total carbohydrate and total lipid and the yield of a flowering plant *Tageteserecta*. The combined effect of 1.0% SLF of *U. lactuca* with different proportions of recommended rate of chemical fertilizers was also made on the test plant. Among the concentrations, plants that received 1.0% SLF and 50% recommended rate of chemical fertilizers showed a maximum growth characteristic, total number of flower and fresh weight of flowers (Sridharand Rengasamy, 2010).

A study was accomplished by Thirumaran *et al.* (2009) to observe the effect of Seaweed Liquid Fertilizer of *Rosenvi geaintricata* with or without chemical fertilizer on seed germination, growth, yield, pigment content and soil profile of *Abelmoschus esculentus*. From his study it is clear that 20% SLF with or without chemical fertilizer shows the higher growth, yield, chlorophyll pigment and soil profile compared to other concentration.

Rasool *et al.* (2008) obtained that vermicompost at rate of 15 t/ha significantly increased growth, yield of tomato compared to other treatments (0, 5, 10 t/ha). It also increased EC of fruit juice and percentage of fruit dry matter up to 30 and 24%, respectively. The content of K, P, Fe and Zn in the plant tissue increased 55, 73, 32 and 36% compare to untreated plot respectively.

Manatad and Jaquias (2008) evaluated growth and yield performance of vegetables as influenced by the application of different rates of vermicompost. Data on plant height, number of fruits/plant, length of fruits, diameter of fruits, fruits weight/plant and yield were gathered and analyzed. Findings of their

study exposed the following: Chemical analysis of vermicompost used in the experiment has 26.32% organic matter (DM); 2.09% N; 2.57% P; 0.44% K; 1.04% Ca; 0.45% Mg; 73.50 ppm Cu; 118.75 ppm Zn; 1055 ppm Mn; and 3257.5 ppm Fe. It has a pH of 6.9. In watermelon, fruit length, diameter, weight of fruits/plant and yield were significantly influenced by vermicompost application except for the length of vines and number of fruits. In eggplant, all parameters were markedly influenced by the application of the different rates of vermicompost except for the fruit length and diameter. In tomatoes, different rates of vermicompost generated significant variation on the fruit length and diameter, weight of fruits and fruit yield. In sweet pepper, all parameters significantly increased, regardless of the amount of vermicompost applied. The application of vermicompost significantly lowered the severity of bacterial wilt incidence in sweet pepper while in eggplant and tomatoes infestation was slightly reduced by statistically comparable in all treatments.

Federico *et al.* (2007) executed an experiment to evaluate growth, productivity and chemical characteristics of tomatoes (*Lycopersicum esculentum*) in a greenhouse condition. Five treatments were applied combining vermicompost and soil in proportions of 0:1, 1:1, 1:2, 1:3, 1:4 and 1:5 (v/v). Addition of vermicompost increased plant heights significantly, but had no significant effect on the numbers of leaves or yields 85 days after transplanting. Yield of tomatoes were significantly greater when the relationship of vermicompost:soil was 1:1, 1:2 or 1:3, 100 days after transplanting. Addition of sheep-manure vermicompost decreased soil pH, titratable acidity and increased soluble and insoluble solids in tomato fruits compared to those harvested from plants cultivated in unlamented soil. Sheep-manure vermicompost as a soil supplement increased tomato yields and soluble, insoluble solids and carbohydrate concentration.

Vermicompost applications in strawberries can increase beneficial microbial populations, which enhance production of plant growth hormones

auxin, gibberellin, cytokinin and humic acid. Several experiments in strawberry have indicated that these hormones and acids may improve plant growth, leaf area, shoot biomass, number of flowers and runners (Arancon *et al.*, 2004) and yield (Arancon *et al.*, 2004; Singh *et al.*, 2008). According to Arancon *et al.* (2006) vermicompost applications are known to increase microbial biomass N and protect fruit marketability through reduction in physiological disorders and fruit disease.

Kannan *et al.* 2006 reported that application of recommended quantities of vermicompost to different field crops has been reported to reduce the requirement of chemical fertilizers without affecting the crop yield. Application of 100% nitrogen as vermicompost registered the higher plant height and number of branches per plant of tomato and it was significantly superior over supplementation of 100% N through urea and FYM similar trend was found in plant height of basmati rice at maturity with the application of vermicompost and it was on par with treatment receiving azolla at the rate 1.5 ton/ha. A progressive increase in plant height and leaf area index of soybean was observed with the conjunctive use of 75% N through vermicompost and remaining 25% N through chemical fertilizer and was found at par with 100% N through vermicompost alone. Additive benefit realized from vermicompost application (Govindan and Thirumurugan, 2005) might be ascribed to its higher nutrient contents and their availability to crop.

According to Nagavallemma *et al.* (2004) Vermicompost provides all nutrients in readily available form and also enhances uptake of nutrients by plants. Earthworms consume various organic wastes and reduce the volume by 40– 60%. Each earthworm weighs about 0.5 g to 0.6 g eats waste equivalent to its body weight and produces cast equivalent to about 50% of the waste it consumes in a day. These worm castings have been analyzed for chemical and biological properties. The moisture content of castings ranges between 32% and 66% and the pH is around 7.0. The worm castings contain higher percentage of both macro and micronutrients than the garden compost. Soil available N increased significantly with increasing levels of vermicompost and highest N uptake was obtained at 50% of the recommended fertilizer rate plus 10 t ha-1 vermicompost. Vermicompost reduces C:N ratio and retains more nitrogen. The prolonged immobilization of soil nitrogen by the vermicomposted organic manures was attributed to the recalcitrant nature of its C and N composition. It increases macro pore space ranging from 50 to 500  $\mu$ m, resulting in improved air-water relationship in the soil which favorably affects plant growth. The application of vermicompost favorably affects soil pH, microbial population and soil enzyme activities.

Arancon *et al.* (2004b) applied organic fertilizer produced commercially from cattle manure, market food waste and recycled paper waste to tomatoes *(Lycopersicon esculentum)*, bell peppers *(Capsicum anuumgrossum)*, and strawberries (*Fragaria* spp.). The result revealed that the marketable tomato yields in all vermicompost-treated plots were consistently greater than yields from the inorganic fertilizer-treated plots. Leaf areas, numbers of strawberry suckers, numbers of flowers, shoot weight and total marketable strawberry yields increased significantly in plots treated with vermicompost compared to those that received inorganic fertilizers only besides significant increases in shoot, leaf areas and total and marketable fruit yields of pepper plants from plots treated with vermicomposts. The author mentioned that improvement in plant growth and increases in fruit yield could be due to large increases in soil microbial biomass after vermicompost applications, leading to production of hormones or humates in the vermicompost acting as plant-growth regulators independent of nutrient supply.

Vermicomposting is a bio-oxidation and stabilization process of organic material that involves the joint action of earthworms and microorganisms. The earthworms are the agents which help for turning, fragmentation and aeration. It also raises N2 fixation by both nodular and free living N2 fixing bacteria and thus increase plant growth. Vermicompost has been proved as one of the cheapest source of nitrogen and other essential elements for better nodule formation and yield particularly in legumes. Such plants can meet their N needs through both biological nitrogen fixation (symbiosis) and native nitrogen in the soil (Parthasarthi and Ranganathan, 2002).

In a study, Nair *et al.* (1997) compared the microorganisms associated with vermicomposts with those in traditional composts. They found that the vermicomposts had much larger populations of bacteria ( $5.7 \times 107$ ), fungi (22.7 x 104) and actinomycetes (17.7 x 106) compared with those in conventional composts. The outstanding physiochemical and biological properties of vermicomposts make them excellent materials as additives to greenhouse container media, organic fertilizers or soil amendments for horticultural crops. A large beneficial microbial population and biologically active metabolites,

particularly gibberellins, cytokinins, auxins and B vitamins were observed with application of vermicompost alone or in combination with organic or inorganic fertilizers, so as to get better yield and quality of diverse crops (Tomati *et al.*, 1983; Bano and Kale, 1987 and Bhawalker, 1991).

Subbaiah *et al.*(1985) conducted an experiment with tomato and brinjal to evaluate the effect of FYM and micronutrients under soil fertility status. The author concluded that the main reason for extended mean fruit weight and fruit yield by the application of FYM with NPK and vermicompost was attributed to solubilization effect of plant nutrients by the addition of vermicompost and FYM leading to increased uptake of NPK.

#### **CHAPTER III**

#### MATERIALS AND METHODS

This chapter demonstrates information regarding methodology that was exploited in accomplishment of the experiment. It encompasses a brief outline of the location of the experiment, climate conditions and the materials used for the experiment. It also flourishes the treatments of the experiment, data collection and data analysis procedures.

#### 3.1 Study area

The study was carried out during the period from October 2015 to April 2016 at Horticulture Farm, Sher-e-Bangla Agricultural University, Dhaka, Bangladesh. It lies within the 23<sup>0</sup>74 N latitude and 90<sup>0</sup>35' E longitudes with an elevation of 8.2m from sea level (UNDP-FAO) in the Agro-Ecological Zone of Madhupur Tract (AEZ No. 28).

#### **3.2 Climatic condition**

Experimental site was located in the subtropical monsoon climatic zone, characterized by a heavy rainfall during the months from April to September (Kharif season) and a scantly rainfall during the rest of the year (Rabi season). Plenty of sunshine and moderately low temperatures prevail during October to March (Rabi season), which is suitable for black cherry tomato (the test plant) growing in Bangladesh.

Temperatures above 25°C, when accompanied by high humidity and strong wind, result in reduced yield. Night temperature above 20°C accompanied by high humidity and low sunshine lead to excessive vegetative growth and poor fruits production. High humidity leads to a greater incidence of pests and diseases and fruit rotting. Rabi season is therefore preferred for Black cherry tomato production.

#### 3.3 Geology and Soil

The inherent soil character closely related to "The Modhupur Tract", AEZ-28.

Upper layer of soil was silt clay in texture, olive-gray with common fine to medium distinct dark yellowish brown mottles. Soil pH was 5.6 and had organic carbon 0.45%. The area was well furnished with irrigation and drainage network and above level. The selected plot was medium high land.

#### **3.4 Planting materials**

In this experiment Black cherry tomato germplasm was used as experimental material which was collected from Takii Seed Company, Japan on October 2015. Planting materials contain 100 and 80 percentage purity and germination respectively. On the other hand, all of the organic fertilizers *viz.* cowdung, mustard oil cake, vermicompost and chemical fertilizer were collected form Krishibid Upokoron Nursery, Agargaon, Dhaka-1207.

#### **3.5 Leachates preparation**

Vermicompost, Cowdung and Mustard oil cake at the rate of 250g, 250g and 150g each respectively were place into a jar with 10 litter tap water. The mixture was stir continuously for thorough mixing. Then the mixture was kept in room temperature for about 48 hours to filtrate the liquid extract. The leachate extracts were then separated from the solution and applied in the soil as side dressing.

#### **3.6 Experimental design and layout**

Experiment was laid out in randomized complete block design (RCBD) with 3 replications. Whole field was divided into 3 homogenous blocks and individual plot size was  $3m^2$ . A distance of 0.5m from block to block and  $60 \times 40$  cm<sup>2</sup> plant to plant was maintained. The seedlings were distributed randomly to each row in each block. Hypothetical field view is present in (Fig. 1).

#### **3.7 Treatments of the experiment**

The single factor experiment was conducted to observe the effects of organic leachate on growth and yield of black cherry tomato.

#### **Treatments were as follow:**

Treatment	<b>Basal Application</b>	Top Dressing at 15 days interval in 3 times
$T_1$	Cowdung (CD)	
$T_2$	CD + BARI dose	Cowdung leachate
<b>T</b> <sub>3</sub>	CD + BARI dose	Vermicompost leachate
$T_4$	CD + BARI dose	Mustard oil cake leachate
$T_5$	CD + BARI dose	

#### **3.8 Cultivation procedure**

#### 3.8.1 Seedbed preparation and raising seedling

Black cherry tomato seeds were sown in the seedbed at Horticulture Farm in  $1^{st}$  October, 2015. Before sowing, seeds were treated by Captan 75 WS @ 1.5 to 2.0 g a.i./litre for 5 minutes to protect seedlings from soil borne diseases. Twenty five days old seedlings were transplanted to the main field.

#### **3.8.2** Main field preparation

Soil was well pulverized by power tiller and was exposed to sun about one week. Then several ploughing followed by cross ploughing, harrowing, spading and laddering done for uniform soil making. Weeds and stubbles were completely removed and soil was treated by little amount of lime (5kg/plot) to keep the soil free from pathogen. The plots were divided into several uniform blocks according to experimental design (mentioned earlier).

#### **3.8.3** Application of manures and fertilizers

Manures and well decomposed organic matter were used @ 15 ton per hectare before terminating land preparation. The chemical fertilizers like Urea, TSP, MOP were mixed with soil as the source of nitrogen, phosphorus and potassium at the rate of 100, 200 kg and 90 kg per hectare respectively as basal application during final land preparation (BARI, 2011). Organic leachate *viz.*, cowdung, vermicompost and mustard oil cake were applied at 15 day's interval in three times.

#### **3.8.4 Transplanting of seedlings**

Twenty five days old seedlings were transplanted in the main field and specific

plots were tagged according to the treatments.

## **3.8.5 Intercultural operations**

### Irrigation

Surface irrigation was commonly practiced during the experimental period. Due to crops specific demands for high soil water content achieved with leaf wetting, trickle or drip irrigation has been successfully applied throughout the growing season.

## Weeding

Weeding was done after transplanting to prevent competition between the plants and weeds. Weeding was done with a hoe three times during the study period. First weeding was carried out four weeks after transplanting and the second and third weeding were carried six and eight weeks respectively after transplanting.

# **Disease and pest control**

In order to pest control Pest Exclusion Net (PEN) technology was used during the whole growing season.

# 3.9 Parameters of data recording

# 3.9.1 Plant height (cm)

Plant height was measured with a ruler. It was done by measuring the plant from the base at the ground level to the terminal growth point. The height was recorded for the sampled plants and the mean was determined by dividing the total heights with total number of plants.

# 3.9.2 Number of leaves per plant

This was determined by single counting the mature leaves per plants and average was taken.

# **3.9.3 Leaf area** (cm<sup>2</sup>)

Leaf area was measured by using CL-202 Leaf Area Meter (USA) in centimeter square. Mature leaves above 20 cm from the ground level were used for this purpose and expressed in  $cm^2$ . Then the mean was calculated.

## 3.9.4 SPAD value

SPAD value was determined by using the portable chlorophyll meter (SPAD-502, Minolta, Japan) from each of the treatments and expressed in percentage. Three mature leaves were randomly selected from each treatment and data were taken from three portions of each leaves randomly and then the mean values were calculated.

# **3.9.5 Days to first flowering**

Each plot was daily observed to record the date of first flowering. The period from the transplanting date to the date of first flowering was recorded and expressed in term of number of days. The average values per line were calculated on plot basis.

## 3.9.6 Number of flower per plant

The numbers of flowers per plant were recorded from the tagged plant as per experimental treatments.

## **3.9.7 Days to first fruit setting**

Days to first fruiting were recorded from transplanting date to the date of first fruiting of every entry.

# 3.9.8 Number of fruit per plant

The number of fruits harvested in maturity indices from three plants of each treatment was recorded. From this data total number of fruits per plant was calculated.

#### **3.9.9 Fruit length and diameter**

Fruit length and diameter were measured using Digital Caliper-515 (DC-515) in millimeter (mm). Mean value was determined for each treatment.

# 3.9.10 Fruit weight (g)

Fruit collect form three randomly tagged plants of each treatment were weighted with the help of an electric precision balance in gram. Total fruit weight of each plot was obtained by addition of individual fruit weight and mean fruit weight was acquired from division of total fruit weight by total number of fruits.

# 3.9.11 Brix %

Brix was measured by refractometer (ERMA, Tokyo, Japan) at room temperature. At first every single fruit was blended and juice extract was collected to measure brix and expressed in percentage. Mean was calculated from the each treatment.

# **3.9.12** Days to first maturity

The data were recorded from the date of transplanting to fruit maturity of plants of each entry.

# 3.9.13 Yield/plant (kg)

Fruit yield/ plant were calculated from weight of total fruits divided by number of total plants.

# 3.9.14 Yield/ha (ton)

Yield/ ha was computed and expressed in ton per hectare.

# 3.10 Statistical analysis

The collected data as per specific parameters were statistically analyzed to find out the significant variation between different treatments. The mean values were evaluated to measure the analysis of variance by the "F" (Variation ratio) test following MSTAT-C computer packaging program. How these test results have statistically significant was estimated by the least significant difference (LSD) test at 5% level of significance (Gomez and Gomez, 1984).

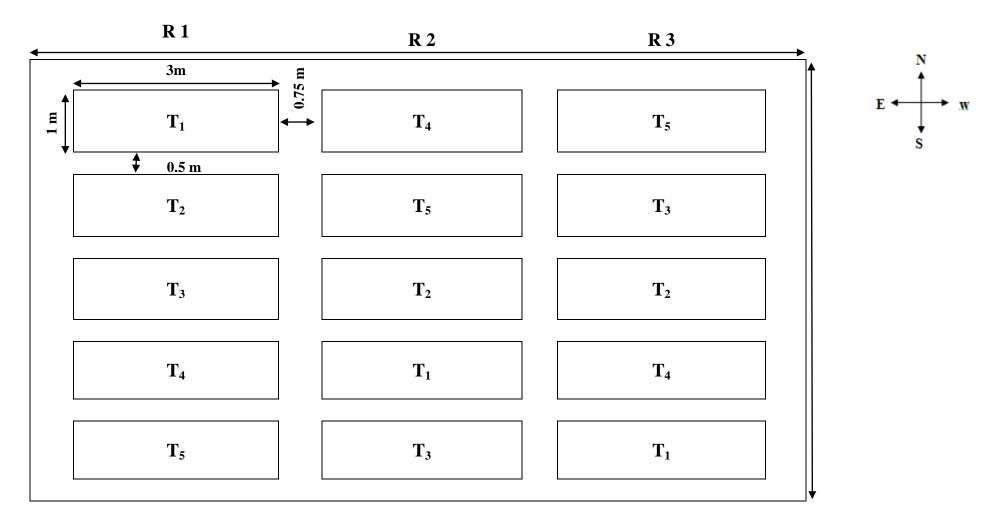


Fig. 1 Sketch of experimental plot



**Plate 1.** Different instrument used in data collection (a) Whole plant of cherry tomato plant (b) Plant height measuring by meter scale (c) Fruit weight measurement by using Electronic PrecisionBalance in gram (d) Slide caliper for fruit diameter (e) Refractometermeasuring Brix (%) (f) Leaf area measurement using CL-202 Leaf Area Meter (USA) in  $cm^2$ 

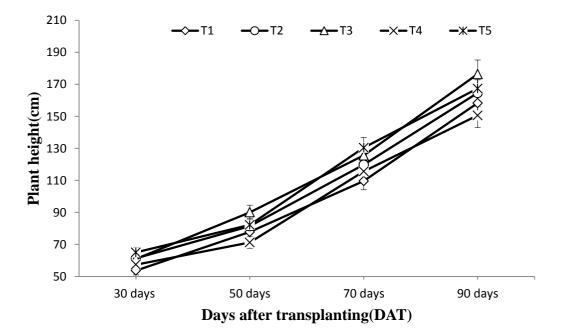
#### **CHAPTER IV**

#### **RESULT AND DISCUSSION**

The experiment was performed to evaluate the vegetative growth of black cherry tomato and its yield performance against different organic leachate. Findings of the research work have been presented and discussed in this chapter. Illustration of this chapter has been focused by tables and figures to enhance their parallel and dissimilar character through discussion, comprehension and perceiving. A summary of the analysis of variances in regard to all parameters have been arrayed in appendix. Results have been presented, discussed and possible interpretations are given under the following headings.

#### 4.1 Plant height

It is considered that plant height is the most influential parameter among others, which is positively correlated with the yield of black cherry tomato. Plant height was recorded at different days after transplanting (DAT) and at the final harvest period. Organic leachate influence plant height of black cherry tomato (Appendix I) and height of black cherry tomato exposed statistically significant inequality among control, cowdung, vermicompost and mustard oil cake leachate and chemical fertilizer at 30, 50, 60 and 90 DAT (Figure 1). The mean plant height ranged from 53.7 cm to 178.8 cm and maximum plant height was obtained at 90 days after transplanting. Tallest plant (176.4 cm) was observed in  $T_3$  treatment whereas least height (150.6 cm) was in  $T_4$  treatment at 90 DAT of black cherry tomato plantlets. Study referred that vermicompost increase plant height and judgment represents similar findings to Federico et al.(2007). They found that vermicompost leachate induced the largest increase in tomato plant heights and stem diameters in the 1:4 vermicompost:soil treatment. Microbes like fungi, bacteria, yeasts, actinomycetes, algae etc are capable of producing auxins, gibberellins etc in appreciable quantity during vermicomposting (Brown, 1995; Arancon et al., 2004), which affects plant growth appreciably (Tomati et al., 1987; Arancon et al., 2006). Rakesh et al. (2010) also reported that mean plant height (cm) of tomato in treatments VC15 (Soil+15% VC), VC30 (Soil+30% VC), VC45 (Soil+45% VC) were 63cm, 63.4cm and 63.5 cm respectively, which were greater than mean plant height of 38cm reported in soil (control). Vermicompost was not so stimulatory or was inhibitory in the mineral soil which contained higher N, P and K than the peat medium. Changes in the physical properties of the medium may have also contributed to increase plant growth.



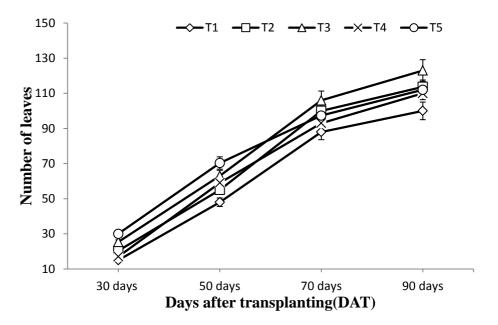
**Fig. 2.** Performance of black cherry tomato on plant height at different days after transplanting

 $T_1$ : only cowdung as basal,  $T_2$ : CD with BARI fertilizer dose (basal)+CD leachate,  $T_3$ : CD with BARI fertilizer dose(basal)+VC leachate,  $T_4$ : CD with BARI fertilizer dose(basal)+MOC leachate,  $T_5$ : CD with BARI fertilizer dose.

#### 4.2 Number of leaves per plant

Leaves are important vegetative organ, as it assists plant in photosynthesis, transpiration and respiration process. Different nutrients have appreciated effect on the number of leaves per plant at different DAT. Higher leaf number indicates wholesome growth and development. Total number of leaves per plant showed significant influence on yield of black cherry tomato (Appendix II). The highest leaf per plant (123/plant) was recorded from  $T_3$  treatment

whereas  $T_1$  treatment showed the lowest leaves (100/plant) (Figure 2) at 90 days after transplanting. Due to available nutrient in vermicompost leachate, plants grown with this treatment produce higher number of leaves. Result was supported by Yourtchi *et al.*, (2013) and Bongkyoon *et al.*, (2004) who mentioned that application of vermicompost performed the best response on leaf number of potato plant.



**Fig. 3.** Performance of black cherry tomato on leaf number at different days after transplanting.

#### 4.3 Leaf area (cm<sup>2</sup>)

Black cherry tomato revealed statistically significant difference in case of leaf area with respect to different treatment (Appendix III). Maximum leaf area was found from  $T_3$  (132.8 cm<sup>2</sup>) and the minimum (104.1 cm<sup>2</sup>) was  $T_5$  (Figure 3). According to Wolk *et al.* 1983leaf area distribution in a tomato canopy is an important factor for maximizing plant photosynthetic capacity. Application of vermicomposts at rate of 15, 10 and 5 t ha<sup>-1</sup> increase leaf area about 43, 35 and 18%, respectively in comparison to control (Azarmi *et al.*, 2008). Aracon *et al.* (2004) also reported positive effect of vermicompost on the growth and yield in strawberry, especially increases leaf area.

 $T_1$ : only cowdung as basal,  $T_2$ : CD with BARI fertilizer dose (basal)+CD leachate,  $T_3$ : CD with BARI fertilizer dose(basal)+VC leachate,  $T_4$ : CD with BARI fertilizer dose(basal)+MOC leachate,  $T_5$ : CD with BARI fertilizer dose.

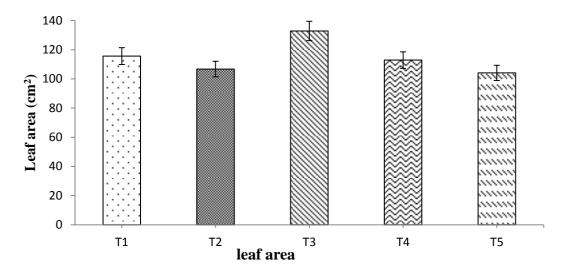


Fig. 4. Leaf area (cm<sup>2</sup>) of black cherry tomato at different treatments

#### **4.4 SPAD value (%)**

SPAD reading showed significant variation in black cherry tomato (Appendix III). Highest value was observed from  $T_3$  (45.7%) which was statistically similar to  $T_2$  and  $T_5$ . Whereas, lower SPAD value (37.8%) was found in  $T_4$  (Figure 4). Vermicompost is ample source for nitrogen content. Chlorophyll contents are usually increased with the increase of N contents (Callistus and Anthony, 2014). Cimrin and Boysan (2006) also reported a significant relationship between organic matter (OM) and N content. Leaf chlorophyll content is often highly correlated with leaf N status, photosynthetic capacity and RuBP carboxylase activity (Evans, 1998; Seemann *et al.*,1987); a loss in chlorophyll coincides with development of grain filling. Whapham *et al.* (1993) observed that the application of SLF of *Ascophyllumn odosum* increased the chlorophyll levels of Cucumber cotyledons and tomato plants.

 $T_1$ : only cowdung as basal,  $T_2$ : CD with BARI fertilizer dose (basal)+CD leachate,  $T_3$ : CD with BARI fertilizer dose(basal)+VC leachate,  $T_4$ : CD with BARI fertilizer dose(basal)+MOC leachate,  $T_5$ : CD with BARI fertilizer dose.

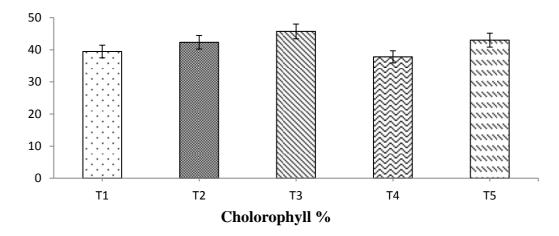


Fig. 5.SPAD value (%) of black cherry tomato at different treatments

#### 4.5 Days to 1<sup>st</sup> flowering

Significant dissimilarity was found in days to first flowering due to different treatments (Appendix III). Earliest flowering (37.3 days) was observed in  $T_3$ treatment while late flowering (43.0 days) was in  $T_2$  Treatment (Table 1). Vermicompost produced from cattle and pigs manure as well as food wastes increased the rate of germination, growth and flowering of a range of ornamental and vegetable seedlings compared with vermicompost from other sources (Atiyeh et al., 2000). In an experiment involving vermicompost derived from water hyacinth (Eichhornia crassipes L.) on the growth and flowering of Crossandraund ulaefolia showed best performance. The amount of vermicompost had a significant effect on not only growth and flowering of the Marigold plants, but also on the plant shoot and root biomass, plant height and diameter of the flowers (Pritam et al., 2010). Such effects of vermicompost on flowering and fruiting of strawberry might be attributed to the fact that higher doses of vermicompost have resulted in to better growth of plants and consequently they took lesser days to flower and produced higher fruit yield than those receiving inorganic fertilizers only (Bulluck, 1995; Atiyeh et al., 2000, 2001; Arancon et al., 2004, 2006).

 $T_1$ : only cowdung as basal,  $T_2$ : CD with BARI fertilizer dose (basal)+CD leachate,  $T_3$ : CD with BARI fertilizer dose(basal)+VC leachate,  $T_4$ : CD with BARI fertilizer dose(basal)+MOC leachate,  $T_5$ : CD with BARI fertilizer dose.

#### 4.6 Number of flower cluster per plant

Number of flower cluster per plant was significantly varied in black cherry tomato with different treatment levels (Appendix IV). Flower cluster was the highest (15.0 cluster/plant) in  $T_3$  treatment which was statistically similar to  $T_2$  and  $T_5$ . The lowest (10.3 cluster/plant) was in  $T_1$  treatment (Table 1). Present study notifies that application of vermicompost leachate to black cherry tomato increases number of flower cluster per plant which is alike to Nileemas and Sreenivasa (2011). Vermicompost pretreated soil enhance flower number in *Pisum sp.* and *Cicer sp.* (Sinha *et al.*, 2010) also in *Hibiscus esculentus* (Vanmathi and Selvakumari, 2012).

#### 4.7 Number of flower per cluster

The variation of flower number per cluster in black cherry tomato was observed due to divergence organic leachate sources (Appendix IV). The mean number of flower per cluster varies from 13.3 to 25. Higher flower number (25 flower/cluster) in a single cluster was found in  $T_3$  treatment whereas the lowest (13.3 flower/cluster) in  $T_1$  treatment (Table 1). Similar results were obtained by Arancon *et al.* (2008). Black cherry tomato plants from vermicompost treated soil had most and greatest number of flowers; reason may be explained as the availability of plant nutrient. However, other factors, such as plant growth-regulators and humates might have also been involved since all plants were supplied regularly with all required nutrients narrated by Hatamzadeh and Masouleh (2011). They found supreme number of flowers from vermicompost in *Cymbidium*.

Treatments <sup>Y</sup>	Day to 1 <sup>st</sup> flowering	Flower cluster/plant	Flower/cluster
$T_1$	42.0 b	10.3 b	13.3 e
$T_2$	43.0 a	12.3 ab	17.0 c
$T_3$	37.3 e	15.0 a	25.0 a
$T_4$	40.0 c	11.7 b	15.0 d
$T_5$	39.0 d	13.3 ab	20.3 b
Lsd <sub>0.05</sub>	0.5	3.3	1.3
CV %	0.6	14.1	3.7

Table 1. Influence of organic leachate on black cherry tomato related to days to 1<sup>st</sup> flowering, flower cluster per plant and number of flower per cluster<sup>X</sup>

<sup>X</sup>In a column, means having similar letter (s) are statistically identical and those having dissimilar letter (s) differ significantly as per 0.05 level of probability.

<sup>Y</sup> T<sub>1</sub>: only cowdung as basal, T<sub>2</sub>: CD with BARI fertilizer dose (basal)+CD leachate, T<sub>3</sub>: CD with BARI fertilizer dose(basal)+VC leachate, T<sub>4</sub>: CD with BARI fertilizer dose(basal)+MOC leachate, T<sub>5</sub>: CD with BARI fertilizer dose.

#### 4.8 Days to 1<sup>st</sup> fruiting

Timing of first fruiting varied according to treatments (Appendix IV). Data reveals that early fruit setting (44.7 days) was in  $T_5$  treatment which was statistically similar to  $T_3$  treatment. Delay fruiting (49.0 days) was observed in  $T_4$  treatment (Table 2).

#### 4.9 Number of fruit per cluster

Highly notable dissimilarity was found in black cherry tomato with respect to number of fruits/cluster (Appendix V). The highest number of fruits/cluster (17.0 fruits/cluster) was recorded by  $T_3$  treatment and lowest number of fruit/cluster (9.33 fruits/cluster) in  $T_1$  treatment (Table 2). The increase in number of fruits/cluster might be due to highest flowers/cluster resulting higher fruit set percentage.

#### 4.10 Number of fruit per plant

Different treatments remarkably influenced production of fruit per

plant (Appendix V). Treatment T<sub>3</sub>produced maximum number (117.0 fruit /plant) of fruits while minimum (108.00 fruit/plant) was obtained from T<sub>1</sub> treatment (Table 2). This finding is corresponding with Patil *et al.* (2004). He observed that significantly highest numbers of fruits (42.07 per plant) were recorded in the plants supplemented with 3 % of liquid organic fertilizers in tomato. Nanotechnology liquid fertilizer ferbam at applications increases 25–45% in the number of tomato fruit and flowers (Ferbanat, 2013). Vermicompost has larger populations of bacteria, fungi and actinomycetes compared with conventional composts also outstanding physico-chemical and biological properties (Nair *et al.*, 1997) can increase number of fruit.


Table 2. Performance of organic matter on black cherry tomato related to<br/>days 1<sup>st</sup> fruiting, number of fruit/cluster and fruit/plant<sup>X</sup>.


Treatments <sup>Y</sup>	Days to 1 <sup>st</sup> fruiting	No of fruit/cluster	No of fruit/plant
$T_1$	47.00 ab	9.33 e	108.00 e
$T_2$	46.00 ab	13.33 c	113.00 c
$T_3$	45.00 b	17.00 a	117.00 а
$T_4$	49.00 a	11.00 d	110.00 d
$T_5$	44.67 b	15.00 b	114.00 в
Lsd <sub>0.05</sub>	3.10	1.19	0.84
CV %	3.56	4.82	0.40

 $^{\rm X}$  In a column, means having similar letter (s) are statistically identical and those having dissimilar letter (s) differ significantly as per 0.05 level of probability.

<sup>Y</sup>  $T_1$ : only cowdung as basal,  $T_2$ : CD with BARI fertilizer dose (basal)+CD leachate,  $T_3$ : CD with BARI fertilizer dose(basal)+VC leachate,  $T_4$ : CD with BARI fertilizer dose(basal)+MOC leachate,  $T_5$ : CD with BARI fertilizer dose.













 $T_5$ 

Plate 2. Pictorial view of fruit of different treatments

T<sub>1</sub>: only cowdung as basal, T<sub>2</sub>: CD with BARI fertilizer dose (basal)+CD leachate, T<sub>3</sub>: CD with BARI fertilizer dose(basal)+VC leachate, T<sub>4</sub>: CD with BARI fertilizer dose(basal)+MOC leachate, T<sub>5</sub>: CD with BARI fertilizer dose.

#### **4.11 Fruit length (mm)**

After application of different organic leachate showed conspicuous variations in fruit length (Appendix V). Longest fruit (41.6 mm) was found in  $T_3$ treatment which was statistically similar to  $T_5$  treatment (39.11 mm). Shortest (30.5 mm) was in $T_1$  treatment (Table 3). Nanotechnology liquid fertilizers significantly (p < 0.001, p < 0.01 and p < 0.05) affected the fruit length and dry matter statistically in cucumber (Melek *et al.*, 2014) like *Hibiscus esculentus* (Vanmathi and Selvakumari, 2012). Tadesse and Hiwot (2011) found similar result in Tomato, onion and pepper. Similar result was observed in radish pod length (Lamo *et al.*, 2012); in tomatoes, sweet pepper, watermelon (Manatad and Jaquias, 2008) from vermicompost treatment.

#### 4.12 Fruit diameter (mm)

Distinct diameter was noticed in each individual organic leachate application(Appendix VI). Maximum fruit girth (32.1 mm) was found from  $T_3$  treatment and minimum fruit girth (26.9 mm) was found from  $T_1$  treatment (Table 3).

#### 4.13 Fruit weight (g)

Black cherry tomato fruit weight was varied significantly by the application of different organic leachate (Appendix VI). Maximum fruit weight (9.80 g) was found in T<sub>3</sub> treatment. Least significant variation was observed in T<sub>5</sub> treatment whereas lowest (8.50 g) in T<sub>4</sub> treatment (Table 3). In Bangladesh, single fruit weight to cherry tomato ranges from 7 to 14 g (Uddin *et al.*,2015). Deore *et al.*(2010) also found higher fruit yield in chilli (360.1 g/plant) in 3 % vermicompost treated plants, which might be due to increase in values of fresh weight of the fruits per plant. Similar result was also reported by Kondapa *et al.* (2009) (chilli), Singh *et al.*(2010)(tomato) and Mamta *et al.* (2012) (brinjal). Fruit weight of okra was also reported to increase due to the amplification of nutrient content through the application of vermicompost (Attarde *et al.*, 2012).

Besides vermicompost reduces C:N ratio (Nagavallemma *et al.*, 2004) which might be responsible for the maximum fruit weight.

Treatments <sup>Y</sup>	Fruit length(mm)	Fruit diameter (mm)	Fruit weight (gm)
$T_1$	30.45 d	26.93 b	8.50 c
$T_2$	35.92 bc	29.39 ab	9.00 bc
$T_3$	41.75 a	32.13 a	9.80 a
$T_4$	32.45 cd	28.24 b	8.70 bc
$T_5$	39.11 ab	30.01 ab	9.40 ab
Lsd <sub>0.05</sub>	4.17	3.11	0.72
CV %	6.17	5.63	4.22

Table 3. Influence of organic leachate on black cherry tomato related to fruit length, Fruit diameter and Fruit weight<sup>X</sup>

 $^{\rm X}$  In a column, means having similar letter (s) are statistically identical and those having dissimilar letter (s) differ significantly as per 0.05 level of probability.

<sup>Y</sup> T<sub>1</sub>: only cowdung as basal, T<sub>2</sub>: CD with BARI fertilizer dose (basal)+CD leachate, T<sub>3</sub>: CD with BARI fertilizer dose(basal)+VC leachate, T<sub>4</sub>: CD with BARI fertilizer dose(basal)+MOC leachate, T<sub>5</sub>: CD with BARI fertilizer dose.

#### 4.14 Brix(%)

Data regarding brix percentage are shown in (Appendix VI). Statistical analysis of the data showed that organic fertilizers leachate had significantly affected brix percentage. The highest percentage (3.64%) was observed in  $T_3$  treatment and the lowest percentage (1.55%) was found in  $T_5$  treatment which was statistically similar to  $T_1$  treatment (Table 4). Treatment of vermicompost reduce pH level in soil, titratable acidity (Federico *et al.*, 2007) and makes soil slightly acidic thus help to rise the sweetness of strawberry. Marquez and Cano (2005) reported values between 7.2 and 7.9 brix in cherry tomato produced organically under greenhouse conditions. Macronutrients are also liable for the sweetness of Tomato. Vermicomposts provided easy accessible of macro and micronutrients (Singh *et al.*, 2010). Addition of vermicompost into soil helps to increase the density of microbes and also gives the vital macro nutrients *viz.*, N, P, K, Ca, Mg (Amir and Ishaq, 2011; Giraddi, 1993) and micronutrients *viz.* Fe, Mo, Zn, Cu etc (Giraddi, 1993). Rakesh and Adarsh (2010) reported that soil+45% vermicompost has a positive effect on fruit sugar and similar finding

was suggested by Davies and Winsor (1967).

#### **4.15 Days to maturity**

Variation in days to maturity was noticed in cherry tomato as per different treatments (Appendix VII). Early maturity (67.7 day) was found from  $T_2$  treatment and delay maturity (81.3 days) was noted in  $T_3$  treatment (Table 4).

#### 4.16 Yield per plant (kg)

It was observed from the results that cherry tomato statistically differed by means of the total fruit weight per plant due to different treatments (Appendix VII). Maximum yield per plant (1.12 kg) of black cherry tomato was observed in  $T_3$  treatment and it was analogous to  $T_5$  treatment (1.11 kg) whereas lowest yield was found in T<sub>1</sub> treatment (0.92 kg) (Table 4). This findings is similar to Deore (2010) who reported that higher fruit yield in chilli was (360.14 g/plant) in 3 % organic liquid treated plants, which might be due to increase in values of fresh weights of the fruits per plant. Similar results were obtained by Kondapa et al.(2009) in chilli plants treated with organic fertilizers. 3.0 L ha<sup>-1</sup> doses of Nanonat and Ferbanat applications have improved the yield of tomatoes (Ekinci et al., 2012) and in potatoes with 35-40% and in cabbages with 38–42% (Ferbanat, 2013). Such effects of vermicompost on flowering and fruiting of strawberry might be attributed to the fact that higher doses of vermicompost have resulted in to better growth of plants and consequently they took lesser days to flower and produced higher fruit yield than those receiving inorganic fertilizers only (Brown, 1995; Atiyeh et al., 2000, 2001; Arancon et *al.*,2006)

#### 4.17 Yield/ha (t)

Significant variation was recorded for yield per hector among black cherry tomato with respect to different treatments (Appendix VII). The highest yield (46.8 t/ha) was found from  $T_3$  treatment followed by  $T_5$  treatment (45.7 t/ha) while the lowest result was found from  $T_1$  treatment (38.2 t/ha) (Table 4).

Though organic fertilizers released nutrients more slowly than mineral fertilizers, resulting in decreased S and P concentrations in the leaves, which limit growth and yield, leachate treatment easily supplies their nutrient composition to the plants. So these treatments attributed to better vegetative growth, more number of fruits cluster per plant, highest average fruit weight, higher fruit set percentage and taller plants over.

Treatments <sup>Y</sup>	Brix%	Days of fruit maturity	Yield/plant (kg/plant)	Yield/ha (ton/ha)
$T_1$	1.63 c	75.67 ab	0.92 c	38.20 d
$T_2$	3.06 b	67.67 b	1.02 b	42.53 b
<b>T</b> <sub>3</sub>	3.64 a	81.33 a	1.12 a	46.77 a
$T_4$	2.94 b	72.67 ab	0.97 bc	40.50 c
$T_5$	1.55 c	77.33 ab	1.11 a	45.67 a
Lsd <sub>0.05</sub>	0.42	9.80	0.06	1.59
<u>CV %</u>	8.69	6.95	1.55	1.97

Table 4. Effect of organic fertilizer on black cherry tomato related to brix percentage, Days of fruit maturity, Yield/plant and Yield/ha<sup>X</sup>

<sup>X</sup> In a column, means having similar letter (s) are statistically identical and those having dissimilar letter (s) differ significantly as per 0.05 level of probability.

<sup>Y</sup> T<sub>1</sub>: only cowdung as basal, T<sub>2</sub>: CD with BARI fertilizer dose (basal)+CD leachate, T<sub>3</sub>: CD with BARI fertilizer dose(basal)+VC leachate, T<sub>4</sub>: CD with BARI fertilizer dose(basal)+MOC leachate, T<sub>5</sub>: CD with BARI fertilizer dose.

#### CHAPTER V SUMMARY AND CONCLUSION

#### Summary

In order to evaluate the performance of liquid fertilizer on Black cherry tomato, an experiment was executed during the period of October, 2015 to March, 2016 at Horticultural farm, Sher-e-Bangla Agricultural University. Five treatments were used in this experiment and it was outlined in a Randomized Complete Block Design (RCBD) with three replications.

Collected data were statistically analyzed to evaluate the performance of different treatments. The findings of the experiment are summarized in this chapter.

The mean plant height ranged from 53.67 cm to 178.8 cm, the maximum plant height was at 90 days after transplanting. The tallest height (176.4 cm) was observed in T<sub>3</sub> treatment whereas least height (150.60cm) was in T<sub>4</sub> treatment at 90 DAT of black cherry tomato plantlets. The highest number of leaves (123 plant<sup>-1</sup>) produced per plant by  $T_3$  treatment whereas  $T_1$  treatment showed lowest leaves number (100 plant<sup>-1</sup>) at 90 days after transplanting. Maximum leaf area was found from  $T_3$  (132.8 cm<sup>2</sup>) and the minimum (104.1 cm<sup>2</sup>) was in  $T_{5.}$  The highest value was observed from  $T_3$  (45.73%) which was statistically similar to  $T_2$  and  $T_5$  whereas, the lowest SPAD value (37.8%) was found in  $T_4$ . The earliest flowering (37.3 days) was observed in T<sub>3</sub> treatment while late flowering (43.0 days) was in T<sub>2</sub> Treatment. Flower cluster was maximum (15.0 cluster/plant) in  $T_3$  treatment which was statistically similar to  $T_2$  and  $T_5$ . Lowest (10.33 cluster/plant) was reported from  $T_1$  treatment. The mean number of flower per cluster varies from 13.3 to 25. Higher flower number (25 flower/cluster) in a single cluster was found in T<sub>3</sub> treatment whereas lowest (13.3 flower/cluster) in  $T_1$  treatment. Data reveals that early fruit setting (44.7 days) was in T<sub>3</sub> treatment which was statistically similar to T<sub>5</sub> treatment. Delay fruiting (49.0 days) in  $T_4$  treatment.

Highest number of fruit/cluster (17.0fruits/cluster) was recorded by  $T_3$  treatment and lowest number of fruit/cluster (9.3fruits/cluster) in  $T_1$  treatment.

Treatment  $T_3$  produced maximum number (117.00 fruit /plant) of fruits while minimum (108.00 fruit/plant) was obtained from  $T_1$  treatment. The longest fruit (41.8 mm) was found in  $T_3$  treatment which was statistically to  $T_5$  treatment (39.11mm). Shortest (30.5 mm) was in  $T_1$  treatment. Maximum fruit girth (32.1 mm) was found from  $T_3$  treatment and minimum fruit girth (26.9 mm) was found from  $T_1$  treatment.

Maximum fruit weight (9.80 g) was found in  $T_3$  treatment. Least significant variation was observed in  $T_5$  treatment whereas lowest (8.50 g) in  $T_4$  treatment. The highest percentage (3.6%) was observed in  $T_3$  treatment but lowest percentage (1.6%) was found in  $T_5$  treatment which was statistically similar to  $T_1$  treatment. The earliest maturity (67.7 day) was found from  $T_2$  treatment and delayed maturity (81.3 days) was noted in  $T_4$  treatment. Maximum yield per plant (1.12 kg) of black cherry tomato was observed in  $T_3$  treatment and it was analogous to $T_5$  treatment (1.11 kg) whereas lowest yield was found in  $T_1$ treatment (0.92 kg). The highest yield (46.77 t/ha) was found from  $T_3$  treatment followed by  $T_5$ treatment (45.67t/ha) while the lowest result was found from  $T_1$ treatment (38.20t/ha).

#### Conclusion

Regard as the above summary, it can be concluded that vermicompost leachate performs as an excellent result among other treatments in terms for growth, yield and quality attributes of black cherry tomato. As the yield of black cherry tomato was higher in vermicompost application along with chemical fertilizer application than other organic fertilizer hence  $T_3$  treatment can be used in replace to inorganic fertilizer.

#### Suggestion

Results are presented on the basis of one-year experiment; further trials are needed to substantiate the results.

#### REFERENCES

- Aksoy, S.I., Maudlin, C.D., Robinson, A.S. and Neill, S.O. (2001). Future prospects for trypanosomosis control. *Trends in Parasitology*. 17:29-35.
- Ali, M.R., Mehraj, H. and Uddin, A.F.M.J. (2014). Foliar Application of the Leachate from Vermicompost and Mustard Oil Cake on the Growth and Yield of Summer Tomato. *Middle-East J. Sci. Res.* 22(8): 1233-1237.
- Álvarez-Solís, J.D., Mendoza-Niñez, J.D., León-Martínez, N.S., Castellanos-Albores, J. and Gutiérrez-Miceli, F.A. (2016). Effect of bokashi and vermicompost leachate on yield and quality of pepper (*Capsicum annuum*) and onion (*Allium cepa*) under monoculture and intercropping cultures. J. Cien. Inv. Agr. **43**(2):243-252.
- Amir, K. and Ishaq, F. (2011). Chemical nutrient analysis of different composts (Vermicompost and Pitcompost) and their effect on the growth of a vegetative crop *Pisum sativum*. *Asian J. Adv. Basic Sci.* 1(1):116-130.
- Arancon, N.Q., Edwards, C.A., Babenko, A., Cannon, J., Galvis, P. and Metzger, J.D. (2008). Influences of vermicomposts, produced by earthworms and microorganisms from cattle manure, food waste and paper waste, on the germination, growth and flowering of petunias in the greenhouse. J. App. Soil Eco. 39: 91-99.
- Arancon, N.Q., Edwards, C.A. and Bierman, P. (2006). Influences of vermicomposts on field strawberries: effects on soil microbial and chemical properties. J. Boi. Res. 97: 831–840.
- Arancon, N.Q., Edwards, C.A., Bierman, P., Welch, C., Metzer, J.D. (2004). Influence of vermicomposts on field strawberries: effect on growth and yields. J. Boi. Res. 93: 145–153.
- Araujo, L. (2013). Cherry tomato grown in different concentrations of nutrient solution in hydroponic capillary. J. Uni. Cien. 15(1):18-27.
- Atefe, A., Tehranifar, A., Shoor, M. and Davarynejad, G.H. (2012). Study of the effect of vermicompost as one of the substrate constituents on yield

indexes of strawberry. J. Hort. Sci. Orn. Plants. 4(3): 241-246.

- Atiyeh, R.M., Edwards, C.A., Subler, S. and Metzger, J. (2001). Pig manure as a component of a horticultural bedding plant medium: effect on physiochemical properties and plant growth. J. Boi Res. 78:11–20.
- Atiyeh, R.M., Edwards, C.A., Subler, S. and Metzger, J., (2000). Earthworm processed organic waste as components of horticultural potting media for growing marigold and vegetable seedlings. *J. Compost Sci. Uti.* 8(3): 215–253.
- Attarde, S.B., Narkhede, S.D., Patil, R.P. and Ingle, S.T. (2012).Effect of organic and inorganic fertilizers on the growth and nutrient content of *Abelmoschus esculentus* (okra crop). *Int. J. Cur. Res.* 4(10): 137-140.
- Ávila-Juárez, L., Rodríguez, G.A., Rodríguez, P.N., Guevara González, R.G., Torres, P.I., Velázquez, R.V.O. and Moustapha, B. (2015).
   Vermicompost leachate as a supplement to increase tomato fruit quality. J. Soil Sci. Plant Nutr. 15(1): 46-59.
- Azarmi, R., Sharifi, P., Satari, MR. (2008). Effect of vermicompost on growth, yield and nutrition status of tomato (*Lycopersicum esculentum*). *Pakistan J.Bio. Sci.* 11(14):1797-802.
- BBS (2005). Statistical Yearbook of Bangladesh. Bangladesh Bureau of Statistics, Ministry of Planning, Dhaka.
- BARI (2011). KRISHI PROJUKTI HATBOI (Handbook of Agro-technology), 5<sup>th</sup> edition. Bangladesh Agricultural Research Institute, Gazipur-1701, Bangladesh, pp.371-396.
- Bongkyoon, K. (2004). Effect of vermicompost on growth of fall-cropping potato in volcanic ash soil. *Korean J. Crop. Sci.* **49**(4): 305-308.
- Brown, G.G. (1995). How do earthworms affect micro floral and faunal community diversity? *J. Plant and Soil.* **170**:209–231.
- Bulluck, L.R., Brosius, M., Evanylo, G.K. and Ristaino, J.B. (2002). Organic and synthetic fertility amendments influence soil microbial, physical and chemical properties on organic and conventional farms. *Appl. Soil Ecol.* **19**(2): 147-160.

- Callistus, B. and Anthony, J.A. (2014). Growth and physiological response of *Solanum nigrum* L. to organic and/or inorganic fertilizers. *J. App. Bot. & Food Qual.* 87: 168-174.
- Cimrin, K.M. and Boysan, S. (2006). Van YöresiTarım Topra klarının Besin Elementi Durumlarıve Bunların Bazı Toprak Özellikleriile İlişkileri. *J. Agri. Sci.* **16**(2): 105-111.
- Davies, J.N. and Winsor G.W. (1967). Effect of nitrogen, phosphorus, potassium, magnesium and liming on the composition of tomato fruit. J. Sci. Fd. Agric. 18:459-465.
- Deore, G.B., Limaye A.S., Shinde, B.M. and Laware, S.L. (2010). Effect of Novel Organic Liquid Fertilizer on Growth and Yield in Chilli. *Asian j. exp. biol. sci. spl.* pp15-19.
- Edwards, C.A., Burrows, I., Fletcher, K.E. and Jones, B.A. (1985). The use of earthworms for composting farm wastes. In: Gasser, J. K. R. Composting Agricultural and Other Wastes. *Elsevier, London and New York*. pp. 229–241.
- Ekinci, M., Dursun, A., YÕldÕrÕm, E. and Parlakova, F. (2012). The effects of nano technological liquid fertilizers on plant growth and yield in tomato. *Ulusals ebzetarõmõs empozyumu*, 326–329, 14–12 Eylül, Konya, Turkish).
- Evans, J.T. (1998). Nitrogen and photosynthesis in the flag leaf of wheat. J. *Pl.Physiol.* 72: 297–302.
- Federico, A., Gutierrea, M., Borraz, J.S., Molina, J.A.M., Nafate, C.C., Archila, M.A., Llaven, M.A.O., Rosales, R.R. and Dendooven, L. (2007).
  Vermicompost as a soil supplement to improve growth, yield and fruit quality of tomato (*Lycopersicum esculentum*). J. Boi. Res. 98:2781-2786.
- Ferbanat L. (2013). http://www.ferbant.com/, December.
- Food and Agriculture Organization of the United Nations (FAO). (2011). Faostat. Available online: <u>http://www.fao.org/land-water/databases-and-software/crop-information/tomato/en/.</u>

- Freeman, B.B. and Reimers, K. (2010). Tomato Consumption and Health: Emerging Benefits. *American J. Lifestyle Medicine*. **5**(2): 182-191.
- Giradddi, R.S. (1993). Vermicompost and its role in agriculture. In: Proc. of Course on use of Bio fert. Tr. Prog. For the Officers of the St. Dept. of Agric., Karnataka, 18-22 October, 1993, conducted at Department of Agricultural Microbiology, UAS, Dharwad. pp. 50-54.
- Gomez, K.A. and Gomez A.A. (1984). Statistical procedures for agricultural research. John wiley and sons, NewYork, 680p.
- Govindan, K. and Thirumurugan, V. (2005).Synergistic association of rhizobium with phosphate-solubilizing bacteria under different sources of nutrient supply on productivity and soil fertility in soybean. *Indian J. of Agro.* **50**(3): 214-217.
- Hatamzadeh, A. and Masouleh, S. (2011). The influence of vermicompost on the growth and productivity of cymbidiums. *Caspian J. Env. Sci.* **9**(2): 125-132.
- Heeb, A., Lundegardh, B., Ericsson, T. and Savage, G.P. (2005a). Effects of nitrate- ammonium- and organic-nitrogen-based fertilizers on growth and yield of tomatoes. J. Plant Nut. Soil Sci. 168(1):123-129.
- Heeb, A., Lundegardh, B., Ericsson, T. and Savage, G.P. (2005b). Nitrogen form affects yield and taste of tomatoes. J. Sci. Food Agric. 85:1405-1414.
- Heeb, A., Lundegardh, B., Savage, G.P. and Ericsson, T. (2006). Impact of organic and inorganic fertilizers on yield, taste, and nutritional quality of tomatoes. J. Plant Nut. Soil Sci. 169:535-541.
- Hoitink, H.A.J. and Boehn, M.J. (1999). Bio control within the context of soil microbial communities: A substrate dependent phenomenon. *Ann. Rev. Phytopath.* 37:427-446.
- Kannan, P., Saravanan, A. and Balaji, T. (2006). Organic farming on tomato yield and quality. *Crop Research*. 32(2):196-200.
- Kondapa, D., Radder, B.M., Patil, P.L., Hebsur, N.S. and Alagundagi, S.C. (2009). Effect of integrated nutrient management on growth, yield

and economics of chilli in a vertisol. **22**:438-440.

- Kumar, N., Singh, H.K. and Mishra, P.K. (2015). Impact of organic manures and bio fertilizers on growth and quality parameters of strawberry cv. Chandler. *Indian J. Sci. Tech.* 8(15):1107.
- Kumar, R., Mishra, S. and Singh, S. (2017).Response of organic manure with combination of micronutrient on vegetative growth and yield of strawberry (Fragaria x ananassa Dutch) cv. Chandler. J. Phar. Phyto. 6(4):799-803.
- Lamo, K., Korla, B.N. and Shukla, Y.R. (2012). Effect of different organic and inorganic nutrient sources on seed production of radish (*Raphanus* sativus cv. Chinese pink). Life Sciences Leaflets. 2:38-44.
- Liu, B., Gumpertz, M.L., Hu, S. and Ristaino, J.B. (2007). Long-term effects of organic and synthetic soil fertility amendments on soil microbial communities and the development of southern blight. *Soil Biol. Biochem.* **39**:2302-2316.
- Mamta, K., Wani, A.and Rao, R.J. (2012). Effect of vermicompost on growth of brinjal plant (*Solanum melongena*) under field conditions. *J. New Bio. Reports.* 1(1):25-28.
- Manatad and Jaquias (2008). High-value vegetable production using vermicompost. Philippine Council for Agriculture, J. Forestry Natural Resources Res. Dev. 15:25-26.
- Márquez, C. and Cano, P. (2005). Producciónorgánica de tomate cherry bajoinvernadero. J. Actas Portuguesas de Hort. 5(1):219–224.
- Márquez-Quiroz, C., López-Espinosa, S.T., Sánchez-Chávez, E., García-Bañuelos, M.L., De la Cruz-Lázaro, E. and Reyes-Carrillo, J.L. (2014).
  Effect of vermicompost tea on yield and nitrate reductase enzyme activity in saladette tomato. *J. Soil Sci. Plant Nutr.*14 (1):223-231.
- Melek, E., Dursun, A., YÕldÕrÕm, E. and Parlakova, F. (2014). Effects of nanotechnology liqui fertilizers on the plant growth and yield of cucumber (*Cucumis sativus* L.). J. Acta. Sci. Pol., Hortorum Cultus, 13(3):135-141.

- Mohammad, M., Darband, E.I., Naseri-Rad, H. and Tobeh, A. (2013). Growth and yield of tomato (*Lycopersicon esculentum* Mill.) as influenced by different organic fertilizers. *Int. J. Agro and Plant Pro.***4**(4):734-738.
- Nagavallemma, K.P., Wani, S.P., Stephane, L., Padmaja, V.V., Vineela, C., Babu, R.M. and Sahrawat, K.L. (2004). Vermicomposting: Recycling wastes into valuable organic fertilizer. Global theme on agro ecosystems Report no. 8.Patancheru 502324, Andhra Pradesh, India. *Int. Crops Research Inst. for the Semi-Arid Tropics*. 2(1):1-20.
- Naika,S., de Jeude,J.V.L., de Goffau, M., Hilmi,M. and van Dam B. (2005). Cultivation of tomato. Didigrafi Publishing. Netherlands.
- Nair, M. and Peter, K.V. (1990). Organic, inorganic fertilizer and their combination on yield and storage life of hot chilli. *Vegetable Science*.17: 7-10.
- Nair, S.K., Naseema, A., Meenakumari, S.K., Prabhakumari, P. and Peethambaran, C.K. (1997). Micro flora associated with earthworms and vermicomposting. J. Tropical Agri., 35:93-98.
- Nileemas, G. and Sreenivasa, M.N. (2011). Influence of liquid organic manures on growth, nutrient content and yield of tomato (*Lycopersicon esculentum* Mill.) in the sterilized soil. *Karantaka, J. Agric. Sci.* 24:153-157.
- Palekar, S. (2006): Shoonya bandavalada naisargika krushi, published by Swamy Anand, Agri Prakashana, Bangalore, India.
- Parthasarthi, K. and Ranganathan, L. S. (2002). Supplementation of presumed vermicast with NPK enhances growth and yield in Leguminous crop (*Vigna mungo* and *Arachishypogaea*). J. Current Sci. 2:35-41.
- Patil, M.B., Mohammed, R.G. and Ghade, P.M., (2004). Effect of organic and inorganic fertilizers on growth, yield and quality of tomato. J. Maharashtra v Agric. Univ. 29:124-127.
- Peiris, P.U.S. and Weerakkody W.A.P. (2015). Effect of Organic Based Liquid
   Fertilizers on Growth Performance of Leaf Lettuce (*Lactuca Sativa* L.).
   International Conference on Agricultural, Ecological and Medical

Sciences (AEMS-2015) April 7-8, 2015 Phuket (Thailand).

- Pinheiro, R.R. (2016). Light supplementation on tomato cultivated in different management systems in greenhouse. p 97.
- Pokhrel, B., Laursen, K.H. and Petersen, K.K. (2015). Yield, Quality, and Nutrient Concentrations of Strawberry (*Fragaria x ananassa* Duch. cv. 'Sonata') Grown with Different Organic Fertilizer Strategies. J. Agric. Food Chem., 63(23):5578–5586.
- Preczenhak, A.P., Juliano, T.V. R., Chagas, R.R., Silva, P.R. Schwarz, K. and Morales, R.G.F. (2014). Agronomic characterization of mini tomato genotypes. *Hort. Brasileira*, **32**:348-356.
- Prema, G., Indiresh, K.M. and Santhosha, H.M. (2011). Evaluation of cherrytomato (*Solanum lycopersicumvar. Cerasiforme*) genotypes for growth, yield and quality traits. *Asian J. Hort.* 6(1):181-184.
- Pritam, S., Garg, V.K. and Kaushik, C.P. (2010). Growth and yield response of marigold to potting media containing vermicompost produced from different wastes. *Environmentalist*. **30**:123–130.
- Rakesh, J. and Adarsh, P.V. (2010). Effect of Vermicompost on Growth, Yield and Quality of Tomato (*Lycopersicum esculentumL*). *African J. Basic Applied Sci.* 2:117-123.
- Rassol, A., SharifiZ-iveh, P. and Satari, M.R. (2008). Effect of vermicompost on growth, yield and nutrition status of tomato. *Pakistan J. Bio. Sci.*, 11(14):1797-1802.
- Rosales, M.A., Cervilla, L., Sanchez-Rodriguez, E., Rubio-Wilhelmi, M. and Blasco, B. (2011). The effect of environmental conditions on nutritional quality of cherry tomato fruits: Evaluation of two experimental Mediterranean greenhouses. J. Sci. Food Agric. 9:152 -162.
- Salunkhe, D.K., Desai, B.B. and Bhat, N.R.(1987). Vegetable and flower seed production. Edn., *Agricole pub*. Acad., New Delhi, India. pp: 135
- Seemann, J.R., Sharkey, T.D., Wang, J. and Osmond, C.B. (1987). Environmental effects on photosynthesis, nitrogen-use efficiency and

metabolite pools in leaves of sun and shade plants. *Plant Physiol.* **84**: 796–802.

- Silva, J.D. and Giordano, L.D.B. (2000). Tomate para processa mento industrial. Brasília: Embrapa Comunicaçãopara Transferência de Tecnologia–Embrapa Hortaliças, 168 p.
- Singh, B.K., Pathak, K.A., Boopathi, T. and Deka, B. C. (2010). Vermicompost and NPK Fertilizers Effects on Morpho- Physiological Traits of Plants, Yield and Quality of Tomato Fruits (*Solanum lycopersicumL.*). Vege. Crop Res. Bulletin. **73**:77-86.
- Singh, R.S. and Sitaramaiah, K. (1970). Control of plant parasitic nematodes with organic soil amendments. *Int. J. Pest Manage*. *16*(2):287-297.
- Soares, I., Ester, H., Paulo, C.S., and Simone, C.M. (2005). Volume effect of nutritive solution on the production and nutrition of cherry tomato plants cultivate in substrate. *Revista Ciência Agronômica*, 36(2):152-157.
- Sridhar, S. and Rengasamy, R. (2010). Effect of seaweed liquid fertilizer on the growth, biochemical constituents and yield of *tagetes erecta*, under field trial. J. of Phytology. 2(6):61–68.
- Subbaiah, K., Sundararajan, S. and Raniperumal (1985). Response of tomato and brinjal to varying levels of FYM and micronutrients under fertility status of soil. *South Indian Horticulture*, **33**:198-205.
- Tadesse, G. and Hiwot (2011). Report subject: Preliminary result of the trail on Eco-green organic liquid fertilizer. Publish by: relief society of tigray. Addis Ababa.
- Thirumaran, G., Arumugam, M., Arumugam, R.and Anantharaman, P. (2009). Effect of Seaweed Liquid Fertilizer on Growth and Pigment Concentration of *Abelmoschus esculentus* (1) medikus. American-*Eurasian J. Agro.* 2(2): 57-66.
- Tomati, U., Grapelli, A. and Galli, E. (1987). The presence of growth regulators in earthworm-worked waste. In: Bonvicini Paglioi. A.M., Omodeo, P (Eds.), On Earthworms. Proceedings of International Symposium on

Earthworms, Selected Symposia and Monographs, Union Zoologica Italian, 2.Mucchi, Modena, pp. 423-435.

- Uddin A.F.M.J., Roni M.Z.K., Rahman Sk. S., Momena,K. and Nahiyan A.S.M. (2015). Study on Growth and Yield Characteristics of Seven Exotic Cherry Tomato Varieties. *Int. J. Bus. Soc. Sci. Res.* 3(2):125-130.
- Vanmathi, J.S. and Selvakumari, M.N. (2012). The influence of vermicompost on the growth and yield of *Hibiscus esculentus*. *Elixir Applied Botany*. 44:7416-7419.
- Whapham, C.A., Blunder, G., Jenkins, T. and Wankins, S.D. (1993). Significance of betaines in the increased chlorophyll content of plants treated with seaweed extract. J. App. Phycology. 5: 231-234.
- Wolk, J.O., Kretchman, D.W. and Ortega, D.G. (1983). Response of tomato defoliation. J. Amer. Soc. Hort. Sci. 108:536–540.
- Yourtchi, M.S., Hadi, M.H.S. and Darzi, M.T. (2013). Effect of nitrogen fertilizer and vermicompost on vegetative growth, yield and NPK uptake by tuber of potato. *Intl. J. Agri. Crop Sci.* 5(18):2033-204.

#### **APPENDICES**

Appendix I. Analysis of variance on plant height of Black cherry tomato at
different days after transplanting

Source of	Degrees of		Mean square	of plant heigh	nt
Variation	freedom (df)	30 days	50 days	70 days	90 days
Factor A	4	55.9*	141.6*	200.1*	282.7*
Error	8	77.3	7.1	12.7	8.7
*: Signific	ant at 0.05 level	of probabil	ity		

Appendix II. Analysis of variance on leaf number of Black cherry tomato at different days after transplanting

Source of	Degrees of	1	Mean square	of leaf numbe	er
Variation	freedom (df)	30 days	50 days	70 days	90 days
Factor A	4	113.1*	211.1*	140.3*	203.6*
Error	8	0.4	0.8	2.3	8.1
*: Significa	int at 0.05 leve	l of probabil	ity		

Appendix III. Analysis of variance on leaf area (cm<sup>2</sup>), chlorophyll % and days to 1<sup>st</sup> flowering of black cherry tomato at different treatments

Source of	Degrees of			
Variation	freedom (df)	leaf area (cm <sup>2</sup> )	chlorophyll %	days to 1st flowering
Factor A	4	380.8 *	28.9 *	15.6 *
Error	8	0.9	4.7	0.1

Source of	Degrees of		Mean square of	
Variation	e	Flower	Flower/cluster	Days to 1 <sup>st</sup>
v arration	n freedom (df)	cluster/plant	Flower/cluster	fruitng
Factor A	4	9.3 *	64.6 *	9.7 *
Error	8	3.1	0.5	2.7
*: Significant	at 0.05 level of p	robability		

### Appendix IV. Analysis of variance on Flower cluster/plant, Flower/cluster and Days to 1<sup>st</sup> fruiting of black cherry tomato at different treatments

Appendix V. Analysis of variance on no. of fruit/cluster, no. of fruit/plant and Fruit length of black cherry tomato at different treatments

Source of	Degrees of	-		
Variation	freedom (df)	no. of	no. of	Fruit length
, anation		fruit/cluster	fruit/plant	i fuit length
Factor A	4	28.1 *	36.9*	64.6*
Error	8	0.4	0.2	4.9

Appendix VI. Analysis of variance on fruit diameter, fruit weight and brix% of black cherry tomato at different treatments

Source of	Degrees of	-	Mean square of	
Variation	freedom (df)	fruit diameter	fruit weight	brix%
Factor A	4	11.4 *	6.4 *	2.6 *
Error	8	2.7	0.6	0.1

Source of	Degrees of		Mean square of	
Variation	freedom (df)	Days to fruit maturity	Yield/plant	Yield/ha
Factor A	4	78.9*	0.2 *	8.1 *
Error	8	27.1	0.01	2.9

### Appendix VII. Analysis of variance on Days to fruit maturity, Yield/plant and Yield/ha of black cherry tomato at different treatments



## CHAPTER II REVIEW OF LITERATURE



# **MATERIALS AND METHODS**

**CHAPTER III** 



## **RESULTS AND DISCUSSION**

**CHAPTER IV** 



### SUMMARY AND CONCLUSION

