INFLUENCE OF TRANSPLANTING TIME AND POULTRY MANURE ON KOHLRABI PRODUCTION

MD. HOMAYUN KABIR



DEPARTMENT OF HORTICULTURE SHER-E-BANGLA AGRICULTURAL UNIVERSITY DHAKA-1207

JUNE, 2017

INFLUENCE OF TRANSPLANTING TIME AND POULTRY MANURE ON KOHLRABI PRODUCTION

BY

MD. HOMAYUN KABIR Reg. No.: 11-04432

A Thesis

Submitted to the Department of Horticulture Sher-e-Bangla Agricultural University, Dhaka In partial fulfillment of the requirements for the degree of

> MASTER OF SCIENCE (MS) IN HORTICULTURE

SEMESTER: JANUARY-JUNE, 2017

Approved by:

Dr. Jasim Uddain Associate Professor Department of Horticulture Sher-e-Bangla Agricultural University

> Dhaka, 1207 Supervisor

Prof. Dr. Md. Nazrul Islam

Department of Horticulture Sher-e-Bangla Agricultural University

Dhaka, 1207

Co-Supervisor

Prof. Dr. Mohammad Humayun Kabir Chairman Examination Committee



DEPARTMENT OF HORTICULTURE Sher-e-Bangla Agricultural University Sher-e-Bangla Nagar, Dhaka-1207

Ref. No. :

Date:

CERTIFICATE

This is to certify that the thesis entitled, "INFLUENCE OF TRANSPLANTING TIME AND POULTRY MANURE ON KOHLRABI PRODUCTION" submitted to the Department of Horticulture, Sher-e-Bangla Agricultural University, Dhaka, in the partial fulfillment of the requirements for the degree of MASTER OF SCIENCE (MS) in HORTICULTURE, embodies the result of a piece of bona fide research work carried out byMD.HOMAYUN KABIR, Registration No. 11-04432under my supervision and guidance. No part of the thesis has been submitted for any other degree or diploma.

I further certify that any help or source of information, received during the course of this investigation has been duly acknowledged and style of this thesis have been approved and recommended for submission.

Dated: JUNE, 2017 Dhaka, Bangladesh Dr. JasimUddain

Associate Professor Department of Horticulture Sher-e-Bangla Agricultural University Dhaka, Bangladesh-1207 Supervisor

ACKNOWLEDGEMENTS

All praises to the "Almighty Allah" who enable me to complete a piece of research work and prepare this thesis for the degree of Master of Science (M.S.) in Horticulture.

I feel much pleasure to express my gratefulness, sincere appreciation and heartfelt liability to my venerable research supervisor **Dr. Jasim Uddain**, Associate Professor, Department of Horticulture, Sher-e-Bangla Agricultural University (SAU), Dhaka-1207, Bangladesh for his scholastic guidance, support, encouragement, valuable suggestions and constructive criticism throughout the study period.

I also express my gratitude, gratefulness and thankfulness to reverend co-supervisor, Professor **Dr. Md. Nazrul Islam**, Department of Horticulture, Sher-e-Bangla Agricultural University (SAU), Dhaka-1207 for his constant inspiration, valuable suggestions, cordial help, heartiest co-operation and supports throughout the study period.

It is also an enormous pleasure for the author to express his cordial appreciation and thanks to all **respected teachers** of the Department of Horticulture, Sher-e-Bangla Agricultural University, for their encouragement and co-operation in various stages towards completion of this research work.

The author deeply acknowledges the profound dedication to his beloved **Father**, **Mother**, **Sister and Brother** for their moral support, steadfast encouragement and continuous prayer in all phases of academic pursuit from the beginning to the completion of study successfully.

Finally, the author is deeply indebted to his friends and well-wishers specially **Sonika** *Khan Sithi, Zahidul Islam, Monir Hossain and Rofikul Islam* for their kind help, constant inspiration, co-operation and moral support which can never be forgotten.

The Author

INFLUENCE OF TRANSPLANTING TIME AND POULTRY MANURE ON KOHLRABI PRODUCTION

BY

MD. HOMAYUN KABIR

ABSTRACT

This study was conducted at the Horticulture Farm of Sher-e-Bangla Agricultural University, Dhaka, Bangladesh during the period from October 2016 to February 2017. The experiment consisted of two factors: Factor A: Planting time (three levels) as T₁: Planting at 15 November, T₂: Planting at 30 November, T₃: Planting at 15 December and Factor B: Poultry manure (four levels) as M₀: Control i.e. no manure application; M₁: Poultry manure @ 8 t/ha; M₂: Poultry Manure @ 12 t/ha and M₃: Poultry manure @ 16 t/ha. The experiment was laid out with Randomized Complete Block Design with three replications. In planting time, the highest yield per hectare (10.64 t) was recorded from T₂, while the lowest (9.52 t) was recorded from M₂, whereas the lowest (4.94 t) was recorded from M₀. Due to the combined effect, the highest yield per hectare (15.57 t) was recorded from T₂M₂, whereas the lowest (4.83 t) was recorded from T₃M₀. The highest BCR (2.48) was from T₂M₂ and the lowest (1.08) from T₃M₀. Therefore, planting at 30 November with 12 t /ha poultry manure was best for the kohlrabi production.

TABLE OF CONTENTS

CHAPTER	TITLE	PAGE NO.
	ACKNOWLEDGEMENT	I
	ABSTRACT	II
	LIST OF TABLES	VI
	LIST OF FIGURES	VII
	LIST OF APPENDICES	VIII
	LIST OF PLATES	IX
	ABBREVIATIONS AND ACRONYMS	X
Ι	INTRODUCTION	01-02
II	REVIEW OF LITERATURE	03-15
	2.1 Planting time related	03
	2.2 Poultry manures related	10
III	MATERIALS AND METHODS	16-24
	3.1 Location of the experimental plot	16
	3.2 Characteristics of soil	16
	3.3 Climatic condition	16
	3.4 Agro-ecological region	17
	3.5 Experimental materials	17
	3.6 Experimental treatments	17
	3.7 Experimental design and layout	17
	3.8 Preparation of the main field	18
	3.8.1 Application of poultry manure	18
	3.8.2 Raising of seedlings	19

CHAPTER		TITLE	
	3.8.3	Transplanting of seedlings	19
	3.8.4	Intercultural operation	20
	3.8.5	Gap filing	20
	3.8.6	Weeding	20
	3.8.7	Earthing up	20
	3.8.8	Irrigation	20
	3.8.9	Pest and disease control	21
	3.8.10	Harvesting	21
	3.9	Methods of data collection	21
	3.9.1	Plant height (cm)	21
	3.9.2	Number of leaves per plant	22
	3.9.3	Days from transplanting to first visible knob	22
	3.9.4	Length of stem (cm)	22
	3.9.5	Diameter of stem	22
	3.9.6	Fresh weight of leaves per plant	22
	3.9.7	Length of root	22
	3.9.8	Fresh weight of roots	23
	3.9.9	Weight of knob	23
	3.9.10	Diameter of knob	23
	3.9.11	Dry matter content of leaves	23
	3.9.12	Dry matter content of knob Sample	23
	3.9.13	Yield per plot	23
	3.9.14	Yield per hectare	24
	3.10	Statistical analysis	24
	3.11	Economic analysis	24

TABLE OF CONTENTS (Cont.)

CHAPTER	TITLE	PAGE NO.
IV	RESULT AND DISCUSSION	25-40
	4.1 Plant height	25
	4.2 Number of leaves per plant	29
	4.3 Weight of Knob	32
	4.4 Diameter of Knob	33
	4.5 Dry matter content of knob	35
	4.6 Yield per plot	38
	4.7 Yield per hectare	38
	4.8 Economic analysis	39
\mathbf{V}	SUMMARY AND CONCLUSION	41-43
VI	REFERENCES	44-48
VII	APPENDICES	49-57

TABLE OF CONTENTS (Cont.)

Table No.	Title	Page No.
1	Composition of cow dung , vermicompost and poultry manure	18
2	The combined effect of time of transplanting and poultry manure on plant height of kohlrabi at days after transplanting (DAT)	28
3	The combined effect of time of transplanting and poultry manure on number of leaves at different days after transplanting (DAT)	31
4	The effect of time of transplanting on yield of kohlrabi at different dates after transplanting (DAT)	33
5	The effect of poultry manure application on yield of kohlrabi	34
6	The combined effect of time of transplanting and poultry manure application on yield of kohlrabi.	37
7	Cost and return of kohlrabi cultivation as influenced by planting time and poultry manure.	40

LIST OF TABLES

Figure No.	Title	Page No.
1	Effect of time of transplanting on plant height at days after transplanting (DAT)	26
2	Effect of poultry manure on plant height of kohlrabi at different days after transplanting (DAT)	27
3	Effect of time of transplanting on number of leaves at different days after transplanting (DAT)	29
4	Effect of poultry manure on number of leaves at different days after transplanting (DAT)	30
5	The effect of time of transplanting on yield of kohlrabi	36
6	The effect of poultry manure application on yield of kohlrabi	36

LIST OF APPENDICES

Appendix No.

INO.		
	Title	Page
1	Map showing the experimental site	49
2	Characteristics of Horticulture Farm soil as analyzed by Soil Resources Development Institute (SRDI), Khamar Bari, Farm gate, Dhaka	50
3	Analysis of variance of plant height at 30 DAT	51
4	Analysis of variance of plant height at 45 DAT	51
5	Analysis of variance of plant height at Harvest	51
6	Analysis of variance of plant no. of leaves at 30 DAT	51
7	Analysis of variance of plant no. of leaves at 45 DAT	52
8	Analysis of variance of plant no. of leaves at harvest	52
9	Analysis of variance of plant knob weight	52
10	Analysis of variance of plant knob diameter	52
11	Analysis of variance of plant knob dry matter	53
12	Analysis of variance of kohlrabi yield per plot	53
13	Analysis of variance of kohlrabi yield per hectare	53
14	Per hectare production cost of kohlrabi as influenced by time transplanting and poultry manure application	54-55

LIST OF PLATES

Plate No.	Title	Page No.
1	Pictorial representation of the experimental field	56
2	Plate 2: a. Seedling of kohlrabi, b. Growing knob of kohlrabi,c. Harvesting of kohlrabi, d. Collections of harvested knobs ,e. Measurement of knob weight, f. Measurement of knob diameter	57

ABBREVIATIONS	ELABORATIONS
AEZ	: Agro-Ecological Zone
ANOVA	: Analysis of Variance
S.E.	: Standard Error
df	: Degrees of freedom
DM	: Dry matter
et al.	: and others
FAO	: Food and Agriculture Organization of United States
SAU	: Sher-e-Bangla Agricultural University
BAU	: Bangladesh Agricultural University
BBS	: Bangladesh Bureau of Statistics
DAT	: Days after Transplanting
DMRT	: Duncan's Multiple Range Test
BARC	: Bangladesh Agricultural Research Council

ABBREVIATIONS AND ACRONYMS

CHAPTER I

INTRODUCTION

Kohlrabi (*Brassica oleraceae var. gongylodes*) belongs to family Brassicaceae and considered as a Cole crop and its edible portion is enlarged stem (knob). It is well known that, kohlrabi has enormous nutritional and medicinal values due to its high contents vitamins (A, B₁, B₂, B₅, B₆ and E), minerals (Ca , Mg, Zn and Fe) and antioxidant substances which prevent the formation of cancer causing agents (Beecher,1994). Kohlrabi is widely cultivated in European and American countries. In Bangladesh, still it is grown in a very limited scattered ares and total cultivated area is not exactly known.

Kohlrabi is planted in the winter season in Bangladesh .The temperature in Bangladesh remains fairly high up to mid-October and gradually goes down in mid-December. This cool period extends up to mid-February. The temperature increases sharply thereafter. Planting dates for each region is one of the factors that have a significant role in the performance of this product. Proper planting makes all the environmental factors occurring at the time of emergence, and seedling establishment of appropriate. Each stage of growth coincide with environmental conditions is desired. Due to the climatic conditions of each region are different varieties of the same species also having different reactions. The proper planting time for any amount due to climatic conditions, characteristics of cultivars and planting should be determined (Kochki *et al.*, 1995, Khajeh-poor, 1991).

It is therefore important to study the effect of planting time for achieving optimum growth and yield of kohlrabi (Das *et al.* 2000). Higher plant population reduced head size, lower average marketable knobs weight and delay maturity (Khan *et al.* 1991).

Organic matter is a source of food for the innumerable number of microorganisms and creatures like earthworm who breaks down these to micronutrients, which are easily absorbed by the plants. Organic manure plays a direct role in plant growth as a source of all necessary macro and micronutrients in available forms during mineralization, improving the physical and physiological properties of soils. Organic manures such as cow dung, poultry manure and vermicomposting improves the soil structure, aeration, release the nutrients slowly thus support root development leading to higher growth and yield of kohlrabi plants (Abou El-Magd *et al.* 2005). The macronutrients like calcium and micronutrients such as boron, manganese, molybdenum and iron are important for Cole crop development. Its cultivation in Bangladesh has not extended due to the lack of awareness regarding its nutritive value and appropriate method of planting including planting time and manure application. Therefore, the present experiment has been carried out with the following objectives:

- 1. To identify the proper planting time on growth, yield and nutritional status of kohlrabi,
- 2. To determine the appropriate dose of poultry manure application on growth, yield and nutritional status of kohlrabi and
- 3. To find out the combined effect of planting time and poultry manure application on growth, yield and nutritional status of kohlrabi.

CHAPTER II

REVIEW OF LITERATURE

Kohlrabi is one of the most widely grown vegetables in the temperate zones and is a biennial and herbaceous "Cole" crops in Bangladesh. It is a thermo sensitive crop and grown in Bangladesh and grown as an annual crop in winter crop. Growth and knob development of kohlrabi are greatly influenced by growing environment. As a minor vegetable and newly introduced crop it has less attention by the researchers on various production aspects especially the use of planting time and organic manure and a very few studies on the growth and yield of broccoli have been carried out in Bangladesh. Therefore, the research work so far done in Bangladesh is not adequate and conclusive. Nevertheless, some of the important informative works and research findings related to planting time and organic manure on kohlrabi so far had been done at home and abroad has been reviewed in this chapter under the following headings:

2.1 Effect of planting time on the growth and yield of kohlrabi

Khatun *et al.* (2012) conducted an experiment at the Horticultural Research Farm of Sher-e-Bangla Agricultural University, Dhaka to study the effect of different transplanting dates (October 5, October 25, November 14 and December 4) on the growth and yield of broccoli. Different transplanting dates showed significant influence on the yield and yield contributing characters of broccoli. Weight of curd plant-1 (319.11g), curd yield plot-1 (7.83 kg) and curd yield ha-1 (13.04 ton) were decreased with delay in transplanting. The highest curd yield ha-1 was obtained from the 25th October transplanting while the lowest from the 4th December transplanting.

Narendra *et al.* (2007) conducted a field experiment to determine the most suitable transplanting date (30 September, 15 and 30 October, and 15 November) and planting geometry (45×30 , 45×45 and 45×60 cm) for broccoli

(*Brassica oleracea*) cultivation under the mid-hills conditions of Alomar, Uttar Pradesh, India. Data were recorded for plant height, leaves per plant, plant diameter, curd diameter, curd weight, secondary heads per plant, yield, fodder yield and total soluble solids. Results revealed that transplanting of broccoli can be done from 30 September to 15 October at a planting geometry of 45×30 cm for higher production of broccoli under the mid-hills conditions of the Himalayas.

El-Yazied *et al.* (2007) carried out a field experiment at the experimental farm of the Faculty of Agriculture, Ain Shams University, Shoubra Elkheima, Kalubia governorate, to study the effects of three sowing dates, i.e., the first of each of September, October and November, and four pinching treatments (pinching the apical head just after appearance, pinching the main head at the marketable stage, pinching the axillary head just after appearance on broccoli plants (*Brassica olerasea var Italica*), cultivar "Emperor". Plants were grown in Kilobit under loamy soil conditions. Plants of the second sowing date (first of October) produced the tallest plants and the highest number of leaves per plant.

Emam (2005) conducted consequently two field experiments to study the effect of two transplanting dates i.e., 22 August and 23 September and two within plant spacing 40, 60 cm for the second transplanting dates in 2000/2001 and 2001/2002 seasons, on vegetative growth, head quality and yield of broccoli (CV. Landmark) under the conditions of Kalyobeyia governorate. The results revealed that early planting increased plant height, number of leaves/plant and main stem diameter. On the contrary, the late transplanting on 23rd September increased head weight and diameter as well as total yield significantly.

Uzun and Kar (2004) carried out an experiment in the research field of the Black Sea Agricultural Research Institute in Turkey from spring to winter. Cultivar Platini, which is known as sprouting broccoli, was used in the study. Seedlings were raised in module seed trays. Planting procedure was repeated for the times, viz., 25 April (first, P_1), 27 May (second, P_2) and 27 June 1999

(third, P₃). The results showed that LWR decreased with time after planting while SWR increased with time. Generally, later planting times resulted in higher SWR and LWR while early planting times had higher RWR. Earlier planted plants had higher LAR and SLA. NAR and RGR were found to be lower with earlier plantings. LA and TPDW varied with planting times and ontogeny. Both LA and TPDW increased with time after planting and plants from earlier plantings had lower LA and TPDW values. LT was higher at later planting times and increased with time.

Yoldas and Esiyok (2004) conducted an experiment in Odemis, Turkey, to investigate the effects of plant spacing, sowing and planting dates on the growth of 3 cultivars of broccoli (Green Dome, KY-110 and Marathon). The trial was carried out in Kucuk Menderes Valley using seedlings planted between June and October. The yield tended to decrease when sowing was conducted towards autumn. When seeds were sown in autumn, the yield also tended to decrease from 5003 to 1390 kg/da.

Ahmed and Wajid (2004) carried out an experiment in Rawalakot, Pakistan to investigate the effect of sowing dates on growth and yield of broccoli cv. Green mountains. Seeds were sown in well prepared seedbeds on 20 April, 5 May, 20 May and June 2002. Seedlings were transplanted when 3-4 leaves were developed after 30 days. Sowing on 5 May produced more (18.48) and longer (47.31) leaves, taller (30.79 cm) plants, heads of greater diameter (14.97 cm) and weight (200.65 g), higher number of secondary heads (16.0) and yield per plant (15.50 kg) compared to other sowing dates. Sowing on 5 May is recommended for general cultivation of broccoli under temperate areas.

Wlazo and Kunicki (2003) carried out a field experiment in Poland to find out the effects of transplanting age (4, 6, 8 and 10 week old) and transplanting date (11 July and 6 August) on the yield and quality of broccoli cv. Lord F_1 . The marketable yield of broccoli was highest with July planting, whereas the dry matter and ascorbic acid content in broccoli heads were highest with August planting. Ten week old, and 4 and 8 week old transplants recorded the highest marketable yield in 2000 and 2001, respectively. Dry matter and ascorbic acid content were highest in 6 and 4 week old transplants, respectively.

Rekowska and Sodkowski (2002) conducted an experiment in Szczeccin, Poland to find out the effects of sowing date (10 and 25 April, 10 and 25 May, and 10 and 25 June) on the yield of broccoli cv. Lord F_1 . The highest main head yield, weight, and diameter were obtained with sowing on 25 May, and 10 and 25 June. Sowing on 10 June resulted in the highest yield, weight, and diameter of secondary heads.

Singh (2001) conducted an experiment during the rabi seasons at Dhaulakuan, Himachal Pradesh, India to assess the plant height and head yield of broccoli planted at weekly intervals from 20 October to 22 December. The highest average values for plant height (41.75 cm) and head yield (99.05 q/ha) were recorded when the crop was transplanted on 27 October. These values were at par with those obtained from crops transplanted on 20 October and 3 November. Transplanting beyond 10 November significantly reduced both parameters.

Darnata *et al.* (2000) conducted a field experiment in Italy on two cultivars of broccoli with three sowing dates (August 27, October 20 and November 6). They reported that sowing time markedly influenced the yield, yield components and time of harvest. They also observing that when sowing was delayed by 36 days, yield decreased by 36% in the first year and 66% in the second.

Sari *et al.* (2000) conducted an experiment at Turkey on two cultivars of broccoli with five sowing dates (June 15, July 1 & 15 and August 2 & 16) during 1994 and 1995 in both the years, sowing dates significantly affected the total yield and the highest yield was obtained from the June 15 sowing (1065.11 g/plant). The main head weight and diameters for the early sowing dates were higher than the others.

Trotta *et al.* (2000) reported from Italy that yield in broccoli cultivars decreased when sowing was delayed from first fortnight of August to first fortnight of September. Yield of cultivars decreased when sowing was delayed. They also reported that central head weight decreased with delayed sown.

Sari et al. (2000) conducted a field experiment with five different sowing times in 1994 (16 June, 1 and 15 July, 2 and 16 August) and 1995 (15 June, 3 and 18 July, 3 and 17 August) were tested using 2 broccoli cultivars (Sultan and Marathon in the first year; SG1 and Marathon in the 2nd year) grown in the South-Eastern Anatolian Project (GAP) Area, Turkey, under irrigated conditions. The plants were transplanted on 5 different dates in 1995 (3, 16 and 25 August, 28 September and 26 October). In 1994, sowing time significantly affected primary head, lateral head and total head yield of broccoli. The 16 June sowing produced the highest primary head yield (395.92 g/plant), lateral head yield (322.19 g/plant) and total head yield (648.73 g/plant). Mean head weights and diameters for the early sowing dates were higher than for the last 2 sowing dates. Harvesting took place from November to February. In 1995, primary head yields were not affected by sowing date. The first sowing date (19 June) resulted in a lateral head yield higher (893.21 g/plant) than those of other sowing dates (531.71, 304.77, 216.51 and 157.53 g/plant). Sowing dates significantly affected the total yield. The highest yield was obtained from the 15 June sowing (1065.11 g/plant). Yields from the 3 and 18 July, and 2 and 17 August sowing dates were 726.98, 455.64, 318.38 and 218.20 g/plant, respectively.

Aboul and Ragab (2000) conducted an experiment on broccoli cv. Assiut I with two planting dates (October 1 and 15) and accumulated heat unit (AHU) on held quality at Assiut University, Egypt. They reported that average head weight and total yields were higher with later planting, which associated with 8.5 days longer growth before harvest. They also reported that head weight was positively correlated with AHU of the late vegetative stage. Dellacecca *et al.* (1996) examined in Italy the effect of three planting dates (August 20, September 24 and October 25), four topping regimes (none, topping at planting, 15 or 30 days later) on four broccoli cultivars. They reported that topping at planting and particularly in August result in the best and earliest yield of inflorescence with a relatively high weight, good firmness and small stem diameter.

Bianco (1996) conducted an experiment in Italy with 4 broccoli cultivars to observe the effect of four sowing dates (September 25, October 21, December 4 and January 19) on yield. He reported that the yield decreased as sowing dates was delayed. Sowing on December 4 and January 19 reduced marketable yield by 57 and 96% respectively, compared to sowing on September 25. Head yield was higher when crops were planted early and showed a linear decreasing trend with delayed planting dates.

Moel (1992) conducted an experiment in the Netherlands to observe the effect of planting dates (May 30 and July 30) on broccoli cultivar Roxie. He reported that small head size (375 g) and high percentage of first class heads were obtained from the early planted trial. He suggested that it might be due to the association of high temperature during harvest. With the later planting, the average head weight was 572g. The harvest period was from 15 October to 5 November. The total yield amounting to 15t/ha of which 89% was graded as class 1.

Bracy and Contantin (1991) reported from Louisiana, USA that the transplanting date significantly affected the yield. Three broccoli cultivars were planted on 11 different dates during the autumn and spring season of 1985-1987. The highest yields and head weights were obtained for transplanting during spring or early autumn. Transplanting during late October and November produced lower head weights. They also suggested that the best harvesting time of broccoli heads reached 3-4 inches in diameter (0.30 to 0.44 lb/head) and florets were mature but not open.

Sterrett *et al.* (1990) carried out an experiment to explore the potential of sprouting broccoli with thirteen cultivars at East Virginia, USA and reported that the yield of some broccoli cultivars exceeded the target from the first sowing date (August 10) but it was below the target for the other two sowing dates (August 19 to September 10).

Begum *et al.* (1990) observed that wide variation in vegetative growth and head yield while transplanting of 30 days old broccoli seedling at an interval of 15 days from Septembers 14 to December 13. Planting during October 14 to November 13 resulted in increased vegetative growth and larger curd than earlier.

Diputado and Nichols (1989) conducted a field experiment in New Zealand on four cultivars of broccoli with six different sowing dates (September 18, November 19, January 17, March 21, and July 21). The heat unit concept was applied to relate temperature differences over the different sowing dates with time to head initiation, time to head maturity and rate of head growth. The time to head initiation appeared to be dependent on a heat unit summation above a base temperature of 10C while the rate of head growth was related best to a heat summation above 30C. They reported that the head and total dry weight (DW) production varied with sowing dates and with cultivars.

Thompson and Kelly (1985) say, "In temperate regions, broccoli is cultivated in the spring and in tropical (worm temperature) regions it is growth during the winter months". As a result, broccoli is found to grow well in place where a mild temperature to moderate cool temperature exists. However, the yield of the crop, for obvious reason, depends on the environmental conditions prevailing during the growing season in a particular place. Ahmed and Abdullah (1986) reported that the time of planting significantly influenced the head yield and other characters of broccoli. Among the five planting dates (September 15, October 1 & 15 and November 1 & 15) the earlier planting produced taller plants and took more number of days for flower bud initiation. The highest yield was obtained from the crop planted on October 15 followed by November 1, while September 15 planting produced the lowest yield.

2.2 Effect of poultry manure on the growth and yield of kohlrabi

Mehdizadeh *et al.*(2013) observed that addition of organic fertilizers at rate of 20 ton/ha significantly (at P<0.05) increased tomato growth and yield compared to control (no fertilizer application). Also obtained results proved that tested treatments could be arranged in decreasing order as follows: municipal waste compost > poultry manure> cow manure> sheep manure > no fertilizer. Compost and poultry manure had a synergistic effect on both fresh and dry weights of tomato shoots and roots Application of poultry manure and 300 kg/ha NPK fertilizer significantly (P<0.05) increased plant N, P and K. Poultry manure at 20, 30 and 40 t/ha and NPK 15:15:15 fertilizer significantly (P<0.05) increased plant leaf, area height, number of leaves, branches fruits and fruit yield. Application of 10 t/ha poultry manure gave similar values of plant N, P and K and yield components compared with 300 kg/ha NPK fertilizer.

Ryan (2011) conducted a field experiments to assess the release of plantavailable N to broccoli plants from five N-rich soil amendments approve for organic production. Data shows that fish meal supplied an optimal pattern of N for high broccoli yield in both years. Soil analysis in 2010 showed N availability from fish meal differed from other fertility sources, with greater initial NH4+ availability and consistently high NO₃ levels from early to mid-June.

Boari *et al.* (2010) investigated the effects of fertilization and cultivar on yield and quality of broccoli in organic farming. Three levels of organic manure 0, 40 and 80 kg/ha of amino sprint, respectively indicated with F_1 , F_2 and F_3 on 4 cultivars of broccoli, were compared. Any effects of fertilization levels were observed on broccoli yield and quality, because of low quantity of main nutritional elements contained in the amino sprint. Adeli *et al.* (2009) said that addition of poultry manure has been shown to improve the fertility of the cultivated soil by increasing the organic matter content, water holding capacity, oxygen diffusion rate and the aggregate stability of the soils .

Premsekhar and Rajashree (2009) observed that poultry manure application could be attributed to easy solubilisation effect of released plant nutrient leading to improved nutrient status of the soil the results obtained were in agreement with the findings in which they reported that higher yield response of crop due to organic manure application.

Ewulo et al. (2008) said that Manure applications increased leaf N, P, K, Ca and Mg concentrations of tomato, plant height, and number of branches, root length, number and weight of fruits. The 25 t/ha poultry manure gave highest leaf P, K, Ca and Mg.

Olaniyi and Ajibola (2008) observed that the combined application of the two types of fertilizers resulted in the highest marketable fruit yield. The content of essential nutrient elements increased and was also influenced by fertilizer treatments, except K in all the treatments Plant height, number of leaves, leaf area, number of fruits and tomato yield as well as N, P and K were increased with the increase in the level of poultry manure up to 30 t/ha. The soil treated with 30 t/ha poultry manure gave highest plant K with corresponding increase in yields. The yield and growth parameters were found to decrease at 40 t/ha compare to 30 t/ha poultry manure indicating nutrient imbalance at the highest rate of application. The better performance of 30 t/ha poultry manure might be as a result of higher nutrient uptake especially N, P and K. It was indicated in the result that 40 t/ha PM reduced plant P, K, Ca and Mg compared to 20 t/ha of poultry manure. The least plant N, P and K contents recorded for tomato without poultry manure agrees with the observation that poultry manure supplied.

Ayeni *et al.* (2008) observed that N, P and K 20, 30 and 40 t/ha poultry manure performed better than 300 kg/ha NPK 15:15:15 fertilizers. This work showed that increase in poultry manure up to 30 t/ha maximizes yield than 20 t/ha of poultry manure earlier recommended as, optimum level for the production of tomato in the rain forest zone of southwest Nigeria.

Maurya et al. (2008) conducted a field experiment in Pantnagar, Uttaranchal, India to study the effects of the recommended fertilizer and farmyard manure on broccoli (cv. Fiesta): recommended fertilizers (RF; 120:60:60 kg NPK/ha), farmyard manure (FYM) at 20 t/ha, FYM at 10 t/ha + 50% FR, neem cake at 5 quintal/ha, neem cake at 2.5 quintal/ha + 50% RF, vermicompost at 5 t/ha, vermicompost at 2.5 t/ha + 50% RF, poultry manure at 5 t/ha, and poultry manure at 2.5 t/ha + 50% RF. Poultry manure + 50% RF and FYM + 50% RF resulted in the greatest plant height in 2005-06. In 2006-07, poultry manure + 50% RF, vermicompost + 50% RF, RF and poultry manure gave the tallest plants, the number of fully opened leaves in both years was highest for poultry manure + 50% RF. Leaf length was greatest for poultry manure + 50% RF and vermicompost + 50% RF. The greatest leaf weight per plant was recorded for poultry manure + 50% RF, FYM + 50% RF and vermicompost + 50% RF in 2005-06, and for poultry manure + 50% RF, RF, FYM + 50% RF and vermicompost + 50% RF in 2006-07. Poultry manure + 50% RF, FYM + 50% RF and vermicompost + 50% RF registered the greatest head weight in 2005-06, whereas poultry manure + 50% RF was superior for this trait in 2006-07. The highest yields were obtained with poultry manure + 50% RF.

Akanni and Ojeniyi (2007) observed that application of different levels (0, 10, 20, 40, 50 t/ha) of poultry manure on tomato, the 20 t/ha poultry manure gave highest value of number and weight of fruits and increase height, number of branches, leaf area and tap root length .Utilization of poultry manure in tomato production in Nigeria, and information about effects on soil physical properties and nutrient uptake, and sustainability of tomato production systems is scarce.

Abou *et al.* (2006) conducted two field experiments at El-Kassasein, Ismailia Governorate, Egypt to study the response of vegetative growth and yield of some broccoli varieties to apply organic manures (Cattle and poultry manures) compared with mineral fertilization. The highest vegetative growth of broccoli plants was recorded by plants which were supplied with 100% cattle manure. However, the highest total yield and quality of broccoli were recorded by adding poultry manure in the two seasons.

Aluko and Oyedele (2005) found that little information on the effects of organic waste on soil physical properties and they observed that poultry manure incorporation had no significant effect on soil density and porosity. The work being reported studied the effect of different levels of poultry manure on soil bulk density, moisture content, nutrient status, growth and fruit yield of tomato.

Akanbi *et al.* (2005) observed that application of broiler litter at the rate of 15 ton/ha, N at 40 kg/ha, P at 30 kg/ha and K at 30 kg/ha gave higher growth and fruit yield.

Ewulo (2005) said that Poultry manure contains high percentage of nitrogen and phosphorus for the healthy growth of plants Nitrogen is equally said to be the motor of plant growth.

Duncan (2005) observed that application of chicken manure acts as a good soil amendment and/or fertilizer (e.g. provides N, P and K) and can also increase the soil and leaf N, P, K, Ca and Mg concentrations. These soil chemical properties provide information on the chemical reactions, processes controlling availability of nutrients and ways of replenishing them in soils .

Akande and Adediran (2004) found that poultry manure at 5 t/ha significantly increased tomato and dry matter yield, soil pH, N, P, K, Ca and Mg and nutrient uptakes.

Adediran *et al.* (2003) compared poultry manure, household, market and farm waste and found that poultry manure at 20 t ha had highest nutrient contents and mostly increased yield of tomato and soil macro and micronutrients content.

IFA (2000) observed that Organic matter is the ultimate determinant of the soil fertility in most tropical soils and this account for its use to raise seedling in tropical areas, the fertility of the soil could be sustained with the addition of poultry manure .

Palm et al. (1997) recommended that 9-18 tons/acre of manure for good tomato yield.

Akter *et al.* (1996) carried out an experiment at Joydebpur to find out the effects of poultry manure (PM) and cow dung (CD) in presence and absence of chemical fertilizer on growth and yield of broccoli and reported that 10 ton/ha of poultry manure with recommended dose of nutrients produced the highest curd yield of broccoli. The application of only PM and CD caused yield depression even at higher doses. The highest curd yield of 20.70 and 16.75 tons per hectare were obtained with PM and CD against 9.0 tons per hectare in the control treatment. In absence of NKPS only organic manure could not produce higher yield of curd.

Hochmuth *et al.* (1993) conducted an experiment to investigate the response of cabbage yields, head quality and leaf nutrient status to poultry manure fertilization. They reported that the marketable yield of cauliflower responded quadratically to increasing rates of poultry manure, with the maximum yield (24.4 t/ha) being obtained by 18.8 t/ha. The results showed that manuring efficiency was initially higher with commercial fertilizer than the poultry manure alone, since lower amounts of total nutrients were applied using commercial fertilizer.

Warman (1986) said that the potential impacts of chicken manure on soil chemical properties and crop yield and in particular evaluating the critical application levels. Moreover, the need and utilization of chicken manure has overtaken the use of other animal manure (e.g. pig manure, kraal manure) because of its high content of nitrogen, phosphorus and potassium.

CHAPTER III

MATERIALS AND METHOD

This chapter includes the information regarding methodology that was used in execution of the experiment. It contains a short description of location of the experimental site, climatic condition, materials used for the experiment, treatments of the experiment, data collection procedure and statistical analysis.

3.1 Location of the experimental plot

The experiment was conducted at the Horticultural Farm of the Sher-e-Bangla Agricultural University, Dhaka during the period from October, 2016 to February, 2017. The site is 90.2^{0} N and 23.5^{0} E Latitude and at an altitude of 8.2 m from the sea level.

3.2 Characteristics of soil

The soil of the experiment was Non- calcareous, dark gray, medium high land. The soil texture was silty loam with a pH 6.7. Soil samples of the experimental plot were collected from a depth of 0 to 30 cm before conducting the experiment. Soil was analyzed in the Soil Resources Development Institute (SRDI) Farm gate, Dhaka. The experimental site was a medium high land (Appendix II).

3.3 Climatic condition

The experimental area was under the sub-tropical monsoon climate, which is characterized by heavy rainfall during Kharif season and scanty in the Rabi season (October to March). There was no rainfall during the month of October, November, December and January. The average maximum temperature during the period of experiment was 26.82°C and the average minimum temperature was 17.14°C. Details of the meteorological data in respect of temperature, rainfall and relative humidity during the period of the experiment were collected from Weather Station of Agargaon, Dhaka.

3.4 Agro-ecological region

The experimental field belongs to the agro-ecological region of the Modhupur Tract (AEZ-28). The landscape comprises level upland, closely or broadly dissected terraces associated with either shallow or broad, deep valleys.

3.5 Experimental materials

"Quick Star" a variety of kohlrabi has been used as experimental material. The seeds of kohlrabi had been collected from Siddik Bazar, Dhaka.

3.6 Treatment of the experiment

The experiment consisted of two factors:

Factor A: Planting time (three levels) as

i. T₁: Planting at 15 November

ii. T₂: Planting at 30 November

iii. T₃: Planting at 15 December

Factor B: Organic manure (four levels) as

i. M₀: Control i.e. no manure application

ii. M₁: Poultry Manure @ 8 t/ha

iii. M₂: Poultry Manure @ 12 t/ha

iv. M₃: Poultry Manure @ 15t/ha

There were 12 (3 × 4) treatments combination such as T_1M_0 , T_1M_1 , T_1M_2 , T_1M_3 , T_2M_1 , T_2M_1 , T_2M_2 , T_2M_3 , T_3M_0 , T_3M_1 , T_3M_2 and T_3M_0 .

3.7 Design and layout of the experiment

The two factors experiment was laid out in Randomized Complete Block Design (RCBD) with three replications. The total area of the experimental plot was $168m^2$ with length 22.4 m and width 7.5 m. The total area was divided into three equal blocks. Each block was divided into 12 plots where 12 treatments combination were allotted at random. There were 36 unit plots altogether in the experiment. The size of the each plot was 1.5 m × 1.35 m. The distance maintained between two blocks and two plots were 1.0 m and 0.5 m, respectively.

3.8 Preparation of the main field

The selected plot of the experiment was opened in the 1st week of October, 2016 with a power tiller, and left exposed to the sun for a week. Subsequently cross ploughing was done five times with a country plough followed by laddering to make the land suitable for transplanting the seedlings. All weeds, stubbles and residues were eliminated from the field. Finally, a good tilth was achieved. The soil was treated with insecticides (cinocarb 3G @ 4 kg/ha) at the time of final land preparation to protect young plants from the attack of soil inhibiting insects such as cutworm and mole cricket.

3.8.1 Application of poultry manure

Poultry manure was applied as per treatment as a basal dose. Composition of cow dung, vermicompost and poultry manure are presented in Table 1. No inorganic fertilizers were applied in the experimental field.

Table 1. Composition of cowdung, vermicompost and poultry manure (Fertilizer Recommendation, BARC, 2005).

Manures	Amount (%)		
	N	Р	K
Cowdung	0.5-1.5	0.4-0.8	0.5-0.9
Poultry Manure	1.6	1.5	0.85
Vermicompost	1.5-2.0	0.9-1.7	1.5-2.4

3.8.2 Raising of seedlings

The seedlings of kohlrabi were raised at Horticulture Farm, of Sher-e-Bangla Agricultural University (SAU), Dhaka, under special care in four seed beds each of 3 m \times 1 m size. Soil of the seed bed was ploughed, prepared well and clods were broken into small pieces and converted into loose, friable to obtain good tilth. All weeds, stubbles and dead roots of the previous crops were removed carefully. Seedbeds were dried in the sun to prevent the damping of disease. Seed were sown in each seed bed on 20th October, 5th November and 20th November, 2016 to get seedlings of 25 days old at the time of transplanting. After sowing, the seeds were covered with finished light soil. Seeds were completely germinated within 3-4 days after sowing. Shading was given by bamboo mat (chatai) over the seedbed to protect the young seedlings from scorching sunlight and rainfall. Weeding, mulching and irrigation were done from time to time to provide a favorable for good growth and raising quality seedlings.

3.8.3 Transplanting of seedlings

Healthy and uniform seedlings of 25 days old seedlings were transplanting in the experimental plots on 15 November, 30 November and 15 December, 2016 as per treatment of planting time. The seedlings were uprooted carefully from the seed bed to avoid damage to the root system. To minimize the damage to the roots of seedlings, the seed beds were watered on hour before uprooting the seedlings. Transplanting was done in the afternoon. The seedlings were watered immediately after transplanting. Seedlings were sown in the plot with maintaining distance between row to row and plant to plant was 45 cm and 30 cm, respectively. The young transplants were shaded by banana leaf sheath during day time to protect them from scorching sunshine up to 7 days until they were set in the soil. They (transplants) were kept open at night to allow them receiving dew. A number of seedlings were also planted in the border if the experimental plots for gap filling.

3.8.4 Intercultural operation

After raising seedlings, various intercultural operations such as gap filling, weeding, earthing up, irrigation pest and disease control etc. were accomplished for better growth and development of the kohlrabi seedlings.

3.8.5 Gap filling

The transplanted seedlings in the experimental plot were kept under careful observation. Very few seedlings were damaged after transplanting and such seedling were replaced by new seedlings from the same stock. Planted earlier on the border of the experimental plots same as planting time treatment. Those seedlings were transplanted with a big mass of soil with roots to minimize transplanting stock. Replacement was done with healthy seedling having a boll of earth which was also planted on the same date by the side of the unit plot. The transplants were given shading and watering for 7 days for their proper establishment.

3.8.6 Weeding

The hand weeding was done at 15, 30, 45 and 60 days after transplanting (DAT) to keep the plots free from weeds.

3.8.7 Earthing up

Earthing up was done at 20 and 40 days after transplanting on both sides of rows by taking the soil from the space between the rows by a small spade.

3.8.8 Irrigation

Light watering was given by a watering cane at every morning and afternoon. Following transplanting and it was continued for a week for rapid and well establishment of the transplanted seedlings.

3.8.9 Pest and disease control

In spite of Cirocarb 3G applications during final land preparation few young plants were damaged due to attack of mole cricket and cut worm. Cut worms were controlled both mechanically and spraying Darsban 29 EC @ 3%. Birds pest such as nightingales (common Bulbuli) were seen visiting the kohlrabi field very frequently. The nightingale visited the fields in the morning and afternoon. The birds very found to puncture the soft levels and newly initiated knob and were controlled by striking a kerosene tin of metallic container frequently during day time.

3.8.10 Harvesting

Only the compact mature knobs were harvested with 15 cm long fleshy stalk by using as sharp knife. To prevent the rotting of steam the cut portion were slanted, so that rain water could not stay. The knobs were harvested in compact condition before the flower buds opened (Thomson and Kelly, 1985). Before harvesting of the kohlrabi knob, compactness of the knob was tested by pressing with thumbs.

3.9 Method of data collection

Five plants were randomly selected from each unit plot except yields of knob, which was recorded plot wise. Data were collected in respect of the following parameters to assess plant growth; yield attributes and yields as affected by different treatments of the experiment. Data on plant height, number of leaves and length of large leaf were collected at 15,30and 45 days after transplanting (DAT). All other yield contributing characters and yield parameters were recorded during harvest and after harvest.

3.9.1 Plant height

Plant height was measured from sample plants in centimeter from the ground level to the tip of the longest leaf and mean value was calculated. Plant height

was also recorded at 15 days interval starting from 15 days after Transplanting (DAT) upto 80 days and at harvest to observe the growth rate of plants.

3.9.2 Number of leaves per plant

The total number of leaves per plant was counted from each selected plant with the observation of fully open leaves. Data were recorded as the average of 5 plants selected at random from the inner rows of each plot at 20 days interval starting from 20 days after transplanting (DAT) upto 80 days and at harvest.

3.9.3 Days from transplanting to first visible knob

Each plant of the experiment plot was kept under close observation for recording the data on days from transplanting to first visible curd. Total number of days from the date of transplanting to the first visible knob was recorded.

3.9.4 Length of stem

The length of stem was taken from the ground level to base of the main curd of plant during harvesting. A meter scale used to measure the length of stem and was expressed centimeter (cm).

3.9.5 Diameter of stem

The diameter of the stem was measured at the point where the central knob was cut off. The diameter of the stem was recorded by slide calipers.

3.9.6 Fresh weight of leaves per plant

The fresh weight of leaves was recorded from the average of five (5) selected plants in gram (g) with a beam balance.

3.9.7 Length of root

The length of root was considered from the base of the tip of the root. It was measured in centimeter (cm) with a meter scale after harvesting.

3.9.8 Fresh weight of roots

Per plant Fresh weight of roots was recorded in weighting the total roots and was recorded in gram.

3.9.9 Weight of knob

The weight of knob per plant was recorded in gram (g) by a beam balance.

3.9.10 Diameter of knob

The diameter of knob was measured in several directions with meter scale and the average of all directions was finally recorded and expressed in centimeter (cm).

3.9.11 Dry matter content of leaves

At first 100 g leaves of selected plant was collected, cut into pieces and was dried under sunshine for a few days and then dried in an oven at 70° C for 72 hours before taking dry weight till it was constant. The dry weight was recorded in gram (g) with a beam balance.

3.9.12 Dry matter content of knob Sample

100 g knob was taken, cut into pieces and was dried under direct sunshine for 3 days and then was dried in an oven at 70^{0} for 72 hours before taking the dry weight till it was constant. The dry weight was recorded in gram (g) with a beam balance.

3.9.13 Yield per plot

The yield per unit plot was calculated by adding the weight of all the central curds and secondary curds produced in the respective plot. The yield of all plants in each unit plot was recorded and was expressed in kilogram (kg).

3.9.14 Yield per hectare

The yield per hectare was calculated by converting from the per plot yield data to per hectare and was expressed in ton (t).

3.10 Statistical analysis

The data obtained for different characters were statistically analyzed by using SPSS computer package program to find out the significance of the difference for planting time and poultry manure on yield and yield contributing characters of kohlrabi. The mean values of all the recorded characters were evaluated and analysis of variance was performed by the "F" (variance ratio) test. The significance of the difference among the treatment combinations of means was estimated by Duncan"s Multiple Range Test (DMRT) at 5% level of probability (Gomez and Gomez, 1984).

3.11 Economic analysis

The cost of production was analyzed in order to find out the most economic combination of planting time and poultry manure. All input cost included the cost for lease of land and interests on running capital in computing the cost of production. The interests were calculated @ 14% in simple rate. The market price of kohlrabi was considered for estimating the cost and return. Analyses were done according to the procedure of Alam et al. (1989). The benefit cost ratio (BCR) was calculated as follows:

Gross return per hectare (TK.)

Benefit cost ratio (BCR) =

Total cost of production per hectare (TK.)

CHAPTER IV

RESULTS AND DISCUSSION

The experiment was conducted to observe the effect of planting time and poultry manure on growth and yield of under the soil and agro climatic condition of Sher-e-Bangla Agricultural University (SAU), Dhaka. Data on different growth and yield parameter were recorded. The analyses of variance (ANOVA) of the data on different growth and yield parameters are presented in Appendix III-XIII. The results have been presented and discusses with the help of table and graphs and possible interpretations given under the following headings:

4.1 Plant height:

Plant height varied significantly for different planting time at 30, 45 days after transplanting (DAT) and at harvest of kohlrabi under the present trial. From Figure-1, it was revealed that at 30 DAT the maximum plant height was 24.48cm (T₂) and the minimum plant height was $23.38(T_1)$ cm which was statistically similar to 24.45cm (T₃) (Appendix III). Again at 45 DAT the maximum plant height was 28.16cm and the minimum plant height was 27.63cm which was statistically similar to 28.00cm (Appendix IV) and at harvest the maximum plant height was 29.98cm and the minimum plant height was 29.25cm which was statistically similar to 29.25cm (Appendix V). So the tallest plant was recorded from T_3 (planting at 15 December) which was statistically similar to T₂ (planting at 30 November), whereas the shortest plant height with T₁ (planting at 15 November). Data revealed that the planting at 15 December produced longest plant followed by 30 November planting and delayed planting produced tallest plant. Kohlrabi is known as thermo-sensitive crop and grown in Bangladesh in short day condition during winter season and needs cool temperature for its optimum growth and knob formation. Its growth and knob development are greatly influenced by growing environment which

was governed by time of planting. The optimum planting time ensures plant to grow properly through efficient utilization of moisture, temperature, light etc

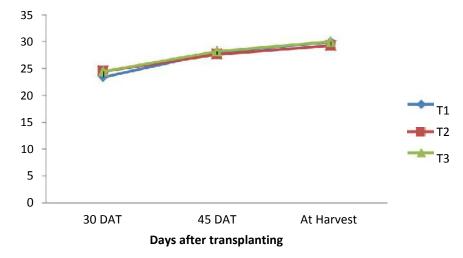


Figure 1. Effect of time of transplanting on plant height at days after transplanting (DAT)

 T_1 =Planting at 15 November, T_2 = Planting at 30 November and T_3 =Planting at 15 December.

Different poultry manure showed significant differences on plant height of Kohlrabi at 30, 45 DAT and at harvest. From Figure-2, it was revealed that at 30DAT maximum plant height was 27.98cm (M₂) which was statistically similar to 27.35cm (M₃) (Appendix III) and minimum plant height was 18.27cm (M₀).Again at 45DAT maximum plant height was 31.33cm which was statistically similar to 30.93cm (Appendix IV) and minimum plant height was 22.68cm. At harvest maximum plant height was 33.37cm which was statistically similar to 32.32cm (Appendix V) and minimum plant height was 24.35cm. So the tallest plant was found from M₃ (poultry manure @ 16 t/ha), which was statistically identical with M₂ (poultry manure @ 12t/ha) and closely followed by M₁ (Poultry manure @ 8 t/ha), while the shortest plant (18.27cm, 22.68cm and 24.35cm) was found from M₀ (control i.e. no manure) (Figure 2).Organic fertilizer released all type of micro and macro nutrients that improved soil physical properties for higher growth of kohlrabi plants

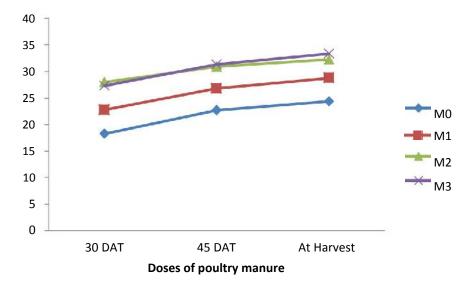


Figure 2. Effect of poultry manure on plant height of kohlrabi at different days after transplanting (DAT)

 $M_0=$ Control (no manure application) , $M_1=$ Poultry Manure @ 8 t/ha , $M_2=$ Poultry Manure @ 12 t/ha and $M_3=$ Poultry Manure @ 15t/ha

Combined effect of different planting time and poultry manure showed significant differences on plant height of kohlrabi at 30, 45 DAT and at harvest. From table-2, it was revealed that at 30DAT maximum plant height was 28.80cm which was statistically similar to 28.40cm (Appendix III) and minimum plant height was 17.83cm. Again at 45DAT maximum plant height was 31.86cm which was statistically similar to 31.03cm (Appendix IV) and minimum plant height was 21.33cm and at harvest maximum plant height was 34.06cm which was statistically similar to 33.33cm (Appendix V) and minimum plant height was 22.93cm. So the tallest plant was recorded from T₁M₃ (planting at 15 November and poultry manure @ 16 t/ha) treatment combination, while the shortest was found from T₂M₀ (planting at 30 November and no manure application) treatment combination (Table 3). It was revealed that in a single effect of planting at 15 November and poultry manure @ 16 t/ha produced the tallest plant under this trial.

Treatment	30 DAT (cm)	45 DAT (cm)	At harvest (cm)	
T ₁ M ₀	18.90c	23.26b	25.20bcd	
T_1M_1	21.53bc	25.96ab	28.10abcd	
T ₁ M ₂	27.05ab	30.93a	32.16abc	
T 1 M 3	26.03ab	31.86a	34.06a	
T ₂ M ₀	17.83c	21.33b	22.93d	
T_2M_1	23.66abc	27.23ab	28.80abcd	
T2M2	28.80a	30.86a	32.56b	
T_2M_3	27.63ab	31.10a	32.73b	
T ₃ M ₀	18.10c	23.46b	24.93c	
T ₃ M ₁	23.20abc	27.16b	29.43abcd	
T_3M_2	28.10a	31.00a	32.23abc	
T 3 M 3	28.40a	31.03a	33.33a	
Standard Error	1.97	2.16	2.26	
(S.E)				
Significant level	0.013	0.019	0.000	

Table 2. The combined effect of time of transplanting and poultry manure on plant height of kohlrabi at days after transplanting (DAT)

In a column having similar letter (s) are statistically identical and those having dissimilar letter (s) differ significantly as per 0.05 level of probability analyzed by DMRT.

 T_1 =Planting at 15 November, T_2 = Planting at 30 November and T_3 =Planting at 15 December, M_0 = Control (no manure application) , M_1 = Poultry Manure @ 8 t/ha, M_2 = Poultry Manure @ 12 t/ha and M_3 =Poultry Manure @ 15t/ha

4.2 Number of leaves per plant:

Different planting time varied significantly for number of leaves per plant at 30,45DAT and at harvest of kohlrabi. From figure-3, at 30 DAT the maximum number of leaves per plant (9.09) was recorded from T_3 which was statistically similar (8.88) with T_1 (Appendix VI) and the minimum number (8.85) was recorded from T_2 . At 45 DAT the maximum number of leaves per plant (13.85) was recorded from T_1 and the minimum number (9.98) was recorded from T_2 which was statistically similar (10.16) with T_1 (Appendix VII). At harvest the maximum number of leaves per plant (13.04) was recorded from T_2 which was statistically similar (16.33) was recorded from T_1 and the minimum number (13.04) was recorded from T_2 which was statistically similar (10.05) found that early planting increased number of leaves/plant.

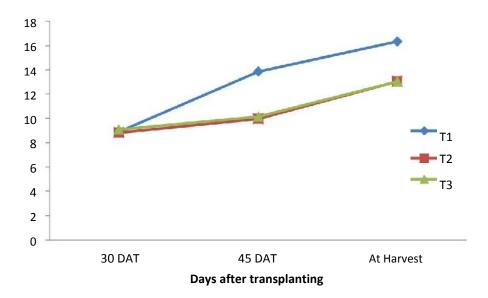
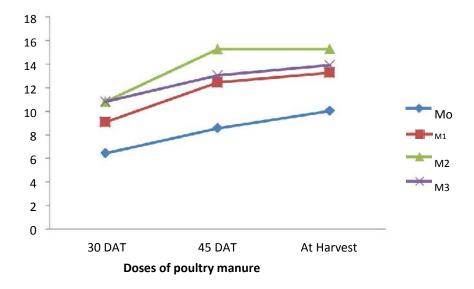
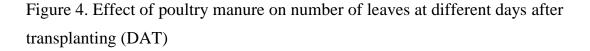


Figure 3. Effect of time of transplanting on number of leaves at different days after transplanting (DAT)

 T_1 =Planting at 15 November, T_2 = Planting at 30 November and T_3 =Planting at 15 December

Significant variation was recorded due to different poultry manure for leaves per plant of kohlrabi at 30,45DAT and at harvest .From Figure-4, at 30 DAT the maximum number of leaves per plant (10.81) was recorded from M_2 ,while the minimum number (6.44) from M_0 . At 45 DAT the maximum number of leaves per plant (15.28) was recorded from M_2 which was statistically identical (13.04) with M_3 (Appendix VII) and closely followed (12.43) by M_1 , while the minimum number (8.57) from M_0 . At harvest the maximum number of leaves per plant (15.31) was recorded from M_2 which was statistically identical (13.91) with M_3 (Appendix VIII) and closely followed (13.28) by M_1 , while the minimum number (10.05) from M_0 . Thompson and Kelly (1988) reported that the rate of release of nitrogen from the poultry manure is higher than any other sources of manures which ultimately was reflected in maximum number of leaves per plant.





 M_0 = Control (no manure application) , M_1 = Poultry Manure @ 8 t/ha , M_2 = Poultry Manure @ 12 t/ha and M_3 =Poultry Manure @ 15t/ha

Planting time and poultry manure showed significant differences on number of leaves per plant of kohlrabi at 30, 45DAT and at harvest. At 30 DAT the maximum number of leaves per plant (11.06) was recorded from T_3M_2 treatment combination (Appendix VI) and the minimum number (6.40) was recorded from T_2M_0 and T_1M_0 combination. At 45 DAT the maximum number of leaves per plant (21.90) was recorded from T_1M_2 treatment combination and the minimum number (7.50) was recorded from T_2M_0 treatment combination. At harvest the maximum number of leaves per plant (15.73) was recorded from T_2M_2 treatment combination and the minimum number (9.40) was recorded from T_3M_0 treatment combination (Table 3).

Treatment	No. of Leaves at 30 DAT	No. of Leaves at 45 DAT	No. of Leaves at Harvest
T1M0	6.40c	10.66ab	10.93f
T ₁ M ₁	9.13b	17.03ab	14.00bcd
T 1 M 2	10.73ab	21.90a	14.86abc
T ₁ M ₃	9.26b	17.83ab	13.53cde
T_2M_0	6.40c	7.50b	9.83fg
T 2 M 1	9.16b	10.20ab	12.53e
T_2M_2	10.63ab	11.83ab	15.73a
T ₂ M ₃	9.23b	10.40ab	14.06bcd
T 3 M 0	6.53c	7.56b	9.40g
T_3M_1	8.96b	10.06ab	13.33bc
T 3 M 2	11.06a	12.13ab	15.33ab
T ₃ M ₃	9.80ab	10.90ab	14.13bcd
Standard Error (S.E)	0.53	3.77	0.46
Significant level	0.266	0.000	0.000

Table 3. The combined effect of time of transplanting and poultry manure on number of leaves at different days after transplanting (DAT)

In a column having similar letter (s) are statistically identical and those having dissimilar letter (s) differ significantly as per 0.05 level of probability analyzed by DMRT.

 T_1 =Planting at 15 November, T_2 = Planting at 30 November and T_3 =Planting at 15 December, M_0 = Control (no manure application) , M_1 = Poultry Manure @ 8 t/ha , M_2 = Poultry Manure @ 12 t/ha and M_3 =Poultry Manure @ 15t/ha.

4.3 Weight of Knob

Significant variation was recorded in terms of weight of knob for different planting time of kohlrabi (Appendix XI). The highest weight of knob (179.58 g) was recorded from T_2 which was statistically similar (163.90 g) with T_1 , while the lowest weight (160.70 g) was recorded from T_3 (Table 4).

Weight of knob of kohlrabi varied significantly for different poultry manure (Appendix XI). The highest weight of knob (248.50 g) was attained from M_2 , whereas the lowest weight (83.45 g) was found from M_0 (Table 5). Organic fertilizer released all type of micro and macro nutrients that improved soil physical properties for higher weight of knob .Statistically significant variation was recorded due to the combined effect of different planting time and poultry manure in terms of weight of knob (Appendix XI). The highest weight of knob (262.83 g) was found from T_2M_2 and the lowest weight (81.53g) was recorded from T_3M_0 (Table 6).

Treatment	Knob	Knob	Dry	Yield/Plot	Yield
	Weight	Diameter	Matter (g)	(kg)	(t/ha)
	(g)	(cm)			
T ₁	163.90a	6.43b	22.91a	1.96a	9.71a
T 2	179.58a	6.77a	21.78a	2.15a	10.64a
T ₃	160.70a	6.32b	22.25a	1.92a	9.52a
Standard	7.64	0.11	1.28	0.09	0.45
Error					
(S.E)					
Significant	0.382	0.801	0.756	0.761	0.832
level					

Table 4. The effect of time of transplanting on yield of kohlrabi at different dates after transplanting (DAT)

In a column having similar letter (s) are statistically identical and those having dissimilar letter (s) differ significantly as per 0.05 level of probability analyzed by DMRT.

 T_1 =Planting at 15 November, T_2 = Planting at 30 November and T_3 =Planting at 15 December

Treatment	Knob Weight (g)	Knob Diameter (cm)	Dry Matter (g)	Yield/Plot (kg)	Yield (t/ha)
Mo	83.45d	5.52c	23.13a	1.00d	4.94d
M ₁	155.35c	6.36b	22.88a	1.86c	9.20c
M2	248.50a	7.46a	22.54a	2.98a	14.72a
M ₃	184.93b	6.69b	20.68a	2.22b	10.96b
Standard Error (S.E)	8.82	0.12	1.48	0.10	0.52
Significant level	0.000	0.584	0.000	0.000	0.000

Table 5. The effect of poultry manure application on yield of kohlrabi

In a column having similar letter (s) are statistically identical and those having dissimilar letter (s) differ significantly as per 0.05 level of probability analyzed by DMRT.

 M_0 = Control (no manure application) , M_1 = Poultry Manure @ 8 t/ha , M_2 = Poultry Manure @ 12 t/ha and M_3 =Poultry Manure @ 15t/ha

4.4 Diameter of Knob

Diameter of knob varied significantly for different planting time of kohlrabi (Appendix X). The highest diameter of knob (6.77cm) was recorded from T_2 , whereas the lowest diameter (6.32 cm) was recorded from T_3 which was statistically identical (6.43 cm) with T_1 (Table 4). Sari *et al.* (2000) reported that the main head diameters for the early sowing dates were higher than the others.

Different poultry manure showed significant variation on diameter of knob of kohlrabi (Appendix X). The highest diameter of knob (7.46 cm) was found

from M_2 , which was followed by (6.69 cm) from M_3 , while the lowest diameter (5.52 cm) was attained from M_0 (Table 5).

Combined effect of different planting time and poultry manure showed significant differences on diameter of knob (Appendix X). The highest diameter of knob (7.89cm) was recorded from T_2M_2 , while the lowest diameter (5.27 cm) was found from T_3M_0 (Table 6).

4.5 Dry matter content of knob

Planting time of kohlrabi varied significantly for dry matter content of knob (Appendix XI). The highest dry matter content of knob (22.91 g) was recorded from T₁ which was statistically similar (22.25 g) with T₃, whereas the lowest (21.78 g) was found from T₂ (Table 4). Diputado and Nichols (1989) reported that the knob dry weight production varied with sowing dates and with cultivars. Significant variation was recorded for different poultry manure in terms of dry matter content of knob of kohlrabi (Appendix XI). The highest dry matter content of knob (23.13 g) was found from M₀, which was statistically identical (22.88 g) with M₁, while the lowest (20.68 g) was attained from M₃, which was recorded due to combined effect of different planting time and poultry manure on dry matter content of knob (Appendix XI). The highest dry matter content of knob (25.0 g) was recorded from T₃M₁, while the lowest weight (20.0 g) was attained from T₃M₃ (Table 6).

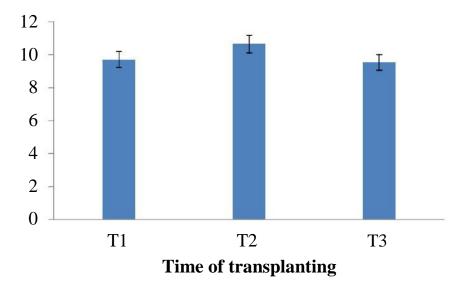


Figure 5. The effect of time of transplanting on yield of kohlrabi

 T_1 =Planting at 15 November, T_2 = Planting at 30 November and T_3 =Planting at 15 December

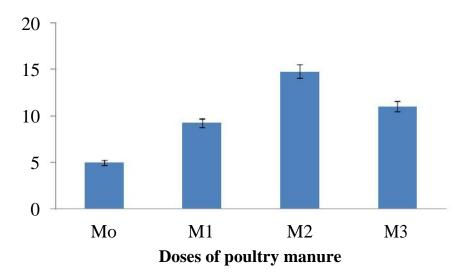


Figure 6. The effect of poultry manure on yield of kohlrabi

 M_0 = Control (no manure application) , M_1 = Poultry Manure @ 8 t/ha , M_2 = Poultry Manure @ 12 t/ha and M_3 =Poultry Manure @ 15t/ha

Treatment	Knob Weight (g)	Knob Diameter (cm)	Dry Matter (g)	Yield/Plot (kg)	Yield (t/ha)
T_1M_0	87.00e	5.59fg	23.60a	1.04e	5.15e
T_1M_1	147.20cd	6.41de	22.30a	1.76cd	8.72cd
T_1M_2	231.53ab	7.37ab	23.73a	2.77ab	13.73ab
T ₁ M ₃	189.86bc	6.35def	22.00a	2.28bc	11.25bc
T2M0	81.83e	5.69efg	24.80a	.98e	4.85e
T ₂ M ₁	180.66cd	6.51cde	21.36a	2.17cd	10.70cd
T_2M_2	262.83a	7.89a	20.90a	3.13a	15.57a
T ₂ M ₃	193.00bc	7.00bcd	20.06a	2.32bc	11.43bc
T ₃ M ₀	81.53e	5.27g	21.00a	.98e	4.83e
T 3 M 1	138.20d	6.17def	25.00a	1.65d	8.18d
T3M2	251.13a	7.14bc	23.00a	3.01a	14.88a
T ₃ M ₃	171.93cd	6.73bcde	20.00a	2.06cd	10.19cd
Standard Error (S.E)	15.28	0.22	2.56	0.18	0.90
Significant level	0.000	0.915	0.000	0.000	0.001

Table 6.The combined effect of time of transplanting and poultry manure application on yield of kohlrabi.

In a column having similar letter (s) are statistically identical and those having dissimilar letter (s) differ significantly as per 0.05 level of probability analyzed by DMRT.

 T_1 =Planting at 15 November, T_2 = Planting at 30 November and T_3 =Planting at 15 December, M_0 = Control (no manure application), M_1 = Poultry Manure @ 8 t/ha, M_2 = Poultry Manure @ 12 t/ha and M_3 =Poultry Manure @ 15t/ha

4.6 Yield per plot

Statistically significant variation was recorded for yield per plot of kohlrabi due to different planting time (Appendix XII). The highest yield per plot (2.15kg) was found from T_2 , whereas the lowest (1.96 kg) was recorded from T_1 which was statistically similar (1.92 kg) with T_3 (Figure 5). Khatun et al. (2012) also reported similar findings from earlier experiment.

Yield per plot of kohlrabi varied significantly for different poultry manure under the present trial (Appendix XII). The highest yield per plot (2.98 kg) was recorded from M_2 , while the lowest (1.00 kg) was found from M_0 (Figure 6).

Different planting time and poultry manure showed significant differences due to their combined effect in terms of yield per plot (Appendix XII). The highest yield per plot (3.15kg) was attained from T_2M_2 and the lowest (0.98 kg) was found from T_3M_0 and T_2M_0 (Table 6).

4.7 Yield per hectare

Yield per hectare of kohlrabi varied significantly for different planting time of kohlrabi (Appendix XIII). The highest yield per hectare (10.64 ton) was recorded from T_2 , while the lowest (9.52 ton) was recorded from T_3 which was statistically similar (9.71 ton) with T_1 (Figure 5). The yield of the crop, for obvious reason, depends on the environmental conditions prevailing during the growing season in a particular place. Ahmed and Abdullah (1986) reported that highest yield was obtained from the crop planted on October 15 followed by November 1, while September 15 planting produced the lowest yield.

Significant variation was recorded for different poultry manure on yield per hectare of kohlrabi (Appendix XIII). The highest yield per hectare (14.72 ton) was found from M_2 , which was closely followed (10.96 ton) by M_3 , whereas the lowest (4.94 ton) was recorded from M_0 (Figure 6). Hochmuth et al. (1993) reported that that manuring efficiency was initially higher with commercial fertilizer than the poultry manure alone, since lower amounts of total nutrients

were applied using commercial fertilizer. Akter et al. (1996) reported that the highest curd yield of 20.70 and 16.75 tons per hectare were obtained with poultry manure and cow dung against 9.0 tons per hectare in the control treatment. Abou et al. (2006) reported that the highest total yield and quality of broccoli were recorded by adding poultry manure in the two seasons.

Yield per hectare of kohlrabi showed significant differences due to the combined effect of different planting time and poultry manure (Appendix XIII). The highest yield per hectare (15.57 ton) was recorded from T_2M_2 which was statistically similar with (14.88) T_3M_2 whereas the lowest (4.83 ton) was recorded from T_3M_0 (Table 6). It was revealed that planting at 30 November, 2016 and poultry manure @ 12 t/ha ensured the highest vegetative growth as well as highest yield of kohlrabi under this trial.

4.8 Economic analysis

Input costs for land preparation, fertilizer, irrigation and manpower required for all the operations from seed sowing to harvesting of kohlrabi were recorded as per experimental plot and converted into cost per hectare. Price of kohlrabi was considered as per market rate. The economic analysis presented under the following headings-

4.8.1 Gross return

The combination of different planting time and poultry manure showed different value in terms of gross return under the trial (Table 7). The highest gross return (Tk. 467,100) was obtained from the treatment combination T_2M_2 (Planting at 30 November, 2016 with Poultry Manure @ 12 t/ha). The lowest gross return (Tk. 144,900) was obtained from treatment T_3M_0 .

4.8.2 Net return

In case of net return, different planting time and poultry manure showed different levels of net return under the present trial (Table 10). The highest net return (Tk. 279,125) was found from T_2M_2 (Planting at 30 November, 2016

with Poultry Manure @ 12 t/ha) and the lowest (Tk. 10,550) net return was obtained in $T_3M_{0.}$

4.8.3 Benefit cost ratio

The highest benefit cost ratio (2.48) was noted from the combination of T_2M_2 and the lowest benefit cost ratio (1.08) was obtained from T_3M_0 (Table 7). From economic point of view, it is apparent from the above results that T_2M_2 (Planting at 30 November, 2016 with Poultry Manure @ 12 t/ha) was more profitable treatment combination than rest of the combinations.

Treatments combinations	Total cost of production (Tk)	Yield (ton/ha)	Gross return (Tk/ha)	Net return (Tk /ha)	Benefit cost ratio
T_1M_0	133,350	5.15	154,500	21,150	1.16
T_1M_1	166,670	8.72	261,600	94,930	1.57
T_1M_2	175,595	13.73	411,900	236,305	2.35
T 1 M 3	202,370	11.25	337,500	135,130	1.67
T_2M_0	134,350	4.85	145,500	11,150	1.08
T_2M_1	169,050	10.70	321,00	151,950	1.90
T_2M_2	187,975	15.57	467,100	279,125	2.48
T_2M_3	200,750	11.43	342,900	142,150	1.71
T_3M_0	134,350	4.83	144,900	10,550	1.08
T_3M_1	169,050	8.18	245,400	76,350	1.45
T_3M_2	177,975	14.88	446,400	268,425	2.21
T ₃ M ₃	200,750	10.19	305,700	104,950	1.52

Table 7. Cost and return of kohlrabi cultivation as influenced by planting time and poultry manure

 T_1 =Planting at 15 November, T_2 = Planting at 30 November and T_3 =Planting at 15 December, M_0 = Control (no manure application) , M_1 = Poultry Manure @ 8 t/ha , M_2 = Poultry Manure @ 12 t/ha and M_3 =Poultry Manure @ 15t/ha

CHAPTER V

SUMMARY AND CONCLUSION

The experiment was conducted at the Horticulture Research Farm of Sher-e-Bangla Agricultural University (SAU), Dhaka during the period from October 2016 to March 2017 to observe the effect of planting time and poultry manure on growth and yield of kohlrabi. The test crop used in the experiment was kohlrabi variety Quick Star. The experiment consisted of two factors: Factor A: Planting time (three levels) as T₁: Planting at 15 November, T₂: Planting at 30 November, T₃: Planting at 15 December and Factor B: Poultry manure (four levels) as M₀: Control i.e. no manure application; M₁: Poultry manure @ 8 t/ha; M₂: Poultry Manure @ 12 t/ha and M₃: Vermicompost @ 16 t/ha. There were 12 (3 × 4) treatments combination. Data on different growth and yield parameter were recorded and significant variation was recorded for each of the parameters.

In planting time, at 30,45 DAT and at harvest the tallest plant (24.48 cm,28.16 cm and 29.98 cm) was recorded from T_3 (planting at 15 December) , whereas the shortest plant (23.38 cm,28.00 cm and 29.25 cm) with T_1 (planting at 15 November). At 30,45 DAT and at harvest the maximum number of leaves per plant (8.88, 16.85 and 13.33) was recorded from T_1 , again the minimum number (8.85, 9.98 and 13.04) was recorded from T_2 . The highest weight of knob (179.58 g) was recorded from T_2 , while the lowest weight (160.70 g) was recorded from T_3 . The highest diameter of knob (6.77 cm) was recorded from T_2 , whereas the lowest diameter (6.32 cm) was recorded from T_3 . The highest diameter (21.78 g) was found from T_2 . The highest yield per plot (2.15 kg) was found from T2, whereas the lowest (1.96 kg) was recorded from T_1 . The highest yield per hectare (10.64 ton) was recorded from T_2 , while the lowest (9.52 ton) was recorded from T_3 .

For poultry manure, at 30,45 DAT and at harvest the tallest plant (27.35 cm,31.33 cm and 33.37 cm) was found from M_3 (poultry manure @ 16 t/ha), while the shortest plant (18.27 cm, 22.68 cm and 24.35 cm) was found from M_0 (control i.e. no manure). At 30, 45 DAT and at harvest the maximum number of leaves per plant (10.81, 15.28 and15.31) was recorded from M_3 , while the minimum number (6.44, 8.57 and10.05) from M_0 . The highest weight of knob (248.50 g) was attained from M_2 , whereas the lowest weight (83.45 g) was found from M_0 . The highest diameter of knob (7.46 cm) was found from M2, while the lowest diameter (5.52 cm) was attained from M_0 . The highest dry matter content of knob (23.13 g) was found from M_0 , while the lowest (20.68 g) was attained from M_3 . The highest yield per plot (2.98 kg) was recorded from M_2 , while the lowest (1.00 kg) was found from M0. The highest yield per hectare (14.72 ton) was found from M_2 , whereas the lowest (4.94 ton) was recorded from M_0 .

Planting time and poultry manure showed significant differences on number of leaves per plant of kohlrabi at 30, 45DAT and at harvest. At 30 DAT the maximum number of leaves per plant (11.06) was recorded from T_3M_2 treatment combination (Appendix VI) and the minimum number (6.40) was recorded from T_2M_0 and T_1M_0 combination. At 45 DAT the maximum number of leaves per plant (21.90) was recorded from T_1M_2 treatment combination and the minimum number (7.50) was recorded from T_2M_0 treatment combination. At harvest the maximum number of leaves per plant (15.73) was recorded from T_2M_2 treatment combination and the minimum number of leaves per plant (15.73) was recorded from T_2M_2 treatment combination.

The highest weight of knob (262.83 g) was found from T_2M_2 and the lowest weight (81.53g) was recorded from T_3M_0 . The highest diameter of knob (7.89cm) was recorded from T_2M_2 , while the lowest diameter (5.27 cm) was found from T_3M_0 . The highest dry matter content of knob (25.0 g) was recorded from T_3M_1 , while the lowest weight (20.0 g) was attained from T_3M_3 . The highest yield per plot (3.15 kg) was attained from T_2M_2 and the lowest (0.98 kg) was found from T_3M_0 . The highest yield per hectare (15.57 ton) was recorded from T_2M_2 , whereas the lowest (4.83 ton) was recorded from T_3M_0 . The highest BCR (2.48) was from T_2M_2 and the lowest (1.08) from T_2M_0 .

It was revealed that the above results that the combination of T_2M_2 was more suitable in consideration of yield contributing characters. Considering the situation of the present experiment, further studies in the following areas may be suggested:

1. Another experiment may be carried out with another planting time.

2. Different level of organic manure may be used for further study.

3. Such study is needed in different agro-ecological zones (AEZ) of Bangladesh for regional compliance and other performance.

REFERENCE

- Abou El-Magd, M.M, Hoda, A.M., Fawzy, Z.F., (2005). Relationship growth and yield of broccoli with increasing N, P or K ratio in a mixture of NPK fertilizers (Brassico oleracea var italica plenck). *Ann. Agril. Sci.* 43(2), 791-805.
- Abou, M.M., El- Magd, A.M., El-Bassiony and Fawzy, Z.F. (2006). Effect of organic manure with or without chemical fertilizers on growth, yield and quality of some varieties of broccoli plants. *J. App. Sci.* Res, 2(10): 791-798.
- Aboul, N.M.H. and Ragab, W.S.M. (2000). Yield, head quality and nutritional composition of new late flowering broccoli variety grown under Assuit condition. *Assiut J. Agril. Sci.* **3**(1): 55-78.
- Adediran JA, Taiwo LB, Sobulo RA (2003). Organic wastes and their effect on tomato (*Lycopersicon esculentum*) yield. *African Soils* **33**: 99-116.
- Adeli A, Tewolde H, Sistani KR and Rowe DE (2009). Broiler litter fertilization and cropping system impacts on soil properties. *Agron. J.* 110: 1304-1310.
- Ahmed, M.J. and Wajid, S. (2004). Effect of sowing dates on growth and yield of broccoli (*Brassica oleracea L.*) under Rawalakot conditions. *Asian J. Plant Sci.* 3(2): 167-169.
- Ahmed, M.S. and Abdullah, A.M. (1986). Effect of time of planting on the yield of sprouting broccoli. *Bangladesh Hort.* **14**(2):47-48.
- Akanbi WB, Akande MO, Adediran JA, (2005). Suitability of composted maize straw and mineral N fertilizer for tomato production. *J. Veg. Sci.* **11**(1): 57-65.
- Akande MO, Adediran JA (2004). Effects of terralyt plus fertilizer on growth nutrients uptake and dry matter yield of two vegetable crops. *Moor J. Agric.* Res. 5:12-107.
- Aknni DI and Ojeniyi SO, (2007). Effect of different levels of poultry manure on soil physical properties, nutrients status, growth and yield of tomato (*Lycopersicon esculentum*). Res. J. Agron. 1:((1-4).

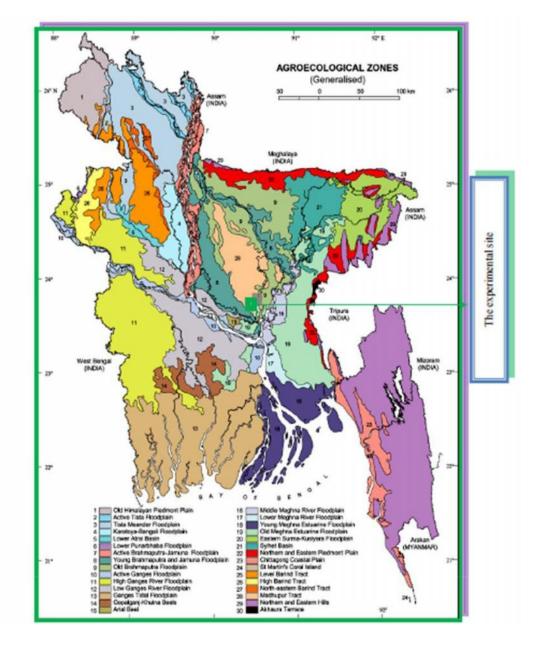
- Akter, S., Noor. S., Rahman, M., Sultana S. and Nandi, S.K. (1996). Effect of organic manure and chemical fertilizer on the yield of broccoli. *Bangladesh Hort.*, 24 (1&2): 59-64.
- Aluko, O.B., Oyedele, D.J. (2005). Influence of organic incorporation on changes in selected soil physical properties during drying of a Nigerian alfisols. J. Applied Sci. 5:357-362.
- Ayeni L.S., Adetunji, M.T., Ojeniyi.S.O., Ewulo, B.S.andAdeyemo, A.J. (2008).Comparative and cumulative effect of cocoa pod husk ash and poultry manure on soil and nutrient contents and yield of maize. *American-Eurasian J. of sustain. Agric.* 2(1): 92 -97.
- BARC (Bangladesh Agricultural Research Council) (2005). Fertilizer Recommendation Guide, Farm gate, Dhaka, p. 69.
- Beecher, C., (1994). Cancer preventive properties of varieties of Brassica oleracea: a review. *American J. Clinical Nutri.* **59**: 1166-1170.
- Begum, G., Razzaque, A. and Siddique, M. A.(1990). Effect of date of planting on the production of cabbage seed. *Bangladesh Hort.* 18(1& 2): 39-43.
- Bianco, V.V., Darnato, G., Pomarici, R., Dias, J.S., Crute, I. and Montiro, A.A. (1996). Sowing and transplanting date in four Cima di rapa (*Brassica rapa L.*) cultivers. I. Sowing dates. *Acta Hort.* 407: 293-298.
- Boari, F., Bianco, V.V., Cefola, M., Pace, B., Vanadia, S and Cantore, V.(2010). Characteristics of broccoli in organic farming related to cultivar and biofertilizer amount. *Italus Hortus.*, **17**(2): 39-41.
- Bracy, R.P. and Contantin, R.J.(1991). Extending the production season of broccoli in Southeast Louisiana. *Louisiana Agric*. **34**(4): 17-19.
- Brown, J.E. (1995). Comparison of broiler litter and commercial fertilizer on production of tomato. *J. Vegetable Crop Prod.* **1**(1): 53-62.
- Darnata, G., Bianco, V.V., Toffella, P.J., Cantliffe, D.J. and Darmato, G. (2000). Sowing dates and planting density on two early cultivar of broccoli. *Acta Hort.* 533: 283 - 289.
- Das, J., Phookan, D.B. and Gautam, B.P. (2000). Effect of levels of NPK and plant density for curd production of early cauliflower (*Brassica oleracea* var. botrytis) cv. Pusa Katki. Haryana J. Hort. Sci., 29(3): 265-266.

- Dellacecca, V., Dia, J.S., Curte, I. and Monteiro, A.A. (1996). New agro techniques to promote broccoli picking. *Acta Hort*. **407**: 347-351.
- Diputado, M.T. and Nichols, M.A. (1989). The effect of sowing date and cultivar on the maturity characteristics of broccoli (*Brassica oleracea var. Italica*). *Acta Hort.* **247**: 59-66.
- Duncan J (2005). Composting chicken manure. WSU Cooperative Extension, King County Master Gardener and Cooperative Extension Livestock Advisor.
- El-Yazied, A.A., Solaiman, M.M., El-Gizawy, A.M. and El-Gawad, H.G.M.A. (2007). Effects of sowing date and pinching on broccoli seed production. *Arab Universities J. Agric. Sci.* 15(1): 123-130.
- Emam, M.S. (2005). Effect of transplanting date and spacing on growth, yield and head quality of broccoli and influences of hydro-cooling and wrapping on the keeping quality of broccoli. *J. Product. Devel.* **10**(1): 75-96.
- Ewulo BS, OjeniyiSO and Akanni DA, (2008). Effect of poultry manure on selected soil physical and chemical properties, growth, yield and nutrient status of tomato. *African J. Agril.* Res. **3** (9): 612-616.
- Ewulo, B.S. (2005). Effect of poultry and cattle manure on sandy clay loam soil. *J. Anim. Vet.Sci.*, **4**: 839-841.
- Hochmuth, R.C. Hocmuth, G.L. and Donley, M.E. (1993). Response of cabbage yields, head quality and leaf nutrient status and have second crop squash to poultry manure fertilization. *Proc. Soil Sci. Soc. Florida*. 52: 125-130.
- IFA/FAO.(2000). Fertilizer and their use. FAO Rome Italy.
- Khajeh-poor M. (1991). Production of industrial crops. Publications Jahad. University of Technology. Isfahan. Iran.
- Khan BA, Shilling PG, Brusewitz GH and Mcnew RW (1991) .Force to shear the stalk, stalk diameter and yield of broccoli in response to nitrogen fertilization and within row spacing. J. Amer. Soc. Hort. Sci., **116**(2): 222-227.
- Khatun, K., Hossain, F. and Saha, S. R.(2012). Effect of different transplanting dates on the growth and yield of broccoli. *J. Expt. Biosci.*, **3**(1): 13-18.

- Kochki A, Hosseini M, Nasiri-Mahallati M. (1995). Crops in relation to soil and water. Publications Jahad. Mashhad. Iran, pp. 20-30.
- Maurya, A.K., Singh, M.P., Srivastava, B. and Singh, K. (2008). Effect of organic manures and inorganic fertilizers on growth characters, yield and economics of sprouting broccoli cv. *Fiesta Indian J. Hort.*, 65(1): 116-118.
- Mehdizadeh M, Ebrahim ID, Naseri-Rad H and Tobeh A, (2013). Growth and yield of tomato(*Lycopersicon esculentum Mill.*) as influenced by different organic fertilizers. *Intl J. Agron. and Plant Production.* 4 (4):734-738.
- Moel, A. (1992). Effect of planting dates (May 30 and July 30) on broccoli cultivar Roxie. *Aust. J. Exp. Agric.*, **33**(1): 111-113.
- Narendra, K., Prakash, V. and Srivastva, A.K. (2007). Effect of transplanting dates and geometries on broccoli (*Brassica oleracea cv. Italica*) under mid-hills conditions of north-west Himalaya. *Indian J. Agric. Sci.* 77(7): 448-450.
- Olaniyi, J.O. and Ajibola, A.T. (2008). Effects of inorganic and organic fertilizers application on the growth, fruit yield and quality of tomato (*Lycopersicon lycopersicum*). *J. Veg. Crop Production* **1**(1): 53-62.
- Palm, C.A., Myers, J.K., Nandwa, S.M. (1997). Combined use of organic and inorganic nutrient sources for soil fertility maintenance and replenishment. Soil Science Society of America Special Publication 51: 193-217.
- Premsekhar, M. and Rajashree, V. (2009).Influence of organic manures on growth, yield and quality of okra. *American-Eurasian J. Sustain. Agric.*, 3: 6-8.
- Rekowska, E. and Sodkowski, P. (2002). The effect of sowing date on yield of broccoli. *Folia Hort.* **14**(1): 163-169.
- Ryan, D. (2011). Controlled atmosphere treatment of broccoli after harvest delays senescence and induces the expression of novel BoCAR genes. *Plant Physiol. Biochem.* 53: 445-456.
- Sari, N., Dasgan, H.Y. and Kazim, A. (2000). Effects of sowing times on yield and head size of broccoli grown in the GAP Area, Turkey. *Acta Hort*. 533: 299-305.

- Singh, A.K. (2001). Head yield of broccoli as influenced by different dates of transplanting under low-hills subtropical condition of Himachal Pradesh. *Hort. J.* 14(3): 66-67.
- Sterrett, S.B., Mapp W. and Coale, C.W. (1990). Feasibility of broccoli as a new enterprise. *Hort. Sci.* **25**(6):638-641.
- Thompson, H.C. and Kelly, W.C. (1985). Vegetable crops. 5th edition, Mc Graw Hill Book Co. New York, Tornoto, London. **15**: 280-307.
- Trotta, I. Darnato, G., Stofella, P., Cantliffe D. and Damato, G. (2000). Sowing dates, age of transplanting and yield in three cultivars of broccoli. *Acta Hort*. **533**: 275-282.
- Uzun, S. and Kar, H. (2004). Quantitative effects of planting time on vegetative growth of broccoli (*Brassica oleracea var. italica*). *Pakistan J. Bot.* **36**(4): 769-777.
- Warman PR (1986). The effect of fertilizer, chicken manure and dairy manure on Timothyyield, tissue composition and soil fertility. *Agric.Wastes* **18**: 289-298.
- Wlazo, A. and Kunicki, E. (2003). The effect of transplant age and planting time on yield and quality of autumn broccoli. *Folia Hort*. **15**(2): 33-40.
- Yoldas, F. and Esiyok, D.(2004). Effects of plant spacing, sowing and planting date on yield and some quality parameters of broccoli. *Turkey Univ. J.* 41(2): 37-48.

APPENDICES



Appendix I. Map showing the experimental site

Appendix II. Characteristics of Horticulture Farm soil as analyzed by Soil Resources Development Institute (SRDI), Khamar Bari, Farmgate, Dhaka

Morphological features	Characteristics
Location	Horticulture Garden ,SAU, Dhaka
AEZ	Madhupur Tract (28)
General Soil Type	Shallow red brown terrace soil
Land type	High land
Soil series	Tejgaon
Topography	Fairly level
Flood level	Above flood level
Drainage	Well drained
Cropping pattern	Fallow – Kohlrabi

Source of Variance	DF	SS	MS	F-value	P-value
Time	2	1.801	.900	.038	.963
Poultry manure	3	444.365	148.122	13.594	.000
Combination	11	457.056	41.561	2.968	.013

Appendix III. Analysis of variance of plant height at 30 DAT

Appendix IV. Analysis of variance of plant height at 45 DAT

Source of Variance	DF	SS	MS	F-value	P-value
Time	2	3.705	1.853	.074	.929
Poultry manure	3	448.339	149.446	12.496	.000
Combination	11	463.168	42.106	2.747	.019

Appendix V. Analysis of variance of plant height at Harvest

Source of Variance	DF	SS	MS	F-value	P-value
Time	2	.394	.197	.058	.943
Poultry	3	89.949	29.983	44.502	.000
manure					
Combination	11	90.969	8.270	9.663	.000

Appendix VI. Analysis of variance of plant no. of leaves at 30 DAT

Source of Variance	DF	SS	MS	F-value	P-value
Time	2	368.311	184.155	4.746	.015
Poultry	3	210.196	70.065	1.558	.219
manure					
Combination	11	625.476	56.861	1.334	.266

Source of Variance	DF	SS	MS	F-value	P-value
Time	2	.662	.331	.070	.933
Poultry manure	3	133.599	44.533	59.454	.000
Combination	11	142.361	44.533	59.454	.000

Appendix VII. Analysis of variance of plant no. of leaves at 45 DAT

Appendix VIII. Analysis of variance of plant no. of leaves at Harvest

Source of Variance	DF	SS	MS	F-value	P-value
Time	2	2451.149	1225.574	.276	.760
Poultry	3	126671.561	42223.854	60.959	.000
manure					
Combination	11	132008.632	12000.785	17.116	.000

Appendix IX. Analysis of variance of plant Knob weight

Source of Variance	DF	SS	MS	F-value	P-value
Time	2	1.311	.655	.990	.382
Poultry manure	3	17.574	5.858	33.549	.000
Combination	11	19.579	1.780	11.926	.000

Appendix X. Analysis of variance of plant knob diameter

Source of Variance	DF	SS	MS	F-value	P-value
Time	2	7.667	3.834	.224	.801
Poultry	3	33.263	11.088	.658	.584
manure					
Combination	11	97.983	8.908	.451	.915

Appendix XI. Analysis of variance of plant knob Dry matter

Source of	DF	SS	MS	F-value	P-value
Variance					
Time	2	.360	.180	.282	.756
Poultry	3	18.238	6.079	60.895	.000
manure					
Combination	11	19.015	1.729	17.160	.000

Appendix XII. Analysis of variance of kohlrabi Yield per Plot

Source of Variance	DF	SS	MS	F-value	P-value
Time	2	8.589	4.295	.276	.761
Poultry	3	444.814	148.271	60.969	.000
manure					
Combination	11	463.548	42.141	17.117	.000

Appendix XIII. Analysis of variance of kohlrabi Yield per Hectare

Source of Variance	DF	SS	MS	F-value	P-value
Time	2	9.453	4.727	.185	.832
Poultry	3	551.482	183.827	19.439	.000
manure	11	F74 262	F2 206	1 177	001
Combination	11	574.262	52.206	4.477	.001

Appendix XIV. Per hectare cost of production of kohlrabi as influenced by time transplanting and poultry manure application

Treatments combination	Labor cost (Tk)	Ploughing cost (Tk)	Seed cost (Tk)		e Irrigation) cost (Tk)	Poultry Manure cost (Tk)	Sub ^{Total} (Tk)
T_1M_0	24,00	0 15,000	5,00	0 4,000	15,000	0	63,000
T_1M_1	24,00	0 15,000	5,00	0 4,000	15,000	25,000	88,000
T_1M_2	24,00	0 15,000	5,00	0 4,000	15,000	40,000	103,000
T ₁ M ₃	24,00	0 15,000	5,00	0 4,000	15,000	60,000	123,000
T ₂ M ₀	26,00	0 15,000	5,00	0 4,000	15,000	0	65,000
T_2M_1	26,00	0 15,000	5,00	0 4,000	15,000	25,000	90,000
T2M2	26,00	0 15,000	5,00	0 4,000	15,000	40,000	105,000
T ₂ M ₃	26,00	0 15,000	5,00	0 4,000	15,000	60,000	125,000
T ₃ M ₀	26,00	0 15,000	5,00	0 4,000	15,000	0	65,000
T ₃ M ₁	26,00	0 15,000	5,00	0 4,000	15,000	25,000	90,000
T ₃ M ₂	26,00	0 15,000	5,00	0 4,000	15,000	40,000	105,000
T 3 M 3	26,00	0 15,000	5,00	0 4,000	15,000	60,000	125,000


A. Input cost

B. Overhead cost

Treatment Combination	Cost of lease of land for 6 months	Miscellaneous cost (Tk. 5% of the input cost	Interest on running capital for 6 months (Tk. 14.0% of cost/year	Subtotal (Tk) (B)	Total cost of production (Tk./ha) [Input cost (A)+ overhead
T_1M_0	56,000) 3,550	9,820	63,000	cost (B)] 133,350
T_1M_1	56,000) 4,400	12,320	88,000	166,670
T_1M_2	56,000) 5,150	14,420	103,000	175,595
T ₁ M ₃	56,000) 6,150	17,220	123,000	202,370
T_2M_0	56,000) 3,250	9,100	65,000	134,350
T_2M_1	56,000) 4,500	12,600	90,000	169,050
T 2 M 2	56,000) 5,250	14,700	105,000	187,975
T_2M_3	56,000) 6,250	17,500	125,000	200,750
T ₃ M ₀	56,000) 3,550	10,100	65,000	134,350
T_3M_1	56,000) 4,500	12,600	90,000	169,050
T_3M_2	56,000) 5,250	14,700	105,000	177,975
T 3 M 3	56,000) 6,250	17,500	125,000	200,750



Plate 1: Pictorial representation of the experimental field



e f **Plate 2**: a. Seedling of kohlrabi, b. Growing knob of kohlrabi, c. Harvesting of kohlrabi, d.Collections of harvested knobs, e. Measurement of knob weight, f. Measurement of knob diameter